

Council Agenda

23 September 2020

ALL INFORMATION AVAILABLE IN VARIOUS FORMATS ON REQUEST

city@busselton.wa.gov.au

CITY OF BUSSELTON

MEETING NOTICE AND AGENDA – 23 SEPTEMBER 2020

TO: THE MAYOR AND COUNCILLORS

NOTICE is given that a meeting of the Council will be held in the Council Chambers, Administration Building, Southern Drive, Busselton on Wednesday, 23 September 2020, commencing at 5.30pm.

Your attendance is respectfully requested.

DISCLAIMER

Statements or decisions made at Council meetings or briefings should not be relied on (or acted upon) by an applicant or any other person or entity until subsequent written notification has been given by or received from the City of Busselton. Without derogating from the generality of the above, approval of planning applications and building permits and acceptance of tenders and quotations will only become effective once written notice to that effect has been given to relevant parties. The City of Busselton expressly disclaims any liability for any loss arising from any person or body relying on any statement or decision made during a Council meeting or briefing.

MIKE ARCHER

CHIEF EXECUTIVE OFFICER

11 September 2020

CITY OF BUSSELTON

AGENDA FOR THE COUNCIL MEETING TO BE HELD ON 23 SEPTEMBER 2020

TABLE OF CONTENTS

ITEM	NO.	SUBJECT	PAGE NO.
1.	DECLARA	ATION OF OPENING AND ANNOUNCEMENT OF VISITORS	5
2.	ATTENDA	ANCE	5
3.	PRAYER.		5
4.	APPLICA ⁻	TION FOR LEAVE OF ABSENCE	5
5.	DISCLOS	URE OF INTERESTS	5
6.	ANNOUN	ICEMENTS WITHOUT DISCUSSION	5
7.	QUESTIO	N TIME FOR PUBLIC	5
8.	CONFIRM	AATION AND RECEIPT OF MINUTES	5
	Previous	Council Meetings	5
	8.1	Minutes of the Council Meeting held 9 September 2020	
	Committe	ee Meetings	6
	8.2	Minutes of the Airport Advisory Committee Meeting held 9 September 2020	6
	8.3	Minutes of the Finance Committee Meeting held 9 September 2020	6
9.	RECEIVIN	IG OF PETITIONS, PRESENTATIONS AND DEPUTATIONS	6
10.		NS BY MEMBERS OF WHICH DUE NOTICE HAS BEEN GIVEN (WITHOUT	6
11.	ITEMS BE	ROUGHT FORWARD FOR THE CONVENIENCE OF THOSE IN THE PUBLIC GALLERY	6
12.	REPORTS	OF COMMITTEE	7
	12.1	Finance Committee - 9/9/2020 - LIST OF PAYMENTS MADE - JULY 2020	7
	12.2	Finance Committee - 9/9/2020 - FINANCIAL ACTIVITY STATEMENTS - YEAR TO DATE AS AT 31 JULY 2020	17
	12.3	Finance Committee - 9/9/2020 - BUDGET AMENDMENT REQUEST / REVIEW - ENGINEERING AND WORKS SERVICES - SEPTEMBER 2020	50
13.	PLANNIN	IG AND DEVELOPMENT SERVICES REPORT	57
14.	ENGINEE	RING AND WORK SERVICES REPORT	58
15.	сомми	NITY AND COMMERCIAL SERVICES REPORT	59
16.	FINANCE	AND CORPORATE SERVICES REPORT	60
17.	CHIEF EX	ECUTIVE OFFICERS REPORT	61
	17.1	COUNCILLORS' INFORMATION BULLETIN	61
18.	MOTION	S OF WHICH PREVIOUS NOTICE HAS BEEN GIVEN	71
19.	URGENT	BUSINESS	71

20.	CONFIDENTIAL MATTERS7							
	20.1	Airport Advisory Committee - 9/9/2020 - INTERNATIONAL ALTERNATE: BUSSELTON MARGARET RIVER AIRPORT						
21.	CLOSURE .	73						

1. <u>DECLARATION OF OPENING AND ANNOUNCEMENT OF VISITORS</u>

2. ATTENDANCE

Apologies

Approved Leave of Absence

Nil

- 3. PRAYER
- 4. APPLICATION FOR LEAVE OF ABSENCE
- 5. **DISCLOSURE OF INTERESTS**
- 6. ANNOUNCEMENTS WITHOUT DISCUSSION

Announcements by the Presiding Member

7. **QUESTION TIME FOR PUBLIC**

Response to Previous Questions Taken on Notice

Public Question Time For Public

8. **CONFIRMATION AND RECEIPT OF MINUTES**

Previous Council Meetings

8.1 <u>Minutes of the Council Meeting held 9 September 2020</u>

RECOMMENDATION

That the Minutes of the Council Meeting held 9 September 2020 be confirmed as a true and correct record.

Committee Meetings

8.2 Minutes of the Airport Advisory Committee Meeting held 9 September 2020

RECOMMENDATION

That the Minutes of the Airport Advisory Committee Meeting held 9 September 2020 be noted.

8.3 <u>Minutes of the Finance Committee Meeting held 9 September 2020</u>

RECOMMENDATION

That the Minutes of the Finance Committee Meeting held 9 September 2020 be noted.

9. RECEIVING OF PETITIONS, PRESENTATIONS AND DEPUTATIONS

Petitions

Presentations

Deputations

- 10. QUESTIONS BY MEMBERS OF WHICH DUE NOTICE HAS BEEN GIVEN (WITHOUT DISCUSSION)
- 11. ITEMS BROUGHT FORWARD FOR THE CONVENIENCE OF THOSE IN THE PUBLIC GALLERY

12. REPORTS OF COMMITTEE

12.1 Finance Committee - 9/9/2020 - LIST OF PAYMENTS MADE - JULY 2020

STRATEGIC GOAL 6. LEADERSHIP Visionary, collaborative, accountable

STRATEGIC OBJECTIVE 6.1 Governance systems, process and practices are responsible,

ethical and transparent.

SUBJECT INDEX Financial Operations **BUSINESS UNIT** Financial Services

REPORTING OFFICER Manager Financial Services - Paul Sheridan

AUTHORISING OFFICER Director Finance and Corporate Services - Tony Nottle

NATURE OF DECISION Noting: the item does not require a decision of Council and is simply

for information purposes and noting

VOTING REQUIREMENT Simple Majority

ATTACHMENTS Attachment A List of Payments July 2020 🗓 🖺

This item was considered by the Finance Committee at its meeting on 9/9/2020, the recommendations from which have been included in this report.

COMMITTEE RECOMMENDATION AND OFFICER RECOMMENDATION

That the Council notes payment of voucher numbers M118181 – M118229, EF072890 – EF073378, DD004177 – DD004204 together totalling \$7,878,881.24.

EXECUTIVE SUMMARY

This report provides details of payments made from the City's bank accounts for the month of July 2020, for noting by the Council and recording in the Council Minutes.

BACKGROUND

The Local Government (Financial Management) Regulations 1996 (the Regulations) requires that when the Council has delegated authority to the Chief Executive Officer to make payments from the City's bank accounts, that a list of payments made is prepared each month for presentation to, and noting by, the Council.

OFFICER COMMENT

In accordance with regular custom, the list of payments made for the month of July 2020 is presented for information.

Statutory Environment

Section 6.10 of the *Local Government Act 1995* and more specifically Regulation 13 of the Regulations refer to the requirement for a listing of payments made each month to be presented to the Council.

Relevant Plans and Policies

There are no relevant plans or policies to consider in relation to this matter.

Financial Implications

There are no financial implications associated with the officer recommendation.

Stakeholder Consultation

No external stakeholder consultation was required or undertaken in relation to this matter.

Risk Assessment

An assessment of the potential implications of implementing the officer recommendation has been undertaken using the City's risk management framework, with risks assessed taking into account any controls already in place. No risks of a medium or greater level have been identified.

Options

Not applicable.

CONCLUSION

The list of payments made for the month of July 2020 is presented for information.

TIMELINE FOR IMPLEMENTATION OF OFFICER RECOMMENDATION

Not applicable.



LISTING OF PAYMENTS MADE UNDER DELEGATED AUTHORITY FOR THE MONTH OF JULY 2020

MUNICIPAL ACCOUNT	CHEQUE # 118181 - 118229	\$385,239.96
ELECTRONIC TRANSFER PAYMENTS	EF072890 - EF073378	\$5,873,711.62
TRUST ACCOUNT	TRUST ACCOUNT # nil	\$0.00
INTERNAL PAYMENT VOUCHERS	DD04177 - DD04204	\$1,619,929.66
•		\$7 878 881 24

CHEQUE PAYMENTS JULY 2020					
DATE	REF#	NAME	DESCRIPTION	AMOUNT	
22/07/2020	118218	AUSTRALIAN COMMUNICATIONS & MEDIA AUTHORITY	COMMUNICATION SERVICES	\$45.00	
20/07/2020	118195	BILL GILLARD	GLC REFUNDS	\$247.50	
22/07/2020	118219	BOND ADMINISTRATOR	AGED HOUSING BONDS	\$1,120.00	
14/07/2020	118183	BUSSELTON WATER CORPORATION	WATER SERVICES	\$116,664.20	
14/07/2020	118184	BUSSELTON WATER CORPORATION	VOID PAYMENT	\$0.00	
14/07/2020	118185	BUSSELTON WATER CORPORATION	VOID PAYMENT	\$0.00	
14/07/2020	118186	BUSSELTON WATER CORPORATION	VOID PAYMENT	\$0.00	
14/07/2020	118187	BUSSELTON WATER CORPORATION	VOID PAYMENT	\$0.00	
14/07/2020	118188	BUSSELTON WATER CORPORATION	VOID PAYMENT	\$0.00	
14/07/2020	118189	BUSSELTON WATER CORPORATION	VOID PAYMENT	\$0.00	
14/07/2020	118190	BUSSELTON WATER CORPORATION	VOID PAYMENT	\$0.00	
30/07/2020	118227	BUSSELTON WATER CORPORATION	WATER SERVICES	\$296.60	
16/07/2020	118194	CALLOWS CORNER NEWS	NEWSAGENCY / STATIONERY SUPPLIES	\$284.00	
30/07/2020	118224	CALLOWS CORNER NEWS	NEWSAGENCY / STATIONERY SUPPLIES	\$284.00	
20/07/2020	118197	CALLOWS CORNER NEWSAGENCY	STAFF SOCIAL CLUB - LOTTO	\$99.20	
16/07/2020	118193	CITY OF BUSSELTON	PAYROLL DEDUCTIONS REALLOCATION	\$5,106.64	
22/07/2020	118217	CITY OF BUSSELTON	VARIOUS REIMBURSEMENTS	\$1,186.65	
30/07/2020	118223	CITY OF BUSSELTON	PAYROLL DEDUCTIONS REALLOCATION	\$5,046.84	
20/07/2020	118196	CODY MILNER	REFUND DOG REGISTRATION	\$150.00	
15/07/2020	118200	CORNERSTONE CHRISTIAN COLLEGE	DONATION	\$300.00	
15/07/2020	118202	CRANEFORD PLUMBING	PLUMBING SERVICES	\$236.00	
22/07/2020	118216	DEPARTMENT OF HEALTH	WASTEWATER MANAGEMENT COURSE	\$200.00	
20/07/2020	118209	DEPARTMENT OF TRANSPORT	PLANT REGISTRATION	\$57,921.10	
20/07/2020	118210	DEPARTMENT OF TRANSPORT	PLANT REGISTRATION	\$327.00	
22/07/2020	118220	DEPARTMENT OF TRANSPORT	PLANT REGISTRATION	\$327.00	
20/07/2020	118198	FRED ROSE EXCAVATOR HIRE	EARTHMOVING - WASTE FACILITY & ROADWORKS	\$16,214.00	
22/07/2020	118221	JOHN SCHOLES	REFUND OF ANIMAL TRAP BOND	\$100.00	
20/07/2020	118205	JOSEPHINE WRIGHT	REFUND OF ANIMAL TRAP BOND	\$100.00	
30/07/2020	118228	LANDGATE CUSTOMER ACCOUNT	LAND INFORMATION AND TITLE SEARCHES	\$178.20	
20/07/2020	118206	LYNETTE CRAIGIE	REFUND OF HALL & KEY DEPOSITS	\$200.00	
20/07/2020	118204	MR A GUTHRIE	FIRE CONTROL OFFICER HONORARIUM	\$2,371.60	
20/07/2020	118208	OFFICE OF STATE REVENUE	REFUND OF RATE OVERPAYMENT	\$42.00	
22/07/2020	118222	OFFICE OF STATE REVENUE	REFUND OF RATE OVERPAYMENT	\$375.00	
20/07/2020	118203	OSCAR NEGUS	FIRE OFFICER HONORARIUM	\$791.20	
14/07/2020	118181	SYNERGY	ELECTRICITY SUPPLIES	\$88,942.32	
14/07/2020	118182	SYNERGY	VOID PAYMENT	\$0.00	
22/07/2020	118211	SYNERGY	ELECTRICITY SUPPLIES	\$4,248,39	
22/07/2020	118211	SYNERGY	VOID PAYMENT	\$4,248.33	
30/07/2020	118225	SYNERGY	ELECTRICITY SUPPLIES	\$12,863.25	
30/07/2020	118225	SYNERGY	VOID PAYMENT	\$12,863.25	
14/07/2020	118191		COMMUNICATION SERVICES	\$8,642.05	
		TELSTRA CORPORATION			
20/07/2020	118199	TELSTRA CORPORATION	COMMUNICATION SERVICES	\$8,955.60	
22/07/2020	118213	TELSTRA CORPORATION	COMMUNICATION SERVICES	\$10,546.11	
20/07/2020	118207	THE FREE REFORMED CHURCH BUSSELTON INC.	REFUND OF RATE OVERPAYMENT	\$2,173.19	
14/07/2020	118192	WATER CORPORATION	WATER SERVICES	\$4,536.04	
22/07/2020	118214	WATER CORPORATION	WATER SERVICES	\$32,046.41	
22/07/2020	118215	WATER CORPORATION	VOID PAYMENT	\$0.00	
30/07/2020	118229	WATER CORPORATION	WATER SERVICES	\$1,672.87	
15/07/2020	118201	WW AUSTRALIA & NEW ZEALAND	REFUND OF HALL & KEY DEPOSITS	\$400.00	
				\$385,239.96	

	EFT PAYMENTS JULY 2020				
DATE	REF#	NAME	DESCRIPTION	AMOUNT	
17/07/2020	72947	3E CONSULTING ENGINEERS PTY LTD	CONSULTANCY SERVICES	\$1,320.00	
17/07/2020	73220	A D COOTE & CO	SHEET METAL WORK	\$44,924.00	
17/07/2020	73016	A1 BOBCATS BUSSELTON	EARTHWORK SERVICES	\$7,829.25	
17/07/2020	73051	ABBEY ASSET AND ENVIRONMENTAL MANAGEMENT	ASSET MANAGEMENT DATA MIGRATION SUPPORT	\$5,016.00	
17/07/2020	72955	ABBEY TILING SERVICE	TILING SERVICES	\$451.00	
17/07/2020	73165	AC FORSTER & SON	PLUMBING SERVICES	\$1,470.45	
17/07/2020	73029	ACCENDO AUSTRALIA PTYLTD	ENVIRONMENTAL SERVICES	\$3,845.88	
17/07/2020	73192	ACTIV FOUNDATION INC	MAINTENANCE SERVICES	\$36,227.13	

				T
DATE	REF#	NAME	DESCRIPTION	AMOUNT
17/07/2020	73107	ACTIVITEC SOLUTIONS	SERVICES & REPAIRS TO MEDICAL EQUIPMENT	\$313.50
17/07/2020	72957 73073	ACURIX NETWORKS ADVAM PTY LTD	INTERNET WIFI ACCESS AIRPORT CARPARK CREDIT CARD TRANSACTIONS	\$3,330.80 \$265.41
17/07/2020	73044	ADVANCED SEALING TRUST	MAINTENANCE SERVICES	\$15,747.88
17/07/2020	73057	AERODROME MANAGEMENT SERVICES	AIR SERVICES & APRON DESIGN	\$550.00
17/07/2020	73023	AL FORNO	CATERING	\$829.50
14/07/2020	72904	ALINTA ENERGY	ELECTRICITY	\$63.25
23/07/2020	73291	ALL WEST BUILDING APPROVALS PTY LTD	BUILDING APPLICATION ASSESSMENTS	\$715.00
17/07/2020	73254	ALLOY & STAINLESS PRODUCTS	PLANT PURCHASES / SERVICES / PARTS	\$171.62
17/07/2020	73112	ALTUS GROUP CONSULTING PTY LTD	COST MANAGEMENT SERVICES	\$4,781.70
17/07/2020	73212	AMBERGATE BUSH FIRE BRIGADE	PETTY CASH REIMBURSEMENT	\$475.00
17/07/2020	73150	AMY BLUNDELL	BOND REFUND	\$440.00
17/07/2020	73020	ANDREW PLEDGER	FRIDGE DE GASSING	\$316.80
17/07/2020	72964	ANNA FOLEY	WELLNESS SERVICES	\$1,350.00
17/07/2020	73243	ANNIEBROOK FLOWER FARM AND VINEYARD	ECONOMIC AND COMMUNITY GRANT	\$1,100.00
17/07/2020	73052	AQUATIC SERVICES WA PTY LTD	POOL SERVICE AND MAINTENANCE	\$33,815.10
14/07/2020	72894	ARBOR GUY	TREE MAINTENANCE SERVICES	\$95,709.75
23/07/2020	73281	ARBOR GUY	TREE MAINTENANCE SERVICES	\$10,678.64
17/07/2020	73032	ARM SECURITY SYSTEMS	SECURITY SYSTEMS SUPPLY AND MONITORING	\$1,415.70
23/07/2020	73290	ARTISAN GROUP	PAVING SERVICES	\$330.00
17/07/2020	73266	ASCENT ENGINEERING PTY LTD	ENGINEERING SERVICES	\$32,818.50
17/07/2020	73026	ASP SECURITY	SECURITY SERVICES	\$1,012.00
17/07/2020	73110	ATLAS LINEN SERVICES	RENTAL LINEN	\$31.07
23/07/2020	73332	ATLAS LINEN SERVICES	RENTAL LINEN	\$591.80
16/07/2020	72923	ATO EFT DEPOSITS TRUST A/C	PAYG TAXATION	\$233,734.00
30/07/2020	73371	ATO EFT DEPOSITS TRUST A/C	PAYG TAXATION TRAINING SERVICES	\$234,173.00
23/07/2020	73293 72908	AUSQ TRAINING AUSSIE BROADBAND PTY LTD	TRAINING SERVICES NBN BROADBAND	\$1,500.00 \$2,345.30
23/07/2020	72908	AUSTRALIA DAY COUNCIL OF WA NO 2 ACCOUNT	MEMBERSHIP	\$2,345.30
17/07/2020	73360	AUSTRALIA DAY COUNCIL OF WA NO 2 ACCOUNT	POSTAL SERVICE	\$1,565.28
23/07/2020	73339	AUSTRALIAN INSTITUTE OF COMPANY DIRECTORS	TRAINING SERVICES	\$9,758.00
16/07/2020	72924	AUSTRALIAN SERVICES UNION	UNION FEES	\$25.90
30/07/2020	73372	AUSTRALIAN SERVICES UNION	UNION FEES	\$25.90
17/07/2020	73231	AUTO ONE	PLANT PURCHASES / SERVICES / PARTS	\$2,470.56
17/07/2020	72977	AZIUTY	IT SOFTWARE	\$4,246.00
23/07/2020	73296	AZIUTY	IT SOFTWARE	\$988,90
17/07/2020	73204	B&B STREET SWEEPING	STREET SWEEPING SERVICE	\$46,764.65
23/07/2020	73288	BANG THE TABLE	SURVEY SERVICES	\$23,650.00
17/07/2020	73008	BARRY ALLEN ELECTRICAL SERVICES PTY LTD	ELECTRICAL SERVICES	\$25,372.16
17/07/2020	73156	BARTOLMIEJ PIETRZAK	BOND REFUND	\$100.00
17/07/2020	73251	BAY CABINETS	FURNITURE PRODUCT SUPPLIER	\$1,078.00
17/07/2020	73191	BAY SIGNS	SIGNAGE SERVICES	\$14,159.30
17/07/2020	72985	BCP CIVIL & PLANT	EXCAVATOR & PLANT HIRE - VARIOUS WORKS	\$12,274.13
17/07/2020	72992	BCP CONTRACTORS PTY LTD	EARTHWORKS	\$58,149.64
17/07/2020	72986	BCP LIQUID WASTE	LIQUID WASTE SERVICES	\$1,517.50
17/07/2020	73134	BEACHBOROUGH PTY LTD	ROAD BUILDING AGGREGATE	\$9,997.50
17/07/2020	73047	BELLROCK CLEANING SERVICES PTY LTD	CLEANING SERVICES	\$37,638.62
17/07/2020	73137	BEN KING	SKATE PARK CONSULTATION	\$4,450.00
17/07/2020	73216	BENARA NURSERIES	NURSERY SUPPLIES	\$7,676.01
23/07/2020	73283	BIGMATE MONITORING SERVICES PTY LTD	MONITORING SERVICES	\$851.40
17/07/2020	73111	BISTRO BRETTON	COFFEE WORKSHOPS AND CATERING	\$550.00
17/07/2020	73162	BOC LIMITED	GAS SERVICES	\$408.77
23/07/2020	73345	BOC LIMITED	GAS SERVICES	\$71.62
23/07/2020	73324	BODYCARE HEALTH & WELLBEING PTY LTD	INTRANET HEALTH NEWSLETTERS	\$2,640.00
17/07/2020	73106	BOX ARCHITECTS PTY LTD	ARCHITECTURAL SERVICES	\$4,950.00
17/07/2020	72940	BOYANUP BOTANICAL	NURSERY SERVICES	\$4,086.63
14/07/2020	72909	BRIAN EDWARD INGRAM	CARPENTRY SERVICES	\$3,575.00
17/07/2020	73269	BRIAN FISHER FABRICATIONS BRIAN YORKE	MAINTENANCE SERVICES WATER CHARGES REIMBURSEMENT	\$5,500.00
17/07/2020 23/07/2020	73064 73287	BRIDGESTONE	WATER CHARGES REIMBURSEMENT TYRE SERVICES	\$1,090.75 \$57.20
17/07/2020	73287	BROADWATER FENCING	MAINTENANCE SERVICES	\$660.00
14/07/2020	72980	BROOKS HIRE SERVICE PTY LTD	EQUIPMENT HIRE	\$24,263.80
17/07/2020	73208	BSEWA	ELECTRICAL SERVICES	\$20,738.40
17/07/2020	73173	BUCHER MUNICIPAL PTY LTD	ENGINEERING - PLANT SPARES & SERVICING	\$520,738.40
17/07/2020	72949	BUNBURY SUBARU	VEHICLE PURCHASES / SERVICES / PARTS	\$467.26
17/07/2020	73211	BUNNINGS BUILDING SUPPLIES	HARDWARE SUPPLIES	\$1,999.59
23/07/2020	73355	BUNNINGS BUILDING SUPPLIES	HARDWARE SUPPLIES	\$2,023.29
17/07/2020	73239	BURKEAIR PTY LTD	AIR CONDITIONING SERVICES	\$4,832.86
17/07/2020	73024	BUSSELTON AGRICULTURAL SERVICES (WA) PTY LTD	RURAL SUPPLIES	\$507.00
17/07/2020	73009	BUSSELTON AUTO ELECTRICS	AUTO ELECTRICAL SERVICES	\$3,536.62
17/07/2020	72960	BUSSELTON BEARING SERVICES	BEARING SUPPLIES	\$400.40
23/07/2020	73289	BUSSELTON BEARING SERVICES	BEARING SUPPLIES	\$1,589.13
17/07/2020	73199	BUSSELTON BUILDING PRODUCTS	BUILDING PRODUCT SUPPLIER	\$951.54
17/07/2020	73225	BUSSELTON CHAMBER OF COMMERCE AND INDUSTRY	MEMBERSHIP	\$13,585.00
23/07/2020	73277	BUSSELTON HYDRAULIC SERVICES INC	HYDRAULIC SERVICES	\$316.02
17/07/2020	73193	BUSSELTON PEST & WEED CONTROL	PEST CONTROL SERVICES	\$6,435.82
23/07/2020	73351	BUSSELTON RETRAVISION	ELECTRICAL SERVICES	\$792.00
17/07/2020	73197	BUSSELTON TENNIS CLUB	TENNIS CLUB RELOCATION	\$34,936.89
	73161	BUSSELTON TOYOTA	VEHICLE PURCHASES / SERVICES / PARTS	\$55.44
17/07/2020				
17/07/2020	73227	BUSSELTON VOLUNTEER FIRE & RESCUE SERVICE	FIRE HAZARD REDUCTION BURN	\$2,440.00
				\$2,440.00 \$1,224.55 \$29,973.90

DATE	REF#	NAME	DESCRIPTION	AMOUNT
17/07/2020	72998	CALIBRE PROFESSIONAL SERVICES PTY LTD	ENGINEERING SERVICES	\$1,540.00
23/07/2020	73328	CAPE CELLARS BUSSELTON	REFRESHMENTS	\$98.11
14/07/2020	72907	CAPE CONTAINERS	STORAGE AND EQUIPMENT HIRE	\$22,231.00
23/07/2020	73315	CAPE CONTAINERS	STORAGE AND EQUIPMENT HIRE	\$17,820.00
17/07/2020	73271	CAPE DRYCLEANERS	LINEN CLEANING SERVICES	\$349.00
17/07/2020	73228	CAPE TO CAPE EXCAVATIONS	EARTHMOVING SERVICES	\$35,454.00
23/07/2020	73365	CAPEL CRANE HIRE	HIRE EQUIPMENT SERVICES	\$660.00
14/07/2020	72918	CAPITAL FINANCE AUSTRALIA LTD	LEASING PAYMENTS	\$27,021.97
13/07/2020	72890	CARBONE BROS PTY LTD	LIMESTONE SUPPLIES / CARTAGE SERVICES	\$330,040.55
17/07/2020	73146	CARINA SCHUMANN DAVID MERRY	REFUND ANIMAL REGISTRATION	\$100.00
17/07/2020	73139	CARRAMAR COASTAL NURSERY	NURSERY SUPPLIES	\$1,869.56
23/07/2020	73340	CATLYNE HOS	LIBRARY RESOURCES	\$35.00
17/07/2020	73081	CB TRAFFIC SOLUTIONS PTY LTD	TRAFFIC MANAGEMENT SERVICES	\$26,399.52
17/07/2020	73125	CFC HOLDINGS PTY LTD	MACHINERY PARTS AND SERVICE	\$6,815.15
17/07/2020	73142	CHANTELLE WIGGLESWORTH	GLC MEMBERSHIP REFUND	\$62.00
17/07/2020	73090	CHLOE ABLA STUDIOS	ART SALES	\$19.60
17/07/2020	73155	CHRISTINE SPINDLER	HEALTH REFUND	\$150.00
17/07/2020	73221	CHUBB FIRE SAFETY	FIRE EQUIPMENT SERVICES	\$4,761.69
	72917	CITY AND REGIONAL FUELS	FUEL SERVICES	\$1,721.09
14/07/2020		CITY OF BUSSELTON		\$1,721.09
16/07/2020	72926		SALARY DEDUCTIONS	
16/07/2020	72922	CITY OF BUSSELTON CHRISTMAS CLUB	PAYROLL DEDUCTIONS	\$3,532.18
30/07/2020	73370	CITY OF BUSSELTON CHRISTMAS CLUB	PAYROLL DEDUCTIONS	\$3,732.18
16/07/2020	72927	CITY OF BUSSELTON-SOCIAL CLUB	SOCIAL CLUB REIMBURSEMENT	\$212.00
30/07/2020	73375	CITY OF BUSSELTON-SOCIAL CLUB	SOCIAL CLUB REIMBURSEMENT	\$212.00
17/07/2020	72970	CIVIL/STRUCTURAL CONSULTING PTY LTD	STRUCTURAL INSPECTIONS	\$5,384.50
17/07/2020	73018	CIVITEST PTY LTD	SOIL COMPACTION TEST	\$5,779.59
17/07/2020	73163	CID EQUIPMENT PTY LTD	PLANT PURCHASES / SERVICES / PARTS	\$47.01
17/07/2020	73229	CLEANAWAY	WASTE MANAGEMENT SERVICES	\$90,985.44
17/07/2020	73181	CLEANAWAY OPERATIONS PTY LTD	MAINTENANCE PARTS WASHER	\$965.80
17/07/2020	73031	CLEANAWAY SOLID WASTE PTY LTD	WASTE DISPOSAL SERVICES	\$21,228.50
17/07/2020	73087	CLINTON LONG PROJECT MANAGEMENT PTY LTD	HERITAGE RESTORATION SPECIALIST	\$36,394.46
17/07/2020	72991	COLES.COM.AU	COUNCIL & STAFF REFRESHMENTS	\$682.71
23/07/2020	73302	COLES.COM.AU	COUNCIL & STAFF REFRESHMENTS	\$465.36
14/07/2020	72901	COLIN WOODFORD CARPENTRY & FINE FURNITURE	CARPENTRY SERVICES	\$1,575.00
17/07/2020	73000	COMBINED METAL INDUSTRIES	STEEL PRODUCTS SUPPLIER	\$884.73
17/07/2020	73049	COMPUTER WEST	INFORMATION TECHNOLOGY SUPPLIER	\$770.00
17/07/2020	73028	CORSIGN WA PTY LTD	SIGNAGE AND TRAFFIC ACCESSORIES	\$1,169.30
23/07/2020	73311	CORSIGN WA PTY LTD	SIGNAGE AND TRAFFIC ACCESSORIES	\$167.20
17/07/2020	73196	COTAN PTY LTD	ENGINEERING SERVICES	\$165.00
17/07/2020	73135	CP AND BL BLAKE	ECONOMIC AND COMMUNITY GRANT	\$2,090.00
17/07/2020	72936	CR. G HENLEY	COUNCILLOR PAYMENT	\$10,280.09
17/07/2020	73099	CR. J BARRETT-LENNARD	COUNCILLOR PAYMENT	\$2,738.53
17/07/2020	73046	CR. K HICK	COUNCILLOR PAYMENT	\$4,906.93
17/07/2020	73100	CR. KATHERINE COX	COUNCILLOR PAYMENTS	\$2,967.83
17/07/2020	73045	CR. L MILES	COUNCILLOR PAYMENT	\$2,738.53
17/07/2020	73006	CR. P CARTER	COUNCILLOR PAYMENT	\$2,738.53
17/07/2020	73105	CR. P CRONIN	COUNCILLOR PAYMENTS	\$3,262.09
17/07/2020	73003	CR. R PAINE	COUNCILLOR PAYMENT	\$2,738.53
17/07/2020	73098	CR. SUSAN RICCELLI	COUNCILLOR PAYMENT	\$2,738.53
17/07/2020	73077	CRAIG & LISA BASELL	WATER CHARGES REIMBURSEMENT	\$474.95
17/07/2020	72968	CRANEFORD PLUMBING PTY LTD	PLUMBING SERVICES	\$10,635.15
17/07/2020	73238	CROSS SECURITY SERVICES	SECURITY SERVICES	\$66,852.50
17/07/2020	73082	CS LEGAL - CLOISTERS SQUARE	LEGAL RECOVERY ON RATING DEBTS	\$2,057.80
30/07/2020	73374	CSA OFFICIAL RECEIPTS ACCOUNT	SALARY DEDUCTIONS	\$1,175.83
23/07/2020	73316	CURLY'S REMOVALS	FURNITURE TRANSPORT	\$140.00
17/07/2020	72987	D MCKENZIE T/A LITORIA ECOSERVICES	CONSULTANCY SERVICES	\$4,158.55
17/07/2020	73127	DANIEL ATKINSON	CREATION OF DIGITAL CONTENT	\$1,000.00
17/07/2020	73072	DARRYL AND LEONIE STEAD	WATER CHARGES REIMBURSEMENT	\$1,789.40
17/07/2020	72959	DATABASE CONSULTANTS AUSTRALIA	DATABASE SERVICES	\$9,908.80
17/07/2020	73219	DAVID MILDWATERS ELECTRICAL	MAINTENANCE SERVICES	\$2,512.92
23/07/2020	73357	DAVID MILDWATERS ELECTRICAL	MAINTENANCE SERVICES	\$374.00
17/07/2020	73123	DAVID WILLS AND ASSOCIATES	CONSULTING ENGINEERING	\$2,310.00
17/07/2020	73268	DELL AUSTRALIA PTY LIMITED	COMPUTER EQUIPMENT SUPPLIER	\$19,106.85
14/07/2020	72914	DEPARTMENT OF FIRE AND EMERGENCY SERVICE	RECOUP OF UNSPENT MONIES	\$30,964.96
23/07/2020	73298	DEPARTMENT OF HUMAN SERVICES	CHARGES FOR CENTREPAY FACILITY	\$136.62
17/07/2020	72934	DEPARTMENT OF PREMIER AND CABINET STATE	LEGAL PUBLICATIONS	\$402.52
17/07/2020	73120	DEVLYN CONSTRUCTIONS PTY LTD	CONSTRUCTION SERVICES	\$237,767.13
17/07/2020	72953	DG & DK HOLDEN	STAFF REIMBURSEMENT	\$44.85
17/07/2020	73223	DIAL BEFORE YOU DIG	CABLE LOCATION SERVICE	\$1,504.25
17/07/2020	73253	DOOR HARDWARE SOLUTIONS	HARDWARE SUPPLIES	\$270.16
17/07/2020	73124	DOUGLAS PARTNERS	GEOTECHNICAL & ENVIRONMENTAL CONSULTANCY	\$4,994.00
17/07/2020	73019	DOUTH CONTRACTING	PROPERTY & GARDEN MAINTENANCE	\$6,586.72
17/07/2020	73126	DOWN SOUTH SCAFFOLDING PTY LTD	SCAFFOLDING SUPPLY & INSTALLATION SERVICE	\$1,258.40
23/07/2020	73334	DOWN SOUTH SCAFFOLDING PTY LTD	SCAFFOLDING SUPPLY & INSTALLATION SERVICE	\$2,982.65
17/07/2020	72976	DOWN SOUTH WINDOW TINT	PLANT WINDSCREEN REPAIRS	\$1,455.00
23/07/2020	73294	DOWN SOUTH WINDOW TINT	PLANT WINDSCREEN REPAIRS PLANT WINDSCREEN REPAIRS	\$110.00
17/07/2020	72954	DS SADDLETON	ART SALES	\$10.50
17/07/2020	73176	DUNSBOROUGH VOLUNTEER BUSHFIRE BRIGADE	PETTY CASH REIMBURSEMENT	\$8,240.00
17/07/2020	73184	DUNSBOROUGH BOBCAT SERVICE	EARTHMOVING - BOBCAT HIRE	\$4,180.00
23/07/2020	73352	DUNSBOROUGH BOBCAT SERVICE	EARTHMOVING - BOBCAT HIRE	\$440.00
17/07/2020	73048	DUNSBOROUGH CONCRETE	CONCRETE SUPPLIES	\$22,304.26
17/07/2020	73048	DUNSBOROUGH CONCRETE DUNSBOROUGH SIGNS & GRAPHICS	SIGNAGE SERVICES	\$22,304.26
17/07/2020	75190	PONTAGO OUT SIGNS & GIAFAIGS	JIONAGE JENVICES	\$3,520.00

DATE	REF#	NAME	DESCRIPTION	AMOUNT
23/07/2020	73325	DW CORPORATE PTY LTD	HEALTH REFUND	\$2,243.00
17/07/2020	72983	DYMOCKS BUSSELTON	LIBRARY RESOURCES	\$135.08
17/07/2020	73175	EAGLE BAY BUSHFIRE BRIGADE	PETTY CASH REIMBURSEMENT	\$1,400.00
23/07/2020	73295	EAGLE BAY COMMUNITY HALL ASSOCIATION INC	VENUE HIRE	\$90.00
17/07/2020	73089	EARTH AND STONE WA	FOOTPATHS MAINTENANCE	\$50,809.98
17/07/2020	73136	EASY BURN MATCHES NORTH AUSTRALIAN EXP	WIND AND WATERPROOF MATCHES	\$1,144.00
23/07/2020	73306 73344	ECHO FIELD PTY LTD ECOSYSTEMS SOLUTIONS	BUSH FIRE INSPECTION WORKS/WEED CONTROL CONSULTANCY SERVICES	\$88.00
17/07/2020	73056	EIS CONTROL PTYLTD	ELECTRICAL SERVICES	\$19,116.63
17/07/2020	73036	ELAMOORE NATURAL SOAPS & COSMETICS PTY L	ART SALES	\$27.30
17/07/2020	73062	ELIZABETH BINT	ART SALES	\$140.00
17/07/2020	72931	ELLIOTS IRRIGATION PTY LTD	IRRIGATION & IRON FILTER SERVICES	\$279.40
17/07/2020	73205	ELLIOTTS SMALL ENGINES	PLANT PURCHASES / SERVICES / PARTS	\$198.00
17/07/2020	72963	ENVIRONEX INTERNATIONAL PTY LTD	POOL CHEMICALS FOR GLC	\$1,453.58
23/07/2020	73275	ENVIRONMENTAL HEALTH AUSTRALIA	TRAINING SERVICES	\$550.00
17/07/2020	72969	ERG ELECTRICS PTY LTD	ELECTRICAL COMMUNICATION SERVICES	\$599.50
17/07/2020	73158	EVELYN COUNCILLOR	BOND REFUND	\$200.00
17/07/2020	72995	EVERETT'S HOME AND YARD MAINTENANCE	MAINTENANCE SERVICES	\$1,313.00
17/07/2020	73230	EVERYDAY POTTED PLANTS	NURSERY SERVICES	\$40,011.44
17/07/2020	73262	FENCING SOLUTIONS	MAINTENANCE SERVICES	\$2,425.00
17/07/2020 23/07/2020	73166 73346	FENNESSY'S FENNESSY'S	VEHICLE PURCHASES / SERVICES / PARTS VEHICLE PURCHASES / SERVICES / PARTS	\$561.09 \$300.39
17/07/2020	73130	FISKE ADVERTISING PTY LTD	PLASTIC CARDS	\$2,777.50
17/07/2020	73151	FRANK BENNETT	BOND REFUND	\$200.00
23/07/2020	73320	FRANK SUTTON	WATER CHARGES REIMBURSEMENT	\$94.45
17/07/2020	73002	FRONTLINE FIRE & RESCUE EQUIPMENT	EMERGENCY RESPONSE EQUIPMENT	\$4,739.66
23/07/2020	73336	FUSION JEWELLERS	ECONOMIC AND COMMUNITY GRANT	\$3,165.00
17/07/2020	73119	FUTURE FOOD-RETAIL FOOD PLANNERS PTY LTD	FOOD AND HOSPITALITY CONSULTANCY	\$6,957.50
17/07/2020	73040	FYFE PTY LTD	CONTAMINATED LAND AUDITOR SERVICES	\$2,722.50
23/07/2020	73321	GARRY HUTTON	WATER CHARGES REIMBURSEMENT	\$1,489.00
17/07/2020	73159	GE & BS MCLEAN	RATE REFUND	\$1,971.66
17/07/2020	73167	GEMI PTY LTD	MAINTENANCE SERVICES	\$38,497.95
14/07/2020	72905	GEOFF NINNES FONG & PARTNERS PTY LTD	AQUATIC ENGINEERING	\$880.00
17/07/2020	73141	GEOGRAPHE BAY BREWING CO	PUBLIC TOILET CONTRIBUTION - SHELTER BREWING	\$66,000.00
17/07/2020	73030 73033	GEOGRAPHE COMMUNITY LANDCARE NURSERY GEOGRAPHE ELECTRICAL & COMMUNICATIONS GEC	NURSERY SUPPLIES ELECTRICAL SERVICES	\$1,512.00 \$5,637.50
17/07/2020 14/07/2020	73033	GEOGRAPHE ELECTRICAL & COMMUNICATIONS GEC	FUEL SERVICES FUEL SERVICES	\$31,688.71
17/07/2020	73246	GEOGRAPHE SAWS AND MOWERS	PLANT PURCHASES / SERVICES / PARTS	\$7,619.10
17/07/2020	73169	GEOGRAPHE TIMBER & HARDWARE	HARDWARE SUPPLIES	\$2,338.19
17/07/2020	73096	GEOSPREAD	GREEN WASTE MULCHING	\$26,596.90
17/07/2020	73235	GHD PTY LTD	CONSULTANCY SERVICES	\$8,146.16
23/07/2020	73299	GOANNA CAFE PTY LTD	ECONOMIC AND COMMUNITY GRANT	\$2,000.00
17/07/2020	72974	GRACE RECORDS MANAGEMENT (AUSTRALIA) PTY	STORAGE SERVICES	\$458.70
17/07/2020	73014	GRAHAM BAILEY	WATER CHARGES REIMBURSEMENT	\$863.95
17/07/2020	72988	GRANITE NETWORKS PTY LTD	IT SERVICES AND HARDWARE	\$726.00
17/07/2020	73244	GRASSIAS TURF MANAGEMENT	CRICKET PITCH MANAGEMENT SERVICES	\$3,900.00
17/07/2020	73168	GROCOCK GLASS	GLASS WORK SERVICES	\$2,333.40
17/07/2020	73022	GUARDIAN FIRST AID & FIRE	SAFETY SUPPLIES	\$3,485.37
23/07/2020	73362 73177	GUMPTION PTY LTD HANSON CONSTRUCTION MATERIALS PTY LTD	ADVERTISING SERVICES	\$475.00
17/07/2020 23/07/2020	73350	HANSON CONSTRUCTION MATERIALS PTY LTD	CONCRETE SERVICES	\$9,003.50 \$3,237.08
17/07/2020	73079	HARBECKS TRANSPORT	CONCRETE SERVICES SAND AND GRAVEL SUPPLIES	\$225,410.28
17/07/2020	73065	HEATH AND GAIL PERRY	WATER CHARGES REIMBURSEMENT	\$1,444.95
17/07/2020	73145	HELEN LEE	GLC MEMBERSHIP REFUND	\$535.00
17/07/2020	73245	HERBERT SMITH FREEHILLS	LEGAL SERVICES	\$677.60
17/07/2020	73272	HIP POCKET WORKWEAR	UNIFORMS & PROTECTIVE CLOTHING	\$5,446.62
23/07/2020	73366	HIP POCKET WORKWEAR	UNIFORMS & PROTECTIVE CLOTHING	\$62.76
17/07/2020	73224	HITHERGREEN BUSHFIRE BRIGADE	PETTY CASH REIMBURSEMENT	\$1,680.00
17/07/2020	73116	HUMANE SOLUTIONS	MONITORING AND TRAPPING OF PEST SPECIES	\$8,481.00
23/07/2020	73347	HUMES WEMBLEY CEMENT	CONCRETE SERVICES	\$1,920.27
17/07/2020	73067	IAN & FRIDA ROBERTSON	WATER CHARGES REIMBURSEMENT	\$657.70
23/07/2020	73308	IMAGE ON LINE	MARKETING	\$261.25
17/07/2020	72971	INFOCOUNCIL PTY LTD	SOFTWARE SERVICES	\$19,508.50
14/07/2020	72916	INNOVEST CONSTRUCTION	CONSTRUCTION SERVICES	\$124,000.86
17/07/2020	73270	INSIGHT ENTERPRISES AUSTRALIA PTY LTD	IT SERVICES AND DIGITAL TRANSFORMATION	\$4,400.00
17/07/2020	73114	INSTANT PRODUCTS HIRE INVESTING IN OUR YOUTH INC	PUBLIC ABLUTIONS HIRE AND SALES SUPPORT SERVICES - CHILDCARE VACATION	\$2,642.93 \$613.80
23/07/2020	73310	LINVESTING IN OUR TOUTH INC	ISUPPURI SERVICES - CHILDCARE VACATION	1 5013.80

23/07/2020	73325	DW CORPORATE PTY LTD	HEALTH REFUND	\$2,243.00
17/07/2020	72983	DYMOCKS BUSSELTON	LIBRARY RESOURCES	\$135.08
17/07/2020	73175	EAGLE BAY BUSHFIRE BRIGADE	PETTY CASH REIMBURSEMENT	\$1,400.00
23/07/2020	73295	EAGLE BAY COMMUNITY HALL ASSOCIATION INC	VENUE HIRE	\$90.00
17/07/2020	73089	EARTH AND STONE WA	FOOTPATHS MAINTENANCE	\$50,809.98
17/07/2020	73136	EASY BURN MATCHES NORTH AUSTRALIAN EXP	WIND AND WATERPROOF MATCHES	\$1,144.00
23/07/2020	73306	ECHO FIELD PTY LTD	BUSH FIRE INSPECTION WORKS/WEED CONTROL	\$88.00
23/07/2020	73344	ECOSYSTEMS SOLUTIONS	CONSULTANCY SERVICES	\$3,300.00
17/07/2020	73056	EIS CONTROL PTYLTD	ELECTRICAL SERVICES	\$19,116.63
17/07/2020	73036	ELAMOORE NATURAL SOAPS & COSMETICS PTY L	ART SALES	\$27.30
17/07/2020	73062	ELIZABETH BINT	ART SALES	\$140.00
17/07/2020	72931	ELLIOTS IRRIGATION PTY LTD	IRRIGATION & IRON FILTER SERVICES	\$279.40
	73205	ELLIOTTS SMALL ENGINES		
17/07/2020			PLANT PURCHASES / SERVICES / PARTS	\$198.00
17/07/2020	72963	ENVIRONEX INTERNATIONAL PTY LTD	POOL CHEMICALS FOR GLC	\$1,453.58
23/07/2020	73275	ENVIRONMENTAL HEALTH AUSTRALIA	TRAINING SERVICES	\$550.00
17/07/2020	72969	ERG ELECTRICS PTY LTD	ELECTRICAL COMMUNICATION SERVICES	\$599.50
17/07/2020	73158	EVELYN COUNCILLOR	BOND REFUND	\$200.00
17/07/2020	72995	EVERETT'S HOME AND YARD MAINTENANCE	MAINTENANCE SERVICES	\$1,313.00
17/07/2020	73230	EVERYDAY POTTED PLANTS	NURSERY SERVICES	\$40,011.44
17/07/2020	73262	FENCING SOLUTIONS	MAINTENANCE SERVICES	\$2,425.00
17/07/2020	73166	FENNESSY'S	VEHICLE PURCHASES / SERVICES / PARTS	\$561.09
23/07/2020	73346	FENNESSY'S	VEHICLE PURCHASES / SERVICES / PARTS	\$300.39
17/07/2020	73130	FISKE ADVERTISING PTY LTD	PLASTIC CARDS	\$2,777.50
17/07/2020	73151	FRANK BENNETT	BOND REFUND	\$200.00
23/07/2020	73320	FRANK SUTTON	WATER CHARGES REIMBURSEMENT	\$94.45
17/07/2020	73002	FRONTLINE FIRE & RESCUE EQUIPMENT	EMERGENCY RESPONSE EQUIPMENT	\$4,739.66
23/07/2020	73336	FUSION JEWELLERS	ECONOMIC AND COMMUNITY GRANT	\$3,165.00
17/07/2020	73119	FUTURE FOOD-RETAIL FOOD PLANNERS PTY LTD	FOOD AND HOSPITALITY CONSULTANCY	\$6,957.50
17/07/2020	73040	FYFE PTY LTD	CONTAMINATED LAND AUDITOR SERVICES	\$2,722.50
		GARRY HUTTON		
23/07/2020	73321		WATER CHARGES REIMBURSEMENT	\$1,489.00
17/07/2020	73159	GE & BS MCLEAN	RATE REFUND	\$1,971.66
17/07/2020	73167	GEMI PTY LTD	MAINTENANCE SERVICES	\$38,497.95
14/07/2020	72905	GEOFF NINNES FONG & PARTNERS PTY LTD	AQUATIC ENGINEERING	\$880.00
17/07/2020	73141	GEOGRAPHE BAY BREWING CO	PUBLIC TOILET CONTRIBUTION - SHELTER BREWING	\$66,000.00
17/07/2020	73030	GEOGRAPHE COMMUNITY LANDCARE NURSERY	NURSERY SUPPLIES	\$1,512.00
17/07/2020	73033	GEOGRAPHE ELECTRICAL & COMMUNICATIONS GEC	ELECTRICAL SERVICES	\$5,637.50
14/07/2020	72913	GEOGRAPHE PETROLEUM	FUEL SERVICES	\$31,688.71
17/07/2020	73246	GEOGRAPHE SAWS AND MOWERS	PLANT PURCHASES / SERVICES / PARTS	\$7,619.10
17/07/2020	73169	GEOGRAPHE TIMBER & HARDWARE	HARDWARE SUPPLIES	\$2,338.19
17/07/2020	73096	GEOSPREAD	GREEN WASTE MULCHING	\$26,596.90
17/07/2020	73235	GHD PTY LTD	CONSULTANCY SERVICES	\$8,146.16
23/07/2020	73299	GOANNA CAFE PTY LTD	ECONOMIC AND COMMUNITY GRANT	\$2,000.00
17/07/2020	72974	GRACE RECORDS MANAGEMENT (AUSTRALIA) PTY	STORAGE SERVICES	\$458.70
17/07/2020	73014	GRAHAM BAILEY	WATER CHARGES REIMBURSEMENT	\$863.95
17/07/2020	72988	GRANITE NETWORKS PTY LTD	IT SERVICES AND HARDWARE	\$726.00
17/07/2020	73244	GRASSIAS TURF MANAGEMENT	CRICKET PITCH MANAGEMENT SERVICES	\$3,900.00
17/07/2020	73168	GROCOCK GLASS	GLASS WORK SERVICES	\$2,333.40
17/07/2020	73022	GUARDIAN FIRST AID & FIRE	SAFETY SUPPLIES	\$3,485.3
23/07/2020	73362	GUMPTION PTY LTD	ADVERTISING SERVICES	\$475.00
17/07/2020	73177	HANSON CONSTRUCTION MATERIALS PTY LTD	CONCRETE SERVICES	\$9,003.50
23/07/2020	73350	HANSON CONSTRUCTION MATERIALS PTY LTD	CONCRETE SERVICES	\$3,237.0
17/07/2020	73079	HARBECKS TRANSPORT	SAND AND GRAVEL SUPPLIES	\$225,410.28
17/07/2020	73065	HEATH AND GAIL PERRY	WATER CHARGES REIMBURSEMENT	\$1,444.95
17/07/2020	73145	HELEN LEE	GLC MEMBERSHIP REFUND	92,11110
	,5145		and the modern me and	\$535 M
	72745		LEGAL SERVICES	
	73245	HERBERT SMITH FREEHILLS	LEGAL SERVICES	\$677.6
17/07/2020	73272	HIP POCKET WORKWEAR	UNIFORMS & PROTECTIVE CLOTHING	\$677.60 \$5,446.60
17/07/2020 23/07/2020	73272 73366	HIP POCKET WORKWEAR HIP POCKET WORKWEAR	UNIFORMS & PROTECTIVE CLOTHING UNIFORMS & PROTECTIVE CLOTHING	\$677.60 \$5,446.60 \$62.70
17/07/2020 23/07/2020 17/07/2020	73272	HIP POCKET WORKWEAR HIP POCKET WORKWEAR HITHERGREEN BUSHFIRE BRIGADE	UNIFORMS & PROTECTIVE CLOTHING	\$677.60 \$5,446.60 \$62.70
17/07/2020 23/07/2020 17/07/2020	73272 73366	HIP POCKET WORKWEAR HIP POCKET WORKWEAR	UNIFORMS & PROTECTIVE CLOTHING UNIFORMS & PROTECTIVE CLOTHING	\$677.60 \$5,446.6 \$62.70 \$1,680.00
17/07/2020 23/07/2020 17/07/2020 17/07/2020	73272 73366 73224	HIP POCKET WORKWEAR HIP POCKET WORKWEAR HITHERGREEN BUSHFIRE BRIGADE	UNIFORMS & PROTECTIVE CLOTHING UNIFORMS & PROTECTIVE CLOTHING PETTY CASH REIMBURSEMENT	\$677.66 \$5,446.65 \$62.70 \$1,680.00 \$8,481.00
17/07/2020 17/07/2020 23/07/2020 17/07/2020 17/07/2020 23/07/2020 17/07/2020	73272 73366 73224 73116	HIP POCKET WORKWEAR HIP POCKET WORKWEAR HITHERGREEN BUSHFIRE BRIGADE HUMANE SOLUTIONS	UNIFORMS & PROTECTIVE CLOTHING UNIFORMS & PROTECTIVE CLOTHING PETTY CASH REIMBURSEMENT MONITORING AND TRAPPING OF PEST SPECIES	\$677.6 \$5,446.6 \$62.7 \$1,680.0 \$8,481.0 \$1,920.2
17/07/2020 23/07/2020 17/07/2020 17/07/2020 23/07/2020 17/07/2020	73272 73366 73224 73116 73347 73067	HIP POCKET WORKWEAR HIP POCKET WORKWEAR HITHERGREEN BUSHFIRE BRIGADE HUMANE SOLUTIONS HUMES WEMBLEY CEMENT LIAN & FRIDA ROBERTSON	UNIFORMS & PROTECTIVE CLOTHING UNIFORMS & PROTECTIVE CLOTHING PETTY CASH REIMBURSEMENT MONITORING AND TRAPPING OF PEST SPECIES CONCRETE SERVICES WATER CHARGES REIMBURSEMENT	\$677.6(\$5,446.6) \$62.7(\$1,680.0) \$8,481.0(\$1,920.2) \$657.7(
17/07/2020 23/07/2020 17/07/2020 17/07/2020 23/07/2020 17/07/2020 23/07/2020 23/07/2020	73272 73366 73224 73116 73347 73067 73308	HIP POCKET WORKWEAR HIP POCKET WORKWEAR HITHERGREEN BUSHFIRE BRIGADE HUMANE SOLUTIONS HUMBES WEMBLEY CEMENT LAN & FRIDA ROBERTSON IMAGE ON LINE	UNIFORMS & PROTECTIVE CLOTHING UNIFORMS & PROTECTIVE CLOTHING PETTY CASH REIMBURSEMENT MONITORING AND TRAPPING OF PEST SPECIES CONCRETE SERVICES WATER CHARGES REIMBURSEMENT MARKETING	\$677.6(\$5,446.6) \$62.7(\$1,680.0) \$8,481.0(\$1,920.2) \$657.7(\$261.2)
17/07/2020 23/07/2020 17/07/2020 17/07/2020 23/07/2020 17/07/2020 23/07/2020 17/07/2020	73272 73366 73224 73116 73347 73067 73308 72971	HIP POCKET WORKWEAR HIP POCKET WORKWEAR HITHERGREEN BUSHFIRE BRIGADE HUMANE SOLUTIONS HUMES WEMBLEY CEMENT IAN & FRIDA ROBERTSON IMAGE ON LINE INFOCOUNCIL PTY LTD	UNIFORMS & PROTECTIVE CLOTHING UNIFORMS & PROTECTIVE CLOTHING PETTY CASH REIMBURSEMENT MONITORING AND TRAPPING OF PEST SPECIES CONCRETE SERVICES WATER CHARGES REIMBURSEMENT MARKETING SOFTWARE SERVICES	\$677.6(\$5,446.6; \$62.7(\$1,680.0) \$8,481.0(\$1,920.2; \$657.7(\$261.2;
17/07/2020 23/07/2020 17/07/2020 17/07/2020 23/07/2020 17/07/2020 23/07/2020 17/07/2020 14/07/2020	73272 73366 73224 73116 73347 73067 73308 72971 72916	HIP POCKET WORKWEAR HIP POCKET WORKWEAR HITHERGREEN BUSHFIRE BRIGADE HUMANE SOLUTIONS HUMES WEMBLEY CEMENT IAN & FRIDA ROBERTSON IMAGE ON LINE INFOCOUNCIL PTY LTD INNOVEST CONSTRUCTION	UNIFORMS & PROTECTIVE CLOTHING UNIFORMS & PROTECTIVE CLOTHING PETTY CASH REIMBURSEMENT MONITORING AND TRAPPING OF PEST SPECIES CONCRETE SERVICES WATER CHARGES REIMBURSEMENT MARKETING SOFTWARE SERVICES CONSTRUCTION SERVICES	\$677.6i \$5,446.6i \$62.7i \$1,680.0i \$8,481.0i \$1,920.2i \$657.7i \$261.2i \$19,508.5i
17/07/2020 23/07/2020 17/07/2020 17/07/2020 23/07/2020 23/07/2020 17/07/2020 17/07/2020 14/07/2020 17/07/2020	73272 73366 73224 73116 73347 73067 73308 72971 72916 73270	HIP POCKET WORKWEAR HIP POCKET WORKWEAR HITHERGREEN BUSHFIRE BRIGADE HUMANE SOLUTIONS HUMBES WEMBLEY CEMENT IAN & FRIDA ROBERTSON IMAGE ON LINE INFOCOUNCIL PTY LTD INNOVEST CONSTRUCTION INSIGHT ENTERPRISES AUSTRALIA PTY LTD	UNIFORMS & PROTECTIVE CLOTHING UNIFORMS & PROTECTIVE CLOTHING PETTY CASH REIMBURSEMENT MONITORING AND TRAPPING OF PEST SPECIES CONCRETE SERVICES WATER CHARGES REIMBURSEMENT MARKETING SOFTWARE SERVICES CONSTRUCTION SERVICES IT SERVICES AND DIGITAL TRANSFORMATION	\$677.6(\$5,446.6: \$62.7' \$1,680.0(\$8,481.0(\$1,920.2' \$657.7(\$261.2' \$19,508.5(\$124,000.8(\$4,400.0)
17/07/2020 23/07/2020 17/07/2020 17/07/2020 17/07/2020 23/07/2020 17/07/2020 23/07/2020 17/07/2020 14/07/2020 17/07/2020 17/07/2020 17/07/2020	73272 73366 73224 73116 73347 73067 73308 72971 72916 73270 73114	HIP POCKET WORKWEAR HIP POCKET WORKWEAR HITHERGREEN BUSHFIRE BRIGADE HUMANE SOLUTIONS HUMES WEMBLEY CEMENT IAN & FRIDA ROBERTSON IMAGE ON LINE INFOCOUNCIL PTY LTD INNOVEST CONSTRUCTION INSIGHT ENTERPRISES AUSTRALIA PTY LTD INSTANT PRODUCTS HIRE	UNIFORMS & PROTECTIVE CLOTHING UNIFORMS & PROTECTIVE CLOTHING PETTY CASH REIMBURSEMENT MONITORING AND TRAPPING OF PEST SPECIES CONCRETE SERVICES WATER CHARGES REIMBURSEMENT MARKETING SOFTWARE SERVICES CONSTRUCTION SERVICES IT SERVICES AND DIGITAL TRANSFORMATION PUBLIC ABLUTIONS HIRE AND SALES	\$677.6i \$5,446.6i \$62.7i \$1,680.0i \$8,481.0i \$1,920.2: \$657.7i \$261.2: \$19,508.5i \$1,240,000.8i \$4,400.0i
17/07/2020 23/07/2020 17/07/2020 17/07/2020 23/07/2020 23/07/2020 23/07/2020 17/07/2020 14/07/2020 17/07/2020	73272 73366 73224 73116 73367 73067 73308 72971 72916 73270 73114 73310	HIP POCKET WORKWEAR HIP POCKET WORKWEAR HIP POCKET WORKWEAR HITHERGREN BUSHFIRE BRIGADE HUMANE SOLUTIONS HUMES WEMBLEY CEMENT LAN & FRIDA ROBERTSON IMAGE ON LINE INFOCOUNCIL PTY LTD INNOVEST CONSTRUCTION INSIGHT ENTERPRISES AUSTRALIA PTY LTD INSTANT PRODUCTS HIRE INVESTING IN OUR YOUTH INC	UNIFORMS & PROTECTIVE CLOTHING UNIFORMS & PROTECTIVE CLOTHING PETTY CASH REIMBURSEMENT MONITORING AND TRAPPING OF PEST SPECIES CONCRETE SERVICES WATER CHARGES REIMBURSEMENT MARKETING SOFTWARE SERVICES CONSTRUCTION SERVICES IT SERVICES AND DIGITAL TRANSFORMATION	\$677.6i \$5,446.6i \$62.7i \$1,680.0i \$8,481.0i \$1,920.2: \$657.7i \$261.2: \$19,508.5i \$1,240,000.8i \$4,400.0i
17/07/2020 23/07/2020 17/07/2020 17/07/2020 17/07/2020 23/07/2020 17/07/2020 23/07/2020 17/07/2020 14/07/2020 17/07/2020 17/07/2020 17/07/2020	73272 73366 73224 73116 73347 73067 73308 72971 72916 73270 73114	HIP POCKET WORKWEAR HIP POCKET WORKWEAR HITHERGREEN BUSHFIRE BRIGADE HUMANE SOLUTIONS HUMES WEMBLEY CEMENT IAN & FRIDA ROBERTSON IMAGE ON LINE INFOCOUNCIL PTY LTD INNOVEST CONSTRUCTION INSIGHT ENTERPRISES AUSTRALIA PTY LTD INSTANT PRODUCTS HIRE	UNIFORMS & PROTECTIVE CLOTHING UNIFORMS & PROTECTIVE CLOTHING PETTY CASH REIMBURSEMENT MONITORING AND TRAPPING OF PEST SPECIES CONCRETE SERVICES WATER CHARGES REIMBURSEMENT MARKETING SOFTWARE SERVICES CONSTRUCTION SERVICES IT SERVICES AND DIGITAL TRANSFORMATION PUBLIC ABLUTIONS HIRE AND SALES	\$677.6i \$5,446.6i \$62.7i \$1,680.0i \$8,481.0i \$1,920.2i \$657.7i \$261.2i \$19,508.5i \$124,000.8i \$4,400.0i \$2,642.9i
17/07/2020 23/07/2020 17/07/2020 17/07/2020 17/07/2020 23/07/2020 17/07/2020 17/07/2020 14/07/2020 17/07/2020 17/07/2020 23/07/2020 23/07/2020 23/07/2020	73272 73366 73224 73116 73347 73067 73308 72971 72916 73270 73114 73310 73353	HIP POCKET WORKWEAR HIP POCKET WORKWEAR HIP POCKET WORKWEAR HITHERGREEN BUSHFIRE BRIGADE HUMANE SOLUTIONS HUMBES WEMBLEY CEMENT IAN & FRIDA ROBERTSON IMAGE ON LINE INFOCOUNCIL PTY LTD INNOVEST CONSTRUCTION INSIGHT ENTERPRISES AUSTRALIA PTY LTD INSTANT PRODUCTS HIRE INVESTING IN OUR YOUTH INC IT VISION AUSTRALIA PTY LTD	UNIFORMS & PROTECTIVE CLOTHING UNIFORMS & PROTECTIVE CLOTHING PETTY CASH REIMBURSEMENT MONITORING AND TRAPPING OF PEST SPECIES CONCRETE SERVICES WATER CHARGES REIMBURSEMENT MARKETING SOFTWARE SERVICES CONSTRUCTION SERVICES IT SERVICES AND DIGITAL TRANSFORMATION PUBLIC ABLUTIONS HIRE AND SALES SUPPORT SERVICES - CHILDCARE VACATION SOFTWARE SERVICES	\$677.6i \$5,446.6: \$62.7; \$1,680.0i \$8,481.0i \$1,920.2; \$657.7; \$261.2; \$19,508.5; \$124,000.8i \$4,400.0i \$2,642.9; \$613.8i
17/07/2020 23/07/2020 17/07/2020 17/07/2020 17/07/2020 23/07/2020 23/07/2020 17/07/2020 14/07/2020 17/07/2020 17/07/2020 23/07/2020 23/07/2020 23/07/2020 23/07/2020 17/07/2020	73272 73366 73224 73116 73347 73067 73308 72971 72916 73270 73114 73310 73353 73055	HIP POCKET WORKWEAR HIP POCKET WORKWEAR HIP POCKET WORKWEAR HITHERGREEN BUSHFIRE BRIGADE HUMANE SOLUTIONS HUMBES WEMBLEY CEMENT IAN & FRIDA ROBERTSON IMAGE ON LINE INFOCOUNCIL PTY LTD INNOVEST CONSTRUCTION INSIGHT ENTERPRISES AUSTRALIA PTY LTD INSTANT PRODUCTS HIRE INVESTING IN OUR YOUTH INC IT YISION AUSTRALIA PTY LTD J & R PETHER	UNIFORMS & PROTECTIVE CLOTHING UNIFORMS & PROTECTIVE CLOTHING PETTY CASH REIMBURSEMENT MONITORING AND TRAPPING OF PEST SPECIES CONCRETE SERVICES WATER CHARGES REIMBURSEMENT MARKETING SOFTWARE SERVICES CONSTRUCTION SERVICES IT SERVICES AND DIGITAL TRANSFORMATION PUBLIC ABLUTIONS HIRE AND SALES SUPPORT SERVICES - CHILDCARE VACATION SOFTWARE SERVICES WATER CHARGES REIMBURSEMENT	\$677.61 \$5,446.6. \$62,77 \$1,680.01 \$1,920.2 \$657.7: \$261.22 \$19,508.56 \$124,000.80 \$4,400.01 \$4,400.01 \$6,050.01 \$6,050.01 \$1,542.25
17/07/2020 23/07/2020 17/07/2020 17/07/2020 23/07/2020 23/07/2020 17/07/2020 23/07/2020 14/07/2020 17/07/2020 17/07/2020 23/07/2020 23/07/2020 17/07/2020 17/07/2020 17/07/2020 17/07/2020 14/07/2020 23/07/2020	73272 73366 73224 73116 73347 73067 73308 72971 72916 73270 73114 73310 73353 73055 72898	HIP POCKET WORKWEAR HIP POCKET WORKWEAR HIP POCKET WORKWEAR HITHERGREEN BUSHFIRE BRIGADE HUMANE SOLUTIONS HUMBES WEMBLEY CEMENT IAN & FRIDA ROBERTSON IMAGE ON LINE INFOCOUNCIL PTY LTD INNOVEST CONSTRUCTION INSIGHT ENTERPRISES AUSTRALIA PTY LTD INSTANT PRODUCTS HIRE INVESTING IN OUR YOUTH INC IT VISION AUSTRALIA PTY LTD J & R PETHER	UNIFORMS & PROTECTIVE CLOTHING UNIFORMS & PROTECTIVE CLOTHING PETTY CASH REIMBURSEMENT MONITORING AND TRAPPING OF PEST SPECIES CONCRETE SERVICES WATER CHARGES REIMBURSEMENT MARKETING SOFTWARE SERVICES CONSTRUCTION SERVICES IT SERVICES AND DIGITAL TRANSFORMATION PUBLIC ABLUTIONS HIRE AND SALES SUPPORT SERVICES - CHILDCARE VACATION SOFTWARE SERVICES WATER CHARGES REIMBURSEMENT STAFF REIMBURSEMENT	\$677.6i \$5,446.6: \$62.7' \$1,680.0i \$8,481.0i \$1,920.2' \$657.7' \$261.2' \$19,508.5' \$124,000.8i \$4,400.0i \$2,642.9; \$613.8i \$6,050.0i
17/07/2020 23/07/2020 17/07/2020 17/07/2020 23/07/2020 17/07/2020 23/07/2020 17/07/2020 17/07/2020 17/07/2020 17/07/2020 17/07/2020 23/07/2020 23/07/2020 17/07/2020 17/07/2020 17/07/2020 17/07/2020 17/07/2020 17/07/2020 17/07/2020	73272 73366 73224 73116 73347 73067 73308 72971 72916 73270 73114 73310 73353 73055 72898 72946	HIP POCKET WORKWEAR HIP POCKET WORKWEAR HIP POCKET WORKWEAR HITHERGREEN BUSHFIRE BRIGADE HUMANE SOLUTIONS HUMBES WEMBLEY CEMENT IAN & FRIDA ROBERTSON IMAGE ON LINE INFOCOUNCIL PTY LTD INNOVEST CONSTRUCTION INSIGHT ENTERPRISES AUSTRALIA PTY LTD INSTANT PRODUCTS HIRE INVESTING IN OUR YOUTH INC IT VISION AUSTRALIA PTY LTD J & R PETHER JACQUELINE HAPP JAUNDIA GALLERY & FRAMERS	UNIFORMS & PROTECTIVE CLOTHING UNIFORMS & PROTECTIVE CLOTHING PETTY CASH REIMBURSEMENT MONITORING AND TRAPPING OF PEST SPECIES CONCRETE SERVICES WATER CHARGES REIMBURSEMENT MARKETING SOFTWARE SERVICES CONSTRUCTION SERVICES IT SERVICES AND DIGITAL TRANSFORMATION PUBLIC ABLUTIONS HIRE AND SALES SUPPORT SERVICES - CHILDCARE VACATION SOFTWARE SERVICES WATER CHARGES REIMBURSEMENT STAFF REIMBURSEMENT ART SALES	\$677.61 \$5,446.6 \$62.71 \$1,680.01 \$1,920.2 \$657.71 \$261.2; \$19,508.51 \$124,000.8 \$4,400.01 \$2,642.91 \$613.81 \$6,050.01 \$1,542.21
17/07/2020 23/07/2020 17/07/2020 17/07/2020 23/07/2020 23/07/2020 17/07/2020 23/07/2020 17/07/2020 14/07/2020 17/07/2020 23/07/2020 23/07/2020 23/07/2020 14/07/2020 14/07/2020 14/07/2020 14/07/2020 14/07/2020 14/07/2020 23/07/2020 23/07/2020 23/07/2020 23/07/2020 23/07/2020	73272 73366 73224 73116 73347 73067 73308 72971 72916 73270 73114 73310 73353 73055 72898 72946 73327	HIP POCKET WORKWEAR HIP POCKET WORKWEAR HIP POCKET WORKWEAR HITHERGREEN BUSHFIRE BRIGADE HUMANE SOLUTIONS HUMBES WEMBLEY CEMENT IAN & FRIDA ROBERTSON IMAGE ON LINE INFOCOUNCIL PTY LTD INNOVEST CONSTRUCTION INSIGHT ENTERPRISES AUSTRALIA PTY LTD INSTANT PRODUCTS HIRE INVESTING IN OUR YOUTH INC IT VISION AUSTRALIA PTY LTD J & R PETHER JACQUELINE HAPP JALUNDIA GALLERY & FRAMERS JAMES BENNETT	UNIFORMS & PROTECTIVE CLOTHING UNIFORMS & PROTECTIVE CLOTHING PETTY CASH REIMBURSEMENT MONITORING AND TRAPPING OF PEST SPECIES CONCRETE SERVICES WATER CHARGES REIMBURSEMENT MARKETING SOFTWARE SERVICES CONSTRUCTION SERVICES IT SERVICES AND DIGITAL TRANSFORMATION PUBLIC ABLUTIONS HIRE AND SALES SUPPORT SERVICES - CHILDCARE VACATION SOFTWARE SERVICES WATER CHARGES REIMBURSEMENT STAF REIMBURSEMENT STAF REIMBURSEMENT ART SALES SPECIALIST UBRARY RESOURCES	\$677.61 \$5,446.6. \$62,77 \$1,680.01 \$1,920.2 \$557.7: \$261.22 \$19,508.56 \$124,000.80 \$4,400.01 \$6,050.00 \$1,542.22 \$39.99 \$14.00 \$35.42.20 \$33.40 \$35.42.20 \$3
17/07/2020 23/07/2020 17/07/2020 17/07/2020 17/07/2020 23/07/2020 17/07/2020 23/07/2020 17/07/2020 17/07/2020 17/07/2020 23/07/2020 23/07/2020 23/07/2020 17/07/2020 17/07/2020 17/07/2020 17/07/2020 17/07/2020 17/07/2020 17/07/2020 17/07/2020 17/07/2020	73272 73366 73224 73116 73347 73067 73308 72971 72916 73270 73114 73310 73353 73055 72898 72946 73327 72961	HIP POCKET WORKWEAR HIP POCKET WORKWEAR HIP POCKET WORKWEAR HITHERGREEN BUSHFIRE BRIGADE HUMANE SOLUTIONS HUMES WENBLEY CEMENT LAN & FRIDA ROBERTSON IMAGE ON LINE INFOCOUNCIL PTY LTD INNOVEST CONSTRUCTION INSIGHT ENTERPRISES AUSTRALIA PTY LTD INSTANT PRODUCTS HIRE INVESTING IN OUR YOUTH INC IT VISION AUSTRALIA PTY LTD J & R PETHER JACQUELINE HAPP JALINDIA GALLERY & FRAMERS JAMES BENNETT JANDCO ELECTRICS	UNIFORMS & PROTECTIVE CLOTHING UNIFORMS & PROTECTIVE CLOTHING PETTY CASH REIMBURSEMENT MONITORING AND TRAPPING OF PEST SPECIES CONCRETE SERVICES WATER CHARGES REIMBURSEMENT MARKETING SOFTWARE SERVICES CONSTRUCTION SERVICES IT SERVICES AND DIGITAL TRANSFORMATION PUBLIC ABLUTIONS HIRE AND SALES SUPPORT SERVICES - CHILDCARE VACATION SOFTWARE SERVICES WATER CHARGES REIMBURSEMENT STAFT REIMBURSEMENT ART SALES SPECIALIST LIBRARY RESOURCES ELECTRICAL SERVICES	\$677.6(\$5,446.6) \$62,77 \$1,680.0(\$8,481.0) \$657.7(\$261.2: \$19,008.8(\$4,400.0) \$2,642.9; \$613.8(\$6,050.0) \$1,542.2: \$39.99 \$14.0(\$35.4) \$35.4(\$35.4) \$
17/07/2020 23/07/2020 17/07/2020 17/07/2020 23/07/2020 23/07/2020 17/07/2020 23/07/2020 17/07/2020 14/07/2020 17/07/2020 23/07/2020 23/07/2020 23/07/2020 14/07/2020 14/07/2020 14/07/2020 14/07/2020 14/07/2020 14/07/2020 23/07/2020 23/07/2020 23/07/2020 23/07/2020 23/07/2020	73272 73366 73224 73116 73347 73067 73308 72971 72916 73270 73114 73310 73353 73055 72898 72946 73327	HIP POCKET WORKWEAR HIP POCKET WORKWEAR HIP POCKET WORKWEAR HITHERGREEN BUSHFIRE BRIGADE HUMANE SOLUTIONS HUMBES WEMBLEY CEMENT IAN & FRIDA ROBERTSON IMAGE ON LINE INFOCOUNCIL PTY LTD INNOVEST CONSTRUCTION INSIGHT ENTERPRISES AUSTRALIA PTY LTD INSTANT PRODUCTS HIRE INVESTING IN OUR YOUTH INC IT VISION AUSTRALIA PTY LTD J & R PETHER JACQUELINE HAPP JALUNDIA GALLERY & FRAMERS JAMES BENNETT	UNIFORMS & PROTECTIVE CLOTHING UNIFORMS & PROTECTIVE CLOTHING PETTY CASH REIMBURSEMENT MONITORING AND TRAPPING OF PEST SPECIES CONCRETE SERVICES WATER CHARGES REIMBURSEMENT MARKETING SOFTWARE SERVICES CONSTRUCTION SERVICES IT SERVICES AND DIGITAL TRANSFORMATION PUBLIC ABLUTIONS HIRE AND SALES SUPPORT SERVICES - CHILDCARE VACATION SOFTWARE SERVICES WATER CHARGES REIMBURSEMENT STAF REIMBURSEMENT STAF REIMBURSEMENT ART SALES SPECIALIST UBRARY RESOURCES	\$677.6 \$5,446.6 \$62.7 \$1,680.0 \$8,481.0 \$1,920.2 \$657.7 \$261.2 \$1,900.8 \$4,400.0 \$2,642.9 \$613.8 \$6,050.0 \$1,542.2 \$39.9 \$14.0 \$35.4
17/07/2020 23/07/2020 17/07/2020 17/07/2020 23/07/2020 17/07/2020 23/07/2020 17/07/2020 17/07/2020 17/07/2020 17/07/2020 17/07/2020 23/07/2020 23/07/2020 17/07/2020 17/07/2020 17/07/2020 17/07/2020 17/07/2020 17/07/2020 17/07/2020 17/07/2020 17/07/2020 17/07/2020 17/07/2020	73272 73366 73224 73116 73347 73067 73308 72971 72916 73270 73114 73310 73353 73055 72898 72946 73327 72961	HIP POCKET WORKWEAR HIP POCKET WORKWEAR HIP POCKET WORKWEAR HITHERGREEN BUSHFIRE BRIGADE HUMANE SOLUTIONS HUMES WENBLEY CEMENT LAN & FRIDA ROBERTSON IMAGE ON LINE INFOCOUNCIL PTY LTD INNOVEST CONSTRUCTION INSIGHT ENTERPRISES AUSTRALIA PTY LTD INSTANT PRODUCTS HIRE INVESTING IN OUR YOUTH INC IT VISION AUSTRALIA PTY LTD J & R PETHER JACQUELINE HAPP JALINDIA GALLERY & FRAMERS JAMES BENNETT JANDCO ELECTRICS	UNIFORMS & PROTECTIVE CLOTHING UNIFORMS & PROTECTIVE CLOTHING PETTY CASH REIMBURSEMENT MONITORING AND TRAPPING OF PEST SPECIES CONCRETE SERVICES WATER CHARGES REIMBURSEMENT MARKETING SOFTWARE SERVICES CONSTRUCTION SERVICES IT SERVICES AND DIGITAL TRANSFORMATION PUBLIC ABLUTIONS HIRE AND SALES SUPPORT SERVICES - CHILDCARE VACATION SOFTWARE SERVICES WATER CHARGES REIMBURSEMENT STAFT REIMBURSEMENT ART SALES SPECIALIST LIBRARY RESOURCES ELECTRICAL SERVICES	\$677.6 \$5,446.6 \$62.7 \$1,680.0 \$1,920.2 \$657.7 \$261.2 \$19,508.5 \$124,000.8 \$4,400.0 \$2,642.9 \$613.8 \$6,050.0 \$1,542.2 \$39.9 \$14.0 \$2,642.9 \$39.9 \$4,400.0
17/07/2020 17/07/2020 17/07/2020 17/07/2020 17/07/2020 17/07/2020 23/07/2020 17/07/2020 23/07/2020 14/07/2020 17/07/2020 17/07/2020 23/07/2020 17/07/2020 17/07/2020 17/07/2020 17/07/2020 17/07/2020 17/07/2020 17/07/2020 17/07/2020 17/07/2020 17/07/2020 17/07/2020 17/07/2020 17/07/2020 17/07/2020 17/07/2020 17/07/2020	73272 73366 73224 73116 73317 73067 7308 72971 72916 73270 73114 73310 73353 73055 72898 72946 73277 72961 73174 73197	HIP POCKET WORKWEAR HIP POCKET WORKWEAR HIP POCKET WORKWEAR HITHERGREEN BUSHFIRE BRIGADE HUMANE SOLUTIONS HUMES WEMBLEY CEMENT IAN & FRIDA ROBERTSON IMAGE ON LINE INFOCOUNCIL PTY LTD INNOVEST CONSTRUCTION INSIGHT ENTERPRISES AUSTRALIA PTY LTD INSTANT PRODUCTS HIRE INVESTING IN OUR YOUTH INC IT VISION AUSTRALIA PTY LTD JA R P PETHER JACQUELINE HAPP JALINDIA GALLERY & FRAMERS JAMES BENNETT JANDCO ELECTRICS JASON SIGNMAKERS JASON SIGNMAKERS JASON SIGNMAKERS JASON SIGNMAKERS	UNIFORMS & PROTECTIVE CLOTHING UNIFORMS & PROTECTIVE CLOTHING PETTY CASH REIMBURSEMENT MONITORING AND TRAPPING OF PEST SPECIES CONCRETE SERVICES WATER CHARGES REIMBURSEMENT MARKETING SOFTWARE SERVICES CONSTRUCTION SERVICES CONSTRUCTION SERVICES IT SERVICES AND DIGITAL TRANSFORMATION PUBLIC ABLUTIONS HIRE AND SALES SUPPORT SERVICES - CHILDCARE VACATION SOFTWARE SERVICES WATER CHARGES REIMBURSEMENT STAFF REIMBURSEMENT ART SALES SPECIALIST LIBRARY RESOURCES ELECTRICAL SERVICES SIGNAGE SUPPLIES ELECTRICAL SERVICES SIGNAGE SUPPLIES ELECTRICAL CONTRACTING	\$677.6i \$5,446.6i \$62,77 \$1,680.0i \$9,481.0i \$1,920.2i \$657.7i \$261.2i \$19,508.5i \$124,000.8i \$4,400.0i \$6,050.0i \$1,542.2i \$39,9i \$14.0i \$35,42.2i \$29,572.3i
17/07/2020 23/07/2020 17/07/2020 17/07/2020 17/07/2020 23/07/2020 17/07/2020 23/07/2020 17/07/2020 17/07/2020 17/07/2020 17/07/2020 23/07/2020 23/07/2020 17/07/2020 17/07/2020 17/07/2020 17/07/2020 17/07/2020 17/07/2020 17/07/2020 17/07/2020 17/07/2020 17/07/2020 17/07/2020 17/07/2020 17/07/2020 17/07/2020 17/07/2020	73272 73366 73224 73116 73347 73067 7308 72971 73108 72971 73114 73370 73313 73053 73057 72946 73270 73170 73170 73257	HIP POCKET WORKWEAR HIP POCKET WORKWEAR HIP POCKET WORKWEAR HITHERGREEN BUSHFIRE BRIGADE HUMANE SOLUTIONS HUMES WEMBLEY CEMENT LAN & FRIDA ROBERTSON IMAGE ON LINE INFOCOUNCIL PTY LTD INNOVEST CONSTRUCTION INSIGHT ENTERPRISES AUSTRALIA PTY LTD INSTANT PRODUCTS HIRE INVESTING IN OUR YOUTH INC IT VISION AUSTRALIA PTY LTD J & R PETHER JACQUELINE HAPP JALINDIA GALLERY & FRAMERS JAMES BENNETT JANDCO ELECTRICS JASON SIGNMAKERS JCW ELECTRICAL GROUP PTY LTD JD & JE CORKER	UNIFORMS & PROTECTIVE CLOTHING UNIFORMS & PROTECTIVE CLOTHING PETTY CASH REIMBURSEMENT MONITORING AND TRAPPING OF PEST SPECIES CONCRETE SERVICES WATER CHARGES REIMBURSEMENT MARKETING SOFTWARE SERVICES CONSTRUCTION SERVICES IT SERVICES AND DIGITAL TRANSFORMATION PUBLIC ABLUTIONS HIRE AND SALES SUPPORT SERVICES - CHILDCARE VACATION SOFTWARE SERVICES WATER CHARGES REIMBURSEMENT STAFT REIMBURSEMENT ART SALES SPECIALIST LIBRARY RESOURCES ELECTRICAL SERVICES SIGNAGE SUPPLIES ELECTRICAL SERVICES SIGNAGE SUPPLIES ELECTRICAL SCRIVICES SIGNAGE SUPPLIES ELECTRICAL CONTRACTING STAFT REIMBURSEMENT	\$677.6(\$55,446.6. \$56,27.7(\$1,680.0) \$8,481.0(\$58,481.0) \$657.7(\$261.2: \$1,920.2(\$5657.7(\$261.2: \$19,508.7(\$261.2: \$19,508.7(\$261.2: \$19,508.7(\$261.2: \$261.2
17/07/2020 23/07/2020 17/07/2020 17/07/2020 17/07/2020 23/07/2020 17/07/2020 23/07/2020 17/07/2020 17/07/2020 17/07/2020 17/07/2020 23/07/2020 23/07/2020 17/07/2020 17/07/2020 17/07/2020 17/07/2020 17/07/2020 17/07/2020 17/07/2020 17/07/2020 17/07/2020 17/07/2020 17/07/2020 17/07/2020 17/07/2020 17/07/2020 17/07/2020 17/07/2020	73272 73367 73224 73116 73347 73067 73067 73308 72971 72916 73270 73114 73353 73055 72898 72946 73327 72961 73170 73054 73273	HIP POCKET WORKWEAR HIP POCKET WORKWEAR HIP POCKET WORKWEAR HITHERGREEN BUSHFIRE BRIGADE HUMANE SOLUTIONS HUMBES WEMBLEY CEMENT IAN & FRIDA ROBERTSON IMAGE ON LINE INFOCOUNCIL PTY LTD INNOVEST CONSTRUCTION INSIGHT ENTERPRISES AUSTRALIA PTY LTD INSTANT PRODUCTS HIRE INVESTING IN OUR YOUTH INC IT VISION AUSTRALIA PTY LTD J & R PETHER JACQUELINE HAPP JALINDIA GALLERY & FRAMERS JAMES BENNETT JANDCO ELECTRICS JASON SIGNMAKERS JCW ELECTRICAL GROUP PTY LTD JD & JE CORKER JENNIFER BROWN	UNIFORMS & PROTECTIVE CLOTHING UNIFORMS & PROTECTIVE CLOTHING PETTY CASH REIMBURSEMENT MONITORING AND TRAPPING OF PEST SPECIES CONCRETE SERVICES WATER CHARGES REIMBURSEMENT MARKETING SOFTWARE SERVICES CONSTRUCTION SERVICES IT SERVICES AND DIGITAL TRANSFORMATION PUBLIC ABLUTIONS HIRE AND SALES SUPPORT SERVICES - CHILDCARE VACATION SOFTWARE SERVICES WATER CHARGES REIMBURSEMENT STAFF REIMBURSEMENT ART SALES SPECIALIST UBRARY RESOURCES ELECTRICAL SERVICES SIGNAGE SUPPLIES ELECTRICAL CONTRACTING STAFF REIMBURSEMENT ART SALES SIGNAGE SUPPLIES ELECTRICAL CONTRACTING STAFF REIMBURSEMENT ART SALES	\$677.61 \$5,446.6 \$62.71 \$1,680.01 \$1,920.2 \$657.71 \$261.22 \$19,508.51 \$124,000.8 \$4,400.01 \$2,642.9 \$613.81 \$6,050.01 \$1,542.21 \$39.91 \$14.01 \$2,572.31 \$35.41 \$35.
17/07/2020 23/07/2020 17/07/2020 17/07/2020 17/07/2020 23/07/2020 17/07/2020 23/07/2020 17/07/2020 14/07/2020 17/07/2020 17/07/2020 23/07/2020 23/07/2020 17/07/2020 23/07/2020	73272 73367 73224 73116 73274 73116 73377 7308 72971 72916 73270 73114 73310 73353 73055 72898 72946 73277 73961 7317 73954 73257 73280	HIP POCKET WORKWEAR HIP POCKET WORKWEAR HIP POCKET WORKWEAR HITHERGREEN BUSHFIRE BRIGADE HUMANE SOLUTIONS HUMES WEMBLEY CEMENT IAN & FRIDA ROBERTSON IMAGE ON LINE INFOCOUNCIL PTY LTD INNOVEST CONSTRUCTION INSIGHT ENTERPRISES AUSTRALIA PTY LTD INSTANT PRODUCTS HIRE INVESTING IN OUR YOUTH INC IT VISION AUSTRALIA PTY LTD JA R PETHER JACQUELINE HAPP JALINDIA GALLERY & FRAMERS JAMES BENETT JANDES GENERT JASON SIGNMAKERS JCW ELECTRICAL GROUP PTY LTD JD & JE CORKER JENNIFER BROWN JIGSAW SIGNS & PRINT	UNIFORMS & PROTECTIVE CLOTHING UNIFORMS & PROTECTIVE CLOTHING PETTY CASH REIMBURSEMENT MONITORING AND TRAPPING OF PEST SPECIES CONCRETE SERVICES WATER CHARGES REIMBURSEMENT MARKETING SOFTWARE SERVICES CONSTRUCTION SERVICES CONSTRUCTION SERVICES IT SERVICES AND DIGITAL TRANSFORMATION PUBLIC ABLUTIONS HIRE AND SALES SUPPORT SERVICES - CHILDCARE VACATION SOFTWARE SERVICES WATER CHARGES REIMBURSEMENT STAFF REIMBURSEMENT ART SALES SPECIALIST LIBRARY RESOURCES ELECTRICAL SERVICES SIGNAGE SUPPLIES ELECTRICAL SCRUCES SIGNAGE SUPPLIES ELECTRICAL CONTRACTING STAFF REIMBURSEMENT ART SALES SIGNAGE SERVICES SIGNAGE SERVICES SIGNAGE SERVICES SIGNAGE SERVICES SIGNAGE SERVICES	\$677.61 \$5,446.6. \$62,77 \$1,680.01 \$1,920.2 \$557.7: \$261.22 \$19,508.56 \$124,000.80 \$4,400.01 \$6,050.01 \$1,542.22 \$33.99 \$14.00 \$35.42.22 \$29,572.33 \$267.81 \$635.22 \$25,950.01 \$35.64 \$35.64 \$35.65 \$3
17/07/2020 23/07/2020 17/07/2020 17/07/2020 17/07/2020 23/07/2020 17/07/2020 23/07/2020 17/07/2020 17/07/2020 17/07/2020 17/07/2020 23/07/2020 23/07/2020 17/07/2020 17/07/2020 17/07/2020 17/07/2020 17/07/2020 17/07/2020 17/07/2020 17/07/2020 17/07/2020 17/07/2020 17/07/2020 17/07/2020 17/07/2020 17/07/2020 17/07/2020 17/07/2020	73272 73367 73224 73116 73347 73067 73067 73308 72971 72916 73270 73114 73353 73055 72898 72946 73327 72961 73170 73054 73273	HIP POCKET WORKWEAR HIP POCKET WORKWEAR HIP POCKET WORKWEAR HITHERGREEN BUSHFIRE BRIGADE HUMANE SOLUTIONS HUMBES WEMBLEY CEMENT IAN & FRIDA ROBERTSON IMAGE ON LINE INFOCOUNCIL PTY LTD INNOVEST CONSTRUCTION INSIGHT ENTERPRISES AUSTRALIA PTY LTD INSTANT PRODUCTS HIRE INVESTING IN OUR YOUTH INC IT VISION AUSTRALIA PTY LTD J & R PETHER JACQUELINE HAPP JAUNDIA GALLERY & FRAMERS JAMES BENNETT JANDCO ELECTRICS JASON SIGNMAKERS JCW ELECTRICAL GROUP PTY LTD JD & JE CORKER JENNIER BROWN JIGSAW SIGNS & PRINT JIMS FIRST	UNIFORMS & PROTECTIVE CLOTHING UNIFORMS & PROTECTIVE CLOTHING PETTY CASH REIMBURSEMENT MONITORING AND TRAPPING OF PEST SPECIES CONCRETE SERVICES WATER CHARGES REIMBURSEMENT MARKETING SOFTWARE SERVICES CONSTRUCTION SERVICES IT SERVICES AND DIGITAL TRANSFORMATION PUBLIC ABLUTIONS HIRE AND SALES SUPPORT SERVICES - CHILDCARE VACATION SOFTWARE SERVICES WATER CHARGES REIMBURSEMENT STAFF REIMBURSEMENT ART SALES SPECIALIST UBRARY RESOURCES ELECTRICAL SERVICES SIGNAGE SUPPLIES ELECTRICAL CONTRACTING STAFF REIMBURSEMENT ART SALES SIGNAGE SUPPLIES ELECTRICAL CONTRACTING STAFF REIMBURSEMENT ART SALES	\$677.61 \$5,446.6. \$62,77 \$1,680.01 \$1,920.2 \$557.7: \$261.22 \$19,508.56 \$124,000.80 \$4,400.01 \$6,050.01 \$1,542.22 \$33.99 \$14.00 \$35.42.22 \$29,572.33 \$267.81 \$635.22 \$25,950.01 \$35.64 \$35.64 \$35.65 \$3
17/07/2020 17/07/2020 17/07/2020 17/07/2020 17/07/2020 17/07/2020 23/07/2020 17/07/2020 23/07/2020 17/07/2020 17/07/2020 17/07/2020 23/07/2020 17/07/2020	73272 73367 73224 73116 73274 73116 73377 7308 72971 72916 73270 73114 73310 73353 73055 72898 72946 73277 73961 7317 73954 73257 73280	HIP POCKET WORKWEAR HIP POCKET WORKWEAR HIP POCKET WORKWEAR HITHERGREEN BUSHFIRE BRIGADE HUMANE SOLUTIONS HUMES WEMBLEY CEMENT IAN & FRIDA ROBERTSON IMAGE ON LINE INFOCOUNCIL PTY LTD INNOVEST CONSTRUCTION INSIGHT ENTERPRISES AUSTRALIA PTY LTD INSTANT PRODUCTS HIRE INVESTING IN OUR YOUTH INC IT VISION AUSTRALIA PTY LTD JA R PETHER JACQUELINE HAPP JALINDIA GALLERY & FRAMERS JAMES BENETT JANDES GENERT JASON SIGNMAKERS JCW ELECTRICAL GROUP PTY LTD JD & JE CORKER JENNIFER BROWN JIGSAW SIGNS & PRINT	UNIFORMS & PROTECTIVE CLOTHING UNIFORMS & PROTECTIVE CLOTHING PETTY CASH REIMBURSEMENT MONITORING AND TRAPPING OF PEST SPECIES CONCRETE SERVICES WATER CHARGES REIMBURSEMENT MARKETING SOFTWARE SERVICES CONSTRUCTION SERVICES CONSTRUCTION SERVICES IT SERVICES AND DIGITAL TRANSFORMATION PUBLIC ABLUTIONS HIRE AND SALES SUPPORT SERVICES - CHILDCARE VACATION SOFTWARE SERVICES WATER CHARGES REIMBURSEMENT STAFF REIMBURSEMENT ART SALES SPECIALIST LIBRARY RESOURCES ELECTRICAL SERVICES SIGNAGE SUPPLIES ELECTRICAL SCRUCES SIGNAGE SUPPLIES ELECTRICAL CONTRACTING STAFF REIMBURSEMENT ART SALES SIGNAGE SERVICES SIGNAGE SERVICES SIGNAGE SERVICES SIGNAGE SERVICES SIGNAGE SERVICES	\$677.6(\$55,446.6) \$55,446.6(\$56,277 \$1,680.0(\$8,481.0(\$1,920.2(\$657.7(\$261.2(\$51,920.2(\$51,
17/07/2020 23/07/2020 17/07/2020 17/07/2020 17/07/2020 23/07/2020 17/07/2020 23/07/2020 17/07/2020	73272 73366 73224 73116 73347 73067 7308 72971 73108 72971 73114 73310 73353 73055 72898 72946 73270 731170 73057 7307 7305 7305 73287	HIP POCKET WORKWEAR HIP POCKET WORKWEAR HIP POCKET WORKWEAR HITHERGREEN BUSHFIRE BRIGADE HUMANE SOLUTIONS HUMBES WEMBLEY CEMENT IAN & FRIDA ROBERTSON IMAGE ON LINE INFOCOUNCIL PTY LTD INNOVEST CONSTRUCTION INSIGHT ENTERPRISES AUSTRALIA PTY LTD INSTANT PRODUCTS HIRE INVESTING IN OUR YOUTH INC IT VISION AUSTRALIA PTY LTD J & R PETHER JACQUELINE HAPP JAUNDIA GALLERY & FRAMERS JAMES BENNETT JANDCO ELECTRICS JASON SIGNMAKERS JCW ELECTRICAL GROUP PTY LTD JD & JE CORKER JENNIER BROWN JIGSAW SIGNS & PRINT JIMS FIRST	UNIFORMS & PROTECTIVE CLOTHING UNIFORMS & PROTECTIVE CLOTHING PETTY CASH REIMBURSEMENT MONITORING AND TRAPPING OF PEST SPECIES CONCRETE SERVICES WATER CHARGES REIMBURSEMENT MARKETING SOFTWARE SERVICES CONSTRUCTION SERVICES IT SERVICES AND DIGITAL TRANSFORMATION PUBLIC ABLUTIONS HIRE AND SALES SUPPORT SERVICES - CHILDCARE VACATION SOFTWARE SERVICES WATER CHARGES REIMBURSEMENT STAFT REIMBURSEMENT ART SALES SPECIALIST LIBRARY RESOURCES ELECTRICAL SERVICES SIGNAGE SUPPLIES ELECTRICAL SERVICES SIGNAGE SUPPLIES ELECTRICAL CONTRACTING STAFT REIMBURSEMENT ART SALES SIGNAGE SUPPLIES ELECTRICAL CONTRACTING STAFT REIMBURSEMENT ART SALES SIGNAGE SUPPLIES ELECTRICAL SERVICES HARDWARE SUPPLIES	\$533.00 \$677.60 \$5,446.62 \$62,76 \$1,680.00 \$8,481.00 \$1,920.27 \$261.25 \$19,508.25 \$124,000.86 \$4,400.00 \$2,642.93 \$613.78 \$61,572.25 \$134.00 \$2,642.93 \$613.80 \$5,050.00 \$1,542.25 \$267.85 \$35.95 \$31.40 \$35.47 \$29,572.32 \$267.85 \$35.95

DATE	REF#	NAME	DESCRIPTION	AMOUNT
17/07/2020	73071	JUDITH TOOKE	WATER CHARGES REIMBURSEMENT	\$299.50
17/07/2020	73259	JUICE PRINT	PRINTING SERVICES	\$1,784.00
17/07/2020	73092	JULIE GUTHRIDGE	ART SALES	\$10.50
17/07/2020	72944	KALOORUP ESTATE	BUSHFIRE OFFICER HONORARIUM	\$791.20
17/07/2020	73115	KAREN TAYLOR-VIVIAN	WATER CHARGES REIMBURSEMENT	\$1,135.80
23/07/2020	73338	KATHARINA WRIGHT	WILDLIFE RESOURCE MATERIAL	\$60.00
17/07/2020	73084	KELLY MCGORLICK	WATER CHARGES REIMBURSEMENT	\$1,322.90
17/07/2020	72942	KERRY HILL ARCHITECTS	ARCHITECTURAL SERVICES	\$4,620.00
17/07/2020	73070	KEVIN NEWELL	WATER CHARGES REIMBURSEMENT	\$1,406.40
14/07/2020 23/07/2020	72906 73313	KITCHEN TAKEOVERS KITCHEN TAKEOVERS	CATERING	\$618.00 \$1,500.00
17/07/2020	73210	KLEENHEAT GAS	CATERING GAS SERVICES	\$1,000.00
17/07/2020	73256	LANDMARK ENGINEERING	INFRASTRUCTURE SERVICES	\$20,425.90
17/07/2020	72948	LANDMARK PRODUCTS LTD	ENVIRONMENTAL SERVICES	\$75,086.00
23/07/2020	73282	LANDMARK PRODUCTS LTD	ENVIRONMENTAL SERVICES	\$10,362.00
17/07/2020	72950	LANDSAVE ORGANICS	LANDSCAPING SERVICE	\$4,092.00
17/07/2020	73148	LAUREN RUSSELL	BJTP REFUND	\$114.00
17/07/2020	73201	LAWRENCE & HANSON	ELECTRICAL/PROTECTIVE CLOTHING SUPPLIES	\$5,276.50
17/07/2020	73043	LEDA SECURITY PRODUCTS PTY LTD	SECURITY PRODUCTS	\$1,435.10
14/07/2020	72893	LEEUWIN CIVIL PTY LTD	HIRE EQUIPMENT SERVICES	\$52,087.08
23/07/2020	73278	LEEUWIN CIVIL PTY LTD	HIRE EQUIPMENT SERVICES	\$435,132.64
17/07/2020	73242	LEEUWIN TRANSPORT	COURIER SERVICES	\$895.25
17/07/2020	73236	LES MILLS ASIA PACIFIC	CONTRACT FEES	\$71.24
17/07/2020	73214	LESCHENAULT COMMUNITY NURSERY	NURSERY SUPPLIES	\$600.00
17/07/2020	72981	LG CONNECT PTY LTD	TECHNICAL CONSULTING	\$2,970.00
14/07/2020	72895	LINDA KUSAL	STAFF REIMBURSEMENT	\$68.05
17/07/2020	73132	LOCAL ADVANTAGE	ECONOMIC AND COMMUNITY GRANT	\$1,540.00
17/07/2020	73153	LOT 1150 PTY LTD ATF LOT 1150 UNIT TRUST	BOND REFUND	\$14,812.50
17/07/2020	72996	LOTEX FILTER CLEANING SERVICE	PLANT FILTER CLEANING SERVICE	\$541.28
17/07/2020	73122	MACKS PLANT HIRE P/L	EARTHMOVING, SAND AND GRAVEL SUPPLIES	\$4,842.54
17/07/2020	73260	MAIA FINANCIAL	LEASING PAYMENTS	\$2,223.09
17/07/2020	72951	MAIN ROADS OPERATING MALATESTA ROAD PAVING	BRIDGE MAINTENANCE	\$420.94
17/07/2020	73172 73348		ROAD HOTMIX / PAVING SERVICES	\$66,024.92
23/07/2020 17/07/2020	73348	MALATESTA ROAD PAVING MARGARET PARKE	ROAD HOTMIX / PAVING SERVICES ART SALES	\$27,406.62 \$28.00
14/07/2020	72902	MARGARET RIVER BUSSELTON TOURISM ASSOCIATION	ADVERTISING	\$43,979.10
17/07/2020	72973	MARGARET RIVER BOSSELTON TOURISM ASSOCIATION	MAINTENANCE SERVICES	\$21,135.40
23/07/2020	73305	MARKETFORCE PTY LTD	ADVERTISING SERVICES	\$1,297.19
17/07/2020	73154	MATTHEW ALIAN	BOND REFUND	\$100.00
17/07/2020	72962	MCG ARCHITECTS PTY LTD	ADMIN BUILDING - ARCHITECTURAL SERVICES	\$5,274.50
17/07/2020	73258	MCGREGOR WJ & J	MANAGEMENT BUSSELTON JETTY TOURIST PARK	\$4,547.00
17/07/2020	73095	MDM ENTERTAINMENT PTY LTD	DVD AND CD SUPPLY TO LIBRARY	\$58.54
17/07/2020	73160	ME RAINEY T/AS PK COURIERS	COURIER SERVICES	\$346.50
17/07/2020	72939	MEDELECT	DEFIBRILLATOR MAINTENANCE	\$588.50
17/07/2020	73157	MELISSA CLIFFORD	REFUND GLC MEMBERSHIP	\$88.00
17/07/2020	73013	MERCER CONSULTING (AUSTRALIA) PTY LTD	CLASSIFICATION AND REMUNERATION ADVICE	\$6,050.00
17/07/2020	73171	METRICUP BUSHFIRE BRIGADE	PETTY CASH REIMBURSEMENT	\$1,050.00
17/07/2020	73076	MICHAEL & KATE WILSON	WATER CHARGES REIMBURSEMENT	\$1,539.80
17/07/2020	73069	MIKE MORGAN	WATER CHARGES REIMBURSEMENT	\$1,090.95
23/07/2020	73358	MINTER ELLISON	LEGAL SERVICES	\$176.00
17/07/2020	73263	MJB INDUSTRIES	DRAINAGE SUPPLIES	\$6,574.70
14/07/2020	72896	MP & M EVERUSS	STAFF REIMBURSEMENT	\$60.00
31/07/2020	73377	MP & M EVERUSS	STAFF REIMBURSEMENT	\$766.50
17/07/2020	73164	MP ROGERS & ASSOCIATES PTY LTD	CONSULTANCY SERVICES	\$10,058.94
23/07/2020	73335	MUIR FORD BUSSELTON	VEHICLE MAINTENANCE	\$53.71
23/07/2020	73303	NARA TRAINING AND ASSESSMENT	TRAINING SERVICES	\$2,640.00
17/07/2020	73144 73060	NATURALISTE COM CLEANING NATURALISTE TURF	CLEANING SERVICES TURF MAINTENANCE SERVICES	\$1,259.50 \$581.90
16/07/2020	73060	NBN CO LIMITED	NATIONAL BROADBAND SERVICES	\$203,935.89
17/07/2020	73273	NEVERFAIL SPRINGWATER LTD	WATER REFILL SERVICE - DUNS WASTE FACILITY	\$203,935.89
23/07/2020	73367	NEVERFAIL SPRINGWATER LTD	WATER REFILL SERVICE - DONS WASTE FACILITY	\$166.35
17/07/2020	73066	NEXT HEALTH PTY LTD	INDEPENDENT MEDICAL EXAMINATION	\$2,255.00
17/07/2020	73174	NICHOLLS MACHINERY	PLANT PURCHASES / SERVICES / PARTS	\$2,256.10
17/07/2020	73217	NIGHT ALARM SECURITY (NAS)	SECURITY SERVICES	\$166.00
23/07/2020	73337	NORDIN INVESTMENT PTY LTD	ART SALES	\$288.31
17/07/2020	73093	NXT LEVEL MONKEY BUSINESS	FAMILY PASS	\$3,300.00
14/07/2020	72903	OCEAN AIR CARPET CARE	CLEANING SERVICES	\$27,687.55
17/07/2020	73058	ONSITE RENTAL GROUP OPERATIONS PTY LTD	DRY HIRE	\$34,638.96
14/07/2020	72900	OPTUS BILLING SERVICES PTY LTD	FIXED INTERNET ACCESS	\$5,002.20
17/07/2020	72978	OPTUS BILLING SERVICES PTY LTD	FIXED INTERNET ACCESS	\$567.20
23/07/2020	73285	ORANA CINEMAS BUSSELTON	ADVERTISING SERVICES	\$473.00
17/07/2020	73108	ORNITHOLOGICAL TECHNICAL SERVICES	AVIATION WILDLIFE RISK MANAGEMENT	\$4,400.00
17/07/2020	72975	PANCAKE DESIGNS RESIN	ART SALES	\$52.50
17/07/2020		PENDREY AGENCIES P/L	CHEMICAL/RURAL SUPPLIES	\$2,491.24
	73182			
17/07/2020	73209	PENFOLDS TRANSPORT PTY LTD	CARTAGE SERVICES	\$385.00
17/07/2020 23/07/2020	73209 73279	PENFOLDS TRANSPORT PTY LTD PERTH ENERGY PTY LTD	ELECTRICITY SUPPLIER	\$49,988.78
17/07/2020 23/07/2020 17/07/2020	73209 73279 73059	PENFOLDS TRANSPORT PTY LTD PERTH ENERGY PTY LTD PETER & SHARYN BAKER	ELECTRICITY SUPPLIER WATER CHARGES REIMBURSEMENT	\$49,988.78 \$2,308.35
17/07/2020 23/07/2020 17/07/2020 23/07/2020	73209 73279 73059 73343	PENFOLDS TRANSPORT PTY LTD PERTH ENERGY PTY LTD PETER & SHARYN BAKER PETER LAMBERT	ELECTRICITY SUPPLIER WATER CHARGES REIMBURSEMENT BOND REFUND	\$49,988.78 \$2,308.35 \$100.00
17/07/2020 23/07/2020 17/07/2020 23/07/2020 17/07/2020	73209 73279 73059 73343 72937	PENFOLDS TRANSPORT PTY LTD PERTH ENERGY PTY LTD PETER & SHARYN BAKER PETER LAMBERT PETER STARK	ELECTRICITY SUPPLIER WATER CHARGES REIMBURSEMENT BOND REFUND BUSHFIRE OFFICER HONORARIUM	\$49,988.78 \$2,308.35 \$100.00 \$1,580.40
17/07/2020 23/07/2020 17/07/2020 23/07/2020 17/07/2020 17/07/2020	73209 73279 73059 73343 72937 73133	PENFOLDS TRANSPORT PTY LTD PERTH ENERGY PTY LTD PETER & SHARYN BAKER PETER LAMBERT PETER STARK PHIMEDIA PTY LTD	ELECTRICITY SUPPLIER WATER CHARGES REIMBURSEMENT BOND REFUND BUSHFIRE OFFICER HONORARIUM 3D SCANNING	\$49,988.78 \$2,308.35 \$100.00 \$1,580.40 \$2,750.00
17/07/2020 23/07/2020 17/07/2020 23/07/2020 17/07/2020	73209 73279 73059 73343 72937	PENFOLDS TRANSPORT PTY LTD PERTH ENERGY PTY LTD PETER & SHARYN BAKER PETER LAMBERT PETER STARK	ELECTRICITY SUPPLIER WATER CHARGES REIMBURSEMENT BOND REFUND BUSHFIRE OFFICER HONORARIUM	\$49,988.78 \$2,308.35 \$100.00 \$1,580.40

1707/70200	DATE	REF#	NAME	DESCRIPTION	AMOUNT
1707/7020	23/07/2020	73284	PRIME INDUSTRIAL PRODUCTS PTY LTD	SAFETY EQUIPMENT	\$928.73
15907/1000 72344 OKTONESCORES FYT LID WASSESPIP COL AND EQUIPMENT 556.57.8. 15907/2001 72912 MADE LIVER STATE WASSESPIP COL AND EQUIPMENT 556.9. 15907/2001 72912 MADE LIVER STATE WASSESPIP COL AND EQUIPMENT 556.9. 15907/2001 72912 MADE LIVER STATE WASSESPIP COL AND EQUIPMENT 556.9. 15907/2002 72934 RUGHEST FICKING COLOR FYT LID ALLOO VORGE CORRECT STATE	17/07/2020	73185	PRO-LINE KERBING	KERBING SERVICES	\$31,846.43
17/07/2020 7:1009	17/07/2020	73011	PVR INDUSTRIAL PTY LTD	INDUSTRIAL PUMP REPAIRS	\$418.00
1,407/2020 7:912 REGIST TECHNOLOGIS PTY LTD	17/07/2020	73264	QK TECHNOLOGIES PTY LTD	MEMBERSHIP	\$3,517.80
\$2,000,	17/07/2020	73109	QUALITY TOOLS PTY LTD	WORKSHOP TOOLS AND EQUIPMENT	\$659.93
1,3007,0200 7,3300 REGINST TECHNOLOGISE FIT LTD	14/07/2020	72912	RAIDO LUUK	GLC REFUND	\$15.71
17/07/2020 7-3134 SIEGA ROSS CENTRE	17/07/2020	73021	REDFISH TECHNOLOGIES PTY LTD	AUDIO VIDEO CONSULTING	\$2,904.00
\$2,007/2002 73138 RISK AND CO	23/07/2020	73309	REDFISH TECHNOLOGIES PTY LTD	AUDIO VIDEO CONSULTING	\$21,409.30
12/09/2020 7-3186 MINIS JAUSTRALLANDING MINIS JAUSTRAL MAN MIN	17/07/2020	73234	RICOH BUSINESS CENTRE	OFFICE EQUIPMENT SERVICES - PHOTOCOPYING	\$4,629.82
17/07/2020 7-3027 MORREYS INT THAN & HAM SERVICE RELIGIT S. 1,870.7	17/07/2020	73138	RISE AND CO	ECONOMIC AND COMMUNITY GRANT	\$3,300.00
17/07/200 73497 8706 AUTO ELECTRICS AUTO ELECTRICA SERVICES 539.66 17/07/200 73940 8704 AUTO ELECTRICA SERVICES 539.66 17/07/200 73940 8704 AUTO ELECTRICA SERVICES 539.66 17/07/200 73940 8704 AUTO ELECTRICA SERVICES 539.66 17/07/200 73930 8704 AUTO ELECTRICA SERVICES 539.66 17/07/200 73930 8704 AUTO ELECTRICA SERVICES 539.66 17/07/200 73930 8704 AUTO ELECTRICA SERVICES 539.66 17/07/200 73947 504 EN ESCURITY SERVICES ALAM DOCUMENTE 53,40.71 17/07/200 73947 504 EN ESCURITY SERVICES ALAM DOCUMENTE 53,40.71 17/07/200 73947 504 EN ESCURITY SERVICES ALAM DOCUMENTE 53,40.71 17/07/200 73955 50.0010 17/07/200 17/07/200 73955 50.0010 17/07/200 17	23/07/2020	73363	RMS (AUSTRALIAN)P/L	SOFTWARE SERVICES	\$59.40
17/07/200 73497 8706 AUTO ELECTRICS AUTO ELECTRICA SERVICES 539.66 17/07/200 73940 8704 AUTO ELECTRICA SERVICES 539.66 17/07/200 73940 8704 AUTO ELECTRICA SERVICES 539.66 17/07/200 73940 8704 AUTO ELECTRICA SERVICES 539.66 17/07/200 73930 8704 AUTO ELECTRICA SERVICES 539.66 17/07/200 73930 8704 AUTO ELECTRICA SERVICES 539.66 17/07/200 73930 8704 AUTO ELECTRICA SERVICES 539.66 17/07/200 73947 504 EN ESCURITY SERVICES ALAM DOCUMENTE 53,40.71 17/07/200 73947 504 EN ESCURITY SERVICES ALAM DOCUMENTE 53,40.71 17/07/200 73947 504 EN ESCURITY SERVICES ALAM DOCUMENTE 53,40.71 17/07/200 73955 50.0010 17/07/200 17/07/200 73955 50.0010 17/07/200 17	17/07/2020	73017	ROBERT'S TILT TRAY & HIAB SERVICE	FREIGHT	\$1,870.00
17/07/2002 7392 1879 1	17/07/2020	73187	RODS AUTO ELECTRICS	AUTO ELECTRICAL SERVICES	\$1,390.73
17/07/2002 73125 RUTH REGUENT COORS	23/07/2020	73349	ROYAL LIFE SAVING SOCIETY - AUSTRALIA	TRAINING SERVICES	\$39.60
17/07/2002 73125 RUTH REGUENT COORS		72982		COST BENEFIT ANALYSIS	\$7,425.00
13/107/2002 73152 RIVIT BROD		73213			\$114.40
23307/2020 73319 SYAN AND KELLY FROUEDON WATER CHARGES REMOURSMENT \$2,368.01 17/07/2020 73347 AFE SQUES SCURPT PY LTD SCULITY SENCES - LANDO CCURRENCE \$5,00.01 17/07/2020 73347 AFE SQUES SCURPT PY LTD SCULITY SENCES - LANDO CCURRENCE \$5,00.01 17/07/2020 73002 SAGE CONSULTING REGISTERS FY LTD GLECTRICAL CONSULTING ENGINEER \$5,412.01 17/07/2020 73002 SCHEEGER ALUTRALAR PY LTD OUTDOOK IDENTING \$5,412.01 17/07/2020 73003 SCHEEGER ALUTRALAR PY LTD OUTDOOK IDENTING \$5,402.01 17/07/2020 73003 SECHEDOR ALUTRALAR PY LTD OUTDOOK IDENTING \$5,800.01 17/07/2020 73003 SECHEDOR ALUTRALAR PY LTD OUTDOOK IDENTING \$5,800.01 17/07/2020 73003 SECHEDOR ALUTRALAR PY LTD PAPER SENERAL		73152	RUTH BIRD	HEALTH REFUND	\$118.00
17/07/2020 73447 ASEC OSSILITION ENGINEERS FYLTO BECTEME SALVES - ALARMA OCCURRENCE \$5,00.10				WATER CHARGES REIMBURSEMENT	\$2,368.95
17/07/2020 73147 AGE CONSULTING ENGINEERS FTY LID ELECTRICAL CONSULTING ENGINEER \$5,41.0				SECURITY SERVICES - ALARM OCCURRENCE	\$1,001.00
14097/2020 72895 SAMAH PIESON STAFF REMBURSMENT \$31,820 117/07/2020 72906 SCOPE BUSNESS MAGNING ELECTRONIC EQUIPMENT \$39,250 117/07/2020 72906 SCOPE BUSNESS MAGNING ELECTRONIC EQUIPMENT \$39,250 117/07/2020 73061 SACOMANICE REVIS RAPE REFUND \$2,80,13 117/07/2020 73061 SACOMANICE REVIS RAPE REFUND \$2,80,13 117/07/2020 73061 SACOMANICE REVIS RAPE REFUND \$2,80,13 117/07/2020 73063 SACOMANICE REVIS RAPE REPUND RAPE REPUND \$2,80,13 117/07/2020 73063 SACOMANICE REVIS RAPE REPUND RAPE REPUND \$2,80,13 117/07/2020 73063 SACOMANICE REVIS \$2,80,13 117/07/2020 73063 SACOMANICE REVIS \$2,80,13 117/07/2020 73063 SACOMANICE REVIS \$3,80,13 117/07/2020 73265 SHARON WILLIAMS STAFF REMBURSMENT \$5,80,00 117/07/2020 72265 SHARON WILLIAMS STAFF REMBURSMENT \$5,80,00 117/07/2020 72262 SIGMA CHEMICALS CHEMICALS SHARON SHARO					
17/07/2020 73005 SCHREDER AUSTRALA FTY LTD					
13/07/2020 73905 SCOPE BUSINESS IMAGINES BATE REFUND \$2,80.13 \$13/07/2020 73907 \$2007					
31,077,0200					
17/07/2020 73061 SECHANGE RINS NEWSPARES & PERIODICALS \$59.875 17/07/2020 73053 SECUREPAY PTI TID PAYMENT GATEWAY \$1,540.00 17/07/2020 73053 SECUREPAY PTI TID PAYMENT GATEWAY \$1,540.00 17/07/2020 73075 SHANE & ALEXS ENRINGS NISTALLATION OF SCHEME WATER \$1,797.60 17/07/2020 73207 SHANE & ALEXS ENRINGS NISTALLATION OF SCHEME WATER \$1,797.60 17/07/2020 73207 SHANE & ALEXS ENRINGS NISTALLATION OF SCHEME WATER \$1,797.60 17/07/2020 73207 SHORE COASTAL COASTAL CONSULTANCY SERVICES \$6,00.40 17/07/2020 73207 SHORE COASTAL COASTAL CONSULTANCY SERVICES \$6,00.40 17/07/2020 73207 SHORE COASTAL COASTAL CONSULTANCY SERVICES \$6,00.40 17/07/2020 73204 SESTA TIME WAPP ILTO TRADING AS CAPE C REFRESHMENTS \$15,23.40 17/07/2020 73202 SHORE CHINACAS CHEMCALS SHPUERE \$45,33 17/07/2020 73202 SHORE CHINACAS CHEMCALS SHPUERE \$45,33 17/07/2020 73203 SHORE REVIAMAN WATER CHARGES REVIAMINES \$45,33 17/07/2020 73302 SHORE REVIAMAN WATER CHARGES REVIAMINES \$45,33 17/07/2020 73302 SHORE REVIAMAN WATER CHARGES REVIAMINES \$45,34 17/07/2020 73302 SHORE REVIAMAN WATER CHARGES REVIAMINES \$45,34 17/07/2020 73303 SHORE REVIAMAN WATER CHARGES REVIAMINES \$45,54 17/07/2020 73303 SHORE REVIAMAN WATER CHARGES REVIAMINES \$5,54 17/07/2020 73304 SHARRES REVIAMENT \$1,54 18/07/2020 73305 SHARRES REVIAMENT \$1,54 18/07/2020 73306 SHARRE					
17/07/2020 73909 SEASIDE LANDSCAPING CONTRACTORS LANDSCAPING SERVICES \$12,947.55 17/07/2020 73903 SECURITY ID PARMANEN GATEWY \$15,800 17/07/2020 73905 SHARE & ALEXIS ERNINGS INSTALLATION OF SERVICES \$14,900 17/07/2020 73255 SHARON WILLIAMS STAFF REMINIESEMENT \$5.00 17/07/2020 73255 SHARON WILLIAMS STAFF REMINIESEMENT \$5.00 17/07/2020 73255 SHARON WILLIAMS STAFF REMINIESEMENT \$5.00 17/07/2020 73265 SHARON WILLIAMS STAFF REMINIESEMENT \$5.00 17/07/2020 73265 SHORE WATER MARINE PYLTD CONTRACT CONSTAL CONSULTANT SERVICES \$6.00.00 17/07/2020 73265 SHORE WATER MARINE PYLTD SEASING CONSTAL CONSULTANT SERVICES \$6.00.00 17/07/2020 73004 SESTAT THE WAY PYL TUD TRADING AS CAPE C REPRESIMENTS \$2.52.40 17/07/2020 73004 SESTAT THE WAY PYL TUD TRADING AS CAPE C REPRESIMENTS \$2.52.40 17/07/2020 73004 SESTAT THE WAY PYL TUD TRADING AS CAPE C REPRESIMENTS \$2.52.40 17/07/2020 73004 SESTAT THE WAY PYL TUD C REPRESIMENTS \$2.52.40 17/07/2020 73005 SOLDATA AUSTRALASIA PYL TUD CAPARA E COLUMBATY \$3.57.70 17/07/2020 73002 SOLDATA AUSTRALASIA PYL TUD CAPARA E COLUMBATY \$1.57.81 17/07/2020 72903 SHARIT GROUP ENTERPRISES ENVIRO BAGS SUPPLIER \$1.50.37.81 17/07/2020 73003 SHARIT GROUP ENTERPRISES ENVIRO BAGS SUPPLIER \$1.50.37.81 17/07/2020 73004 SHARIT SERVICES \$1.57.37.81 17/07/2020 73004 SHARIT SERVICES \$1.57.37.81 17/07/2020 73004 SHARIT SERVICES \$1.57.30.81 17/07/2020 73004 SHARIT SERVICES \$1.50.37.81 17/07/2020 73004					
17/07/2020 73953 SECUREPAY FOT LTD					
17/07/2020 73295 SECURITY ID ASS. CELERANCE REQUIRED 54400					
17/07/2020 73205 SHANKE & ALEXIS ÉNNINGS INSTALLATION OF SCHENE WATER 51,797.6					
17/07/2020 73255 SHARON WILLIAMS STAFF REIMBURSSMENT 555.09.40					
17/07/2020 73267 SHORE COASTAL COASTAL CONSULTANCY SERVICES \$6,004.00 17/07/2020 73294 SHESTA TIME WA PTY LTD BIS HETY REFURSISHMENT \$15,124.31 17/07/2020 73290 SHESTA TIME WA PTY LTD TRADING AS CAPE C REFRESHMENTS \$259.44 17/07/2020 73202 SHESTA TIME WA PTY LTD TRADING AS CAPE C REFRESHMENTS \$259.41 17/07/2020 73202 SHOWARD CHIMICALS CHEMICAL SUPPLIER \$45.43.41 17/07/2020 73202 SHOWARD CHIMICALS CHEMICAL SUPPLIER \$45.43.41 17/07/2020 73203 SHOWATA AUSTRALASIA PTY LTD CARPARK EQUIPMENT \$337.77 13/07/2020 73202 SHOWARD RESPONSES THE TO CARPARK EQUIPMENT \$15.85.81 17/07/2020 73202 SHOWARD RESPONSES THE TO CARPARK EQUIPMENT \$15.87.97.16 17/07/2020 73202 SHOWARD RESPONSES THE TO CARPARK EQUIPMENT \$15.87.97.16 17/07/2020 73203 SMART GROUP ENTERPRISES ENVIRO BAGGS SUPPLIER \$1.027.31 17/07/2020 73204 SHOWARD RESPONSES THE TO SALARY PACKAGING SERVICE \$15.245.64 13/07/2020 73205 SMARTSALARY PTY LTD SALARY PACKAGING SERVICE \$15.245.64 13/07/2020 73206 SMARTSALARY PTY LTD SALARY PACKAGING SERVICE \$11.245.24 13/07/2020 73206 SOUTH WEST COUNSELING COUNSELING COUNSELING SERVICES \$11.25.79.48 13/07/2020 73206 SOUTH WEST COUNSELING COUNSELING COUNSELING SERVICES \$1.700.70 13/07/2020 73206 SOUTH WEST GOUST SERVICES SULTEMAN SERVICES \$1.700.70 13/07/2020 73208 SOUTH WEST GOUST SERVICES SULTEMAN SERVICES \$1.700.70 13/07/2020 73208 SOUTH WEST GOUST SERVICES SULTEMAN SERVICES \$1.700.70 13/07/2020 73208 SOUTH WEST GOUST SERVICES SULTEMAN SERVICES \$1.800.70 13/07/2020 73208 SOUTH WEST FORCE PROTON MARKED PROTON SERVICES \$1.800.70 13/07/2020 73208 SOUTH WEST FORCE P					
17/07/2020 73994 SISTA TIME WAP FIV TO TO RADING SCAPE C REFRESHMENTS 52594 17/07/2020 73292 SIGMA CHEMICALS GHEMICAL SUPPLIER 5454.31 17/07/2020 73208 SIGMA CHEMICALS GHEMICAL SUPPLIER 5454.31 17/07/2020 73208 SIGMA CHEMICALS FIV TO CARPARK EQUIPMENT 5337.71 17/07/2020 73310 SIGDATA AUSTRALASA PIV LTD CARPARK EQUIPMENT 5337.71 17/07/2020 73329 SIGDATA AUSTRALASA PIV LTD CARPARK EQUIPMENT 5337.71 17/07/2020 73329 SIGMA CHEMICALS PIV LTD CARPARK EQUIPMENT 5337.71 17/07/2020 73329 SIGMA CHEMICALS PIV LTD ROPE ACCESS PINTING SERVICES 515,797.61 17/07/2020 72931 SMART SALARY PIV LTD SALARY PACKAGING SERVICE 519,245.66 30/07/2020 73399 SMART SALARY PIV LTD SALARY PACKAGING SERVICE 519,245.66 31/07/2020 73399 SMART SALARY PIV LTD SALARY PACKAGING SERVICE 519,245.66 31/07/2020 73261 SOUTH WEST COUNSELING COUNSELING SERVICES 511,2759.41 31/07/2020 73261 SOUTH WEST COUNSELING COUNSELING SERVICES 511,2759.41 31/07/2020 73383 SOUTH WEST FOUNDELING COUNSELING SERVICES 512,759.61 31/07/2020 73389 SOUTH WEST FISHING TOM MANAGEMENT SOUTHORS RIREGATION AND PROJECT MANAGEMENT SABADO 71/07/2020 73880 SOUTH WEST FISHING TOM MANAGEMENT SOUTHORS RIREGATION AND PROJECT MANAGEMENT SABADO 71/07/2020 73880 SOUTH WEST FISHING TOM MANAGEMENT SOUTHORS STATIONERY 535.77					
17/07/2020 73904 SIESTA TIME WA PTY LTD TRADING AS CAPE C REFRESHMENTS S259.44 17/07/2020 73908 SIMONE REWINDAY S459.43 17/07/2020 73908 SIMONE REWINDAY S459.74 S459.74 17/07/2020 73932 SIGNAT AUSTRALASIA PTY LTD CARPARK EQUIPMENT S337.77 17/07/2020 73923 SIMONE REWINDAY S459.74					
17/07/2020 73205 SIOMA CHEMICALS OHEMICAL SUPPLIER 9545-83 17/07/2020 73068 SIOMA CHEMICALS OHEMICAL SUPPLIER 9557-87 17/07/2020 73103 SIODATA AUSTRALASA PTY LTD CARPARK EQUIPMENT S337.77 13/07/2020 73102 SYRWALER ROPE ACCESS PTY LTD CARPARK EQUIPMENT S158-18 17/07/2020 73102 SYRWALER ROPE ACCESS PTY LTD ROPE ACCESS PANTING SERVICES S157.977 / 17/07/2020 73293 SMART FOLDER THE PROPERTY ROPE ACCESS PANTING SERVICES S15.073.78 16/07/2020 73931 SMART FOLDER THE PROPERTY STATE OF					
17/07/2020 73008 SIMONE REWMAN					
17/07/2020 73303 SIGNATA AUSTRALASIA PTY LTD CAPPARK COLIPMENT S.337.78 S.371.79 SIGNATA AUSTRALASIA PTY LTD CAPPARK COLIPMENT S.15.81.81 17/07/2020 73310 SEVMALKER ROPE ACCESS PTY LTD ROPE ACCESS PAINTING SERVICES S.157.97.6 S.17/07/2020 72931 SAMAR TGROUP ENTREPRISES ENNING BASES SUPPLIER S.10.73 S.15/07/2020 72931 SAMAR TGROUP ENTREPRISES ENNING BASE SUPPLIER S.10.73 S.15/07/2020 72931 SAMAR TGROUP ENTREPRISES ENNING BASE SUPPLIER S.10.73 S.15/07/2020 73349 SOLOTH WEST COUNSELLING COUNSELLING SERVICE S.17.99.00 S.17/07/2020 73243 SOS OFFICE EQUIPMENT OFFICE EQUIPMENT SERVICES S.11.2579.4 S.17/07/2020 73243 SOLOTH WEST COUNSELLING COUNSELLING SERVICES S.11.2579.4 S.17/07/2020 73343 SOLOTH WEST COUNSELLING COUNSELLING SERVICES S.17.2570. S.17/07/2020 73343 SOLOTH WEST COUNSELLING COUNSELLING SERVICES S.17.2570. S.17/07/2020 73349 SOLUTH WEST SERVICES S.17/07/2020 73349 SOLUTH WEST SERVICES S.17/07/2020 73349 SOLUTH WEST SERVICES S.17/07/2020 73349 SOLUTH WEST SERVICE NATIONAL STATIONERY S.17/07/2020 73340 SOLUTH WEST SERVICE NATIONAL STATIONERY S.17/07/2020 73340 SOLUTH WEST SERVICE NATIONAL STATIONERY S.17/07/2020 73318 SOLUTH WEST SERVICE NATIONAL STATIONERY S.17/07/2020 S.17/07/2020 S.17/0					
12307/2020 73329 SIGNATA AUSTRALASIA PTY LTD CAPARK COLIPMENT 51.53.18 11/07/2020 73100 SVYWAUKER DPE ACCESS PTY LTD ROPE ACCESS PAINTING SERVICES 515.73.78 11/07/2020 73933 SMART GROUP ENTERPRISES ENVIRO BLAGS SUPPLIER 51.03.78 16/07/2020 739369 SMART SALRAY PTY LTD SALRAY PACKAGING SERVICE 519.24.56					
17/07/2020 73102 SYWALKER ROPE ACCESS PIT ID 800F ACCESS PAINTIN SERVICES \$157,977.6					
17/07/2020 73333 SMART GROUP ENTERPRISES ENVIRO BAGS SUPPLIER S1,073.20 17/07/2020 73369 SMARTSALARY PT LTD SALARY PACKAGING SERVICE S19,245.66 30/07/2020 73369 SMARTSALARY PT LTD SALARY PACKAGING SERVICE S17,590.2 17/07/2020 73261 SUDTH WEST COUNSELLING COUNSELLING COUNSELLING SERVICES S11,2579.4 SUDTH WEST COUNSELLING COUNSELLING COUNSELLING SERVICES S1,750.0 SALARY PACKAGING SERVICE S17,590.2 SALARY PACKAGING SERVICE S11,2579.4 SUDTH WEST COUNSELLING COUNSELLING COUNSELLING SERVICES S1,750.0 SALARY PACKAGING SERVICES SALARY PACKAGING SERVICES S1,750.0 SALARY PACKAGING SERVICES S					
15(07)70200 739211 SMARTSALARY PT LTD SALARY PACKAGING SERVICE S17, 299.02 17/07/2020 73143 SOS OFFICE EQLIPMENT OFFICE EQLIPMENT OFFICE EQLIPMENT OFFICE EQLIPMENT OFFICE EQLIPMENT OFFICE EQLIPMENT OFFICE EQUIPMENT OFFICE EQUIPMEN					
30/07/2020 73369 SMARTSALARY PTV.LTD SALARY PACKAGING SERVICE \$17,999.20 73143 \$0.00					
17/07/2020 73143 SOS OFICE EQUIPMENT OFFICE EQUIPMENT SERVICES 5112,579.46 17/07/2020 73261 SOUTH WEST COUNSELLING COUNSELLING SERVICES 51,707.00 23/07/2020 73364 SOUTH WEST COUNSELLING RATE REFUID 577.5 23/07/2020 73383 SOUTH WEST COUNSELLING RATE REFUID 577.5 23/07/2020 73383 SOUTH WEST REGATION MANAGEMENT SOUTHOWS RRIGATION AND PROJECT MANAGEMENT SA64.0 17/07/2020 73189 SOUTH WEST REGATION MANAGEMENT SOUTHOWS RRIGATION AND PROJECT MANAGEMENT S464.0 17/07/2020 73380 SOUTH WEST MERICATIONAL STATIONERY S764.0 17/07/2020 73382 SOUTH WEST OFFICE NATIONAL STATIONERY S764.0 17/07/2020 73382 SOUTH WEST OFFICE NATIONAL STATIONERY S133.6 17/07/2020 73382 SOUTH WEST OFFICE NATIONAL STATIONERY S133.6 17/07/2020 73383 SOUTHERN HABITAT NURSERY NURSERY SUPPLIES S308.0 17/07/2020 73318 SOUTHERN HABITAT NURSERY NURSERY SUPPLIES S308.0 17/07/2020 73304 SOUTHERN HABITAT NURSERY NURSERY SUPPLIES S109.0 17/07/2020 73304 SOUTHERN HABITAT NURSERY S140.0 17/07/2020 73304 SOUTHERN HABITAT NURSERY S140.0 17/07/2020 73304 SOUTHERN HABITAT NURSERY S00.0 17/07/2020 73304 SOUTHERN HABITAT NURSERY S00.0 17/07/2020 73304 SOUTHERN HABITAT NURSERY S00.0 17/07/2020 73305 SOUTHERN HABITAT NURSERY S00.0 17/07/2020 73306 SOUTHERN HABITAT NURSERY S00.0 17/07/2020 73307 SOUTHERN HABITAT NURSERY S00.0 17/07/2020 73307 SOUTHERN HABITAT NURSERY S00.0 17/07/2020 73308 SOUTHERN HABITAT NURSERY S00.0 17/07/2020 73306 SOUTHERN HABITAT NURSERY S00.0 17/07/2020 73307 SOUTHERN HABITAT NURSERY S00.0 17/07/2020 73307 SOUTHERN HABITAT NURSERY S00.0 17/					
17/07/2020 73261 SOUTH WEST COUNSELLING RATE REFUND S.77.54					
23/07/2020 733364 SOUTH WEST COUNSELLING SATE REFUND S72.50					
23/07/2020 73333 SOUTH WEST IRRIGATION MANAGEMENT SOLUTIONS IRRIGATION AND PROJECT MANAGEMENT \$484.01 17/07/2020 73189 SOUTH WEST ISUZU PLANT PURCHASES / SERVICES / PARTS \$596.93. 17/07/2020 73180 SOUTH WEST MACHINING CENTRE PLANT MAINTENANCE SERVICES \$284.01 17/07/2020 73300 SOUTH WEST OFFICE NATIONAL STATIONERY \$1,33.61 17/07/2020 73312 SOUTH WEST OFFICE NATIONAL STATIONERY \$1,33.61 17/07/2020 73312 SOUTH WEST OFFICE NATIONAL STATIONERY \$1,33.61 17/07/2020 73178 SOUTH WEST STEEL PRODUCTS STEEL PRODUCTS SUPPLIER \$2,645.51 17/07/2020 73003 SOUTHERN HABITAT NURSERY NURSERY SUPPLIES \$300.00 23/07/2020 73318 SOUTHERN HABITAT NURSERY NURSERY SUPPLIES \$500.00 17/07/2020 73318 SOUTHERN HABITAT NURSERY NURSERY SUPPLIES \$500.00 17/07/2020 73318 SOUTHWEST STRIGATION MANAGEMENT RIRIGATION AND PROJECT MANAGEMENT \$1,200.00 17/07/2020 73318 SOUTHWEST STRIGATION MANAGEMENT RIRIGATION AND PROJECT MANAGEMENT \$1,500.00 17/07/2020 733218 SOUTHWEST STRIGATION MANAGEMENT RIRIGATION AND PROJECT MANAGEMENT \$1,500.00 17/07/2020 733218 SOUTHWEST STRIGATION MANAGEMENT RIRIGATION AND PROJECT MANAGEMENT \$1,500.00 17/07/2020 733218 SOUTHWEST STRIGATION MANAGEMENT COUTDOOR POWER PLANT PURCHASES / SERVICES / PARTS \$1,200.00 17/07/2020 73321 SPYKER TECHNOLOGIES PTY LTD CCTV PRODUCTS AND SERVICES \$1,0971.15 17/07/2020 73326 ST JOHN AMBULANCE PRAST AND SERVICES \$1,0971.15 17/07/2020 73326 ST JOHN AMBULANCE PRAST AND SERVICES \$1,0971.15 17/07/2020 73038 STEPLER NO PACKAGINIG CLEANING CHEMICALS \$1,3591.17 17/07/2020 73038 STEPLER NO PACKAGINIG CLEANING CHEMICALS \$1,3591.17 17/07/2020 73038 STRUCTWELL ENGINEERS STRUCTWELL ENGINEERS \$1,0971.00 17/07/2020 73326 SUMMIT HOMES GROUP PLANNING REFUND \$696.00 17/07/2020 73325 SUMMIT HOMES GROUP PLANNING REFUND \$696.00 17/07/2020 73326 SUMMIT SIGN COMPANY PTY LTD SIGNAG					
17/07/2020 73189 SOUTH WEST ISUZU					
17/07/2020 73180 SOUTH WEST OFFICE NATIONAL STATIONARY \$35.74					
17/07/2020 73302 SOUTH WEST OFFICE NATIONAL STATIONERY \$1,33.6. 23/07/2020 73322 SOUTH WEST OFFICE NATIONAL STATIONERY \$1,333.6. 17/07/2020 73312 SOUTH WEST OFFICE NATIONAL STATIONERY \$1,333.6. 17/07/2020 73318 SOUTHERN HABITAT NURSERY NURSERY SUPPLIES \$308.00. 17/07/2020 73318 SOUTHERN HABITAT NURSERY NURSERY SUPPLIES \$1,497.35. 17/07/2020 73318 SOUTHERN HABITAT NURSERY NURSERY SUPPLIES \$1,497.35. 17/07/2020 73318 SOUTHERN HABITAT NURSERY NURSERY SUPPLIES \$1,497.35. 17/07/2020 73044 SOUTHWEST IRRIGATION MANAGEMENT IRRIGATION AND PROJECT MANAGEMENT \$1,500.00. 17/07/2020 73045 SOUTHWEST TYRE SERVICE PLANT TYRE SUPPLIER REPAIRER \$3,045.80. 23/07/2020 73342 SPORTSMARINE BOAT CENTRE OUTBOARD MOTOR \$4,730.00. 23/07/2020 73342 SPORTSMARINE BOAT CENTRE OUTBOARD MOTOR \$4,730.00. 23/07/2020 73036 STALEY FOOD & PACKAGING CLEANING CHEMICALS \$10,971.15. 23/07/2020 73038 STALEY FOOD & PACKAGING CLEANING CHEMICALS \$1,359.11. 17/07/2020 73038 STEPHEN AND TRACY PARHAM WATER CHABER (BIRBURSEMENT \$469.66. 16/07/2020 73368 STOCKER PRESTON RESIDENTIAL 8256-RENT - A NOTTLE \$860.00. 30/07/2020 73388 STRUCTWELL ENGINEERS STRUCTURAL ENGINEERING CONSULTANTS \$198.00. 17/07/2020 73988 STRUCTWELL ENGINEERS STRUCTURAL ENGINEERING CONSULTANTS \$198.00. 17/07/2020 73982 SUMPRICHOICE SUPPERANNUATION \$169.393.01. 17/07/2020 73363 SUPPER OND PACKAGING					
23/07/2020 73322 SOUTH WEST OFFICE NATIONAL STATIONERY S1.333.6.1 17/07/2020 73178 SOUTH WEST STEEL PRODUCTS STEEL PRODUCT					
17/07/2020 73178 SOUTH WEST STEEL PRODUCTS STEEL PRODUCTS SUPPLIER \$2,645.55					
17/07/2020					
23/07/2020 73318 SOUTHERN HABITAT NURSERY NURSERY SUPPLES \$1,497.35					
17/07/2020					
17/07/2020					
17/07/2020 73218 SOUTHWEST TYRE SERVICE PLANT TYRE SUPPLIER / REPAIRER \$3,045.86 23/07/2020 73342 SPORTSMARINE BOAT CENTRE OUTBOARD MOTOR \$4,730.00 23/07/2020 73301 SPYKER TECHNOLOGISE PTY LTD CCTV PRODUCTS AND SERVICES \$10,971.15 23/07/2020 73286 ST JOHN AMBULANCE FIRST AID SUPPLIES \$253.88 17/07/2020 73038 STALEY FOOD & PACKAGING CLEANING CHEMICALS \$1,359.11 17/07/2020 73038 STEWEN AND TRACY PARNHAM WATER CHARGE REIMBURSEMENT \$469.66 16/07/2020 73292 STOCKER PRESTON RESIDENTIAL \$256 -RENT - A NOTTLE \$860.00 30/07/2020 73368 STOCKER PRESTON RESIDENTIAL RENT - A NOTTLE \$860.01 17/07/2020 73368 STOCKER PRESTON RESIDENTIAL RENT - A NOTTLE \$860.01 17/07/2020 73368 STOCKER PRESTON RESIDENTIAL RENT - A NOTTLE \$860.01 17/07/2020 73232 SUMMIT HOMES GROUP PLANNING REFUND \$578.44 17/07/2020 73232 SUMMIT HOMES GROUP PLANNING REFUND \$578.44 17/07/2020 73293 SUPPRECHOICE SUPERANNUATION \$169,393.01 30/07/2020 73376 SUPERCHOICE SUPERANNUATION \$169,393.01 17/07/2020 73341 SUPPER ROAD CATERING \$2,620.55 17/07/2020 73231 SUPPER ROAD CATERING \$2,620.55 17/07/2020 73233 SUSSEX BUSHFIRE BRIGADE PETTY CASH REIMBURSEMENT \$3,200.00 17/07/2020 73233 SUSSEX BUSHFIRE BRIGADE PETTY CASH REIMBURSEMENT \$3,200.00 17/07/2020 73233 SUSSEX BUSHFIRE BRIGADE PETTY CASH REIMBURSEMENT \$3,200.00 17/07/2020 73233 SUSSEX BUSHFIRE BRIGADE PETTY CASH REIMBURSEMENT \$3,200.00 17/07/2020 73236 SYDNEY MARINA CONTRACTING PTY LTD MARITIME CONSTRUCTION SERVICES \$16,211.00 17/07/2020 73236 TANK CAND SUPPLIES PTY LTD MARITIME CONSTRUCTION SERVICES \$3,597.00 17/07/2020 73236 TECHNOGYM AUSTRALIA PTY LTD ENGINEERING SERVICES \$3,597.00 17/07/2020 73300 TASK EXCHANGE PTY LTD ENGINEERING SERVICES \$3,597.00 17/07/2020 73326 TECHNOGYM AUSTRALIA PTY LTD FITNES EQUIPMENT \$3,245.00 17/07/2020 73321 TENDERLINK.COM TENDE					
23/07/2020 73342 SPORTSMARINE BOAT CENTRE OUTBOARD MOTOR \$4,730.07					
23/07/2020 73301 SPYKER TECHNOLOGIES PTY LTD CCTV PRODUCTS AND SERVICES \$10,971.15 23/07/2020 73286 ST JOHN AMBULANCE FIRST AID SUPPLIES \$253.88 17/07/2020 73085 ST JOHN AMBULANCE FIRST AID SUPPLIES \$253.81 17/07/2020 73085 ST JOHN AMBULANCE GLEANING CHEMICALS \$1,359.11 17/07/2020 73085 STEPHEN AND TRACY PARNHAM WATER CHARGE REIMBURSEMENT \$469.61 16/07/2020 73292 STOCKER PRESTON RESIDENTIAL 8256 -RENT - A NOTTLE \$860.00 10/07/2020 73368 STOCKER PRESTON RESIDENTIAL RENT - A NOTTLE \$860.00 17/07/2020 73088 STRUCTWELL ENGINEERS STRUCTURAL ENGINEERING CONSULTANTS \$198.00 17/07/2020 73323 SUMMIT HOMES GROUP PLANNING REFUND \$578.44 11/07/2020 73323 SUMMIT HOMES GROUP PLANNING REFUND \$578.44 16/04/2020 72928 SUPERCHOICE SUPERANNUATION \$169,393.01 10/07/2020 73376 SUPERCHOICE SUPERANNUATION \$169,393.01 10/07/2020 73376 SUPERCHOICE SUPERANNUATION \$169,393.01 10/07/2020 73241 SURVCON P/L SURVEY SERVICES \$16,211.00 11/07/2020 73241 SURVCON P/L SURVEY SERVICES \$16,211.01 11/07/2020 73243 SUSSEX BUSHERE BRIGADE PETTY CASH REIMBURSEMENT \$3,220.00 11/07/2020 73265 SVT HOLDINGS PTY LTD CONSULTANCY SERVICES \$10,890.00 11/07/2020 73078 TAMC SAND SUPPLIES PTY LTD MARTINING CONSTRUCTION SERVICES \$1,890.00 11/07/2020 73149 TAMMY COLLERAN BOND REFUND \$10,000 11/07/2020 73293 SVAND SUPPLIES PTY LTD MARTINING CONSTRUCTION SERVICES \$4,552.90 11/07/2020 73293 TAMC SAND SUPPLIES PTY LTD SIGNARE SERVICES \$3,597.00 11/07/2020 73293 TAME SAND SUPPLIES PTY LTD ENGINEERING SERVICES \$3,597.00 11/07/2020 73293 TAME SAND SUPPLIES PTY LTD ENGINEERING SERVICES \$3,597.00 11/07/2020 73293 TAME SAND SUPPLIES PTY LTD ENGINEERING SERVICES \$3,597.00 11/07/2020 73295 TECHNOGYM AUSTRALIA PTY LTD FITNESS EQUIPMENT \$3,240.00 11/07/2020 73337 TAME DRUG DETECTION AGENCY - SOUTH WA DRUG AND ALCOHOL MANAGEMENT					
23/07/2020 73286 ST JOHN AMBULANCE					
17/07/2020					
17/07/2020					\$253.88
16/07/2020 72920 STOCKER PRESTON RESIDENTIAL 8256 -RENT - A NOTTLE \$860.00					
3007/2020 73368 STOCKER PRESTON RESIDENTIAL RENT - A NOTTLE \$860.00					\$469.60
17/07/2020 73088 STRUCTWELL ENGINEERS STRUCTURAL ENGINEERING CONSULTANTS \$198.00					
17/07/2020 73232 SUMMIT HOMES GROUP PLANNING REFUND \$578.44 17/07/2020 72930 SUNNY SIGN COMPANY PTY LTD SIGNAGE SERVICES \$184.86 16/04/2020 72928 SUPERCHOICE SUPERANNUATION \$169,393.01 30/07/2020 73376 SUPERCHOICE SUPERANNUATION \$169,393.01 17/07/2020 73375 SUPER GAD CATERING \$2,620.55 17/07/2020 73414 SURVCON P/L SURVEY SERVICES \$16,211.01 17/07/2020 73140 SUSHI ON THE BEACH BOND REFUND \$12,250.01 17/07/2020 73233 SUSSEX BUSHFIRE BRIGADE PETTY CASH REIMBURSEMENT \$3,200.00 17/07/2020 73233 SUSSEX BUSHFIRE BRIGADE PETTY CASH REIMBURSEMENT \$3,200.00 17/07/2020 73235 SYDNEY MARINA CONTRACTING PTY LTD MARITIME CONSTRUCTION SERVICES \$10,890.00 17/07/2020 73078 TAMC SAND SUPPLIES PTY LTD SAND AND GRAVEL SUPPLIES \$4,815.51 17/07/2020 73149 TAMMY COLLERAN BOND REFUND \$100.00 17/07/2020 73938 TARVIA PTY LTD ENGINEERING SERVICES \$3,597.00 17/07/2020 72938 TARVIA PTY LTD ENGINEERING SERVICES \$3,597.00 17/07/2020 72938 TARVIA PTY LTD ENGINEERING SERVICES \$3,597.00 17/07/2020 72938 TARVIA PTY LTD ENGINEERING SERVICES \$3,597.00 17/07/2020 73206 TECHNOGYM AUSTRALIA PTY LTD HTNESS EQUIPMENT \$5,145.00 17/07/2020 73226 TECHNOGYM AUSTRALIA PTY LTD HTNESS EQUIPMENT \$5,145.00 17/07/2020 73312 TENDERLINK.COM TENDER ADVERTISING \$165.00 23/07/2020 73311 TENDERLINK.COM TENDER ADVERTISING \$165.00 23/07/2020 73311 THE DRUG DETECTION AGENCY - SOUTH WA DRUG AND ALCOHOL MANAGEMENT SERVICES \$1,637.00 23/07/2020 733317 THE DRUG DETECTION AGENCY - SOUTH WA DRUG AND ALCOHOL MANAGEMENT SERVICES \$1,635.00 23/07/2020 733317 THE DRUG DETECTION AGENCY - SOUTH WA DRUG AND ALCOHOL MANAGEMENT SERVICES \$1,635.00 23/07/2020 733317 THE DRUG DETECTION AGENCY - SOUTH WA DRUG AND ALCOHOL MANAGEMENT SERVICES \$1,635.00 23/07/2020 733317 THE DRUG DETECTION AGENCY - SOUTH WA					\$860.00
17/07/2020 72930 SUNNY SIGN COMPANY PTY LTD SIGNAGE SERVICES \$184.86 16/04/2020 72928 SUPERCHOICE SUPERANNUATION \$163,939.07 17/07/2020 73376 SUPERCHOICE SUPERANNUATION \$167,991.18 17/07/2020 73042 SUPPER ROAD CATERING \$2,620.56 17/07/2020 73143 SURVCON P/L SURVEY SERVICES \$16,211.00 17/07/2020 73140 SUSHI ON THE BEACH BOND REFUND \$1,225.00 17/07/2020 73323 SUSSEX BUSHIRE BRIGADE PETTY CASH REIMBURSEMENT \$5,200.00 17/07/2020 73265 SVT HOLDINGS PTY LTD CONSULTANCY SERVICES \$4,552.90 17/07/2020 73265 SVT HOLDINGS PTY LTD CONSULTANCY SERVICES \$4,552.90 17/07/2020 73078 TAMC SAND SUPPLES PTY LTD SAND AND GRAVEL SUPPLIES \$4,841.51 17/07/2020 73149 TAMMY COLLERAN BOND REFUND \$100.00 17/07/2020 73149 TAMMY COLLERAN BOND REFUND \$100.00 17/07/2020 73265 SVT LORDINGS PTY LTD SAND AND GRAVEL SUPPLIES \$4,841.51 17/07/2020 73149 TAMMY COLLERAN BOND REFUND \$100.00 17/07/2020 73149 TAMMY COLLERAN BOND REFUND \$100.00 17/07/2020 73298 TARVIA PTY LTD ENGINEERING SERVICES \$3,557.00 17/07/2020 7398 TASK EXCHANGE PTY LTD COMPUTER SOFTWARE \$11,341.00 17/07/2020 73296 TECHNOGYM AUSTRALIA PTY LTD FITNESS EQUIPMENT \$2,145.00 17/07/2020 73317 THE DRUG DETECTION AGENCY - SOUTH WA DRUG AND ALCOHOL MANAGEMENT SERVICES \$1,637.00 23/07/2020 73317 THE DRUG DETECTION AGENCY - SOUTH WA DRUG AND ALCOHOL MANAGEMENT SERVICES \$1,635.90 23/07/2020 73317 THE DRUG DETECTION AGENCY - SOUTH WA DRUG AND ALCOHOL MANAGEMENT SERVICES \$1,635.90 23/07/2020 73317 THE DRUG DETECTION AGENCY - SOUTH WA DRUG AND ALCOHOL MANAGEMENT SERVICES \$1,635.90 23/07/2020 73317 THE DRUG DETECTION AGENCY - SOUTH WA DRUG AND ALCOHOL MANAGEMENT SERVICES \$1,635.90 23/07/2020 73317 THE DRUG DETECTION AGENCY - SOUTH WA DRUG AND ALCOHOL MANAGEMENT SERVICES \$1,635.90 23/07/2020 73317 THE DRUG DETECTION AGENCY - SOUTH WA DRUG AND ALCOHOL MAN					\$198.00
16/04/2020 72928 SUPERCHOICE SUPERANNUATION \$169,393.01 30/07/2020 73376 SUPERCHOICE SUPERANNUATION \$167,991.11 \$17/07/2020 73376 SUPERCHOICE SUPERANNUATION \$167,991.11 \$17/07/2020 73241 SUPERCHOICE SUPERANNUATION \$26,202.55 \$17/07/2020 73241 SUPERCHOICE SUPERANNUATION \$26,202.55 \$17/07/2020 73241 SURVCON P/L SURVEY SERVICES \$16,211.00 \$17/07/2020 73243 SUSHION THE BEACH BOND REFUND \$1,225.00 \$17/07/2020 73243 SUSSEX BUSHERE BRIGADE PETTY CASH REIMBURSEMENT \$3,200.00 \$17/07/2020 73265 SVT HOLDINGS PTY LTD CONSULTANCY SERVICES \$4,552.90 \$17/07/2020 72935 SYDNEY MARINA CONTRACTING PTY LTD MARITIME CONSTRUCTION SERVICES \$10,890.00 \$17/07/2020 73078 TAMC SAND SUPPLIES PTY LTD SAND AND GRAVEL SUPPLIES \$4,841.55 \$17/07/2020 73149 TAMMY COLLERAN BOND REFUND \$100.00 \$17/07/2020 73938 TARVIA PTY LTD ENGINEERING SERVICES \$3,597.00 \$13/07/2020 73938 TARVIA PTY LTD ENGINEERING SERVICES \$3,597.00 \$17/07/2020 73226 TECHNOGYM AUSTRALIA PTY LTD FITNESS EQUIPMENT \$2,145.00 \$17/07/2020 73326 TECHNOGYM AUSTRALIA PTY LTD FITNESS EQUIPMENT \$2,145.00 \$17/07/2020 73327 TEORERIINA COM TENDER ADVERTISING \$165.00 \$23/07/2020 73331 TEORERIINA COM TENDER ADVERTISING \$165.00 \$23/07/2020 73331 TEORERIINA COM TENDER ADVERTISING \$165.00 \$23/07/2020 73331 TEORERIINA COM TENDER ADVERTISING \$165.00 \$10.000 \$10.000 \$10.000 \$10.000 \$10.000 \$10.000 \$10.000 \$10.000 \$10.000 \$10.000 \$10.000 \$10.000 \$10.0000 \$10.000 \$10.000 \$10.000 \$10.000 \$10.000 \$10.000					\$678.40
30/07/2020 73376 SUPERCHOICE SUPERANNUATION \$167,991.11 17/07/2020 73304 SUPER ROAD CATERING \$2,620.50 17/07/2020 73341 SURVEY SERVICES \$16,211.00 17/07/2020 73344 SURVEY SERVICES \$16,211.00 17/07/2020 73140 SUSHI ON THE BEACH BOND REFUND \$1,225.00 17/07/2020 73233 SUSSEX BUSHIFER BIGADE PETTY CASH REIMBURSEMENT \$3,200.00 17/07/2020 73233 SUSSEX BUSHIFER BIGADE PETTY CASH REIMBURSEMENT \$3,200.00 17/07/2020 73235 SYDNEY MARINA CONTRACTING PTY LTD CONSULTANCY SERVICES \$4,552.90 17/07/2020 73293 SYDNEY MARINA CONTRACTING PTY LTD MARITIME CONSTRUCTION SERVICES \$10,890.00 17/07/2020 73149 TAMMY COLLERAN BOND REFUND \$100.00 17/07/2020 73149 TAMMY COLLERAN BOND REFUND \$100.00 17/07/2020 73393 TARVIA PTY LTD ENGINEERING SERVICES \$3,597.00 17/07/2020 73300 TASK EXCHANGE PTY LTD ENGINEERING SERVICES \$3,597.00 17/07/2020 73226 TECHNOGYM AUSTRALIA PTY LTD FITNES EQUIPMENT \$5,145.00 17/07/2020 73226 TECHNOGYM AUSTRALIA PTY LTD FITNES EQUIPMENT \$5,245.00 17/07/2020 73326 TECHNOGYM AUSTRALIA PTY LTD FITNES EQUIPMENT \$5,145.00 17/07/2020 73326 TECHNOGYM AUSTRALIA PTY LTD FITNES EQUIPMENT \$5,245.00 17/07/2020 73326 TECHNOGYM AUSTRALIA PTY LTD FITNES EQUIPMENT \$5,245.00 17/07/2020 73326 TECHNOGYM AUSTRALIA PTY LTD FITNES EQUIPMENT \$5,245.00 17/07/2020 73326 TECHNOGYM AUSTRALIA PTY LTD FITNES EQUIPMENT \$5,245.00 17/07/2020 73326 TECHNOGYM AUSTRALIA PTY LTD FITNES EQUIPMENT \$5,245.00 17/07/2020 73326 TECHNOGYM AUSTRALIA PTY LTD FITNES EQUIPMENT \$5,245.00 17/07/2020 73326 TECHNOGYM AUSTRALIA PTY LTD FITNES EQUIPMENT \$5,245.00 17/07/2020 73331 TENDERLINK.COM TENDER ADVERTISING \$165.00 23/07/2020 733317 THE DRUG DETECTION AGENCY - SOUTH WA DRUG AND ALCOHOL MANAGEMENT SERVICES \$1,357.90 23/07/2020 733317 THE DRUG DETECTION AGENCY - SOUTH WA DRUG AND ALCOHOL MANAGEMENT SERVICES \$1,359					\$184.80
17/07/2020 73042 SUPPER ROAD CATERING \$2,620.50 17/07/2020 73241 SURVCON P/L SURVEY SERVICES \$16,211.00 17/07/2020 73340 SURVCON P/L SURVEY SERVICES \$16,211.00 17/07/2020 73140 SUSHI ON THE BEACH BOND REFUND \$1,225.00 17/07/2020 73233 SUSSEX BUSHPIRE BRIGADE PETTY CASH REIMBURSEMENT \$3,200.00 17/07/2020 73265 SYT HOLDINGS PTY LTD CONSULTANCY SERVICES \$4,552.90 17/07/2020 72935 SYDNEY MARINA CONTRACTING PTY LTD MARITIME CONSTRUCTION SERVICES \$10,890.00 17/07/2020 73378 TAMC SAND SUPPLIES PTY LTD SAND AND GRAVEL SUPPLIES \$4,841.51 17/07/2020 73149 TAMMY COLLERAN BOND REFUND \$100.00 17/07/2020 73349 TARVIA PTY LTD ENGINEERING SERVICES \$3,597.00 123/07/2020 73330 TASK EXCHANGE PTY LTD COMPUTER SOFTWARE \$11,341.00 17/07/2020 72989 TECHNOGYM AUSTRALIA PTY LTD FITNESS EQUIPMENT \$2,145.00 17/07/2020 73326 TECHNOGYM AUSTRALIA PTY LTD FITNESS EQUIPMENT \$2,145.00 13/07/2020 73317 THE DRUG DETECTION AGENCY - SOUTH WA DRUG AND ALCOHOL MANAGEMENT SERVICES \$1,657.00 23/07/2020 73317 THE DRUG DETECTION AGENCY - SOUTH WA DRUG AND ALCOHOL MANAGEMENT SERVICES \$1,355.96 23/07/2020 73317 THE DRUG DETECTION AGENCY - SOUTH WA DRUG AND ALCOHOL MANAGEMENT SERVICES \$1,355.96 23/07/2020 73317 THE DRUG DETECTION AGENCY - SOUTH WA DRUG AND ALCOHOL MANAGEMENT SERVICES \$1,355.96 23/07/2020 73317 THE DRUG DETECTION AGENCY - SOUTH WA DRUG AND ALCOHOL MANAGEMENT SERVICES \$1,355.96 23/07/2020 73317 THE DRUG DETECTION AGENCY - SOUTH WA DRUG AND ALCOHOL MANAGEMENT SERVICES \$1,355.96 23/07/2020 73317 THE DRUG DETECTION AGENCY - SOUTH WA DRUG AND ALCOHOL MANAGEMENT SERVICES \$1,355.96 23/07/2020 73317 THE DRUG DETECTION AGENCY - SOUTH WA DRUG AND ALCOHOL MANAGEMENT SERVICES \$1,355.96 23/07/2020 73317 THE DRUG DETECTION AGENCY - SOUTH WA DRUG AND ALCOHOL MANAGEMENT SERVICES \$1,355.96 23/07/					\$169,393.03
17/07/2020 73241 SURVCON P/L SURVEY SERVICES \$16,211.00					\$167,991.18
17/07/2020 73140 SUSHI ON THE BEACH BOND REFUND \$1,225.00					\$2,620.50
17/07/2020 73233 SUSSEX BUSHFIRE BRIGADE PETTY CASH REIMBURSEMENT \$3,200.00					\$16,211.00
17/07/2020 73265 SVT HOLDINGS PTY LTD CONSULTANCY SERVICES \$4,552.90 17/07/2020 73295 SYDNEY MARINA CONTRACTING PTY LTD MARITIME CONSTRUCTION SERVICES \$10,890.00 17/07/2020 73197 TAMC SAND SUPPLIES PTY LTD SAND AND GRAVEL SUPPLIES \$4,841.51 17/07/2020 73149 TAMCY SAND SUPPLIES PTY LTD SOND AND GRAVEL SUPPLIES \$4,841.51 17/07/2020 72938 TARVIA PTY LTD ENGINEERING SERVICES \$3,597.00 13/07/2020 73300 TASK EXCHANGE PTY LTD COMPUTER SOFTWARE \$11,341.00 17/07/2020 72989 TECHNOGYM AUSTRALIA PTY LTD FITNESS EQUIPMENT \$2,145.00 17/07/2020 73326 TECHNOGYM ONE SOFTWARE SERVICES \$3,617.00 13/07/2020 73312 TENDERLINK COM TENDER ADVERTISING \$165.00 23/07/2020 73317 THE DRUG DETECTION AGENCY - SOUTH WA DRUG AND ALCOHOL MANAGEMENT SERVICES \$1,359.90 17/07/2020 73317 THE DRUG DETECTION AGENCY - SOUTH WA DRUG AND ALCOHOL MANAGEMENT SERVICES \$1,359.90 17/07/2020 73317 THE DRUG DETECTION AGENCY - SOUTH WA DRUG AND ALCOHOL MANAGEMENT SERVICES \$1,359.90 17/07/2020 73317 THE DRUG DETECTION AGENCY - SOUTH WA DRUG AND ALCOHOL MANAGEMENT SERVICES \$1,359.90 17/07/2020 73317 THE DRUG DETECTION AGENCY - SOUTH WA DRUG AND ALCOHOL MANAGEMENT SERVICES \$1,359.90 17/07/2020 73317 THE DRUG DETECTION AGENCY - SOUTH WA DRUG AND ALCOHOL MANAGEMENT SERVICES \$1,359.90 17/07/2020 7300					\$1,225.00
17/07/2020 72935 SYDNEY MARINA CONTRACTING PTY LTD MARITIME CONSTRUCTION SERVICES 510,890.00 17/07/2020 73078 TAMC SAND SUPPLIES PTY LTD SAND AND GRAVEL SUPPLIES 54,841.5; 17/07/2020 73149 TAMMY COLLERAN BOND REFUND 5100.00 17/07/2020 72938 TARVIA PTY LTD ENGINEERING SERVICES 53,597.00 23/07/2020 73300 TASK EXCHANGE PTY LTD COMPUTER SOFTWARE 511,341.00 17/07/2020 72989 TECHNOGYM AUSTRALIA PTY LTD HTTNESS EQUIPMENT 52,145.00 17/07/2020 73226 TECHNOGYM GRAVELIA PTY LTD SOFTWARE SERVICES 53,637.00 17/07/2020 73226 TECHNOGYM GRAVELIA PTY LTD TENDER ADVERTISING 5165.00 23/07/2020 73312 TENDERLINK.COM TENDER ADVERTISING 5165.00 23/07/2020 73317 THE DRUG DETECTION AGENCY - SOUTH WA DRUG AND ALCOHOL MANAGEMENT SERVICES 51,359.90					\$3,200.00
17/07/2020 73078 TAMC SAND SUPPLIES PTY LTD SAND AND GRAVEL SUPPLIES \$4,841.51					\$4,552.90
17/07/2020 73149 TAMMY COLLERAN BOND REFUND \$100.00					\$10,890.00
17/07/2020 72938 TARVIA PTY LTD ENGINEERING SERVICES \$3,597.00 23/07/2020 73300 TASK EXCHANGE PTY LTD COMPUTER SOFTWARE \$11,341.00 17/07/2020 72989 TECHNOGYM AUSTRALIA PTY LTD FITNESS EQUIPMENT \$2,145.00 17/07/2020 73226 TECHNOLOGY ONE SOFTWARE SERVICES \$1,617.00 23/07/2020 73312 TENDERLINK.COM TENDER ADVERTISING \$165.00 23/07/2020 73317 THE DRUG DETECTION AGENCY - SOUTH WA DRUG AND ALCOHOL MANAGEMENT SERVICES \$1,395.90		73078	TAMC SAND SUPPLIES PTY LTD	SAND AND GRAVEL SUPPLIES	\$4,841.57
23/07/2020 73300 TASK EXCHANGE PTY LTD COMPUTER SOFTWARE \$11,341.00 17/07/2020 72989 TECHNOGYM AUSTRALIA PTY LTD FITNESS EQUIPMENT \$2,145.00 17/07/2020 73226 TECHNOLOGY ONE SOFTWARE SERVICES \$1,617.00 23/07/2020 73312 TENDERLINK.COM TENDER ADVERTISING \$165.00 23/07/2020 73317 THE DRUG DETECTION AGENCY - SOUTH WA DRUG AND ALCOHOL MANAGEMENT SERVICES \$1,395.90					\$100.00
17/07/2020 72989 TECHNOGYM AUSTRALIA PTY LTD FITNESS EQUIPMENT \$2,145.00 17/07/2020 73226 TECHNOLOGY ONE SOFTWARE SERVICES \$1,617.00 23/07/2020 73312 TENDERLINK.COM TENDER ADVERTISING \$165.00 23/07/2020 73317 THE DRUG DETECTION AGENCY - SOUTH WA DRUG AND ALCOHOL MANAGEMENT SERVICES \$1,395.90	17/07/2020			ENGINEERING SERVICES	\$3,597.00
17/07/2020 73226 TECHNOLOGY ONE SOFTWARE SERVICES \$1,617.00 23/07/2020 73312 TENDERLINK.COM TENDER ADVERTISING \$165.00 23/07/2020 73317 THE DRUG DETECTION AGENCY - SOUTH WA DRUG AND ALCOHOL MANAGEMENT SERVICES \$1,395.90		73300	TASK EXCHANGE PTY LTD	COMPUTER SOFTWARE	\$11,341.00
23/07/2020 73312 TENDERLINK.COM TENDER ADVERTISING \$165.00 23/07/2020 73317 THE DRUG DETECTION AGENCY - SOUTH WA DRUG AND ALCOHOL MANAGEMENT SERVICES \$1,395.90	17/07/2020	72989	TECHNOGYM AUSTRALIA PTY LTD	FITNESS EQUIPMENT	\$2,145.00
23/07/2020 73312 TENDERLINK.COM TENDER ADVERTISING \$165.00 23/07/2020 73317 THE DRUG DETECTION AGENCY - SOUTH WA DRUG AND ALCOHOL MANAGEMENT SERVICES \$1,395.90	17/07/2020	73226	TECHNOLOGY ONE	SOFTWARE SERVICES	\$1,617.00
23/07/2020 73317 THE DRUG DETECTION AGENCY - SOUTH WA DRUG AND ALCOHOL MANAGEMENT SERVICES \$1,395.90	23/07/2020	73312	TENDERLINK.COM	TENDER ADVERTISING	\$165.00
		73317	THE DRUG DETECTION AGENCY - SOUTH WA	DRUG AND ALCOHOL MANAGEMENT SERVICES	\$1,395.90
	17/07/2020				\$1,489.40

List of Payments July 2020 Attachment A

DATE	REF#	NAME	DESCRIPTION	AMOUNT
23/07/2020	73307	THE PLANT SUPPLY CO	NURSERY SERVICES	\$660.00
17/07/2020	72994	THE URBAN COFFEE HOUSE	CATERING	\$231.00
23/07/2020	73304	THE URBAN COFFEE HOUSE	CATERING	\$565.50
17/07/2020	73097	THINK WATER DUNSBOROUGH	RETICULATION SERVICES	\$2,924.41
14/07/2020	72911	THIS IS A CONVERSATION STARTER PTY LTD	WORK WEAR PPE	\$3,186.00
17/07/2020	72979	THOMSON REUTERS (PROFESSIONAL) AUSTRALIA	RECRUITMENT SERVICES	\$15,800.74
17/07/2020	73117	TIM ALLINGHAM	STAFF REIMBURSEMENT	\$187.45
17/07/2020	73050 73086	TIM EVA'S NURSERY	WHOLESALE NURSERY SUPPLIES COURIER SERVICES	\$1,925.00
17/07/2020 17/07/2020	73207	TOLL TRANSPORT PTY LTD TOTAL EDEN PTY LTD	RETICULATION SUPPLIES	\$561.54 \$7,636.70
17/07/2020	73250	TOTAL HORTICULTURAL SERVICES	LANDSCAPING SERVICES	\$16,344.35
17/07/2020	73027	TOX FREE WASTE MANAGEMENT SOLUTIONS	CHEMICAL DISPOSAL SERVICES	\$2,597.33
17/07/2020	73274	T-QUIP	MOWER PARTS & SERVICE	\$459.35
17/07/2020	72941	TRACIE ANDERSON	ART SALES	\$139.50
17/07/2020	73252	TRADE HIRE	PLANT HIRE & EQUIPMENT SERVICES	\$3,700.77
14/07/2020	72891	TRAFFIC FORCE	TRAFFIC MANAGEMENT SERVICES	\$45,817.06
17/07/2020	72958	TRANEN REVEGETATION SYSTEMS	VEGETATION SERVICES & REPORTS	\$1,852.00
17/07/2020	72997	TROPHIES ON TIME	NAME BADGE SUPPLIER	\$63.00
17/07/2020	73039	TRUCK CENTRE (WA) PTY LTD	NEW VEHICLE PARTS & SERVICE	\$422.02
17/07/2020	73015	TRUE TRACK TRUCK ALIGNING	WHEEL ALIGNMENT SERVICES	\$220.00
17/07/2020	73001	TYRECYCLE PTY LTD	TYRE RECYCLING	\$1,361.53
17/07/2020 17/07/2020	73041 73037	U-NAME IT FENCING UNDALUP ASSOCIATION INC	FENCING AND RURAL SERVICES REVEGETATION SERVICES	\$7,656.00 \$18,453.60
17/07/2020	73037	UNDERGROUND POWER DEVELOPMENT PTY LTD	STREET LIGHTING AND POWER DESIGN	\$18,453.60
17/07/2020	73104	URBIS PTY LTD	PROPERTY ECONOMIC & RESEARCH CONSULTING	\$6,270.00
17/07/2020	72966	URSULA FAHRER	ART SALES	\$8.00
17/07/2020	73202	VASSE BUSHFIRE BRIGADE	PETTY CASH REIMBURSEMENT	\$5,090.00
17/07/2020	73128	VASSE DENTAL	ECONOMIC AND COMMUNITY SUPPORT GRANT	\$548.00
17/07/2020	73091	VERAISON	LEADERSHIP COACHING	\$907.50
17/07/2020	73113	VIZONA PTY LTD	LIGHT POLES, LED AND SOLAR LIGHTS	\$30,930.90
17/07/2020	73200	W.A. HINO SALES & SERVICE	PLANT PURCHASES / SERVICES / PARTS	\$1,426.06
17/07/2020	72956	WA EXTERNAL SOLUTIONS	GUTTER MAINTENANCE	\$11,668.80
17/07/2020	72972	WA NEWSPAPERS LIMITED	ADVERTISING SERVICES	\$1,546.90
16/07/2020	72925	WA SHIRE COUNCILS	UNION FEES	\$379.26
30/07/2020 17/07/2020	73373 73215	WA SHIRE COUNCILS WA TREASURY CORPORATION	LOAN REPAYMENTS	\$379.26 \$110,834.04
23/07/2020	73356	WA TREASURY CORPORATION	LOAN REPAYMENTS	\$103,934.88
17/07/2020	72932	WALGA	WALGA TRAINING SERVICES	\$430.00
23/07/2020	73276	WALGA	WALGA TRAINING SERVICES	\$1,606.00
17/07/2020	72952	WALGA ATF LGISWA	INSURANCE PREMIUM	\$4,567.48
17/07/2020	73034	WELL DONE INTERNATIONAL PTY LTD	AFTERHOURS CALL CENTRE SERVICE	\$2,259.95
17/07/2020	73131	WELLNESS TREE HOLISTIC HEALTH	ECONOMIC AND COMMUNITY SUPPORT GRANT	\$500.00
23/07/2020	73330	WEST COAST SPORTING SURFACES	SPORTS ACRYLIC SURFACING	\$594.00
17/07/2020	73194	WEST OZ LINEMARKING	LINE MARKING SERVICES	\$12,119.80
17/07/2020	73083	WESTBOOKS	LIBRARY RESOURCES	\$3,516.27
17/07/2020	73007	WESTERN IRRIGATION PTY LTD	BORE AND IRRIGATION SERVICES	\$2,117.50
17/07/2020	73179	WESTERN POWER CORPORATION	ELECTRICAL SERVICES	\$8,811.00
17/07/2020	73198	WESTRAC P/L	PLANT PURCHASES / SERVICES / PARTS	\$5,363.20
14/07/2020 23/07/2020	72899 73297	WESTSIDE TILT TRAY SERVICE WESTSIDE TILT TRAY SERVICE	ABANDONED CAR REMOVAL ABANDONED CAR REMOVAL	\$495.00 \$165.00
17/07/2020	73121	WHITNEY CONSULTING	BUSINESS CASE DEVELOPMENT	\$5,489.00
23/07/2020	73323	WHO'S ON LOCATION LIMITED	ELECTRONIC VISITOR MANAGEMENT SYSTEM	\$70.00
17/07/2020	73248	WILLYABRUP BFB	PETTY CASH REIMBURSEMENT	\$575.00
17/07/2020	73183	WINC AUSTRALIA PTY LTD	STATIONERY SUPPLIER	\$55.76
17/07/2020	73240	WML CONSULTANTS PTY LTD	CONSULTANCY SERVICES	\$2,142.25
23/07/2020	73361	WML CONSULTANTS PTY LTD	CONSULTANCY SERVICES	\$3,850.00
23/07/2020	73292	WOODLANDS DISTRIBUTORS & AGENCIES PTY LT	STREETSCAPE FURNITURE	\$8,083.90
17/07/2020	73206	WORK CLOBBER	PROTECTIVE CLOTHING SUPPLIER	\$1,094.00
23/07/2020	73354	WORK CLOBBER	PROTECTIVE CLOTHING SUPPLIER	\$175.00
17/07/2020	72990	WORK METRICS	HEALTH AND SAFETY SOFTWARE	\$110.00
17/07/2020	73195	WORKFORCE INTERNATIONAL GROUP PTY LTD	WORKFORCE SERVICES	\$3,324.56
23/07/2020	73314	WORKSAFE GUARDIAN AUSTRALIA	WORKSAFE FOR RANGERS WELFARE	\$990.00
23/07/2020 17/07/2020	73341 73237	WOW ILLUZIONZ WREN OIL	INDOOR ENTERTAINMENT WASTE OIL SERVICES	\$390.00 \$456.50
14/07/2020	72915	WRIGHT EXPRESS AUSTRALIA PTY LTD (COLES)	COUNCIL & STAFF REFRESHMENTS	\$889.90
23/07/2020	73359	WRIGHT EXPRESS AUSTRALIA PTY LTD (COLES)	COUNCIL & STAFF REFRESHMENTS	\$478.92
17/07/2020	73010	YAHAVA KOFFEE WORKS WHOLESALE	COFFEE PRODUCTS FOR GLC	\$395.00
17/07/2020	73203	YALLINGUP RURAL BUSHFIRE BRIGADE	PETTY CASH REIMBURSEMENT	\$3,732.35
17/07/2020	73101	YELVERTON LIQUID WASTE	LIQUID WASTE REMOVAL	\$678.70
17/07/2020	73249	YOONGARILLUP BUSHFIRE BRIGADE	PETTY CASH REIMBURSEMENT	\$134.00
23/07/2020	73326	ZOHO CORPORATION PTY LTD	SOFTWARE LICENCES	\$18,229.20
				\$5,873,711.62

	TRUST PAYMENTS JULY 2020								
DATE REF# NAME DESCRIPTION AMOUNT									
				\$0.00					

	DIRECT DEBIT PAYMENTS JULY 2020									
DATE REF# NAME DESCRIPTION AMOUNT										
1/07/2020	4177	ANZ BANK	BANK FEES	\$446.03						
1/07/2020	4178	ANZ BANK	BANK FEES	\$1.549.98						

DATE	REF#	NAME	DESCRIPTION	AMOUNT
1/07/2020	4186	ANZ BANK	BANK FEES	\$2,666.99
6/07/2020	4188	ANZ BANK	BANK FEES	\$156.82
6/07/2020	4189	ANZ BANK	BANK FEES	\$267.60
30/06/2020	4180	A.N.Z. BANK - VISA CARD	CREDIT CARD PAYMENT	\$8,544.10
		ANZ BANK	ANNUAL CC FEE	\$200.00
		ANZ BANK	REWARDS FEES	\$600.00
		APPLE.COM	ICLOUD STORAGE	\$4.49
		APPLE.COM/BILL SYDNEY	I CLOUD STORAGE MIKE ARCHER	\$4.49
		AUSSIE BROADBAND	MIKE ARCHER'S RESIDENTIAL NBN	\$79.00
		AUSTRALIA POST - BUS BUSSELTON AUSTRALIA POST - BUS BUSSELTON	DOT-TRANS /PLATE CHANGE-REPRINT FEE	\$3.60
		AUSTRALIA POST - BUS BUSSELTON AUSTRALIA POST - BUS BUSSELTON	DOT-TRANS /PLATE CHANGE-REPRINT FEE DOT-TRANS /PLATE CHANGE-REPRINT FEE	\$15.60 \$27.70
		AUSTRALIAN INSTITUTE O PYMBLE	AIBS	\$300.00
		AUSTRALIAN INSTITUTE O PYMBLE	AIBS	-\$600.00
		EDA-LEURA	20/21 MEMBERSHIP- ECON. DEV. AUSTRALIAN	\$440.00
		GEOGRAPHE CAMP TACKLE BUSSELTON	VOUCHER FOR RETIRING STAFF MEMBER	\$250.00
		HOUSE BUSSELTON BUSSELTON	CROCKERY FOR DUNS FOOD NETWORK	\$80.96
		JADE CAFE/RESTAURANT-BUSSELTON	DINNER - COUNCILLORS & CEO 24.06.20	\$204.40
		JAM SOFTWARE GMBH	TREESIZE SOFTWARE LICENCE RENEWAL	\$142.27
		LEGALWISE SEMINARS	RENTAL/LEASING SEMINAR- A STRANG	\$343.00
		LOCAL GOVERNMENT EAST PERTH	REPORT WRITING LOCAL GOVT WORKSHOP	\$910.00
		MAILCHIMP *MONTHLY	BAY TO BAY NEWSLETTER MAILOUT	\$296.73
		MERCURE HOTEL PERTH FD IN PERTH	PARKING	\$15.20
		OFFICEWORKS 0606 BUNBURY	USB DRIVE FOR TRAINING REQUIREMENTS	\$179.88
		PAY ECU EDU AU WEB JOONDALUP	PROFESSIONAL DEVELOPMENT	\$110.75
		PIN*LIQUIDFILES	SOFTWARE RENEWAL FOR 1 YEAR (100)	\$1,261.70
		PINNACLE HEIGHT SAFETY MURARRIE	ASBESTOS TRAINING- T GRYGORCEWICZ	\$75.00
		PINNACLE HEIGHT SAFETY MURARRIE	ASBESTOS TRAINING- KATE WILLOTT	\$75.00
		PINNACLE HEIGHT SAFETY MURARRIE	ASBESTOS TRAINING- NARELLE DAVIS	\$75.00
		SEMINARS AUSTRALIA	ON LINE TRAINING -S PETTENGEL	\$280.50
		SENDGRID USD 0.65 AUD	PHOENIX SOFTWARE MONTHLY SUBS	\$22.38
		SONIC HEALTHPLUS	MEDICAL -JAMES TAYLOR	\$353.10
		SPOTIFY P1024A89B5 SYDNEY	MUSIC FOR YOUTH EVENTS	\$17.99
		SQ *TIM WHITTY KITCHEN BUSSELTON ST JOHN AMBULANCE AUSTRALIAN BELMONT	STAFF REFRESHMENT FIRST AID TRAINING - N CRACKER	\$39.00 \$160.00
		ST JOHN AMBULANCE AUSTRALIAN BELMONT	FIRST AID TRAINING - T COLEMAN	\$160.00
		ST JOHN AMBULANCE AUSTRALIAN BELMONT	FIRST AID TRAINING - R ETHERTON	\$160.00
		ST JOHN AMBULANCE AUSTRALIAN BELMONT	FIRST AID TRAINING -O NEWMAN	\$160.00
		ST JOHN AMBULANCE AUSTRALIAN BELMONT	FIRST AID TRAINING - D RUSSELL	\$160.00
		ST JOHN AMBULANCE AUSTRALIAN BELMONT	FIRST AID TRAINING - M MUSGOVE	\$160.00
		SUNSHINE MEDICAL	MEDICAL ASSES-SIMON BARKER	\$330.00
		TEAMVIEWER PTY LTD ADELAIDE	ANNUAL RENEWAL-TEAM VIEWER SOFTWARE	\$1,199.40
		THE GOOD EGG CAFE PT BUSSELTON	MEETING- BARRY HOUSE -JETTY MATTERS	\$13.80
		THE GOOD EGG CAFE PT BUSSELTON	LUNCH FOR INVESTIGATION MEETINGS	\$82.60
		YALLINGUP GENERAL ST YALLINGUP	LUNCH FOR INVESTIGATION MEETINGS	\$28.50
		ZOOM.US 888-799-9666	ZOOM VIDEO MONTHLY LICENCE FEES	-\$969.74
		ZOOM.US 888-799-9666	ZOOM VIDEO MONTHLY LICENCE FEES	\$21.62
		ZOOM.US 888-799-9666	ZOOM VIDEO MONTHLY LICENCE FEES	\$1,039.01
		ZOOM.US 888-799-9666	ZOOM VIDEO OVERSEAS TRANS FEE	\$31.17
27/07/2020	4202	BUSSELTON SHEDS	REFUND WITHDRAWN DA FEE	\$271.00
30/06/2020	4179	CALTEX AUSTRALIA PETROLEUM PTY LTD	FUEL SERVICES	\$63,566.33
1/07/2020	4181	CITY OF BUSSELTON	PAYROLL	\$766,292.17
1/07/2020 15/07/2020	4182 4201	CITY OF BUSSELTON CITY OF BUSSELTON	PAYROLL PAYROLL	\$959.76
20/07/2020	4193	CJ MCARTHUR	REFUND DUPLICATE PAYMENT	\$257.00
3/07/2020	4193	COMMONWEALTH BANK	BANK FEES	\$742.36
15/07/2020	4191	COMMONWEALTH BANK	BANK FEES	\$106.50
21/07/2020	4196	D BURNET	REFUND WITHDRAWN DA FEE	\$295.00
28/07/2020	4198	D IRESON & SJ WRIGHT	REFUND CANCELLED BA FEE	\$901.43
31/07/2020	4204	DALE ALCOCK HOMES	REFUND DUPLICATE PAYMENT	\$720.97
23/07/2020	4183	FINES ENFORCEMENT REGISTRY	TRAFFIC INFRINGEMENTS	\$4,480.00
15/07/2020	4192	L PEDLAR	REFUND DUPLICATE PAYMENT	\$84.00
1/07/2020	4184	LES MILLS ASIA PACIFIC	CONTRACT FEES	\$582.89
1/07/2020	4185	LES MILLS ASIA PACIFIC	CONTRACT FEES	\$364.30
20/07/2020	4194	MF SKIPWORTH	REFUND WITHDRAWN DA FEE	\$295.00
23/07/2020	4199	OWNERS 24-26 QUEEN STREET	REFUND CANCELLED BA FEE	\$200.90
31/07/2020	4203	R BISSELL	REFUND WITHDRAWN FA APPLICATION	\$73.00
20/07/2020	4195	SHEDS DOWN SOUTH	REFUND DUPLICATE PAYMENT	\$124.00
6/07/2020	4190	TREVOR STORY	REFUND DUPLICATE PAYMENT	\$236.00
8/07/2020	4197	WD KENDAL	REFUND CANCELLED BA FEE	\$61.69
8/07/2020	4200	WD KENDAL	REFUND CANCELLED BA FEE	\$105.00
				\$1,619,929.66

12.2 <u>Finance Committee - 9/9/2020 - FINANCIAL ACTIVITY STATEMENTS - YEAR TO DATE AS AT</u> 31 JULY 2020

STRATEGIC GOAL 6. LEADERSHIP Visionary, collaborative, accountable

STRATEGIC OBJECTIVE 6.1 Governance systems, process and practices are responsible,

ethical and transparent.

SUBJECT INDEX Financial Services **BUSINESS UNIT** Financial Services

REPORTING OFFICER Manager Financial Services - Paul Sheridan

AUTHORISING OFFICER Director Finance and Corporate Services - Tony Nottle

plans and policies (excluding local planning policies), tenders, setting and amending budgets, funding, donations and sponsorships,

reviewing committee recommendations

VOTING REQUIREMENT Simple Majority

ATTACHMENTS Attachment A Investment Report July 2020 1

Attachment B Financial Activity Statement July 2020 1

This item was considered by the Finance Committee at its meeting on 9/9/2020, the recommendations from which have been included in this report.

COMMITTEE RECOMMENDATION AND OFFICER RECOMMENDATION

That the Council receives the statutory financial activity statement reports for the period ending 31 July 2020, pursuant to Regulation 34(4) of the *Local Government (Financial Management)* Regulations.

EXECUTIVE SUMMARY

Pursuant to Section 6.4 of the Local Government Act 1995 (the Act) and Regulation 34(4) of the Local Government (Financial Management) Regulations 1996 (the Regulations), a local government is to prepare, on a monthly basis, a statement of financial activity that reports on the City's financial performance in relation to its adopted / amended budget.

This report has been compiled to fulfil the statutory reporting requirements of the Act and associated Regulations, whilst also providing the Council with an overview of the City's financial performance on a year to date basis for the period ending 31 July 2020.

BACKGROUND

The Regulations detail the form and manner in which financial activity statements are to be presented to the Council on a monthly basis, and are to include the following:

- Annual budget estimates
- Budget estimates to the end of the month in which the statement relates
- Actual amounts of revenue and expenditure to the end of the month in which the statement relates
- Material variances between budget estimates and actual revenue/expenditure (including an explanation of any material variances)
- The net current assets at the end of the month to which the statement relates (including an explanation of the composition of the net current position)

Additionally, and pursuant to Regulation 34(5) of the Regulations, a local government is required to adopt a material variance reporting threshold in each financial year. At its meeting on 27 July 2020, the Council adopted (C2007/071) the following material variance reporting threshold for the 2020/21 financial year:

That pursuant to Regulation 34(5) of the Local Government (Financial Management) Regulations, the Council adopts a material variance reporting threshold with respect to financial activity statement reporting for the 2020/21 financial year as follows:

- Variances equal to or greater than 10% of the year to date budget amount as detailed in the Income Statement by Nature and Type/Statement of Financial Activity report, however variances due to timing differences and/or seasonal adjustments are to be reported only if not to do so would present an incomplete picture of the financial performance for a particular period; and
- Reporting of variances only applies for amounts greater than \$25,000.

OFFICER COMMENT

In order to fulfil statutory reporting requirements and to provide the Council with a synopsis of the City's overall financial performance on a year to date basis, the following financial reports are attached hereto:

Statement of Financial Activity

This report provides details of the City's operating revenues and expenditures on a year to date basis, by nature and type (i.e. description). The report has been further extrapolated to include details of non-cash adjustments and capital revenues and expenditures, to identify the City's net current position; which reconciles with that reflected in the associated Net Current Position report.

Net Current Position

This report provides details of the composition of the net current asset position on a full year basis, and reconciles with the net current position as per the Statement of Financial Activity.

Capital Acquisition Report

This report provides full year budget performance (by line item) in respect of the following capital expenditure activities:

- Land and Buildings
- Plant and Equipment
- Furniture and Equipment
- Infrastructure

Reserve Movements Report

This report provides summary details of transfers to and from reserve funds, and associated interest earnings on reserve funds, on a full year basis.

Additional reports and/or charts are also provided as required to further supplement the information comprised within the statutory financial reports.

Comments on Financial Activity to 31 July 2020

The Statement of Financial Activity (FAS), for the year to date as at 31 July 2020 shows an overall Net Current Position of \$2.5M as opposed to the budget of (\$7.1M). This represents a positive variance of \$9.6M in the month of July.

The following summarises the major YTD cash variances that appear on the face of the FAS, which in accordance with Council's adopted material variance reporting threshold, collectively make up the above difference. Each numbered item in the lead table is explained further:

Description	2020/21 Actual YTD \$	2020/21 Amended Budget YTD \$	2020/21 Amended Budget \$	2020/21 YTD Bud Variance %	2020/21 YTD Bud Variance \$	Change in Variance Current Month \$
Revenue from Ordinary A	18.99%	227,716	227,716			
Operating Grants, Subsidies and Contributions	692,783	247,245	4,454,801	180.20%	445,538	445,538
2. Fees & Charges	646,385	938,444	16,398,638	(31.12%)	(292,059)	(292,059)
3. Interest Earnings	50,488	(1,318)	1,046,684	(3930.65%)	51,806	51,806
Expenses from Ordinary	Activities			22.35%	1,639,031	1,639,031
4. Employee Costs	(2,577,538)	(2,937,021)	(33,604,206)	12.24%	359,483	359,483
5. Materials & Contracts	(527,406)	(1,536,420)	(18,710,746)	65.67%	1,009,014	1,009,014
6. Utilities	(165,278)	(240,931)	(2,770,956)	31.40%	75,653	75,653
7. Other Expenditure	(40,056)	(317,127)	(5,236,779)	87.37%	277,071	277,071
8. Non-Operating Grants, Subsidies and Contributions	(414,654)	838,361	29,090,854	(149.46%)	(1,253,015)	(1,253,015)
Capital Revenue & (Expe	nditure)			206.26%	8,948,602	8,948,602
9. Land & Buildings	(19,670)	(1,540,580)	(17,454,059)	98.72%	1,520,910	1,520,910
Plant & Equipment	456,494	(36,362)	(2,510,340)	1355.42%	492,856	492,856
Furniture & Equipment	(3,272)	(37,667)	(461,088)	91.31%	34,395	34,395
Infrastructure	(847,662)	(2,215,938)	(33,943,507)	61.75%	1,368,276	1,368,276
10. Repayment of Capital Lease	0	(130,474)	(521,900)	100.00%	130,474	130,474
11. Transfer to Restricted Assets	(79,864)	(4,584)	(62,750)	(1642.24%)	(75,280)	(75,280)
12. Transfer to Reserves	(56,783)	(1,514,893)	(20,025,834)	96.25%	1,458,110	1,458,110
13. Transfer from Reserves	5,234,878	1,236,455	34,105,297	323.38%	3,998,423	3,998,423

Revenue from Ordinary Activities

Actual income from ordinary activities for July is \$227K better than budget. The following YTD items meet the material variance reporting thresholds:

1. Operating Grants, Subsidies and Contributions are \$446K better than budget. The variance is mainly due to the following:

Revenue Code	Revenue Code Description / GL Activity	Actual YTD \$	Amended Budget YTD \$	Variance YTD \$	Change in Variance Current Month \$	Comments
10200	Insurance Reimbursements	58,212	8,744	49,468	49,468	1st instalment of the LGISWA contribution assistance package of \$58K. Annual budget is an estimate of the insurance companies performance (and the City's allocation thereof), and was spread evenly over 12 months. The actual annual allocation was \$128K, which is better than the full year budget estimate of \$102K due to COVID-19 considerations.
10530	Community Services Administration - State Government Operating Grants	45,455	4,167	41,288	41,288	Unplanned contribution from Rio Tinto for COVID-19 community support.
11151	Airport Operations Contributions	-	50,000	(50,000)	(50,000)	No regional Council contributions have been received as yet due to Airport development delays caused by COVID-19.
10931	Protective Burning & Firebreaks- Reserves – State Govt. Grant	249,750	-	249,750	249,750	1 st instalment received one month earlier than budgeted.
10942	Bushfire Risk Management Planning – DFES – State Govt. Grant	174,505	14,542	159,963	159,963	Entire grant received in July, budget spread over 12 months.
11501	Operations Services Works – Workers Comp. Reimbursements	39,696	5,100	34,596	34,596	Two lots of reimbursements were received from LGIS in July. The timing of these for budget purposes is inherently difficult to predict, hence the annual budget has been spread evenly over 12 months.

2. Fees & Charges is (\$292K) worse than budget. The main contributing variances are outlined in the table below:

Revenue Code	Revenue Code Description / GL Activity	Actual YTD \$	Amended Budget YTD \$	Variance YTD \$	Change in Variance Current Month \$	Comments
10591	Geographe Leisure Centre - Wet Areas	136,464	241,804	(105,340)	(105,340)	Directly attributable to the COVID- 19 restrictions and economic activity impacts. At the time the initial budget estimates were made it was believed that by July much of these impacts would have abated somewhat.
11151	Airport Operations - Kiosk Income	60,567	131,982	(71,415)	(71,415)	Per above.
10808	Compliance Services - Swimming Pool Inspection Fees	1,416	85,884	(84,468)	(84,468)	Timing difference related to the issuance of Rates. Will rectify itself in August.

3. Interest Earnings at \$50K actual compared to (\$1K) budget is due to an error in the upload of the Interest on Reserves budget into the system. This will be rectified in the August FAS.

Expenses from Ordinary Activities

Expenditure from ordinary activities is \$1.6M or 22.35% less than expected when compared to the budget for July. The following individual expense line items on the face of the financial statement have YTD variances that meet the material reporting thresholds:

4. Employee Costs were \$359K less than budgeted. The main variances meeting the reporting thresholds are outlined in the table below:

Cost Code	Cost Code Description / GL Activity	Actual YTD \$	Amended Budget YTD \$	Variance YTD \$	Change in Variance Current Month \$	Comments
10200	Financial Services	94,978	192,159	97,181	97,181	The retirement of a long term employee was budgeted for July, but did not actually happen until August.
10521	Human Resources & Payroll	58,456	102,477	44,021	44,021	The biggest areas of underspend is Training expenses and Professional Development. These are due to COVID reducing the amount of training available to be undertaken, and the training calendar is developed after the Performance Review process which is yet to take place.
11501	Operations Services Works	367,873	402,391	34,518	34,518	No public holidays. Under YTD budget for long service leave and annual leave year.

Various Roads Works	133,227	91,645	(41,582)	(41,582)	YTD budget is based upon an equal spread across each month of the year. In reality maintenance employee costs in the winter months (July – Oct) are higher than the remainder of the year due to Construction teams undertaking maintenance activities.
Various Parks & Gardens	111,885	146,121	34,236	34,236	Capital project involvement outside of usual practice.
Transport Fleet Management	34,128	73,224	39,096	39,096	Actual costs are under expended to budget due to various timing variances. The majority of this variance representing \$26k is attributable to Fringe Benefits Tax that will be paid in four instalments starting September. The rest of variance is impacted via periods of position vacancies; lower overtime etc.

5. Materials and Contracts better than budget by \$1M or 65.67%. The table below lists the main variance items that meet the reporting thresholds:

Cost Code	Cost Code Description / GL Activity	Actual YTD \$	Amended Budget YTD \$	Variance YTD \$	Change in Variance Current Month \$	Comments
Finance a	and Corporate	112,505	208,720	96,215	96,215	
10000	Members of Council	540	32,733	32,193	32,193	The variance is due to the fact that the annual WALGA membership was anticipated to be paid upfront in July, however, this did not get processed until August.
Commun Commer	nity and cial Services	23,685	175,188	151,503	151,503	
10591	Geographe Leisure Centre	9,593	45,232	35,639	35,639	The Geographe Leisure centre was closed due to COVID and upon reopening was subject to phased restrictions which limited the attendance numbers and therefore expenditure associated with our programs and services throughout July. To date we are still limited by Phase 5 restrictions and have limited numbers in some activities affecting a slow return to business as usual and therefore planned expenditure.

10600	Busselton Jetty Tourist Park	2,109	48,418	46,309	46,309	The majority of this variance cost is the monthly management contract fee (\$41,125) for the caravan park which has resulted due to a timing issue with presentation and payment of the invoice. Other expenses falling within Materials & Contracts are related to maintenance which will occur throughout the year.
Planning Services	and Development	54,371	139,979	85,608	85,608	
10931	Protective Burning & Firebreaks- Reserves	6,058	45,324	39,266	39,266	Only one fire mitigation activity has been completed in Q1 due to weather constraints. Procurement is underway for a comprehensive role out of fire mitigation activities to be completed in Q2 of 2020 and prior to the peak bush fire season.
Engineer Services	ing and Works	336,844	1,011,628	674,784	674,784	
12600	Street & Drain Cleaning	-	36,478	36,478	36,478	Invoices for July not received and timing of expenditure.
12620 & 12621	Rural & Urban Tree Pruning	864	31,500	30,636	30,636	Expenditure timing and reduced expenditure to potentially offset May 2020 storm damage subject to DRFAWA claims
Various	Buildings	11,710	118,423	106,713	106,713	The majority of scheduled maintenance activities to Buildings occur in the second half of the financial year; hence the year to date variance to budget (which is spread evenly).
Various	Other Infrastructure Maintenance	32,132	143,428	111,296	111,296	Expenditure for July at only 22% of the YTD budget of \$143k is attributable to timing with the budget having been evenly spread across the financial year. Material & Contractor costs associated with all these areas will gradually increase as the year progresses. Additionally, a number of invoice for services rendered in July will be processed in August further contributing to the YTD variance.

Various	Waste services	98,708	218,184	119,476	119,476	The larger variances are due to delays processing significantly higher volumes of green waste (and therefor pay), due to more people being at home because of COVID impacts, plus two major storm events. There were also delays in receiving invoices from various aspects of the recycling contractor. This should somewhat reverse in August.
Various	Reserve Maintenance	7,178	164,581	157,403	157,403	Only 22% of the YTD Contractor budget was outlaid in the month of July. Costs associated with Public Open Spaces are historically low to the year to date budget in the first few month of any new financial year. These costs will begin to increase as we move towards spring and the busy summer tourism peak period. Contract horticulture costs incurred in July have been processed in August.
5280	Transport - Fleet Management	98,847	208,991	110,144	110,144	The variance in fleet is due to both delays in supplier invoicing and the reduced maintenance activities due to lower winter utilisation. Fuel was underspent by \$45,000 due to delays in receiving invoices, lower fuel cost, lower plant utilisation due to winter and less light fleet use due to Covid. Tyre purchase was underspent by \$14,000, replacement parts/tooling were underspent by \$31,000 and contractor costs were underspent by \$20,000.

6. Utilities

Costs are \$76K under budget. At year ended 30/6 the June street lighting account was booked in June, rather than in July with an offsetting accrual reversal. Coupled with this the July account has not yet been received from Synergy due system issues at their end (along with a number of other electricity accounts). No accrual was done for July at our end to allow for this, causing what appears to be an underspend against the budget. This should rectify itself in either the August or September accounts.

7. Other Expenditure is \$277K under the budget. The main contributing items are listed below:

Cost Code	Cost Code Description / GL Activity	Actual YTD \$	Amended Budget YTD \$	Variance YTD \$	Change in Variance Current Month \$	Comments
<u>Finance</u> Services	and Corporate	12,951	58,482	45,531	45,531	
10000	Members of Council	10,844	42,528	31,684	31,684	Councillor fees and allowances are paid one month in arrears, apart from June, where there is effectively a double up to ensure the full year figures are correct per YTD budget. The budget however is allocated to every month, causing a variance in July, which gradually resolves by June.
<u>Commun</u> Services	ity and Commercial	10,875	237,445	226,570	226,570	
10530	Community & Commercial Services Administration	-	35,358	35,358	35,358	There were no marketing activities during July and only one sponsored event (Cabin Fever) with their invoice being presented in August. However, the annual budget allocation for events and marketing areas were incorrectly allocated over the duration of the year and hence variances have resulted. The budget monthly allocations will be rectified for subsequent months.
10567	Cinefest Oz	-	120,000	120,000	120,000	Cinefest Oz is commenced on 25 th August with a different event being hosted this year due to COVID-19 restrictions, resulting in a varied payment schedule for their event funding as agreed by MERG and Council.

Non-Operating Grants, Subsidies and Contributions

8. Non-Operating Grants, Subsidies and Contributions are below budget by (\$1.3M). The recognition of revenue in this area is highly dependent on whether the actual works have been completed and funds expended. As shown below in the capital expenditure area, there is a significant underspend in capital works. Apart from the reversed accrual of the valuation of the donated fire truck of \$475K (see B1025 in the table below), the negative variance indicated above is completely offset by this.

The following table presents a list of the main variance areas for budgeted grant or contribution funded activities:

Revenue Code	Revenue Code Description / GL Activity	Actual YTD \$	Amended Budget YTD \$	Variance YTD \$	Change in Variance Current Month \$
Engineer	ring and Works Services	414,654	(844,102)	(1,258,756)	(1,258,756)
B1025	Yallingup Coastal Bushfire Brigade – Donated Asset	(474,654)	-	(474,654)	(474,654)
C0053	Car Parking - Rear of Hotel Site 1 - Contributions	-	40,000	(40,000)	(40,000)
C0059	Dunsborough Yatch Club Car Park - Contributions	60,000	-	60,000	60,000
F1022	Buayanyup Drain Shared Path – State Govt. Grant	-	26,667	(26,667)	(26,667)
S0005	Ludlow Hithergreen Road - Second Coat Seal – MR Grant	-	37,500	(37,500)	(37,500)
S0048	Bussell Highway – Developer Funds & Grants Utilised	-	41,667	(41,667)	(41,667)
S0070	Peel & Queen Street Roundabout Service Relocation – MR Capital Grant	-	120,000	(120,000)	(120,000)
S0072	Gale Road Rural Reconstruction – Federal Grant	-	114,374	(114,374)	(114,374)
S0321	Yoongarillup Road - Second Coat Seal – MR Capital Grant	-	88,000	(88,000)	(88,000)
S0328	Wonnerup South Road Second Coat Seal – MR Grant	-	72,000	(72,000)	(72,000)
S0329	Georgette Street Reconstruction – MR Grant	1	100,000	(100,000)	(100,000)
S0330	Hakea Way Asphalt Overlay – MR Grant	-	85,000	(85,000)	(85,000)
T0020	Capel Tutunup Road – RTR Grant	-	118,894	(118,894)	(118,894)

Capital Expenditure

9. As at 31 July 2020, there is an underspend variance of 89.19% or \$3.4M in total capital expenditure, with YTD actual at \$414K against the YTD amended budget of \$3.8M. Almost all of this positive underspend variance is offset by the negative variance in Non-operating Grants, Contributions & Subsidies discussed above, plus negative variances in Transfers From Reserves related to funds held aside for these projects. The attachments to this report include detailed listings of all capital expenditure (project) items, however the main areas of YTD variance are summarised as follows:

Cost Code	Cost Code Description / GL Activity	Actual YTD \$	Amended Budget YTD \$	Variance YTD \$	Change in Variance Current Month \$	Comments
Building	<u>ıs</u>	19,670	1,540,580	1,520,910	1,520,910	
B9516	Busselton Library Upgrade	127	150,000	149,873	149,873	Project was underspent due to mid-June 2020 contract award which occurred later than expected. Works scheduled for completion in September 2020.
B9407	Busselton Senior Citizens	-	129,210	129,210	129,210	Works underspent during this period. Works due for completion in September 2020.
B9591	Busselton Performing Arts Convention Centre	3,298	1,188,292	1,184,994	1,184,994	July contains the total budget commitment for consultancy services. These funds will actually be spent evenly over the contract term. Budget timing will be altered accordingly in subsequent reporting periods
B9596	GLC Building Improvements	2,364	40,971	38,607	38,607	Carried over works from the prior year were budgeted to be completed throughout the year, however none of this work was commenced in July.
Plant &	<u>Equipment</u>	(456,494)	36,362	492,856	492,856	
B1025	Yallingup Coastal Bushfire Brigade	(474,654)	-	474,654	474,654	Reversal of accrual of the valuation of a donated fire truck at 30/6. Offset by negative variance in donated assets revenue contained in Nonoperating Grants, Contributions & Subsidies

Furnitu	re & Office Equipment	3,272	37,667	34,395	34,395	
10250	Information & Communication Technology Services	3,272	37,667	34,395	34,395	Alternative solution found for the Fully Qualified Domain Name project that resulted in a lower spend up front, the capital assigned will now include a migration to Exchange Online which was always an option within the initial project. Expect the costs to be drawn in Q4 2020.
Infrastr	ucture By Class	847,662	2,215,938	1,368,276	1,368,276	In the first quarter of the
	Roads	688,934	1,317,835	628,901	628,901	financial year a majority
	Bridges	152	143,333	143,181	143,181	of Projects are in the planning and design
	Car Parks	26,762	111,563	84,801	84,801	phase and as such
	Footpaths & Cycleways	6,087	103,485	97,398	97,398	minimal actual expenditure is recorded
	Parks, Gardens & Reserves	125,533	481,815	356,282	356,282	against them. Further to this Capital Projects with
	Drainage	-	13,725	13,725	13,725	Civil works are commonly
	Regional Airport & Industrial Park Infrastructure	194	44,182	43,988	43,988	scheduled to be carried out later; in the drier summer construction season. The Capital works budgets have been entered based on an even spread method and approach, not on a scheduled timing of works basis.

Repayment of Capital Lease

10. There is a \$130K positive variance at the end of July. The leases are prepaid a month in advance, with the amount set aside in a prepaid account and then applied as a lease payment via journal in the relevant month. The journal for July missed rollover cut-off and has been processed in August. Budget and actual will re-align for the August FAS.

Transfer to Restricted Assets

11. There is a YTD variance in transfers to restricted assets of \$75K more than amended budget. Developer contributions and bonds are inherently hard to predict and budget for. An annual amount of \$50K spread evenly over 12 months was budgeted, however, over \$78K was received in July.

Transfer to Reserves

12. YTD there is a variance in Transfers to Reserves of \$1.5M less than amended budget. Due to timing of receipt of the initial rates instalments, the budgeted July transfers to reserves were deferred to August to assist with cashflow.

Transfer from Reserves

13. There is a YTD variance in Transfers from Reserves of \$4M more than amended budget. Once again, due to the timing of receipts of the first rates instalments, to assist with operational cashflow requirements, \$4M of the annual budgeted transfers from reserves was brought forward in July.

Investment Report

Pursuant to the Council's Investment Policy, a report is to be provided to the Council on a monthly basis, detailing the investment portfolio in terms of performance and counterparty percentage exposure of total portfolio. The report is also to provide details of investment income earned against budget, whilst confirming compliance of the portfolio with legislative and policy limits.

As at 31st July 2020 the value of the City's invested funds totalled \$65.87M, down from \$70.79M as at 30th June 2020. The decrease is due to the withdrawal of \$5.0M from the 11am account (an intermediary account which offers immediate access to the funds compared to the term deposits and a higher rate of return compared to the cheque account) to provide funds for standard operations.

During the month of July six term deposits totalling the amount of \$16.5M matured. Existing deposits were renewed for a further 95 days at 0.87% on average.

The official cash rate in June remains steady at 0.25%. This will have a strong impact on the City's interest earnings for the foreseeable future. Further drops are unlikely at this stage.

<u>Chief Executive Officer – Corporate Credit Card</u>

Details of transactions made on the Chief Executive Officer's corporate credit card during July 2020 are provided below to ensure there is appropriate oversight and awareness.

Date	\$ Amount	Payee	Description
16/7/2020	531.00	Local Government Management East Perth	LG Pro Membership
	531.00		

Statutory Environment

Section 6.4 of the Act and Regulation 34 of the Regulations detail the form and manner in which a local government is to prepare financial activity statements.

Relevant Plans and Policies

There are no relevant plans or policies to consider in relation to this matter.

Financial Implications

Any financial implications are detailed within the context of this report.

Stakeholder Consultation

No external stakeholder consultation was required or undertaken in relation to this matter.

Risk Assessment

An assessment of the potential implications of implementing the officer recommendation has been undertaken using the City's risk management framework, with risks assessed taking into account any controls already in place. No such risks have been identified.

Options

The Statements of Financial Activity are presented in accordance with Section 6.4 of the Act and Regulation 34 of the Regulations and are to be received. Council may wish to make additional resolutions as a result of having received these reports.

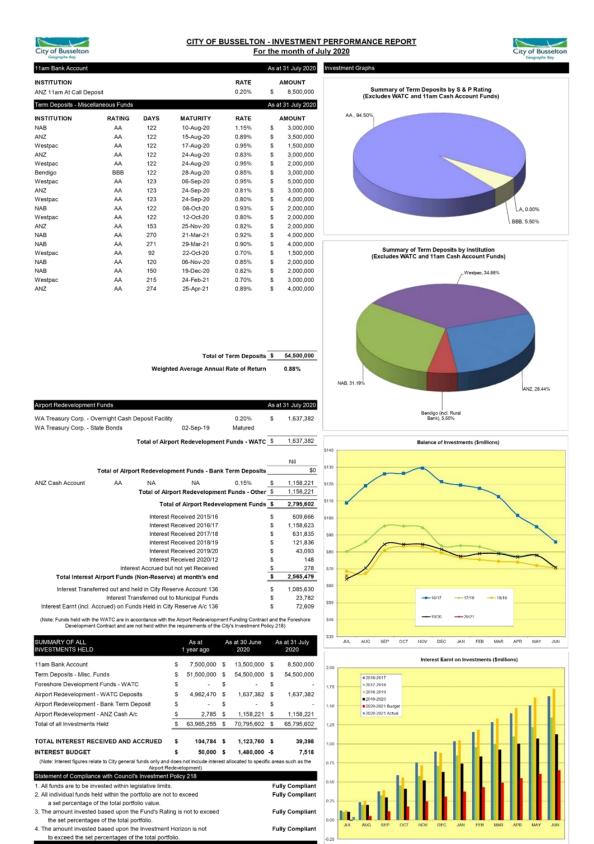
CONCLUSION

As at 31 July 2020 the City achieved a positive net current position of \$2.5M. Many of the forecast budget positions were not actualised due to difficulties predicting outcomes in light of the COVID-19 impacts. This mainly affected budget allocation timing. This was right across all categories, including operating and non-operating income, operating and capital expenditure. Despite this, in light of the positive net current position the City's financial performance is considered satisfactory, and cash reserves remain strong.

TIMELINE FOR IMPLEMENTATION OF OFFICER RECOMMENDATION

Not applicable.

Investment Report July 2020



City of Busselton

Statement of Financial Activity

Year to Date As At 31 July 2020

	2020/2021	2020/2021	2020/2021	2020/2021	2020/2021	2020/21
	Actual YTD	Amended	Original	Amended	Original	YTD Bud (A)
	\$	Budget YTD \$	Budget YTD \$	Budget \$	Budget \$	Variance %
Revenue from Ordinary Activities						
Rates	4,835	(2,508)	(2,508)	52,759,360	52,759,360	-292.78%
Operating Grants, Subsidies and Contributions Fees & Charges	692,783 646,385	247,245 938,444	247,245 938,444	4,454,801 16,398,638	4,454,801 16,398,638	180.20% -31.12%
Other Revenue	32,536	17,448	17,448	424,730	424,730	86.47%
Interest Earnings	50,488	(1,318)	(1,318)	1,046,684	1,046,684	-3930.65%
	1,427,027	1,199,311	1,199,311	75,084,213	75,084,213	18.99%
Expenses from Ordinary Activities						
Employee Costs	(2,577,538)	(2,937,021)	(2,937,021)	(33,604,206)	(33,604,206)	12.24%
Materials & Contracts	(527,406)	(1,536,420)	(1,536,420)	(18,710,746)	(18,710,746)	65.67%
Utilities (Gas, Electricity, Water etc)	(165,278)	(240,931)	(240,931)	(2,770,956)	(2,770,956)	31.40%
Depreciation on non current assets	(2,024,601)	(2,048,939)	(2,048,939)	(24,050,074)	(24,050,074)	1.19%
Insurance Expenses Other Expenditure	(444,056) (40,056)	(441,487) (317,127)	(441,487) (317,127)	(770,664) (5,236,779)	(770,664) (5,236,779)	-0.58% 87.37%
Allocations	82,971	186,930	186,930	2,425,700	2,425,700	55.61%
1100010						
	(5,695,964)	(7,334,995)	(7,334,995)	(82,717,725)	(82,717,725)	22.35%
Borrowings Cost Expense						
Interest Expenses	(11,234)	(29,238)	(29,238)	(1,301,926)	(1,301,926)	61.58%
	(11,234)	(29,238)	(29,238)	(1,301,926)	(1,301,926)	61.58%
Non-Operating Grants, Subsidies and Contributions	(414,654)	838,361	838,361	29,090,854	29,090,854	-149.46%
Profit on Asset Disposals	(414,634)	030,301	030,301	19,193	19,193	0.00%
Loss on Asset Disposals	0	0	0	(90,673)	(90,673)	0.00%
	(414,654)	838,361	838,361	29,019,374	29,019,374	-149.46%
	(414,654)	838,361	838,361	29,019,374	29,019,374	-149.46%
Net Result	(4,694,825)	(5,326,561)	(5,326,561)	20,083,936	20,083,936	-11.86%
Adjustments for Non-cash Revenue & Expenditure						
Depreciation	2,024,601	2,048,939	2,048,939	24,050,074	24,050,074	
Donated Assets	0	0	0	(6,597,200)	(6,597,200)	
(Profit)/Loss on Sale of Assets	0	0	0	71,480	71,480	
Allocations & Other Adjustments	21	0	0	0	0	
Deferred Pensioner Movements (Non-current)	6,834 0	0	0	0	0	
Recording of Employee Benefit Provisions (NC) Deposit & Bonds Movements (cash backed NC)	60,077	0	0	0	0	
Future Obligations Net Movements (NC)	22,815	55,435	55,435	(4,909,897)	(4,909,897)	
, ,	,	,	,	(,,===,,=== ,	(-,, ,	
Capital Revenue & (Expenditure) Land & Buildings	(19,670)	(1,540,580)	(1,540,580)	(17,454,059)	(17,454,059)	98.72%
Plant & Equipment	456,494	(36,362)	(36,362)	(2,510,340)	(2,510,340)	1355.42%
Furniture & Equipment	(3,272)	(37,667)	(37,667)	(461,088)	(461,088)	91.31%
Infrastructure	(847,662)	(2,215,938)	(2,215,938)	(33,943,507)	(33,943,507)	61.75%
Right of Use Assets						
Proceeds from Sale of Assets	0	0	0	581,500	581,500	0.00%
Proceeds from New Loans	0	0	0	7,700,000	7,700,000	0.00%
Self Supporting Loans - Repayment of Principal	0	(1,866)	(1,866)	76,082	76,082	-100.00%
Total Loan Repayments - Principal	(92,701)	(92,701)	(92,701)	(3,202,662)	(3,202,662)	0.00%
Repayment Capital Lease	0	(130,474)	(130,474)	(521,900)	(521,900)	100.00%
Advances to Community Groups Transfer to Restricted Assets	(79,864)	(4,584)	0 (4,584)	(200,000) (62,750)	(200,000) (62,750)	0.00% -1642.24%
Transfer for Restricted Assets Transfer from Restricted Assets	,	(4,584)	(4,584)	2,747,074	2,747,074	-1642.24%
Transfer from Restricted Assets Transfer to Reserves	18,573 (56,783)	(1,514,893)	(1,514,893)	(20,025,834)	(20,025,834)	96.25%
Transfer from Reserves	5,234,878	1,236,455	1,236,455	34,105,297	34,105,297	323.38%
Opening Funds Surplus/ (Deficit)	473,794	473,793	473,793	473,794	473,794	
Net Current Position - Surplus / (Deficit)	2,503,310	(7,087,004)	(7,087,004)			
recontent rosition - surplus / (Dentity	2,303,310	(7,007,004)	(7,007,004)			

City of Busselton

33

Net Current Position

Year to Date As At 31 July 2020

	2020/21 Actual	2020/21 Amended Budget	2020/21 Original Budget	2019/20 Actual
NET CURRENT ASSETS	\$	\$	\$	\$
CURRENT ASSETS Cash - Unrestricted	1 002 172	1 121 225	1 121 225	1 505 110
Cash - Restricted	1,082,172 63,789,382	1,121,325 52,142,397	1,121,325 52,142,397	1,595,119 68,906,185
Sundry Debtors	1,830,425	2,000,000	2,000,000	2,122,414
Rates Outstanding - General	1,065,898	1,500,000	1,500,000	1,506,931
Stock on Hand	16,543	25,802	25,802	25,802
Stock off Harid	67,784,420	56,789,524	56,789,524	74,156,451
LESS: CURRENT LIABILITIES				
Bank Overdraft	0	0	0	0
Sundry Creditors	1,491,728	4,647,127	4,647,127	4,776,472
Performance Bonds	2,525,553	2,465,476	2,465,476	2,465,476
	4,017,281	7,112,603	7,112,603	7,241,948
Current Position (inclusive of Restricted Funds)	63,767,139	49,676,921	49,676,921	66,914,504
Add: Cash Backed Liabilities (Deposits & Bonds)	2,525,553	2,465,476	2,465,476	2,465,476
Less: Cash - Restricted Funds	(63,789,382)	(52,142,397)	(52,142,397)	(68,906,185)
NET CURRENT ASSET POSITION	2,503,310	0	0	473,794

Financial Activity Statement July 2020

City of Busselton

Capital Acquisition Report

Property, Plant & Equipment, Infrastructure

For the Period Ended 31 July 2020

	Description	2020/ 21 Actual YTD	2020/21 Amended Budget YTD	2020/21 Original Budget YTD	2020/21 Amended Budget	2020/21 Original Budget	2020/21 Budget YTD Variance
>> Prop	erty, Plant & Equipment	\$	\$	\$	\$	\$	%
	Land						
10610	Property Services Administration	0	0	0	150,000	150,000	0.00%
10610	Property Services Administration						
		0	0	0	150,000	150,000	0.00%
	Buildings						
	Major Projects						
	Major Project - Library Expansion						
B9516	Busselton Library Upgrade	127	150,000	150,000	608,000	608,000	-99.92%
		127	150,000	150,000	608,000	608,000	-99.92%
	Major Project - Administration Building						
B9010	Civic and Administration Centre Minor Upgrades	0	604	604	7,248	7,248	-100.00%
		0	604	604	7,248	7,248	-100.00%
	Buildings (Other)						
B9300	Aged Housing Capital Improvements - Winderlup	0	6,600	6,600	80,000	80,000	-100.00%
B9301	Aged Housing Capital Improvements - Harris Road	0	5,000	5,000	60,000	60,000	-100.00%
B9302	Aged Housing Capital Improvements - Winderlup Court (City)	0	0	0	52,000	52,000	0.00%
B9407	Busselton Senior Citizens	0	129,210	129,210	738,128	738,128	-100.00%
B9534 B9556	Community Resource Centre NCC Upgrade	0	0	0	50,000 130,000	50,000 130,000	0.00%
B9556	Churchill Park - Change Room Refurbishment	0	0	0	21,000	21,000	0.00%
B9591	Performing Arts Convention Centre	3,298	1,188,292	1,188,292	14,246,200	14,246,200	-99.72%
B9596	GLC Building Improvements	2,364	40,971	40,971	491,657	491,657	-94.23%
B9605	Energy Efficiency Initiatives (Various Buildings	0	0	0	103,000	103,000	0.00%
B9606	King Street Toilets	7,239	3,836	3,836	46,026	46,026	88.70%
B9607	General Buildings Asset Renewal Allocation (Various Building	0	12,500	12,500	150,000	150,000	-100.00%
B9608 B9610	Demolition Allocation (Various Buildings) Old Butter Factory	0	0	0	25,000	25,000	0.00%
B9610	Smiths Beach New Public Toilet	6,643 0	0	0	200,000	200,000	0.00%
B9612	Churchill Park Renew Sports Lights	0	0	0	140,000	140,000	0.00%
B9613	GLC CCTV Installation	0	0	0	18,000	18,000	0.00%
B9711	Busselton Airport - Building	0	0	0	15,000	15,000	0.00%
B9717	Airport Construction, Existing Terminal Upgrade	0	3,567	3,567	42,800	42,800	-100.00%
B9809	Busselton Jetty Tourist Park Compliance Works	0	0	0	80,000	80,000	0.00%
		19,543	1,389,976	1,389,976	16,688,811	16,688,811	-98.59%
	Total Buildings	19,670	1,540,580	1,540,580	17,304,059	17,304,059	-98.72%
	Plant & Equipment						
10100	Finance & Corporate Services Support	0	0	0	50,000	50,000	0.00%
10372	Dunsborough Cemetery	0	0	0	20,000	20,000	0.00%
10810	Statutory Planning	0	0	0	35,000	35,000	0.00%
10920 10950	Environmental Health Services Administration Animal Control	0	0	0	35,000 50,000	35,000 50,000	0.00%
10950	Other Law, Order & Public Safety	0	0	0	50,000	50,000	0.00%
11151	Airport Operations	0	0	0	40,000	40,000	0.00%
11156	Airport Development Operations	0	23,592	23,592	283,100	283,100	-100.00%
11160	Busselton Jetty	0	0	0	15,000	15,000	0.00%
11401	Transport - Workshop	0	0	0	30,000	30,000	0.00%
11402	Plant Purchases (P10)	0	0	0	1,420,000	1,420,000	0.00%
11403	Plant Purchases (P11)	0	2,500	2,500	205,000	205,000	-100.00%
11404 11406	Plant Purchases (P12) Plant Purchases (P14)	0 18,160	0 1,937	0 1,937	114,000 23,240	114,000 23,240	0.00% 837.53%
22.00	1, 27	20,200	2,337	2,557	20,240	20,240	007.0070

Financial Activity Statement July 2020 Attachment B

City of Busselton

Capital Acquisition Report

Property, Plant & Equipment, Infrastructure

For the Period Ended 31 July 2020

	Description	2020/ 21 Actual YTD	2020/21 Amended Budget YTD	2020/21 Original Budget YTD	2020/21 Amended Budget	2020/21 Original Budget	2020/21 Budget YTD Variance
11407	P&E - P&G Smart Technologies	0	8,333	8,333	100,000	100,000	-100.00%
11500 B1025	Operations Services Administration Yallingup Coastal Bushfire Brigade	0 (474,654)	0	0	40,000	40,000	0.00%
51015	Tamingap country outside	(474,034)	Ü			Ü	0.0070
		(456,494)	36,362	36,362	2,510,340	2,510,340	-1355.42%
	Furniture & Office Equipment						
10250	Information & Communication Technology Services	3,272	37,667	37,667	407,088	407,088	-91.31%
10590	Naturaliste Community Centre	0	0	0	12,000	12,000	0.00%
10591	Geographe Leisure Centre	0	0	0	20,000	20,000	0.00%
10625 10900	Art Geo Administration Cultural Planning	0	0	0	10,000 12,000	10,000 12,000	0.00%
10900	Cultural Planning						
		3,272	37,667	37,667	461,088	461,088	-91.31%
	Sub-Total Property, Plant & Equipment	(433,552)	1,614,609	1,614,609	20,425,487	20,425,487	-126.85%
>> Infras	tructure						
	Roads						
S0005	Ludlow Hithergreen Road - Second Coat Seal	0	56,251	56,251	675,000	675,000	-100.00%
50048	Bussell Highway	0	62,498	62,498	750,000	750,000	-100.00%
S0070	Peel & Queen Street Roundabout Service Relocation	37,079	37,500	37,500	450,000	450,000	-1.12%
50072 50073	Kaloorup Road - Reconstruct and Seal Shoulders Gale Road Rural Reconstruction	0	34,167 119.750	34,167 119,750	410,000 1,437,000	410,000 1,437,000	-100.00% -100.00%
50074	Causeway Road Duplication	3,983	398,867	398,867	2,286,000	2,286,000	-99.00%
50075	Local Road and Community Infrastructure Program	0	80,156	80,156	961,870	961,870	-100.00%
50321	Yoongarillup Road - Second Coat Seal	0	11,584	11,584	139,000	139,000	-100.00%
S0323	Piggot Road - Second Coat Seal	0	1,083	1,083	13,000	13,000	-100.00%
50328 50329	Wonnerup South Road Second Coat Seal Georgette Street Reconstruction	0	6,000 11,669	6,000 11,669	72,000 140,000	72,000 140,000	-100.00% -100.00%
50329	Hakea Way Asphalt Overlay	0	7,075	7,075	85,000	85,000	-100.00%
T0019	Wonnerup South Road - Reconstruct and Widening (narrow seal)	11,727	0	0	0	0	0.00%
T0020	Capel Tutunup Road	0	126,251	126,251	1,515,000	1,515,000	-100.00%
T0085	Yoongarillup Road - Reconstruct Intersection at Vasse H/Way	1,693	0	0	0	0	0.00%
T0086 V0002	Yoongarillup Road - Reconstruct & Widen (Western Section) Eastern Link - Busselton Traffic Study	34,630 395,575	35,492 0	35,492 0	425,917 541,750	425,917 541,750	-2.43% 0.00%
V0002	Eastern Link Shared Path & Environmental Offsets	66	0	0	0	0	0.00%
V0006	Eastern Link - Causeway Road Service Relocations	148,317	50,000	50,000	200,000	200,000	196.63%
W0015	Gale Road - Reconstruction (50% Council)	271	2,500	2,500	30,000	30,000	-89.14%
W0032	Chamber Road	0	2,004	2,004	24,000	24,000	-100.00%
W0044 W0067	Brash Road Yallingup Ford Road Reconstruct and Asphalt Overlay	102	4,584 0	4,584 0	55,000 75,600	55,000 75,600	-100.00% 0.00%
W0094	Fairway Drive - Intersection Works	310	0	0	75,000	73,000	0.00%
W0108	Yelverton Road	0	9,671	9,671	116,000	116,000	-100.00%
W0121	Geographe Bay Road Quindalup	832	60,835	60,835	730,000	730,000	-98.63%
W0176 W0201	Signage (Alternate CBD Entry)	0	0 4,834	0 4,834	16,000 58.000	16,000 58.000	0.00%
W0201 W0231	McDonald Rd Gravel Resheet Slk 1.40 - 2.49 Carey Street - Asphalt Overlay & Kerb	53,526	4,834 15,765	4,834 15,765	189,179	189,179	-100.00% 239.53%
W0232	Stanley Street - Asphalt Overlay, Kerbing & Parking	0	12,255	12,255	147,000	147,000	-100.00%
W0234	King Street - Reconstruction, Drainage & Asphalt Overlay	687	0	0	0	0	0.00%
W0240	Metricup Yelverton Road - Gravel Resheet	0	4,163	4,163	50,000	50,000	-100.00%
W0243 W0244	Alfred Road - Gravel Resheet Koorabin Drive - Reconstruction & Intersection	0	4,163 12,000	4,163 12,000	50,000 144,000	50,000 144,000	-100.00% -100.00%
W0244 W0246	Barnard Park East Foreshore Stage 2 Capital Works	0	50,000	50.000	203.000	203.000	-100.00%
W0247	Harvest Road Asphalt Overlay Kerb & Footpath	0	26,667	26,667	320,000	320,000	-100.00%
W0248	Boyle Street Asphalt Overlay	0	10,000	10,000	120,000	120,000	-100.00%
W0249	Chloe Court Asphalt Overlay	0	10,000	10,000	120,000	120,000	-100.00%
W0253 W0254	Egret Close Asphalt Overlay	0	5,417	5,417	65,000	65,000	-100.00% -100.00%
W0254 W0255	Bird Crescent Asphalt Overlay Donnelly Court Reseal	0	1,166 2.497	1,166 2,497	14,000 30,000	14,000 30,000	-100.00%
W0258	Jingarie Place Reconstruction	136	5,833	5,833	70,000	70,000	-97.67%
W0259	Clinker Drive Roundabout Reconstruction	0	1,255	1,255	15,000	15,000	-100.00%
W0260	Sanson Road Resheet	0	1,004	1,004	12,000	12,000	-100.00%
W0261	Treemartin Road Resheet	0	2,334	2,334	28,000	28,000	-100.00%

Financial Activity Statement July 2020

City of Busselton

Capital Acquisition Report

Property, Plant & Equipment, Infrastructure

For the Period Ended 31 July 2020

	Description	2020/21 Actual YTD	2020/21 Amended Budget YTD	2020/21 Original Budget YTD	2020/21 Amended Budget	2020/21 Original Budget	2020/21 Budget YTD Variance
W0262	Yallingup Siding Road Resheet	0	4,416	4,416	53,000	53,000	-100.00%
W0263	Marybrook Road Resheet	0	2,004	2,004	24,000	24,000	-100.00%
W0264 W0265	Caves Road - Median Crossing Seascape Rise - Road Safety Upgrade	0	2,042 19,583	2,042 19,583	24,500 235,000	24,500 235,000	-100.00% -100.00%
W0265 W0266	Layman Road Pull Over Bay	0	2,500	2,500	30,000	30,000	-100.00%
***************************************	Layman Hode Foll Over day	v	2,300	1,500	30,000	30,000	100,00%
		688,934	1,317,835	1,317,835	13,149,816	13,149,816	-47.72%
	Bridges						
A0014 A0022	Bussell Highway - 0241	0	62,000 58.333	62,000 58,333	744,000 700,000	744,000 700,000	-100.00% -100.00%
A0022 A0023	Yallingup Beach Road Bridge - 3347 Kaloorup Road Bridge - 3381	0	11,500	11,500	138,000	138,000	-100.00%
A0024	Boallia Road Bridge - 4854	0	11,500	11,500	138,000	138,000	-100.00%
A0025	Tuart Drive Bridge 0238	152	0	0	567,000	567,000	0.00%
	Car Parks	152	143,333	143,333	2,287,000	2,287,000	-99.89%
C0043	Administration Building Carpark	0	0	0	100,000	100,000	0.00%
C0044	Meelup Coastal Nodes - Carpark upgrade	23,395	1,716	1,716	20,595	20,595	1263.32%
C0050	Forth Street Groyne Carpark - Formalise and Seal	0	4,550	4,550	54,600	54,600	-100.00%
C0051	Vasse Oval Gravel Car Parking - Dawson (Eastern Side)	0	16,667	16,667	200,000	200,000	-100.00%
C0052	Vasse Kaloorup Oval Carpark Development	2,101	4,523	4,523	54,270	54,270	-53.55%
C0053	Car Parking - Rear of Hotel Site 1 Barnard East Car Parking	1,267	43,540 6,561	43,540 6,561	522,480 78,730	522,480 78,730	-97.09% -100.00%
C0055	Barnard Park East Foreshore Car Parking	0	20,000	20,000	310,000	310,000	-100.00%
C0057	Baudin Memorial Carpark	0	7,003	7,003	84,000	84,000	-100.00%
C0058	Eagle Bay Carpark	0	7,003	7,003	84,000	84,000	-100.00%
C0059	Dunsborough Yacht Club Carpark	0	0	0	160,000	160,000	0.00%
C0060	King Street Carpark Reconstruction	0	0	0	140,000	140,000	0.00%
		26,762	111,563	111,563	1,808,675	1,808,675	-76.01%
	Footpath and Cycleways						
F0002	Bussell Highway - Novacare link to Broadwater Shops	5,632	0	0	15,000	15,000	0.00%
F0066	Bussell Highway Footpath Sections	0	0	0	143,000	143,000	0.00%
F0067 F0084	Beach Road Dunsborough Footpath Thompson Way - New Path	0 455	17,167 654	17,167 654	206,000 7,848	206,000 7,848	-100.00% -30.36%
F0089	Barnard East Footpaths	433	7,603	7,603	91,240	91,240	-100.00%
F0090	DAIP - Disability Access	0	2,055	2,055	24,657	24,657	-100.00%
F0092	Acorn Place	0	3,334	3,334	40,000	40,000	-100.00%
F0093	Webb Street	0	3,795	3,795	45,500	45,500	-100.00%
F0094	Georgette Street	0	2,626	2,626	31,500	31,500	-100.00%
F0095 F0096	Fern Road Stanley Place	0	3,751 834	3,751 834	45,000 10,000	45,000 10,000	-100.00% -100.00%
F0098	Dunsborough Centennial Park Project	0	8,333	8,333	100,000	100,000	-100.00%
F0100	Micro Brewery - Footpath and Landscaping	0	0,555	0,555	170,000	170,000	0.00%
F0101	Yalyalup Pump Track & Temporary Toilet	0	0	0	150,000	150,000	0.00%
F1005	End of Trip Facilities for Cyclists	0	0	0	20,000	20,000	0.00%
F1022	Buayanyup Drain Shared Path	0	53,333	53,333	640,000	640,000	-100.00%
		6,087	103,485	103,485	1,739,745	1,739,745	-94.12%
	Parks, Gardens and Reserves						
C1001	Queen Street Upgrade - Duchess to Kent Street	145	0	0	0	0	0.00%
C1012 C1026	Townscape Street Furniture Replacement - Busselton Townscape Works Dunsborough	0	833 12,500	833 12,500	10,000 150,000	10,000 150,000	-100,00% -100,00%
C1026	RBFS Various Grant Applications	0	12,500	12,500	50,000	50,000	-100.00%
C1604	Pioneer Cemetery Infrastructure Upgrades	0	0	0	41,125	41,125	0.00%
C1605	Busselton Cemetery Infrastructure Upgrades	2,174	3,333	3,333	80,000	80,000	-34.76%
C1609	Pioneer Cemetery - Implement Conservation Plan	0	1,667	1,667	20,000	20,000	-100.00%
C1753	Eagle Bay Viewing Platform	0	0	0	95,458	95,458	0.00%
C1760	King Street Reserve - Park Upgrade (Coastal Node)	2,022	3,965	3,965	47,582	47,582	-48.99%
C2006 C2504	Depot Washdown Facility Upgrades	0	6,875	6,875	82,500	82,500 51.500	-100.00% -100.00%
C2504 C2512	Groyne Construction Sand Re-Nourishment	4,647	4,292 10,375	4,292 10.375	51,500 124,500	51,500 124,500	-100.00% -55.21%
C2512	Coastal Protection Works	1,250	3,750	3,750	45,000	45,000	-66.68%
C2526	Baudin/ Wonnerup Groynes	0	0	0	25,000	25,000	0.00%
C2527	Storm Damage Renewal of Infrastructure	0	3,091	3,091	37,090	37,090	-100.00%
C2528	Craig Street Groyne and Sea Wall	0	0	0	660,000	660,000	0.00%

Capital Acquisition Report

Property, Plant & Equipment, Infrastructure

For the Period Ended 31 July 2020

	Description	2020/21 Actual YTD	2020/21 Amended Budget YTD	2020/21 Original Budget YTD	2020/21 Amended Budget	2020/21 Original Budget	2020/21 Budget YTD Variance
C3006	Playgrounds General - Replacement of playground equipment	0	2,083	2,083	25,000	25,000	-100.00%
C3007	Park Furniture Replacement - Replace aged & unsafe Equip	0	2,084	2,084	25,000	25,000	-100.00%
C3048	BBQ Placement and Replacement	0	0	0	15,000	15,000	0.00%
C3094 C3103	Busselton Foreshore - Stage 3 Youth Skate Park	0	453 1,250	453 1,250	55,436 15,000	55,436 15,000	-100.00% -100.00%
C3112	Busselton Foreshore - Exercise Equipment	0	27,322	27,322	217,650	217,650	-100.00%
C3113	Busselton Tennis Club - Infrastructure	1,565	3,978	3,978	47,739	47,739	-60.66%
C3116	Dawson Park (Mcintyre St Pos)	0	0	0	110,000	110,000	0.00%
C3122	Rails to Trails - Continuation of Implementation Plan	5,507	8,333	8,333	100,000	100,000	-33.92%
C3136 C3145	Vasse Oval Kaloorup - Grassing of Existing Oval Churchill Park	92 98	2,500 18,333	2,500 18,333	30,000 220,000	30,000 220,000	-96.31% -99.47%
C3145	Vasse River Foreshore - Bridge to Bridge	98	2.333	2,333	28.000	28.000	-100.00%
C3186	Lou Weston Oval - Courts	63,125	42,304	42,304	507,650	507,650	49.22%
C3187	Port Geographe Reticulation Upgrades	0	0	0	47,297	47,297	0.00%
C3189	Possum Park Barnard East Upgrade	0	0	0	30,000	30,000	0.00%
C3194	Meelup Regional Park - Capital Projects	10,024	7,126	7,126	85,509	85,509	40.67%
C3198 C3200	Vasse SAR Area General Improvements to the Area Provence SAR Area General Improvements to the Area	98 0	4,167 4,167	4,167 4,167	50,000 125.000	50,000 125.000	-97.65% -100.00%
C3200	Port Geographe Street Light Replacement	0	6,917	6,917	82,994	82,994	-100.00%
C3202	Port Geographe General Improvements/ Foreshore	0	2,917	2,917	35,000	35,000	-100.00%
C3206	Landscaping - Old Busselton Tennis Club Site	1,116	30,793	30,793	369,520	369,520	-96.38%
C3207	Barnard East Underground Power	0	13,775	13,775	165,297	165,297	-100.00%
C3208	Barnard East Landscaping	607	20,000	20,000	240,000	240,000	-96.97%
C3210	McBride Park - POS Upgrade	0	0	0	32,538	32,538	0.00%
C3211 C3212	Tulloh St (Geographe Bay Road) - POS Upgrade	0	0	0	90,332	90,332	0.00%
C3212	Siesta Park -Beach Acesss - POS Upgrade Cabarita Road - POS Upgrade	0	0	0	13,379 100,000	13,379 100,000	0.00%
C3213	Kingsford Road - POS Upgrade	0	0	0	154,375	154.375	0.00%
C3215	Monash Way - POS Upgrade	0	0	0	167,174	167,174	0.00%
C3216	Wagon Road - POS Upgrade	0	0	0	167,174	167,174	0.00%
C3217	Limestone Quarry - POS Upgrade	0	0	0	167,174	167,174	0.00%
C3218	Dolphin Road - POS Upgrade	0	0	0	91,000	91,000	0.00%
C3219	Kingfish/ Costello - POS Upgrade	0	0	0	91,000	91,000	0.00%
C3220 C3222	Quindalup Old Tennis Courts Site - POS Upgrade King St Reserve Park - POS Upgrade	0 29,793	0 12,279	0 12,279	53,283 147,348	53,283 147,348	0.00% 142.64%
C3223	Dunsborough Non-Potable Water Network	25,753	0	0	2,000,000	2,000,000	0.00%
C3224	Dunsborough Nature Based Playground	0	0	0	40,000	40,000	0.00%
C3225	Dunsborough Lakes Sporting Precinct (Stage 1)	0	0	0	2,288,000	2,288,000	0.00%
C3226	Mitchell Park Upgrade	109	0	0	820,000	820,000	0.00%
C3227	Barnard Park East Foreshore Landscaping	0	30,000	30,000	280,000	280,000	-100.00%
C3228 C3232	General Works - Replacement of Capital Items Irrigation Renewal	0	7,500 3,333	7,500 3,333	30,000 40,000	30,000 40,000	-100.00% -100.00%
C3232	Eastern Link Landscaping	2,429	16,667	16,667	200,000	200,000	-100.00%
C3236	Dunsborough Foreshore Lighting	0	4,167	4,167	50,000	50,000	-100.00%
C3237	King Street Landscaping Stage 2	0	5,333	5,333	64,000	64,000	-100.00%
C3238	Vasse River - General Upgrade	0	0	0	100,000	100,000	0.00%
C3451	Aged Housing Infrastructure (Upgrade)	0	1,020	1,020	12,250	12,250	-100.00%
C3479	Vidler Road Waste Site Capital Improvements Transfer Station Development	74 0	12.500	12.500	50,000 150.000	50,000	0.00% -100.00%
C3481	Transfer Station Development Site Rehabilitation - Busselton	658	12,500 83,333	12,500 83,333	1,000,000	150,000 1,000,000	-100.00% -99.21%
C3489	Liquid Waste Pond Renewal Works	0	4.167	4.167	50,000	50.000	-100.00%
C3497	Busselton Jetty - Capital Expenditure	0	50,000	50,000	870,000	870,000	-100.00%
	Desirence	125,533	481,815	481,815	13,465,874	13,465,874	-73.95%
D0009	<u>Drainage</u> Busselton LIA - Geocatch Drain Partnership WSUD Improvements	0	2,500	2,500	30,000	30,000	-100.00%
D0020	Glenmeer Ramble Drainage Upgrade	0	4,225	4,225	50,700	50,700	-100.00%
D0021	Chugg Road Drainage Upgrade	0	7,000	7,000	15,044	15,044	-100.00%
			13,725	13,725	95,744	95,744	-100.00%
C6025	Airport Industrial Parks Installation of Bird Netting	0	6,475	6,475	77,703	77,703	-100.00%
C6025	Airport Car Park Reseal	0	6,393	6,393	77,703	77,703	-100.00%
C6027	Airport Road Upgrade	182	0,393	0,393	70,700	70,700	0.00%
C6087	Airport Construction Stage 2, Landside Civils & Services Inf	0	8,333	8,333	100,000	100,000	-100.00%
C6091	Airport Construction Stage 2, Noise Management Plan	0	0	0	866,500	866,500	0.00%

Attachment B

City of Busselton

38

Capital Acquisition Report

Property, Plant & Equipment, Infrastructure

For the Period Ended 31 July 2020

	Description	2020/21 Actual YTD	2020/21 Amended Budget YTD	2020/21 Original Budget YTD	2020/21 Amended Budget	2020/21 Original Budget	2020/21 Budget YTD Variance
C6092	Airport Construction Stage 2, Airfield	0	1,660	1,660	19,900	19,900	-100.00%
C6099	Airport Development - Project Expenses	12	21,321	21,321	255,850	255,850	-99.94%
		194	44,182	44,182	1,396,653	1,396,653	-99.56%
	Sub-Total Infrastruct	ture 847,662	2,215,938	2,215,938	33,943,507	33,943,507	-61.75%
	Grand Total - Capital Acquisitions	414,110	3,830,547	3,830,547	54,368,994	54,368,994	
	Infrastructure by class						
	Roads	688,934	1,317,835	1,317,835	16,149,816	16,149,816	-47.72%
	Bridges	152	143,333	143,333	2,287,000	2,287,000	-99.89%
	Car Parks	26,762	111,563	111,563	1,808,675	1,808,675	-76.01%
	Footpaths & Cycleways	6,087	103,485	103,485	2,239,745	2,239,745	-94.12%
	Parks, Gardens & Reserves	125,533	481,815	481,815	14,965,874	14,965,874	-73.95%
	Drainage	0	13,725	13,725	1,595,745	1,595,745	-100.00%
	Regional Airport & Industrial Park Infrastructure	194	44,182	44,182	1,396,653	1,396,653	-99.56%
	Less : Donated Assets				(6,500,000)	(6,500,000)	0.00%
	Total Infrastructure Actual by c	lass 847,662	2,215,938	2,215,938	33,943,508	33,943,508	-61.75%

39

Reserves Movement Report

No.			2020/2021 Actual	2020/2021 Amended Budget	2020/2021 Original Budget	2020/2021	2020/2021	2019/2020 Actual
Airport Infrastructure Reserved and Replacement Reserve Accumulated Reserves at Start of Year 1,712,772.40 1,712,272.40 1,576.71			Actual			Amended Budget	Original Budget	Actual
Accumulated Reserves at Start of Year			\$	\$		\$	\$	\$
Interest transfer for Reserves 1,300.44 1,555.00 1,566.00 15,66.00 1,576.71	00	Airport Infrastructure Renewal and Replacemen	nt Reserve					
Interest transfer from Maris		Accumulated Personal at Start of Very	1 712 272 40	1 712 272 40	1 712 272 40	1 712 272 40	1 712 272 40	1 921 552 9
Transfer to Muni 0.00 1,576,71								28,582.6
1,713,572.84 1,715,404.11 1,715,404.11 1,444,145.11 1,444,145.11 1,712,272. Aliport Marketing and Incentive Reserve		Transfer from Muni		1,576.71				0.00
Accumulated Reserves at Start of Year 4,073,790.64 4,073,790.64 4,073,790.64 4,073,790.64 3,365,190 1/1,000 1,000		Transfer to Muni	0.00	0.00	0.00	(288,364.00)	(288,364.00)	(137,863.14
Accumulated Reserves at Start of Year 1,373,790.64 4,073,790.64 4,073,790.64 4,073,790.64 4,401.00 58,291.61 1,370.00 1,737.00 1,700.00 1,737.00 1,700.00 1,737.00 1,700.00 1,737.00 1,700.00 1,737.00 1,700.00 1,737.00 1,700.00 1,737.00 1,700.00 1,737.00 1,700.00 1,737.00 1,700.00 1,737.00 1,700.00 1,737.00 1,700.00 1,737.00 1,700.00 1,737.00 1,700.00 1,			1,713,572.84	1,715,404.11	1,715,404.11	1,444,145.11	1,444,145.11	1,712,272.4
Interest transfer to Reserves	136	Airport Marketing and Incentive Reserve						
Transfer from Muni 0.00 17,373.00 17,373.00 328,471.00 328,471.00 613,384.7 Transfer to Muni 0.00 17,373.00 17,373.00 13,28,471.00 15,384.7 4,077,603.83 4,094,863.64 4,094,863.64 3,266,090.64 3,266,090.64 4,073,790.6 Aliport Noise Mitigation Reserve Accumulated Reserves at Start of Year 904,896.43 904,896.43 904,896.43 904,896.43 904,896.43 16,865.00 9,864.00 14,186.7 Transfer to Muni 0.00 0.00 0.00 0.00 (866,500.00) (866,500.00) (866,500.00) 0.00 14,186.7 Transfer to Muni 0.00 0.00 0.00 0.00 0.00 (866,500.00) (866,500.00) 1.576.71 Aliport Development Reserve Accumulated Reserves at Start of Year 1,576.71 1,5		Accumulated Reserves at Start of Year	4,073,790.64	4,073,790.64	4,073,790.64	4,073,790.64	4,073,790.64	3,396,150.7
Transfer to Muni 0.00 0.00 0.00 0.00 0.1,180,572.00 (1,180,572.00) 0.00 0.00 0.00 0.00 0.00 0.00 0.00								58,291.8
Approximate								
Accumulated Reserves at Start of Year 904,896,43 904,896,43 904,896,43 904,896,43 904,896,43 904,896,43 904,896,43 904,896,43 904,896,43 904,896,43 904,896,43 904,896,43 904,896,43 904,896,43 904,896,43 904,896,40 14,186,51 900 900 900 900 900 900 900 900 900 90		Transfer to Muni						
Accumulated Reserves at Start of Year 904,896.43 904,896.43 904,896.43 904,896.43 904,896.43 904,896.43 880,7091 Interest transfer to Reserves 751.69 822.00 822.00 9,864.00 9,864.00 14,186.1 7 1 1,576.71 0.00 0.00 0.00 0.00 0.00 0.00 0.00 0			4,077,603.83	4,094,863.64	4,094,863.64	3,266,090.64	3,266,090.64	4,073,790.64
Interest transfer to Reserves 75.69 822.00 82.00 9,864.00 9,864.00 14,186.5	143	Airport Noise Mitigation Reserve						
Transfer to Muni 0.00 0.00 0.00 (866,500.00) (866,500.00) 0.00 905,648.12 905,718.43 905,718.43 48,260.43 48,260.43 904,896.4 Alrport Development Reserve Accumulated Reserves at Start of Year 1,576.71 1,576.								890,709.89
Accumulated Reserves at Start of Year 1,576.71 1								14,186.5
Accumulated Reserves at Start of Year (1,576.71 1,576.71			905,648.12	905,718.43	905,718.43	48,260.43	48,260.43	904,896.43
Interest transfer to Reserves (199.05) 0.00 0.00 0.00 0.00 1.576.7	147	Airport Development Reserve						
Transfer from Muni			1,576.71	1,576.71	1,576.71	1,576.71	1,576.71	0.00
Transfer to Muni 0.00 (1,576.71) (1,576.71) (1,576.71) (1,576.71) (1,576.71) (1,576.71) (165,881.9 1,377.66 0.00 0.00 0.00 0.00 0.00 0.00 1,576.71 Airport Existing Terminal Building Reserve Accumulated Reserves at Start of Year 122,795.41								1,576.6
1,377.66								
Accumulated Reserves at Start of Year 1,483,242.45 1,483,242.45 1,483,242.45 1,483,242.45 1,183,242.45 1,183,242.45 1,183,516.93 1,545,185.45 1,465,528.45 1,465,528.45 1,465,528.45 1,465,528.45 1,465,528.45 1,465,528.45 1,465,528.45 1,465,528.45 1,465,528.45 1,465,528.45 1,465,528.45 1,465,628.45 1,465,		Transfer to Muni						
Accumulated Reserves at Start of Year 122,795.41 122,795.41 122,795.41 122,795.41 122,795.41 39,882.78.00 112.00 1,344.00 1,344.00 635.5 Transfer from Muni 0.00 6,857.00 6,857.00 82,278.00 82,278.00 82,278.00 82,278.00 123,016.70 129,764.41 129,764.41 206,417.41 206,417.41 122,795.4 Building Asset Renewal Reserve - General Buildings Accumulated Reserves at Start of Year 1,483,242.45 1,4			1,377.66	0.00	0.00	0.00	0.00	1,576.7
Interest transfer to Reserves 221.29 112.00 112.00 1,344.00 1,344.00 1,344.00 635.2	148	Airport Existing Terminal Building Reserve						
Transfer from Muni 0.00 6,857.00 6,857.00 82,278.00 82,2								39,882.2
123,016.70 129,764.41 129,764.41 206,417.41 206,417.41 122,795.45 129,764.41 129,764.41 206,417.41 122,795.45 122,795.45 129,764.41 129								
Accumulated Reserve - General Buildings Asset Renewal Reserve - General Buildings		transfer from wum						
Accumulated Reserves at Start of Year 1,483,242.45 1,483,			123,016.70	129,764.41	129,764.41	206,417.41	206,417.41	122,795.41
Interest transfer to Reserves 274.48 1,347.00 1,347.00 16,164.00 16,164.00 32,703.1 Transfer from Muni 0.00 60,596.00 60,596.00 1,037,148.00 1,037,148.00 727,148.01 Transfer to Muni 0.00 0.00 0.00 (1,071,026.00) (1	106	Building Asset Renewal Reserve - General Build	ings					
Transfer from Muni 0.00 60,596.00 60,596.00 1,037,148.00 1,037,148.00 727,148.01 774,056.00 1,000 0.00 1,071,056.00 1,071,								1,725,055.6
Transfer to Muni 0.00 0.00 0.00 (1,071,026.00) (1,071,026.00) (1,071,026.00) (1,001,664.3								
1,483,516.93 1,545,185.45 1,545,185.45 1,465,528.45 1,465,528.45 1,465,528.45 1,483,242.4 Barnard Park Sports Pavillon Building Reserve Accumulated Reserves at Start of Year 41,352.43 41,352.43 41,352.43 41,352.43 41,352.43 10,666.1 Interest transfer to Reserves 41.67 38.00 38.00 456.00 456.00 460.1 Transfer from Muni 0.00 2,519.00 2,519.00 30,226.00 30,226.00 30,226.00								
104 Barnard Park Sports Pavilion Building Reserve Accumulated Reserves at Start of Year 41,352.43 41,352.43 41,352.43 41,352.43 41,352.43 10,666.1 1 1 1 1 1 1 1 1 1 1 1 1 1 1 1 1 1		transfer to wuni						
Accumulated Reserves at Start of Year 41,352.43 41,352.43 41,352.43 41,352.43 41,352.43 10,666.1 Interest transfer to Reserves 41.67 38.00 38.00 456.00 456.00 460.1 Transfer from Muni 0.00 2,519.00 2,519.00 30,226.00 30,226.00 30,226.00			1,483,516.93	1,545,185.45	1,545,185.45	1,465,528.45	1,465,528.45	1,483,242.45
Interest transfer to Reserves 41.67 38.00 38.00 456.00 456.00 460.2 Transfer from Muni 0.00 2,519.00 2,519.00 30,226.00 30,226.00 30,226.00	104	Barnard Park Sports Pavilion Building Reserve						
Transfer from Muni 0.00 2,519.00 2,519.00 30,226.00 30,226.00 30,226.00								10,666.2
41,394.10 43,909.43 43,909.43 72,034.43 72,034.43 41,352.4		Hansier ifom Muni	0.00	2,519.00	2,519.00	30,220.00	30,226.00	30,226.0
			41,394.10	43,909.43	43,909.43	72,034.43	72,034.43	41,352.4

Financial Activity Statement July 2020

City of Busselton

40

Reserves Movement Report

		2020/2021	2020/2021	2020/2021	2020/2021	2020/2021	2019/2020
		Actual	Amended Budget	Original Budget	Amended	Original	Actual
			YTD	YTD	Budget	Budget	
405	Railway House Building Reserve	\$	\$	\$	\$	\$	\$
405	Railway House Building Reserve						
	Accumulated Reserves at Start of Year	36,854.54	36,854.54	36,854.54	36,854.54	36,854.54	16,761.18
	Interest transfer to Reserves	35.37	33.00	33.00	396.00	396.00	458.36
	Transfer from Muni	0.00	1,636.00	1,636.00	19,635.00	19,635.00	19,635.00
		36,889.91	38,523.54	38,523.54	56,885.54	56,885.54	36,854.54
406	Youth and Community Activities Building Reser	ve					
	Accumulated Reserves at Start of Year	80,356.10	80,356.10	80,356.10	80,356.10	80,356.10	45,712.30
	Interest transfer to Reserves	63.57	73.00	73.00	876.00	876.00	1,148.35
	Transfer from Muni	0.00	3,570.00	3,570.00	42,840.00	42,840.00	42,840.00
	Transfer to Muni	0.00	0.00	0.00	0.00	0.00	(9,344.55)
		80,419.67	83,999.10	83,999.10	124,072.10	124,072.10	80,356.10
407	Busselton Library Building Reserve						
	Accumulated Reserves at Start of Year	111,021.85	111,021.85	111,021.85	111,021.85	111,021.85	85,071.29
	Interest transfer to Reserves	101.05	101.00	101.00	1,212.00	1,212.00	1,716.82
	Transfer from Muni	0.00	3,808.00	3,808.00	45,696.00	45,696.00	45,696.00
	Transfer to Muni	0.00	0.00	0.00	(105,000.00)	(105,000.00)	(21,462.26)
		111,122.90	114,930.85	114,930.85	52,929.85	52,929.85	111,021.85
131	Busselton Community Resource Centre Reserve						
	Accumulated Reserves at Start of Year	272,693.17	272,693.17	272,693.17	272,693.17	272,693.17	190,875.82
	Interest transfer to Reserves	245.70	248.00	248.00	2,976.00	2,976.00	3,791.98
	Transfer from Muni	0.00	7,200.00	7,200.00	86,394.00	86,394.00	81,752.64
	Transfer to Muni	0.00	0.00	0.00	(50,000.00)	(50,000.00)	(3,727.27)
		272,938.87	280,141.17	280,141.17	312,063.17	312,063.17	272,693.17
408	Busselton Jetty Tourist Park Reserve						
	Accumulated Reserves at Start of Year	222,752.80	222,752.80	222,752.80	222,752.80	222,752.80	159,725.80
	Interest transfer to Reserves	87.65	202.00	202.00	2,424.00	2,424.00	4,342.04
	Transfer from Muni	0.00	21,069.00	21,069.00	252,833.00	252,833.00	168,021.20
	Transfer to Muni	0.00	0.00	0.00	(243,600.00)	(243,600.00)	(109,336.24)
		222,840.45	244,023.80	244,023.80	234,409.80	234,409.80	222,752.80
409	Geographe Leisure Centre Building (GLC) Reser	ve					
	Accumulated Reserves at Start of Year	615,084.29	615,084.29	615,084.29	615,084.29	615,084.29	381,186.42
	Interest transfer to Reserves	712.86	559.00	559.00	6,708.00	6,708.00	7,619.95
	Transfer from Muni	0.00	21,710.00	21,710.00	260,521.00	260,521.00	570,521.00
	Transfer to Muni	0.00	0.00	0.00	(819,657.00)	(819,657.00)	(344,243.08)
		615,797.15	637,353.29	637,353.29	62,656.29	62,656.29	615,084.29
331	Joint Venture Aged Housing Reserve (Harris/ W	inderlup)					
	Accumulated Reserves at Start of Year	1,237,306.78	1,237,306.78	1,237,306.78	1,237,306.78	1,237,306.78	1,085,870.41
	Interest transfer to Reserves	1,123.66	1,124.00	1,124.00	13,488.00	13,488.00	17,937.89
	Transfer from Muni	0.00	10,984.00	10,984.00	131,806.00	131,806.00	185,261.37
	Transfer to Muni	0.00	0.00	0.00	(152,250.00)	(152,250.00)	(51,762.89)
		1,238,430.44	1,249,414.78	1,249,414.78	1,230,350.78	1,230,350.78	1,237,306.78

Financial Activity Statement July 2020

City of Busselton

41

Reserves Movement Report

		2020/2021	2020/2021	2020/2021	2020/2021	2020/2021	2019/2020
		Actual	Amended Budget YTD	Original Budget YTD	Amended	Original Budget	Actual
		\$	\$	S S	Budget \$	Sudget \$	\$
403	Winderlup Aged Housing Reserve (City Controlled)	*	*		•	•	*
	Accumulated Reserves at Start of Year	212,935.38	212,935.38	212,935.38	212,935.38	212,935.38	212,501.16
	Interest transfer to Reserves	172.50	193.00	193.00	2,316.00	2,316.00	3,457.97
	Transfer from Muni	0.00	4,046.00	4,046.00	48,550.00	48,550.00	2,046.25
	Transfer to Muni	0.00	0.00	0.00	(52,000.00)	(52,000.00)	(5,070.00)
	_	213,107.88	217,174.38	217,174.38	211,801.38	211,801.38	212,935.38
410	Naturaliste Community Centre Building (NCC) Reserv	ve					
	Accumulated Reserves at Start of Year	125,076.60	125,076.60	125,076.60	125,076.60	125,076.60	63,745.73
	Interest transfer to Reserves	118.36	114.00	114.00	1,368.00	1,368.00	1,622.87
	Transfer from Muni	0.00	4,976.00	4,976.00	59,708.00	59,708.00	59,708.00
	Transfer to Muni	0.00	0.00	0.00	(142,000.00)	(142,000.00)	0.00
	-	125,194.96	130,166.60	130,166.60	44,152.60	44,152.60	125,076.60
411	Civic and Administration Building Reserve						
	Accumulated Reserves at Start of Year	429,689.17	429,689.17	429,689.17	429,689.17	429,689.17	187,928.40
	Interest transfer to Reserves	413.75	390.00	390.00	4.680.00	4,680.00	5,512.65
	Transfer from Muni	0.00	23,500.00	23,500.00	282,000.00	282,000.00	282,000.00
	Transfer to Muni	0.00	0.00	0.00	(48,983.00)	(48,983.00)	(45,751.88)
	-	430,102.92	453,579.17	453,579.17	667,386.17	667,386.17	429,689.17
412	Vasse Sports Pavilion Building Reserve Accumulated Reserves at Start of Year	541.14	541.14	541.14	541.14	541.14	0.00
	Interest transfer to Reserves	0.57	0.00	0.00	0.00	0.00	5.14
	Transfer from Muni	0.00	45.00	45.00	536.00	536.00	536.00
	-	541.71	586.14	586.14	1,077.14	1,077.14	541.14
110	Jetty Maintenance Reserve						
	Accumulated Reserves at Start of Year	5,239,342.58	5,239,342.58	5,239,342.58	5,239,342.58	5,239,342.58	4,806,278.94
	Interest transfer to Reserves	4,528.73	4,759.00	4,759.00	57,108.00	57,108.00	82,679.79
	Transfer from Muni	0.00	16,760.00	16,760.00	1,325,111.00	1,325,111.00	1,286,516.00
	Transfer to Muni	0.00	0.00	0.00	(1,255,708.00)	(1,255,708.00)	(936,132.15)
	_	5,243,871.31	5,260,861.58	5,260,861.58	5,365,853.58	5,365,853.58	5,239,342.58
150	Jetty Self Insurance Reserve						
	Accumulated Reserves at Start of Year	432,198.16	432,198.16	432,198.16	432,198.16	432,198.16	365,698.37
	Interest transfer to Reserves	373.55	393.00	393.00	4,716.00	4,716.00	6,499.79
	Transfer from Muni	0.00	5,000.00	5,000.00	60,000.00	60,000.00	60,000.00
	-	432,571.71	437,591.16	437,591.16	496,914.16	496,914.16	432,198.16
223	Road Asset Renewal Reserve						
	Accumulated Reserves at Start of Year	1,597,128.65	1,597,128.65	1,597,128.65	1,597,128.65	1,597,128.65	1,119,116.75
	Interest transfer to Reserves	209.82	1,451.00	1,451.00	17,412.00	17,412.00	39,808.24
	Transfer from Muni	0.00	291,816.00	291,816.00	3,501,790.00	3,501,790.00	3,458,128.00
	Transfer to Muni	(500,000.00)	0.00	0.00	(3,995,499.00)	(3,995,499.00)	(3,019,924.34)
	-	1,097,338.47	1,890,395.65	1,890,395.65	1,120,831.65	1,120,831.65	1,597,128.65

42

Reserves Movement Report

		2020/2021 Actual	2020/2021 Amended Budget YTD	2020/2021 Original Budget YTD	2020/2021 Amended Budget	2020/2021 Original Budget	2019/2020 Actual
		\$	\$	\$	\$	\$	\$
224	Footpath/ Cycle Ways Reserve						
	Accumulated Reserves at Start of Year	408,437.28	408,437.28	408,437.28	408,437.28	408,437.28	3,670.90
	Interest transfer to Reserves	(59.63)	371.00	371.00	4,452.00	4,452.00	8,786.80
	Transfer from Muni Transfer to Muni	0.00	101,337.00 0.00	101,337.00 0.00	1,216,038.00 (1,382,583.00)	1,216,038.00 (1,382,583.00)	1,184,602.00 (788,622.42)
	Transfer to Muni	0.00	0.00	0.00	(1,382,583.00)	(1,382,383.00)	(780,022.42)
		408,377.65	510,145.28	510,145.28	246,344.28	246,344.28	408,437.28
226	Other Infrastructure Reserve						
	Accumulated Reserves at Start of Year	264,388.99	264,388.99	264,388.99	264,388.99	264,388.99	0.00
	Interest transfer to Reserves	179.07	240.00	240.00	2,880.00	2,880.00	3,298.02
	Transfer from Muni Transfer to Muni	0.00	29,750.00 0.00	29,750.00 0.00	357,000.00 (297,041.00)	357,000.00 (297,041.00)	347,000.00 (85,909.03)
	mansier to widin	0.00	0.00	0.00	(257,041.00)	(257,041.00)	(83,909.03)
		264,568.06	294,378.99	294,378.99	327,227.99	327,227.99	264,388.99
225	Parks, Gardens and Reserves Reserve						
	Accumulated Reserves at Start of Year	833,946.23	833,946.23	833,946.23	833,946.23	833,946.23	0.00
	Interest transfer to Reserves	602.08	758.00	758.00	9,096.00	9,096.00	10,825.77
	Transfer from Muni	0.00	107,097.00	107,097.00	1,285,166.00	1,285,166.00	1,214,001.00
	Transfer to Muni	0.00	0.00	0.00	(1,983,645.00)	(1,983,645.00)	(390,880.54)
		834,548.31	941,801.23	941,801.23	144,563.23	144,563.23	833,946.23
151	Furniture and Equipment Reserve						
	Accumulated Reserves at Start of Year	257,784.19	257,784.19	257,784.19	257,784.19	257,784.19	0.00
	Interest transfer to Reserves	587.89	234.00	234.00	2,808.00	2,808.00	0.00
	Transfer from Muni Transfer to Muni	0.00	36,167.00 0.00	36,167.00 0.00	434,000.00 (434,000.00)	434,000.00 (434,000.00)	364,900.00 (107,115.81)
	Hansier to Muni	0.00	0.00	0.00	(434,000.00)	(454,000.00)	(107,115.81)
		258,372.08	294,185.19	294,185.19	260,592.19	260,592.19	257,784.19
115	Plant Replacement Reserve						
	Accumulated Reserves at Start of Year	1,098,441.92	1,098,441.92	1,098,441.92	1,098,441.92	1,098,441.92	1,205,526.70
	Interest transfer to Reserves	(365.04)	998.00	998.00	11,976.00	11,976.00	23,720.77
	Transfer from Muni	0.00	72,139.00	72,139.00	1,027,662.00	1,027,662.00	900,737.00
	Transfer to Muni	0.00	0.00	0.00	(492,240.00)	(492,240.00)	(1,031,542.55)
		1,098,076.88	1,171,578.92	1,171,578.92	1,645,839.92	1,645,839.92	1,098,441.92
137	Major Traffic Improvements Reserve						
	Accumulated Reserves at Start of Year	638,845.53	638,845.53	638,845.53	638,845.53	638,845.53	1,495,577.97
	Interest transfer to Reserves	(492.95)	580.00	580.00	6,960.00	6,960.00	25,423.53
	Transfer from Muni Transfer to Muni	0.00	90,749.00 0.00	90,749.00 0.00	1,088,988.00	1,088,988.00	1,128,705.00
	Transfer to Muni			0.00	(1,641,750.00)	(1,641,750.00)	(2,010,860.97)
		638,352.58	730,174.53	730,174.53	93,043.53	93,043.53	638,845.53
132	CBD Enhancement Reserve						
	Accumulated Reserves at Start of Year	613,762.47	613,762.47	613,762.47	613,762.47	613,762.47	171,316.34
	Interest transfer to Reserves	596.11	558.00	558.00	6,696.00	6,696.00	7,539.43
	Transfer from Muni	0.00	45,034.00	45,034.00	540,415.00	540,415.00	524,713.00
	Transfer to Muni	0.00	0.00	0.00	(590,000.00)	(590,000.00)	(89,806.30)
		614,358.58	659,354.47	659,354.47	570,873.47	570,873.47	613,762.47

43

Reserves Movement Report

		2020/2021	2020/2021	2020/2021	2020/2021	2020/2021	2019/2020
		Actual	Amended Budget	Original Budget	Amended	Original	Actual
		\$	YTD \$	YTD \$	Budget \$	Budget \$	\$
127	New Infrastructure Development Reserve	•	•	•	•	>	*
	·						
	Accumulated Reserves at Start of Year	1,506,175.05	1,506,175.05	1,506,175.05	1,506,175.05	1,506,175.05	1,803,171.42
	Interest transfer to Reserves	1,248.48	1,368.00	1,368.00	16,416.00	16,416.00	26,494.60
	Transfer from Muni	(1,000,000.00)	15,519.00	15,519.00	186,231.00 (1,400,645.00)	186,231.00	201,157.40
	Transfer to Muni	(1,000,000.00)	0.00	0.00	(1,400,645.00)	(1,400,645.00)	(524,648.37)
		507,423.53	1,523,062.05	1,523,062.05	308,177.05	308,177.05	1,506,175.05
141	Commonage Precinct Infrastructure Road Reserv	ve					
	Accumulated Reserves at Start of Year	234,906.64	234,906.64	234,906.64	234.906.64	234,906.64	231,223,87
	Interest transfer to Reserves	(340.58)	234,906.64	213.00	2,556.00	2,556.00	3,682.77
	Transfer from Muni	535.71	0.00	0.00	0.00	0.00	0.00
	Transfer to Muni	0.00	0.00	0.00	(235,000.00)	(235,000.00)	0.00
		235,101.77	235,119.64	235,119.64	2,462.64	2,462.64	234,906.64
114	City Car Parking and Access Reserve						
	Accumulated Reserves at Start of Year	1,555,124.38	1,555,124.38	1,555,124.38	1,555,124.38	1,555,124.38	1,281,336.70
	Interest transfer to Reserves	1,042.68	1,413.00	1,413.00	16,956.00	16,956.00	24,799.27
	Transfer from Muni	0.00	1,038.00	1,038.00	52,465.00	52,465.00	505,188.00
	Transfer to Muni	0.00	0.00	0.00	(1,375,579.00)	(1,375,579.00)	(256,199.59)
		1,556,167.06	1,557,575.38	1,557,575.38	248,966.38	248,966.38	1,555,124.38
154	Debt Default Reserve						
	Transfer from Muni	0.00	41,667.00	41,667.00	500,000.00	500,000.00	0.00
		0.00	41,667.00	41,667.00	500,000.00	500,000.00	0.00
107	Corporate IT Systems Reserve						
	Accumulated Reserves at Start of Year	226,750.02	226,750.02	226,750.02	226,750.02	226,750.02	80,398.99
	Interest transfer to Reserves	398.70	206.00	206.00	2,472.00	2,472.00	1,280.52
	Transfer from Muni	0.00	8,333.00	8,333.00	100,000.00	100,000.00	145,070.51
	Transfer to Muni	0.00	0.00	0.00	(207,900.00)	(207,900.00)	0.00
		227,148.72	235,289.02	235,289.02	121,322.02	121,322.02	226,750.02
133	Election, Valuation and Other Corporate Expens	es Reserve					
	Accumulated Reserves at Start of Year	560,994.18	560,994.18	560,994.18	560,994.18	560.994.18	499,905.97
	Interest transfer to Reserves	502.32	510.00	510.00	6,120.00	6,120.00	8,664.58
	Transfer from Muni	0.00	12,500.00	12,500.00	150,000.00	150,000.00	150,000.00
	Transfer to Muni	0.00	0.00	0.00	(140,900.00)	(140,900.00)	(97,576.37)
		561,496.50	574,004.18	574,004.18	576,214.18	576,214.18	560,994.18
111	Legal Expenses Reserve						
	Accumulated Reserves at Start of Year	636,940.12	636,940.12	636,940.12	636,940.12	636,940.12	577,255.71
	Interest transfer to Reserves Transfer from Muni	602.60 0.00	579.00 0.00	579.00 0.00	6,948.00 0.00	6,948.00 0.00	8,995.41 50,689.00
	Transfer from Muni	0.00	0.00	0.00	0.00	0.00	50,689.00
		637,542.72	637,519.12	637,519.12	643,888.12	643,888.12	636,940.12
152	Marketing & Area Promotion Reserve						
	Assumulated Bases on a State of Victor	400 202 02	466 202 26	466 202 02	166 202 07	466.303.65	
	Accumulated Reserves at Start of Year Interest transfer to Reserves	166,392.00 379.46	166,392.00 151.00	166,392.00 151.00	166,392.00 1,812.00	166,392.00 1,812.00	0.00
	Transfer from Muni	0.00	107,636.00	107,636.00	1,291,627.00	1,291,627.00	166,392.00
	Transfer to Muni	0.00	0.00	0.00	(1,347,817.00)	(1,347,817.00)	0.00
		166,771.46	274,179.00	274,179.00	112,014.00	112,014.00	166,392.00

44

Reserves Movement Report

Actual Annoted Budget Original Budget Annoted Original Actual			2020/2021	2020/2021	2020/2021	2020/2021	2020/2021	2019/2020
S S S S S S S S S S								
### Professional Development Reserve Accomplated Reserves at Start of Year 14,028.99 145,02				YTD	YTD	Budget	Budget	
Accumulated Reserves at Start of Year			\$	\$	\$	\$	\$	\$
Interest transfer to Reserve	135	Performing Arts and Convention Centre Reserve						
Transfer from Muni								0.00
Transfer to Muni								
Accumulated Reserves at Start of Year 3.482,110.00 3.482,110.00 3.482,110.00 3.482,110.00 3.795.00 3.795.00 5.518.4 1.100.1 1.								2,610,848.08
Accumulated Reserves at Start of Year 3,482,110.00 3,482,110.00 3,482,110.00 3,795,00 5,518.4 1,618.00			2,627,794.89	2,627,984.20	2,627,984.20	1,258,019.20	1,258,019.20	2,625,599.20
Interest transfer to Reserves	202	Long Service Leave Reserve						
Interest transfer to Reserves		Accumulated Reserves at Start of Year	3.482.110.00	3.482.110.00	3.482.110.00	3.482.110.00	3.482.110.00	3.096.583.00
Transfer to Muni 0.00 0.00 0.00 (438,250.00) (438,250.00) (352,977.4 3,485,186.34 3,506,106.00 3,506,106.00 3,331,816.00 3,331,816.00 3,482,110.0 3,331,816.00 3,482,110.0 3,331,816.00 3,482,110.0 3,331,816.00 3,482,110.0 3,331,816.00 3,482,110.0 3,331,816.00 3,482,110.0 3,331,816.00 3,482,110.0 3,331,816.00 3,482,110.0 3,482,110.0 3,331,816.00 3,482,110.0 3,331,816.00 3,482,110.0 3,482,110.0 3,331,816.00 3,482,110.0 3,								50,518.40
203 Professional Development Reserve								687,986.09
Accumulated Reserves at Start of Year 144,692.39 144,692.39 144,692.39 150,000 (81,500.00)		Transfer to Muni	0.00	0.00	0.00	(438,250.00)	(438,250.00)	(352,977.49
Accumulated Reserves at Start of Year 145,028.93 145,028.93 145,028.93 145,028.93 122,771.8 Interest transfer to Reserves 64.69 132.00 132.00 1.584.00 1.584.00 2.418.3 Transfer from Muni 0.00 5,833.00 5,833.00 93,500.00 93,500.00 70,000.00 10,000 0.00 0.00 0.00 0.00 (88,500.00) (88,500.00) (80		•	3,485,186.34	3,506,106.00	3,506,106.00	3,331,816.00	3,331,816.00	3,482,110.00
Interest transfer to Reserves 64.69	203	Professional Development Reserve						
Transfer from Muni 0.00 5,833.00 5,833.00 93,500.00 93,500.00 70,000.00 Transfer to Muni 0.00 0.00 0.00 0.00 (88,500.00) (88,500.00) (50,161.00 145,093.62 150,993.93 150,993.93 151,612.93 151,612.93 145,028.5 204 Sick Pay Incentive Reserve Accumulated Reserves at Start of Year 144,632.39 144,632.39 144,632.39 144,632.39 144,632.39 157.00 1,572.00 1,572.00 0.00 Transfer from Muni 0.00 0.00 0.00 0.00 0.00 0.00 0.00 0.								122,771.88
Transfer to Muni 0.00 0.00 0.00 (88,500.00) (88,500.00) (85,161.00 145,093.62 150,993.93 150,993.93 151,612.93 151,612.93 145,028.5 145,093.62 150,993.93 150,993.93 151,612.93 151,612.93 145,028.5 145,093.93 151,612.93 151,612.93 145,028.5 145,093.93 151,612.93 151,612.93 145,028.5 145,093.93 151,612.93 151,612.93 145,028.5 144,632.39 144,632.39 144,632.39 144,632.39 150,403.5 164,632.39 161,572.00 1,572.00 1,572.00 1,572.00 1,572.00 1,572.00 0.00 0.00 0.00 0.00 0.00 0.00 0.00								2,418.13
204 Sick Pay Incentive Reserve Accumulated Reserves at Start of Year 144,632.39 144,632.39 144,632.39 144,632.39 144,632.39 144,632.39 157.00 1,572.00 1,572.00 2,374.8 17.00 1.00 0.00 0.00 0.00 0.00 0.00 0.0								
Accumulated Reserves at Start of Year 144,632.39 144,632.39 144,632.39 144,632.39 150,403.5 Interest transfer to Reserves 99.88 131.00 131.00 1,572.00 1,572.00 2,374.5 Transfer from Muni 0.00 0.00 0.00 0.00 0.00 (73,550.00) (73,550.00) (8,473.11 144,732.27 144,763.39 144,763.39 72,654.39 72,654.39 72,654.39 144,632.39 144,632.39 144,763.39 72,654.39 72,654.39 72,654.39 144,632.30 144,732.27 144,763.39 144,763.39 72,654.39 72,654.39 72,654.39 144,632.30 144,732.27 144,763.39 144,763.39 72,654.39 72,654.39 72,654.39 144,632.30 144,732.27 144,763.39 144,763.39 72,654.39 72,654.39 72,654.39 144,632.30 144,732.27 144,763.39 144,763.39 72,654.39 72,654.39 72,654.39 144,632.30 144,732.30 144,763.39 72,654.39 72,654.39 72,654.39 72,654.39 72,654.39 72,654.39 72,654.39 72,654.39 144,632.30 144,732.27 144,763.39 144,763.39 72,654.39 72,654.39 72,654.39 72,654.39 144,632.30 144,732.27 144,763.39 144,763.39 72,654.		Transfer to Muni						
Accumulated Reserves at Start of Year 144,632.39 144,632.39 144,632.39 144,632.39 144,632.39 150,403.5 166,413.55 166,413			145,093.62	150,993.93	150,993.93	151,612.93	151,612.93	145,028.93
Interest transfer to Reserves 99.88 131.00 131.00 1,572.00 1,572.00 2,374.2 Transfer from Muni 0.00 0.00 0.00 0.00 0.00 0.00 327.1 Transfer to Muni 0.00 0.00 0.00 0.00 (73,550.00) (73,550.00) (8,473.11 144,763.39 72,654.39 72,	204	Sick Pay Incentive Reserve						
Transfer from Muni 0.00 0.00 0.00 0.00 0.00 0.00 327.7 Transfer to Muni 0.00 0.00 0.00 0.00 (73,550.00) (73,550.00) (8,473.11 144,732.27 144,763.39 144,763.39 72,654.39 72,654.39 144,632.3 124 Workers Compensation, Extended St. & Al. Contingency Reserve Accumulated Reserves at Start of Year 309,751.42 3								150,403.55
Transfer to Muni 0.00 0.00 0.00 (73,550.00) (73,550.00) (8,473.11 144,732.27 144,763.39 144,763.39 72,654.39 72,654.39 144,632.3 124 Workers Compensation, Extended SL & AL Contingency Reserve Accumulated Reserves at Start of Year 309,751.42 310,000.752.42 310,003.42 310,0								
Accumulated Reserves at Start of Year 309,751.42 310,008.73 310,008.73 310,008.73 310,008.74 310,00								(8,473.18
Accumulated Reserves at Start of Year 1,120,869.85 1,120,			144,732.27	144,763.39	144,763.39	72,654.39	72,654.39	144,632.39
Interest transfer to Reserves 257.31 281.00 281.00 3,372.00 3,372.00 4,650.4	124	Workers Compensation, Extended SL & AL Conting	ency Reserve					
Interest transfer to Reserves 257.31 281.00 281.00 3,372.00 3,372.00 4,650.4		Accumulated Reserves at Start of Year	309 751 42	309 751 42	309 751 47	309 751 42	309 751 42	305 100 99
310,008.73 310,008.73 310,032.42 165,516.42 165,516.42 309,751.4 302 Community Facilities - City District Accumulated Reserves at Start of Year 1,120,869.85 1,120,869.85 1,120,869.85 1,120,869.85 1,120,869.85 2,552,707.8 Interest transfer to Reserves (3,294.20) 1,018.00 1,018.00 12,216.00 12,216.00 39,319.3 Transfer from Muni 18,196.96 32,254.00 32,254.00 387,050.00 317,050.00 216,051.3 Transfer to Muni 0.00 0.00 0.00 (1,031,448.00) (1,031,448.00) (1,687,208.5) 1,135,772.61 1,154,141.85 1,154,141.85 488,687.85 488,687.85 1,120,869.85 Accumulated Reserves at Start of Year 166,413.55 166,413.55 166,413.55 166,413.55 166,413.55 166,413.55 166,413.55 166,413.55 17,100.00 1,100.00 1,100.00 0,100.00 1,100.00 0,100.00 1,100.00 0,100.00 1,100.00 0,100.00 1,100.00 0,100.00 1,100.00 0,100.00 1,100.00 0,100.00 1,100.00 0,100.00 1,100.00 0,100.00 1,100.00 0,100.00 1,10								4,650.47
302 Community Facilities - City District Accumulated Reserves at Start of Year 1,120,869.85 1,120,869.85 1,120,869.85 1,120,869.85 1,120,869.85 2,552,707.6 Interest transfer to Reserves (3,294.20) 1,018.00 1,018.00 12,216.00 12,216.00 39,319.3 Transfer from Muni 18,196.96 32,254.00 32,254.00 387,050.00 387,050.00 216,051.3 Transfer to Muni 0.00 0.00 (1,031,448.00) (1,031,448.00) (1,031,448.00) (1,687,208.5-1,120,869.85 1,120,8		Transfer to Muni	0.00	0.00	0.00	(147,607.00)	(147,607.00)	0.00
Accumulated Reserves at Start of Year 1,120,869.85 1,120,			310,008.73	310,032.42	310,032.42	165,516.42	165,516.42	309,751.4
Interest transfer to Reserves (3,294.20) 1,018.00 1,018.00 12,216.00 12,216.00 39,319. Transfer from Muni 18,196.96 32,254.00 32,254.00 387,050.00 387,050.00 216,051.3 Transfer to Muni 0.00 0.00 (1,031,448.00) (1,031,448.00) (1,687,208.5- 1,135,772.61 1,154,141.85 1,154,141.85 488,687.85 488,687.85 1,120,869.8 304 Community Facilities - Broadwater Accumulated Reserves at Start of Year 166,413.55 166	302	Community Facilities - City District						
Interest transfer to Reserves (3,294.20) 1,018.00 1,018.00 12,216.00 12,216.00 39,319. Transfer from Muni 18,196.96 32,254.00 32,254.00 387,050.00 387,050.00 216,051.3 Transfer to Muni 0.00 0.00 (1,031,448.00) (1,031,448.00) (1,687,208.5- 1,135,772.61 1,154,141.85 1,154,141.85 488,687.85 488,687.85 1,120,869.8 304 Community Facilities - Broadwater Accumulated Reserves at Start of Year 166,413.55 166		Accumulated Reserves at Start of Year	1,120,869.85	1,120,869.85	1,120,869.85	1,120,869.85	1,120,869.85	2,552,707.62
Transfer to Muni 0.00 0.00 0.00 (1,031,448.00) (1,031,448.00) (1,687,208.5 (1,687,208.5 (1,154,141.8		Interest transfer to Reserves	(3,294.20)	1,018.00	1,018.00	12,216.00	12,216.00	39,319.39
1,135,772.61 1,154,141.85 1,154,141.85 488,687.85 488,687.85 1,120,869.8 304 Community Facilities - Broadwater Accumulated Reserves at Start of Year 166,413.55 166								216,051.38
304 Community Facilities - Broadwater Accumulated Reserves at Start of Year 166,413.55 166,413.55 166,413.55 166,413.55 166,413.55 158,523.0 Interest transfer to Reserves (240,76) 151.00 151.00 1,812.00 1,812.00 2,585.7 Transfer from Muni 379.52 833.00 833.00 10,000.00 10,000.00 5,304.7		Transfer to Muni	0.00	0.00	0.00	(1,031,448.00)	(1,031,448.00)	(1,687,208.54
Accumulated Reserves at Start of Year 166,413.55 166,413.55 166,413.55 166,413.55 166,413.55 158,523.0 Interest transfer to Reserves (240.76) 151.00 151.00 1,812.00 1,812.00 2,585.7 Transfer from Muni 379.52 833.00 833.00 10,000.00 10,000.00 5,304.7			1,135,772.61	1,154,141.85	1,154,141.85	488,687.85	488,687.85	1,120,869.85
Interest transfer to Reserves (240.76) 151.00 151.00 1,812.00 1,812.00 2,585.7 Transfer from Muni 379.52 833.00 833.00 10,000.00 10,000.00 5,304.7	304	Community Facilities - Broadwater						
Transfer from Muni 379.52 833.00 833.00 10,000.00 10,000.00 5,304.7								158,523.0
								2,585.73
166,552.31 167,397.55 167,397.55 178,225.55 178,225.55 166,413.5		Transfer from Muni				10,000.00		
			166,552.31	167,397.55	167,397.55	178,225.55	178,225.55	166,413.55

45

Reserves Movement Report

		2020/2021	2020/2021	2020/2021	2020/2021	2020/2021	2019/2020
		2020/2021 Actual	Amended Budget	Original Budget	Amended	Original	2019/2020 Actual
		Actual	YTD	YTD	Budget	Budget	Actual
		\$	\$	\$	\$	\$	\$
303	Community Facilities - Busselton						
	Accumulated Reserves at Start of Year Interest transfer to Reserves	9,177.47 (11.03)	9,177.47 8.00	9,177.47 8.00	9,177.47 96.00	9,177.47 96.00	44,011.77 526.95
	Transfer from Muni	888.84	1,875.00	1,875.00	22,500.00	22,500.00	8,638.75
	Transfer to Muni	0.00	0.00	0.00	0.00	0.00	(44,000.00)
		0.00	0.00	0.00	0.00	0.00	(***,000.00)
		10,055.28	11,060.47	11,060.47	31,773.47	31,773.47	9,177.47
305	Community Facilities - Dunsborough						
	Accumulated Reserves at Start of Year	255,152.46	255,152.46	255,152.46	255,152.46	255,152.46	188,062.67
	Interest transfer to Reserves	(311.90)	232.00	232.00	2,784.00	2,784.00	3,283.35
	Transfer from Muni	581.89	2,292.00	2,292.00	27,500.00	27,500.00	63,806.44
		301.03	2,252.00	2,232.00	27,500.00	27,550.00	03,000.77
		255,422.45	257,676.46	257,676.46	285,436.46	285,436.46	255,152.46
311	Community Facilities - Dunsborough Lakes Estate						
	Accumulated Reserves at Start of Year	937,470.05	937,470.05	937,470.05	937,470.05	937,470.05	922,772.84
	Interest transfer to Reserves	(1,359.20)	852.00	852.00	10,224.00	10,224.00	14,697.21
	Transfer from Muni	2,137.95	0.00	0.00	0.00	0.00	0.00
	Transfer to Muni	0.00	0.00	0.00	(938,000.00)	(938,000.00)	0.00
		938,248.80	938,322.05	938,322.05	9,694.05	9,694.05	937,470.05
306	Community Facilities - Geographe						
	,						
	Accumulated Reserves at Start of Year	101,978.74	101,978.74	101,978.74	101,978.74	101,978.74	99,175.93
	Interest transfer to Reserves	(147.60)	93.00	93.00	1,116.00	1,116.00	1,594.87
	Transfer from Muni	232.57	625.00	625.00	7,500.00	7,500.00	1,207.94
		102,063.71	102,696.74	102,696.74	110,594.74	110,594.74	101,978.74
310	Community Facilities - Port Geographe						
	Accumulated Reserves at Start of Year	348,980.41	348,980.41	348,980.41	348,980.41	348,980.41	343,509.27
	Interest transfer to Reserves Transfer from Muni	(505.97) 795.88	317.00 0.00	317.00 0.00	3,804.00 0.00	3,804.00 0.00	5,471.14 0.00
	transfer from Muni	793.00	0.00	0.00	0.00	0.00	0.00
		349,270.32	349,297.41	349,297.41	352,784.41	352,784.41	348,980.41
309	Community Facilities - Vasse						
	Assumulated Bases as at State of Maria	400 004 7-	400 004 7-	400 004 75	400.004.75	400 004 75	E4E E8E C-
	Accumulated Reserves at Start of Year Interest transfer to Reserves	489,904.76	489,904.76 445.00	489,904.76 445.00	489,904.76 5,340.00	489,904.76 5,340.00	615,585.54 9,471.24
	Transfer from Muni	(821.04) 1,117.25	0.00	0.00	5,340.00	0.00	9,471.24
	Transfer to Muni	0.00	0.00	0.00	(284,270.00)	(284,270.00)	(135,152.02)
		490,200.97	490,349.76	490,349.76	210,974.76	210,974.76	489,904.76
308	Community Facilities - Airport North						
	Accumulated Reserves at Start of Year	3,017,487.28	3,017,487.28	3,017,487.28	3,017,487.28	3,017,487.28	2,970,179.38
	Interest transfer to Reserves	(4,374.94)	2,741.00	2,741.00	32,892.00	32,892.00	47,307.90
	Transfer from Muni	6,881.55	8,333.00	8,333.00	100,000.00	100,000.00	0.00
	Transfer to Muni	0.00	0.00	0.00	(150,000.00)	(150,000.00)	0.00
		3,019,993.89	3,028,561.28	3,028,561.28	3,000,379.28	3,000,379.28	3,017,487.28

46

Reserves Movement Report

		2020/2021	2020/2021	2020/2021	2020/2021	2020/2021	2019/2020
		Actual	Amended Budget	Original Budget	Amended	Original	Actual
		PACCOLINI .	YTD	YTD	Budget	Budget	Actual
		\$	\$	\$	\$	\$	\$
130	Locke Estate Reserve						
	Accumulated Reserves at Start of Year	6,269.61	6,269.61	6,269.61	6,269.61	6,269.61	1,012.99
	Interest transfer to Reserves	(65.07)	6.00	6.00	72.00	72.00	420.15
	Transfer from Muni	0.00	5,000.00	5,000.00	60,000.00	60,000.00	60,000.00
	Transfer to Muni	0.00	0.00	0.00	0.00	0.00	(55,163.53)
		6,204.54	11,275.61	11,275.61	66,341.61	66,341.61	6,269.61
122	Port Geographe Development Reserve (Counc	il)					
	Accumulated Reserves at Start of Year	224,952.38	224,952.38	224,952.38	224,952.38	224,952.38	682,470.41
	Interest transfer to Reserves	(25.63)	204.00	204.00	2,448.00	2,448.00	8,839.73
	Transfer from Muni	0.00	4,331.00	4,331.00	51,975.00	51,975.00	51,975.00
	Transfer to Muni	0.00	0.00	0.00	(219,167.00)	(219,167.00)	(518,332.76)
		224,926.75	229,487.38	229,487.38	60,208.38	60,208.38	224,952.38
123	Port Geographe Waterways Managment (SAR) Reserve					
	Accumulated Reserves at Start of Year	3,275,191.63	3,275,191.63	3,275,191.63	3,275,191.63	3,275,191.63	3,349,716.94
	Interest transfer to Reserves	2,274.10	2,975.00	2,975.00	35,700.00	35,700.00	54,429.05
	Transfer from Muni	0.00	18,351.00	18,351.00	220,210.00	220,210.00	218,328.64
	Transfer to Muni	0.00	0.00	0.00	(375,000.00)	(375,000.00)	(347,283.00)
		3,277,465.73	3,296,517.63	3,296,517.63	3,156,101.63	3,156,101.63	3,275,191.63
126	Provence Landscape Maintenance (SAR) Reser	ve					
	Accumulated Reserves at Start of Year	1,308,476.49	1,308,476.49	1,308,476.49	1,308,476.49	1,308,476.49	1,194,759.54
	Interest transfer to Reserves	1,102.20	1,189.00	1,189.00	14,268.00	14,268.00	20,031.01
	Transfer from Muni Transfer to Muni	0.00	15,152.00 0.00	15,152.00 0.00	181,819.00	181,819.00	179,838.99
	Transfer to Muni	0.00	0.00	0.00	(252,948.00)	(252,948.00)	(86,153.05)
		1,309,578.69	1,324,817.49	1,324,817.49	1,251,615.49	1,251,615.49	1,308,476.49
128	Vasse Newtown Landscape Maintenance (SAR) Reserve					
	Accumulated Reserves at Start of Year	636,364.43	636,364.43	636,364.43	636,364.43	636,364.43	575,151.53
	Interest transfer to Reserves	531.12	578.00	578.00	6,936.00	6,936.00	9,845.01
	Transfer from Muni	0.00	15,132.00	15,132.00	181,583.00	181,583.00	181,289.97
	Transfer to Muni	0.00	0.00	0.00	(190,539.00)	(190,539.00)	(129,922.08)
		636,895.55	652,074.43	652,074.43	634,344.43	634,344.43	636,364.43
138	Commonage Precinct Bushfire Facilities Resen	ve					
	Accumulated Reserves at Start of Year	58,172.53	58,172.53	58,172.53	58,172.53	58,172.53	57,260.53
	Interest transfer to Reserves	(84.34)	53.00	53.00	636.00	636.00	912.00
	Transfer from Muni	132.67	0.00	0.00	0.00	0.00	0.00
		58,220.86	58,225.53	58,225.53	58,808.53	58,808.53	58,172.53
139	Commonage Community Facilities Dunsborou	gh Lakes South Res					
	Accumulated Reserves at Start of Year	73,779.08	73,779.08	73,779.08	73,779.08	73,779.08	72,622.42
	Interest transfer to Reserves	(106.97)	67.00	67.00	804.00	804.00	1,156.66
	Transfer from Muni	168.26	0.00	0.00	0.00	0.00	0.00
		73,840.37	73,846.08	73,846.08	74,583.08	74,583.08	73,779.08
			-,	-,	,		

47

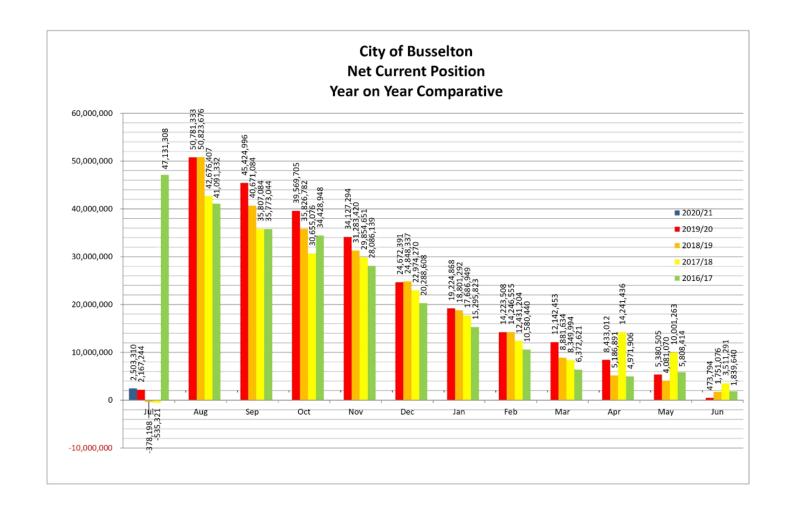
Reserves Movement Report

		2020/2021	2020/2021	2020/2021	2020/2021	2020/2021	2019/2020
		Actual	Amended Budget	Original Budget	Amended	Original	Actual
		\$	YTD \$	YTD \$	Budget \$	Budget \$	\$
140	Commonage Community Facilities South Biddle		•	•	*	,	•
	Accumulated Reserves at Start of Year Interest transfer to Reserves	899,694.77	899,694.77 817.00	899,694.77 817.00	899,694.77	899,694.77 9,804.00	886,172.58 13,522.19
	Transfer from Muni	(1,304.43) 2,051.80	0.00	0.00	9,804.00 0.00	9,804.00	0.00
		900,442.14	900,511.77	900,511.77	909,498.77	909,498.77	899,694.77
321	Busselton Area Drainage and Waterways Impro	ovement Reserve					
	Accumulated Reserves at Start of Year	475,582.52	475,582.52	475,582.52	475,582.52	475,582.52	546,471.37
	Interest transfer to Reserves	(754.01)	432.00	432.00	5,184.00	5,184.00	8,450.99
	Transfer from Muni	1,084.59	0.00	0.00	0.00	0.00	0.00
	Transfer to Muni	0.00	0.00	0.00	(188,000.00)	(188,000.00)	(79,339.84)
		475,913.10	476,014.52	476,014.52	292,766.52	292,766.52	475,582.52
102	Coastal and Climate Adaptation Reserve						
	Accumulated Reserves at Start of Year	2,157,591.81	2,157,591.81	2,157,591.81	2,157,591.81	2,157,591.81	2,845,578.60
	Interest transfer to Reserves	927.71	1,960.00	1,960.00	23,520.00	23,520.00	46,381.06
	Transfer from Muni	0.00	39,504.00	39,504.00	474,044.00	474,044.00	529,207.53
	Transfer to Muni	0.00	0.00	0.00	(2,130,000.00)	(2,130,000.00)	(1,263,575.38)
		2,158,519.52	2,199,055.81	2,199,055.81	525,155.81	525,155.81	2,157,591.81
144	Emergency Disaster Recovery Reserve						
	Accumulated Reserves at Start of Year	94,137.10	94,137.10	94,137.10	94,137.10	94,137.10	72,781.94
	Interest transfer to Reserves	83.04	86.00	86.00	1,032.00	1,032.00	1,355.16
	Transfer from Muni	0.00	1,667.00	1,667.00	20,000.00	20,000.00	20,000.00
		94,220.14	95,890.10	95,890.10	115,169.10	115,169.10	94,137.10
145	Energy Sustainability Reserve						
	Accumulated Reserves at Start of Year	137,955.03	137,955.03	137,955.03	137,955.03	137,955.03	181,852.87
	Interest transfer to Reserves	181.33	125.00	125.00	1,500.00	1,500.00	2,798.84
	Transfer from Muni	0.00	8,563.00	8,563.00	102,750.00	102,750.00	130,000.00
	Transfer to Muni	0.00	0.00	0.00	(103,000.00)	(103,000.00)	(176,696.68)
		138,136.36	146,643.03	146,643.03	139,205.03	139,205.03	137,955.03
146	Cemetery Reserve						
	Accumulated Reserves at Start of Year	35,871.90	35,871.90	35.871.90	35,871.90	35,871.90	157,626,57
	Interest transfer to Reserves	(51.65)	33.00	33.00	396.00	396.00	2,730.72
	Transfer from Muni	0.00	12,164.00	12,164.00	145,950.00	145,950.00	104,314.16
	Transfer to Muni	0.00	0.00	0.00	(120,000.00)	(120,000.00)	(228,799.55)
		35,820.25	48,068.90	48,068.90	62,217.90	62,217.90	35,871.90
341	Public Art Reserve						
	Accumulated Reserves at Start of Year	87,051.39	87,051.39	87,051.39	87,051.39	87,051.39	86,198.07
	Interest transfer to Reserves	(126.21)	79.00	79.00	948.00	948.00	853.32
	Transfer from Muni	198.52	0.00	0.00	0.00	0.00	0.00
	Transfer to Muni	0.00	0.00	0.00	(49,060.00)	(49,060.00)	0.00
		87,123.70	87,130.39	87,130.39	38,939.39	38,939.39	87,051.39
		,	,				,

48

Reserves Movement Report

		2020/2021	2020/2021	2020/2021	2020/2021	2020/2021	2019/2020
		Actual	Amended Budget	Original Budget	Amended	Original	Actual
			YTD	YTD	Budget	Budget	
		\$	\$	\$	\$	\$	\$
121	Waste Management Facility and Plant Reserve						
	Accumulated Reserves at Start of Year	7,629,358.39	7,629,358.39	7,629,358.39	7,629,358.39	7,629,358.39	7,867,210.16
	Interest transfer to Reserves	4,653.47	6,930.00	6,930.00	83,161.00	83,161.00	124,135.01
	Transfer from Muni	0.00	85,094.00	85,094.00	1,056,131.00	1,056,131.00	881,561.42
	Transfer to Muni	(2,500,000.00)	0.00	0.00	(2,540,500.00)	(2,540,500.00)	(1,243,548.20)
	Harister Co Harri	(2,500,000.00)	0.00	0.00	(2,540,500.00)	(2,540,500.00)	(1,243,546.20)
		5,134,011.86	7,721,382.39	7,721,382.39	6,228,150.39	6,228,150.39	7,629,358.39
120	Strategic Projects Reserve						
	Accumulated Reserves at Start of Year	295,560,51	295.560.51	295.560.51	295,560,51	295.560.51	257.162.94
	Interest transfer to Reserves	264.71	1,532.00	1,532.00	18,386.00	18,386.00	4,340.77
	Transfer from Muni	0.00	4,475.00	4,475.00	53,700.00	53,700.00	47,852.48
	Transfer to Muni	0.00	0.00	0.00	(96,000.00)	(96,000.00)	(13,795.68)
	Halister to Mulli	0.00	0.00	0.00	(50,000.00)	(30,000.00)	(13,793.00)
		295,825.22	301,567.51	301,567.51	271,646.51	271,646.51	295,560.51
129	Prepaid Grants and Deferred Works & Services Re	eserve					
	Accumulated Reserves at Start of Year	1,391,422.00	1,391,422.00	1,391,422.00	1,391,422.00	1,391,422.00	1,232,906.00
	Transfer from Muni	0.00	0.00	0.00	0.00	0.00	1,391,422.00
	Transfer to Muni	(1,234,878.00)	(1,234,878.00)	(1,234,878.00)	(1,391,422.00)	(1,391,422.00)	(1,232,906.00)
	Transfer to Muni	(1,234,878.00)	(1,234,878.00)	(1,234,878.00)	(1,391,422.00)	(1,391,422.00)	(1,232,906.00)
		156,544.00	156,544.00	156,544.00	0.00	0.00	1,391,422.00
153	Busselton Foreshore Reserve						
	Accumulated Reserves at Start of Year	100.00	100.00	100.00	100.00	100.00	0.00
	Interest transfer to Reserves	0.23	0.00	0.00	0.00	0.00	0.00
	Transfer from Muni	0.00	0.00	0.00	10.00	10.00	100.00
	Hallster Holli Mulli	0.00	0.00	0.00	10.00	10.00	100.00
		100.23	100.00	100.00	110.00	110.00	100.00
155	LED Street Light Replacement Program Reserve						
	Transfer from Muni	0.00	4,166.00	4,166.00	50,000.00	50,000.00	0.00
	Transfer to Muni	0.00	0.00	0.00	(50,000.00)	(50,000.00)	0.00
		0.00	4,166.00	4,166.00	0.00	0.00	0.00
	Total Cash Back Reserves	54,719,789.63	60,176,322.76	60,176,322.76	45,818,421.76	45,818,421.76	59,897,884.76
	Summary Reserves						
	Accumulated Reserves at Start of Year	59,897,884.76	59,897,884.76	59,897,884.76	59,897,884.76	59,897,884.76	55,590,217.66
	Interest transfer to Reserves	21,398.91	54,408.00	54,408.00	652,900.00	652,900.00	965,722.02
	Transfer from Muni	35,383.96	1,460,484.71	1,460,484.71	19,372,933.71	19,372,933.71	22,230,759.20
	Transfer to Muni	(5,234,878.00)	(1,236,454.71)	(1,236,454.71)	(34,105,296.71)	(34,105,296.71)	(18,888,814.12)
	Closing Balance	54,719,789.63	60,176,322.76	60,176,322.76	45,818,421.76	45,818,421.76	59,897,884.76



49

12.3 <u>Finance Committee - 9/9/2020 - BUDGET AMENDMENT REQUEST / REVIEW - ENGINEERING</u> AND WORKS SERVICES - SEPTEMBER 2020

STRATEGIC GOAL 6. LEADERSHIP Visionary, collaborative, accountable

STRATEGIC OBJECTIVE 6.1 Governance systems, process and practices are responsible,

ethical and transparent.

SUBJECT INDEX Budget Planning and Reporting

BUSINESS UNIT Financial Services

REPORTING OFFICER Engineering Management Accountant - Stephen Wesley

Manager Financial Services - Paul Sheridan

AUTHORISING OFFICER Director, Engineering and Works Services - Oliver Darby

NATURE OF DECISION Executive: substantial direction setting, including adopting strategies,

plans and policies (excluding local planning policies), tenders, setting and amending budgets, funding, donations and sponsorships,

reviewing committee recommendations

VOTING REQUIREMENT Absolute Majority

ATTACHMENTS Attachment A EWS - Budget Amendments Table - September 2020 U



This item was considered by the Finance Committee at its meeting on 9/9/2020, the recommendations from which have been included in this report.

COMMITTEE RECOMMENDATION AND OFFICER RECOMMENDATION

That the Council endorse the requested budget amendments outlined in this report recognising the additional income received in grant funding and draw down on reserves (\$663,500) for the following projects:

- 1. State Blackspot Project Kaloorup Road Stage 1
- 2. Road Cyclist Safety Innovation
- 3. Peel & Queen Street Roundabout & Service Relocations
- 4. Geographe Bay Road Quindalup
- 5. Wonnerup South Road Reconstruct and Widening (narrow seal)

The budget amendment, as outlined within attachment A and in accordance with section 6.8(1) of the *Local Government Act 1995*, results in a \$0 net impact on the 2020/21 annual budget.

EXECUTIVE SUMMARY

This report seeks Council approval of budget amendments as detailed in this report. Adoption of the officer recommendation will result in a zero impact to the City's budgeted net current position.

BACKGROUND

In accordance with section 6.8(1) of the *Local Government Act 1995*, a local government is not to incur expenditure from its municipal fund for an additional purpose except where the expenditure:

- is incurred in a financial year before the adoption of the annual budget by the local government;
- is authorised in advance by Council resolution absolute majority required;
- is authorised in advance by the Mayor in an emergency.

Approval is therefore sought for the budget adjustments detailed in the attachment for the reasons specified.

OFFICER COMMENT

Council adopted its 2020/2021 municipal budget on Monday 27th July 2020 with a balanced budget position. Since then officers have identified budgets that require adjustment. It is good management practice to revise the adopted budget when it is known that circumstances have changed. In keeping with this practice budgets are reviewed on a monthly basis.

Amendments to the budget are categorised into the three key types as listed below;

- i. Adjustments impacting the budget balance or net position of the City; relatively uncommon type.
- ii. Adjustments with no impact on the budget balance; most common amendment type.
- iii. Adjustments to transfer budget between capital and operating undertakings; relatively uncommon type.

Officers have reviewed the adopted budget for the month of August 2020 and subsequently recommend alterations to the budget as tabled below.

i. Adjustments impacting the budget balance.

This section identifies items which either increase or decrease the 2020/2021 budgeted operating position. There are no budget adjustment items requiring Councils approval of this type.

ii. Adjustments with no impact on the budget balance.

There are five budget amendment items of this type detailed below. They are included in the corresponding budget table as an attachment to this report. The net effect on the budget position is zero. These items, if approved will however result in an additional \$663,500 in reserve transfers and an additional drawn down of \$448,000 from the City's Roads to Recovery Program.

These adjustments are where new expenses are matched with new grants or contributions or where reserve offsets are transferred between projects. In some instances it is where requests are made to draw down additional budget from specific reserves for various reasons, or where expenses are reallocated within business units or between projects to meet revised needs.

1. State Blackspot Project – Kaloorup Road Stage 1

Cost Code NEW

On the 24th July 2020 the Regional Road Group members were advised that the Shire of Harvey was postponing their State Blackspot project, forfeiting the grant valued at \$267,000.

The Shire of Bridgetown Greenbushes being next on the Blackspot list of prioritised and assessed projects did not elect to take up the offer for the extra funding.

State Blackspot grants are provided on a $2/3^{rd}$ 1/3rd basis; thus the grantee must co-contribute $1/3^{rd}$ of the funding from their own-source; the amount in this case totals \$133,500.

The City of Busselton being next in-line, has an application to widen a section of Kaloorup road via the construction of sealed shoulders. The City communicated its intention to accept the funding.

This project will however need to be staged over two financial years as the total estimated cost stands at \$1.248m. By accepting this grant a portion of the road (western end) representing approximately 32% of the project scope can brought forward and delivered this financial year. The project will be valued at \$400,500 comprising \$267,000 from Main Roads Blackspot funding pool and \$133,500 from the City of Busselton. The City's Road Asset renewal reserve through appropriate financial management has sufficient funding available to co fund this unexpected project.

By accepting this grant the City will automatically quality for the remaining State Blackspot monies in the following year; subsequently prioritised above the Shire of Harvey and the Shire of Bridgetown Greenbushes.

Based on the above, approval is sought by Council to add this to the 2020/21 budget and to draw down its co-contribution valued at \$133,500 from the Road Asset Renewal Reserve.

2. Road Cyclist Safety Innovation

Cost Code NEW

The City has been successful in securing \$193,954 in grant funding from the Australia Government Office of Road Safety via the Road Safety Innovation Fund. These monies will be paid over a period of three financial years in instalments as shown below.

Year 1 - 2020/21 = \$97,985 Year 2 - 2021/22 = \$47,985 Year 3 - 2022/23 = \$47,984 **TOTAL** \$193,954

The Road Safety Innovation Fund is providing \$12 million over four years from 2019–20 to support road safety research and the development of new road safety technologies. The fund targets innovative projects addressing priority areas which include improving road safety in regional and remote areas, reducing driver distraction and drug driving, improving safety for vulnerable road users and supporting road safety research and initiatives specific to the Australian context. Innovation will take the form of road safety management initiatives, new technologies or products and delivery techniques or research that better informs policy development. These initiatives will support the Safe System approach into making road safety 'business as usual' for all road users.

The grant has been awarded to the City to install and research a system for activating driver awareness in lieu of road cyclists sharing the road. It will also evaluate and measure if it increases cyclist's confidence in feeling safe while sharing the road with vehicles. A pilot trial to be established this financial year will compare the effectiveness of two types of signage systems; one being of the traditional static type "cyclist ahead" signage system while the other being of a more innovative electronic based automated "cyclist ahead" signage system. The project will obtain data from cyclists and road users about their experiences. In selecting the locations of these signs, data will be obtained from cyclists on routes that don't currently feature any type of cyclist safety infrastructure.

As part of the grant agreement the City will be required to co-contribute to the initiative.

For the first year of the grant the co-contribution by the City will be in the form of in-kind City Staff labour; an estimated \$15,000 for the purchase and installation of both types of signs, inclusive of traffic management costs and \$5,000 for an education and awareness program.

Based on the above, Council approval is sought to draw \$20,000 from the Other Infrastructure Reserve being the City's contribution towards the project for the first year. If the system is found to be beneficial it will be installed in four more locations across the City over the following two financial years.

3. Peel & Queen Street Roundabout & Service Relocations

Cost Code S0070

The City received a Regional Road Group Grant in 2019/20 to a value of \$500,000 with a City co-contribution of \$250,000 towards these same works. The total budget value therefore being \$750,000.

In the 2019/20 financial year the City was able to claim 40% of this grant representing \$200,000 in advance of works being carried out. These funds have subsequently been restricted by the City.

At June 30 due to an administrative error, this budget was not correctly re listed. The City also received a further 2020/21 allocation from Main Roads for \$300,000 with a City co-contribution of \$150,000 towards these same works.

In summary, the existing budget of \$450,000 for the Peel & Queen Street Roundabout / Service Relocation project (Cost Code S0070) is currently understated by \$750,000. This budget should be \$1,200,000 comprising \$800,000 in Main Roads Regional Road Group Grant and \$400,000 is City funding.

Based on the above, approval is sought from Council to bring the previous year's 2019/20 budget back onto to 2020/21 budget.

In order to achieve this \$250,000 needs to be drawn down from the City's Road Asset Renewal Reserve that ordinarily would have already been drawn down had the budget carry over been made.

Further to the above there will needs to be a corresponding increase to the expenditure budget of \$750,000 and an increase to the Grant Revenue Budget of \$300,000.

4. Geographe Bay Road, Quindalup

Cost Code W0121

A \$730,000 budget has been adopted by Council to reconstruct a 1.6km section of Geographe Bay Road in Quindalup that consists of road seals that are between 40-45 years of age. The original estimate was based on a preliminary evaluation and site walk through and considered part complete road reconstruction and part road re seals.

Upon further and more detailed investigation the scope of works has been increased requiring a full reconstruction for the project length, with the project now estimated to cost in the order of \$990,000; an increase of \$260,000. Some parts of the road were originally earmarked for a more basic asphalt overlay but due in part to infill sewer works that have occurred in the area recently and the overall condition of the road generally it makes far better sense to reconstruct a larger section of this road than was previously determined. It has been calculated that instead of a 50/50 asphalt overlay and reconstruction this has been revised to a 15/85 asphalt overlay to reconstruction. These works will also involve improvements to drainage and there will be an increased number of property reinstatements. Ultimately the increased reconstruction scope will be more costly but will represent better value to the ratepayer over the longer term.

Based on the above, approval is sought by Council to draw an additional \$260,000 from the Road Asset Renewal Reserve.

With all the above adjustments being made a total of \$643,000 will be transferred from the Road Asset Renewal Reserve leaving a balance of \$477,331 in the reserve.

5. Wonnerup South Road - Reconstruct and Widening (narrow seal) Cost Code T0019

The Wonnerup South Project consists of approximately five kilometres of reconstruction and widening of an existing poor condition narrow sealed country road. Over the last five years the City has had a program whereby it has targeted the city's narrow sealed country roads to improve their safety and reconstruct before road failure.

On this particular project due to winter weather, works on this road ceased in early June at a point to avoid disruption through the winter season. Unfortunately due to an administrative error through the budget process, this project budget was not correctly re budgeted and funds to complete the full length of Wonnerup South Road were omitted. In order to complete the project an Amount of \$448,000 will be required.

The funds from this project will come from the City's Roads to Recovery 5 year program (2020-2025) balance. After financial year-end balancing of the program there remains \$513,670 in funding available. To this end, Council's approval is sought to drawn down an additional \$448,000 from the available Roads to Recovery allocation.

iii. Transfers between capital and operating budget.

This section is intended to identify any items which reallocate funds between the Capital Budget and Operating Budget. These items do not change the overall budget. There are <u>no items</u> detailed in the attachment requiring Council approval in this period.

Net Budget Position

After making the above adjustments, the budget position remains unchanged from budget adoption. Adjustments made to the Municipal Cash Budget is nil.

Statutory Environment

Section 6.8 of the *Local Government Act 1995* refers to expenditure from the municipal fund that is not included in the annual budget. Any adjustments to a budget allocation must be made by an absolute majority decision of the Council. Additionally, where no budget allocation exists, expenditure is not to be incurred until such time as it is authorised in advance, by an absolute majority decision of the Council.

Relevant Plans and Policies

The proposed budget amendment is supported by the City's asset management plan, capital works program and long term financial plan.

Financial Implications

A summary of the financial implications of these recommendations is shown in the table below. Corresponding details required in order to process the accounting changes in the budget are contained within the table attachment to this report.

Reference	Description	Project Code	Additional External Revenue	Utilisation of Revenue Received in Prior Years	Additional Expenditure	Impact on Budget	Impact on Reserves
1	State Blackspot Project – Kaloorup Road Stage 1	NEW	267,000	1	400,500	-	(133,500)
2	Road Cyclist Safety Innovation	NEW	97,985	-	117,985	-	(20,000)
3	Peel & Queen Street Roundabout & Service Relocations	S0070	300,000	200,000	750,000	-	(250,000)
4	Geographe Bay Road Quindalup	W0121	-	-	260,000	-	(260,000)
5	Wonnerup South Road - Reconstruct and Widening (narrow seal)	T0019	448,000	-	448,000	-	-

Stakeholder Consultation

No external stakeholder consultation was required or undertaken in relation to this matter.

Risk Assessment

An assessment of the potential implications of implementing the officer recommendation has been undertaken using the City's risk management framework, with risks assessed taking into account any controls already in place. There are no risks identified of medium or greater level.

Options

The Council could decide not to go ahead with the proposed budget amendment request.

CONCLUSION

Council's approval is sought to amend the budget as per the details contained in this report.

TIMELINE FOR IMPLEMENTATION OF OFFICER RECOMMENDATION

Should the officer recommendation be endorsed, the associated budget amendment will be processed within a month of being approved.

EWS - Budget Amendments Table - September 2020

BUDGET AMENDMENTS TABLE - ENGINEERING & WORKS SERVICES - SEPTEMBER 2020

		ADJUSTMENTS IMPACTING MUNICIPAL BUDGET BALANCE:									
		EXISTING			PROPOSED						
BUDGET ADJUSTMENT REFERENCE #	ITEM#	ACCOUNT CODE STRING	DESCRIPTION	AMOUNT DR / (CR)	ACCOUNT CODE STRING	DESCRIPTION	AMOUNT DR / (CR)	NET BUDGET CHANGE	RESERVE IMPACT	PERIODS AFFECTING	ADDITIONAL OFFICER COMMENTARY

	ADJUSTMENTS WITH NO IMPACT ON BUDGET BALANCE:										
		EXISTING PROPOSED									
BUDGET ADJUSTMENT REFERENCE #	ITEM#	ACCOUNT CODE STRING	DESCRIPTION	AMOUNT DR / (CR)	ACCOUNT CODE STRING	DESCRIPTION	AMOUNT DR / (CR)	NET BUDGET CHANGE	RESERVE IMPACT	PERIODS AFFECTING	ADDITIONAL OFFICER COMMENTARY
	1				541.NEW.1230.0000	Operating Grant-Dept of Main Roads	(267,000)	(267,000)		10	Operational revenue part of State Blackspot Grant added on to the budget.
	1				223.9103 / 9000.2000	Transfer From Equity Reserves	(133,500)	(133,500)	(133,500)	10	Adding the 1/3rd \$133,500 to budget being drawn from the Road Asset Renewal Reserve.
1	1				9000.7001	Cash at bank - Municipal Funds	400,500	400,500		10	Cash receipt part of State Blackspot Grant added on to the budget.
	2				541.NEW.3280.0000	Contractors	400,500	400,500		8,9,10	Operational expenditure part of State Blackspot Grant added on to the budget.
	2				9000.7001	Cash at bank - Municipal Funds	(400,500)	(400,500)		8,9,10	Cash payment part of State Blackspot Grant added on to the budget.
	1				541.NEW.1241.0000	Operating Grants - Other (Federal)	(97,985)	(97,985)		7	Year one of grant funding to be received for Road Cyclist Safety Project added to the budget.
	1				127.9103 / 9000.2000	Transfer From Equity Reserves	(20,000)	(20,000)	(20,000)	7	In-kind contribution funded from the Other Infrastructure Reserve.
	1				9000.7001	Cash at bank - Municipal Funds	117,985	117,985			Cash outlay related to the Road Cyclist Safety Project.
2	2				541.NEW.7803.0000	Exp Offset Acc-Roads Infrastructure	107,985	107,985		7	Signage and other infrastructure capitalised.
	2				541.NEW.3300.0000	Plant & Equipment Purchase - Non Cap Assets	5,000	5,000		7	Static signs + install that will not meet the capitalisation threshold.
	2				541.NEW.3260.0000	Consultants	5,000	5,000			Education and awareness campaign.
	2				9000.7001	Cash at bank - Municipal Funds	(117,985)	(117,985)		7	Cash outlay related to the Road Cyclist Safety Project.
	1	541.50070.1210.000	Capital Grant-Dept of Main Roads	(300,000)	541.S0070.1210.000	Capital Grant-Dept of Main Roads	(600,000)	(300,000)		8,9	To account for additional grant funding plus increased utilisation of restricted grants previously received.
	1	9000.7001	Cash at bank - Municipal Funds	300,000	9000.7001	Cash at bank - Municipal Funds	600,000	300,000		8,9	To account for additional grant funding actually received and recognised.
	2				541-S0070-1299-9475	Contributions - Developer Funds and Grants Utilised	(200,000)	(200,000)		8,9	Previously recognised grant re-recognised in revenue per new accounting standard.
	2				9000-8620	Prepaid Revenue Liabilities	200,000	200,000		8,9	Previously recognised grant re-recognised in revenue per new accounting standard.
3	2				9000.7001	Cash at bank - Municipal Funds	200,000	200,000		8,9	To move the restrcited grant money from RA cash to Muni
,	2				9000-7054	Restricted Cash at Bank	(200,000)	(200,000)		8,9	To move the restrcited grant money from RA cash to Muni
	3	223.9103 / 9000.2000	Transfer From Equity Reserves	(500,000)	223.9103 / 9000.2000	Transfer From Equity Reserves	(750,000)	(250,000)	(250,000)	8,9	Additional transfer from Road Asset Reserve to meet additional co-contribution requirement.
	3	9000.7001	Cash at bank - Municipal Funds	500,000	9000.7001	Cash at bank - Municipal Funds	750,000	250,000		8,9	Additional transfer from Road Asset Reserve to meet additional co-contribution requirement.
	4	541.50070.3280.0000	Contractors	950,000	541.50070.3280.0000	Contractors	1,700,000	750,000		8,9	Includes additional \$500K in grants revenue plus \$250K in City co-contribution.
	4	9000.7001	Cash at bank - Municipal Funds	(950,000)	9000.7001	Cash at bank - Municipal Funds	(1,700,000)	(750,000)		8,9	To account for additional cash outlay related to project \$0070.
	1	223.9103 / 9000.2000	Transfer From Equity Reserves	(598,250)	223.9103 / 9000.2000	Transfer From Equity Reserves	(858,250)	(260,000)	(260,000)	Evenly 9-12	Additional funding required to be transferred from Road Asset Renewal Reserve.
	1	9000.7001	Cash at bank - Municipal Funds	598,250	9000.7001	Cash at bank - Municipal Funds	858,250	260,000		Evenly 9-12	To account for the cash associated with the additional reserve transfer.
-	2	541.W0121.3280.0000	Contractors	598,250	541.W0121.3280.0000	Contractors	858,250	260,000		Evenly 9-12	Additional expenditure required for project
	2	9000.7001	Cash at bank - Municipal Funds	(598,250)	9000.7001	Cash at bank - Municipal Funds	(858,250)	(260,000)		Evenly 9-12	To account for the cash associated with the additional expenditure.
	1				541.T0019.1222.0000	Capital Grants- Roads to Recovery	(448,000)	(448,000)		4,5,6	Additional drawdown from the RTR funding pool
5	1				9000.7001	Cash at bank - Municipal Funds	448,000	448,000			To account for the cash associated with the additional drawdown.
1 1	2				541.T0019.3280.0000	Contractors	448,000	448,000		4,5,6	Additional expenditure required for project
	2				9000.7001	Cash at bank - Municipal Funds	(448,000)	(448,000)		4,5,6	To account for the cash associated with the additional expenditure.
									(663,500)		

			TRANSFERS BETWEEN CAPITAL & OPERATING BODGET:								
_			EXISTING			PROPOSED					
	BUDGET ADJUSTMENT REFERENCE #	ITEM#	ACCOUNT CODE STRING	DESCRIPTION	AMOUNT DR / (CR)	ACCOUNT CODE STRING	DESCRIPTION	AMOUNT DR / (CR)	NET BUDGET CHANGE	PERIODS AFFECTING	ADDITIONAL OFFICER COMMENTARY

13. PLANNING AND DEVELOPMENT SERVICES REPORT

14. ENGINEERING AND WORK SERVICES REPORT

15. COMMUNITY AND COMMERCIAL SERVICES REPORT

16. FINANCE AND CORPORATE SERVICES REPORT

17. CHIEF EXECUTIVE OFFICERS REPORT

17.1 COUNCILLORS' INFORMATION BULLETIN

STRATEGIC GOAL 6. LEADERSHIP Visionary, collaborative, accountable

STRATEGIC OBJECTIVE 6.1 Governance systems, process and practices are responsible,

ethical and transparent.

SUBJECT INDEX Councillors' Information Bulletin

BUSINESS UNIT Executive Services

REPORTING OFFICER Reporting Officers - Various

AUTHORISING OFFICER Director Finance and Corporate Services - Tony Nottle

NATURE OF DECISION Noting: the item does not require a decision of Council and is simply

for information purposes and noting

VOTING REQUIREMENT Simple Majority

ATTACHMENTS Attachment A Lower Vasse River Management Advisory Group

Meting Notes 19 August 2020 1

OFFICER RECOMMENDATION

That the items from the Councillors' Information Bulletin be noted:

17.1.1 Current Active Tenders

17.1.2 Donations, Contributions and Subsidies Fund – August 2020

17.1.3 Lower Vasse River Management Advisory Group Meeting Notes – 19 August 2020

17.1.4 Community Assistance Program

EXECUTIVE SUMMARY

This report provides an overview of a range of information that is considered appropriate to be formally presented to the Council for its receipt and noting. The information is provided in order to ensure that each Councillor, and the Council, is being kept fully informed, while also acknowledging that these are matters that will also be of interest to the community.

Any matter that is raised in this report as a result of incoming correspondence is to be dealt with as normal business correspondence, but is presented in this bulletin for the information of the Council and the community.

INFORMATION BULLETIN

17.1.1 Current Active Tenders

Note: Information in *italics* has previously been provided to Council, and is again provided for completeness.

RFT03/20 CONSTRUCTION OF BORE(S) – DUNSBOROUGH NON-POTABLE WATER PROJECT

Requirement – to engage an adequately skilled and experienced Contractor to:

- a) construct, test and equip exploration, production and/or monitoring bore(s) on Mewitt Road,
 Quindalup (defined in the Request for Tender as the Bore Site) as part of the City's
 Dunsborough Non-Potable Water Network Project;
- b) comply with DWER requirements in relation to a Hydrogeological Assessment Report for these bores (as specified in the Drilling Licence); and
- c) if required, provide the City with a report on the beneficial use (availability, volume, quality and sustainability) of groundwater available for extraction from this bore(s)

- A Request for Tender was advertised on 18 July 2020 with a closing date of 20 August 2020. The closing date was extended to 25 August 2020.
- Two submissions were received and are currently being evaluated.
- The value of the contract is expected to exceed the CEO's current delegation under Delegation DA 1-07
- The evaluation process has been completed and officers are working to present a (late) report to the Council's 23 September 2020 meeting

RFT06/20 BUSSELTON FORESHORE EXERCISE EQUIPMENT – DESIGN, FABRICATION AND INSTALLATION

Requirement – the design, fabrication and installation of six (6) exercise equipment stations at the Busselton Foreshore.

- A Request for Tender was advertised on 9 May 2020 with a closing date of 26 May 2020.
- The value of the contract is not expected to exceed the CEO's current delegated authority under Delegation DA 1-07 and it is expected that a contract will be entered into during July/August 2020.
- One submission was received and is currently being evaluated.
- Evaluation has been completed and a recommendation made to the CEO to enter into a contract with Phase 3 Landscape Constructions Pty Ltd.

EOI02/20 CONSTRUCTION OF BUSSELTON PERFORMING ARTS AND CONVENTION CENTRE

Requirement – the construction of the Busselton Performing Arts and Convention Centre.

- An Expression of Interest was advertised on 11 July 2020 with a closing date of 11 August 2020.
- Seven submissions were received and are currently being evaluated.
- The process for making a preliminary selection among prospective tenderers has been delegated to the CEO pursuant to delegation DA 1 08.
- A recommendation has been made to the CEO to shortlist seven respondents as acceptable tenderers. The proposed date for issue of the Request for Tender is currently unknown as the City has requested an extension to the Federal Government funding agreement.

PQS05/20 BUSSELTON CBD PAVING UPGRADE

Requirement – the provision of goods and services relating to the installation of large format paving within the Busselton CBD at various locations, to be completed in stages.

- A Request for Applications to Join a Panel of Pre-Qualified Suppliers was advertised on 26 August 2020 with a closing date of 10 September 2020.
- In accordance with delegation DA 1-10 the CEO has authority to establish the panel and to accept applications to join the panel.
- It is expected that the panel will be established by the CEO in late September 2020.

17.1.2 Donations, Contributions and Subsidies Fund – August 2020

The Council allocates and annual budget allowance to the Donations, Contributions and Subsidies Fund. This is provided such that eligible groups and individuals can apply for and receive sponsorship to assist them in the pursuit of endeavors that bring direct benefit to the broader community. Allocation of the funds is delegated to the Chief Executive Officer, in accordance with the published guidelines and funding availability.

Four applications were supported in August 2020, totaling \$900.00 as outlined in the table below:

Recipient	Purpose	Amount
Cornerstone Christian College	Contribution towards end of year	\$300.00
	graduation award ceremonies	
	\$100 for primary and \$200 secondary school	
GP Down South	Jetty Passes for Mental Health week walk	\$200.00
	along the jetty	
Busselton Senior High School	Contribution towards awards for Year 12	\$200.00
	end of year graduation ceremony	
Cape Naturaliste College	Contribution towards awards for Year 12	\$200.00
	end of year graduation ceremony	
	Total	\$900.00

17.1.3 Lower Vasse River Management Advisory Group Meeting Notes – 19 August 2020

In accordance with the terms of reference for the Lower Vasse River Management Advisory Group, the notes from the meeting held on 19 August 2020 are attached.

17.1.4 Community Assistance Program

The Council allocates an annual budget allowance to the Donations, Contributions and Subsidies(Community Bids). In May 2020, Council refocused the City's annual Community Bids funding to Community Assistance Program for 2020/21 to provide eligible community and sporting organisations funding for recovery initiatives that have a social and economic stimulus. Allocation of funds is delegated to the Chief Executive Officer, in accordance with Council resolution C2005/133.

Three applications were supported in August 2020 totalling \$25,740 applications as outlined in the table below:

ORGANISATION	PROJECT TITLE	RECOMMENDED FUNDING
Dunsborough (Junior) Soccer Club	Covid-19 Assistance	\$3,616
Barnard Park Sports Association	Life support for BPSA	\$5,685
Busselton Football & Sportsman's Club, Busselton Masters AFL Club, Busselton Dunsborough Junior Football Association		\$17,502
	TOTAL	\$25,740

A total of \$67,000 has been awarded to date.



MEETING NOTES

NOTES OF THE 2ND MEETING OF THE LOWER VASSE RIVER MANAGEMENT ADVISORY GROUP HELD IN THE KALOORUP ROOM, CITY OF BUSSELTON ADMINISTRATION BUILDING 19 August 2020 – MEETING COMMENCED AT 9:10am.

Attendances:

Attenuances.	
Members:	
Cr Sue Riccelli (Chair)	City of Busselton
Cr Ross Paine (Deputy Chair)	City of Busselton
Cr Paul Carter	City of Busselton
Paul Needham	City of Busselton
Joel Hall	Department of Water and Environmental Regulation
Kath Lynch	Department of Water and Environmental Regulation
Wayne Elliott	Department of Biodiversity Conservation and Attractions
Elizabeth Embry	South West Boojarah Working Party
Rachelle Cousins	Undalup Association Inc.
Shannon Clohessy	Undalup Association Inc.
Keith Sims	Community member
Vern Bussell	Community member
Adriaan Hendrik Van der Wiele	Community member
Andrew Weinert	Geocatch Board member
Officers and Guests:	
Tanya Gillett	City of Busselton
Greg Simpson	City of Busselton
Mathilde Breton	City of Busselton
Angeline Dewson	City of Busselton
Iszaac Webb	Wadandi Cultural Custodian
Bill Moulden	Alluvium Consulting (Living Streams)
Apologies:	
Nichole Councillor	South West Boojarah Working Party
Suzanne Brown	Water Corporation
Felicity Bradshaw	Geocatch

1. Welcome and Acknowledgement of Country - Cr Sue Riccelli, Chair

The meeting opened at 10:10am.

The chair welcomed the group and also provided an acknowledgement of Country.

2. Check in on meeting notes and further information - all

A list of all documentation previously sent to members: minutes, reports and links to other documentation/information and websites was displayed to members for their information and recollection.

A total of 25 items have been provided to members.

Attachment A

Lower Vasse River Management Advisory Group Meting Notes 19 August 2020



3. Indigenous values of the Lower Vasse River - Wadandi Cultural Custodian, Iszaac Webb

Iszaac gave a verbal presentation on the Indigenous values of the lower Vasse River and outlined the importance of the symbiotic relationship the indigenous people maintained with the river systems; also of their custodianship; their beliefs of the river being "the blood of our country of our mother"; and the need to bring the river systems back to what they used to be 150 years ago —where the rivers were used as a provider of food sources, celebrated and enjoyed.

For more detailed notes on Zac's presentation, please see Attachment B.

4. Workshop session held 24 July 2020 - What would you like to learn more of? - all

Members were asked to form two groups to review the summary of responses and reports collected from the previous workshop. Members were also asked to discuss those items with question marks in them

They were also asked to identify 3 x items from the summary sheets that they considered to be their top 3 priorities.

Kath commented that she felt the items listed were a bit narrow and would to see them expanded to include points made by Zac Webb.

Members were advised that the summary document was just a preliminary document, a starting point that members will add to at each session.

Group 1 Top Priorities -

- Priority 1: Item 8 Costs, benefits and means of sediment removal
- Priority 2: Item 9 Clay treatment trials
- Priority 3: Item 5 Risk of nutrient export into the Lower Vasse River from the treated wastewater scheme at the Busselton Golf Club.
- Priority 4: Item 7 Impact of Mexican lilies on water quality and algal blooms.

Group 2 Top Priorities -

- Priority 1: Impact of sediment on water quality and ecology
- Priority 2: Mexican lilies can they be used strategically to reduce algal blooms?
- Priority 3: Costings of sediment removal
- Priority 4: Catchment information what is the problem?
- Priority 5: Cost/benefit analysis of reducing different nutrient sources into the LVR
- Priority 6: Clay opportunities and costings
- Priority 7: Groundwater impacts

Further Comment

The Chair commented that there needed to be further discussion to get a collective understanding of the cause to be able to treat the river system.

Paul also flagged that there would be further prioritisation of summary sheets.

Lower Vasse River Management Advisory Group Meting Notes 19 August 2020



Vern Bussell asked questions about -

- · Testing levels of nitrate in the river in the summer when the water was lower.
- The leakage from the Golf Club of approximately 10kl per day into the LVR. Paul to catch-up with Vern to discuss/clarify Vern's comments regarding the leakage into the river outside of the meeting.

66

Asked for the valve that was badly blocked in the diversion drain culvert to be cleared.

Action: Removal of build-up debris on screens in the diversion drain valve.

Action: Paul to contact Vern in next couple of days to discuss leakage from the Golf Course into the LVR.

5. Wrap up and next meeting (16 September 2020) - Cr Sue Riccelli, Chair

The Chair thanked all for their attendance and participation.

Sue also advised that she would be an apology for the 16 September meeting and asked for the Deputy Chair, Councillor Ross Paine to chair the September meeting in her place.

Paul advised members that Bill Moulden from Alluvium Consulting would be doing a presentation at the September meeting (via Zoom) regarding the Living Stream Project.

Paul advised members that the previous meetings agendas had been composed by staff; but would like members to be proactive and to participate in determining the contents in the next and future agendas i.e. what items members deem important for inclusion in the agendas.

Action: all members to provide feedback to Paul for items for next and future agendas.

- 6. Suggested dates for subsequent meetings for October and November are
 - 21 October 2020
 - 18 November 2020

The Chair advised members of next x 2 proposed meeting dates (above) and commencement times for meetings to only be referred to in the Outlook meeting invitation.

7. Close of meeting

Meeting Closed at approximately 11:05am.

8. Next Meeting

Next meeting scheduled 16 September 2020.



	LOWER VASSE RIVER MANAGEMENT ADVISORY GROUP									
	2020 ACTION SHEET									
No.	Date	Action	Responsibility	Status Update						
1	24/06/2020	Schedule 3 x proposed meetings dates and send invitations to MAG members.	Angeline Dewson	completed						
2	24/06/2020	Email members to be give option to attend meetings either via Zoom or in person for future meetings; assistance to be given if required to familiarise members with zoom meeting software.	Angeline Dewson	completed						
3	24/06/2020	Supply a break-down of the \$6.4 million funding allocation to the group when available.	Paul Needham	waiting on information						
4	24/06/2020	Supply links to relevant documents for distribution to the group.	Mathilde Breton	completed						
5	24/07/2020	Paul and relevant staff to check list of requests for further information for anything correlating to information provided at the start of the working group.	Paul Needham	in progress						
	24/07/2020	All reports mentioned within presentations to be forwarded for all participants to view:		completed						
		Heritage Report re: Indigenous heritage of the River		emailed on 13/08/2020						
6		Lower Vasse River water treatment trials 2016-18: synthesis report Can phosphorus-binding clay reduce algal blooms in the Lower Vasse River	Angeline Dewson	Link provided in email of 6/8						
		3. Clean Up Lower Vasse River report		Link provided in meeting notes p3 & email of 6/8						
7	24/07/2020	Provide email from Stuart Anderson	Angeline Dewson	completed						
	19/08/2020	Removal of build-up debris on the diversion drain valve/screen		in progress						
8			Kath/Paul	Greg sent request to EWS to remove						
				debris from screens (19/08)						
9	19/08/2020	Contact Vern in next couple of days to discuss leakage from the Golf Course into the LVR	Paul Needham	completed meeting scheduled for 1/09/2020						
10	19/08/2020	Provide feedback to Paul for items for next and future agendas	All members							

Attachment A

Attachment A

Lower Vasse River Management Advisory Group Meting Notes 19 August 2020

PRESENTATION TO THE LOWER VASSE RIVER MANAGEMENT ADVISORY GROUP CITY OF BUSSELTON 19 August 2020

INDIGENOUS VALUES OF THE LOWER VASSE RIVER by Wadandi Cultural Custodian, Iszaac Webb

Presentation - Notes

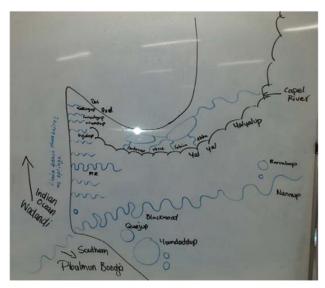
- Food sources Indigenous people used to be able to collect freshwater mussels from the river, can no longer collect freshwater mussels as river in such a state of degradation. The river system has been destroyed in such a small period of time.
- Lack of oxygen and disruption of flows have destroyed the fish nurseries in the river system.
 This in turn affects fish stock in the river, endangered them; this will also affect the food stock for ocean species as well as dolphins etc., and will produce an overflow effect for the City i.e. loss of tourism and associated industries. Will be a downfall for the City and diversity in the river systems and oceans will be lost. Diversion drains are also pushing pollutants into the bay.
- Rivers are like our blood i.e. arteries are the big rivers, veins being the creeks and tributaries.
- · Rivers are the blood of our country of our mother. They are living systems "water is life".
- We need to get back to celebrating the river by using it for paddling, swimming and playing
 in as we did as children. No-one would even get in the river today due to the toxicity and algae
 bloom problems.
- We need to look at other solutions used around the world to combat the pollution and toxicity
 of the Vasse River. For example the methods used by Japanese-Peruvian scientist Marino
 Morikawa who invented an eco-friendly and highly efficient way to clean lakes. The first
 ecosystem he undertook was El Cascajo, which is an ecosystem of roughly 50 hectares (123
 acres).
- We not need any more studies/reports, we need on the ground action/work to start cleaning
 up the river systems/waterways to get things done. There has 3 generations of intergenerational deafness in regard to cleaning up the river.
- The health of the waterways is significant for all of us mentally, physically and our well-being.
 Cultural significance isn't tied down to just the River system, it is symbiotic to all of us and the environment.
- Marron is being killed off because the river is being diverted, separated and altered, thereby destroying the feeding and breeding systems of the marron.
- We need take a holistic approach toward what is happening to the river and how to rectify the problems.
- It was the indigenous custodians' duty to look after the river symbiotically, and they did that, and they did it well. The river systems were clean and healthy until the responsibility was taken away from the indigenous custodians some 150 years ago. In this very short amount of time the river has into the toxic state it is in today. Some factors that are attributed to the pollution and toxicity are fertilisers used in farming, residential gardens and lawns entering the river systems as run-off that built up nutrients and toxicity in the river.
- Education in the use of native flora instead of introduced species etc. For example, kangaroo
 grass could be used in place of traditional lawns. We need to understand that we can't use
 "wet practices of England" in a dry country like Australia.

• When we receive Country from our fathers we should pass it on in a better condition than our fathers left it but this is not happening and the Country is suffering for it. People used to be able to drink out of the river in the past; you cannot do that today – we need to respect the water. It is not just the blood of the Country – it is the milk; just as we drank our mothers' milk, we rely on water (from our rivers and waterways systems) for our sustenance.

69

- Our environment, our Country the Vasse River, behind the City Admin building is as neglected
 as any 3rd world country's river systems. The Vasse River is turning in the Ganges in terms of
 pollutants and toxicity.
- We all have to look after and protect the river, we also need to look at other solutions to
 pollution and toxicity being used around the world to clean up ecosystem, such as those used
 by Marino Morikawa to clean up the ecosystem at El Cascajo, Peru.
- The need for all of us to do this for future generations for the river to be clean again for them
 to be able to use the river again for swimming etc.

The Chair thanked Zac for his presentation and then asked members if they had any questions for Zac.



 ${\it Diagram\ provided\ by\ Zac\ Webb: showing\ relationship\ between\ waterway\ systems\ and\ Indigenous\ people\ of\ this\ region}$

Questions/discussion

Cr Carter: asked about Zac's reference to freshwater mussels that used to be collected by indigenous people in the Vasse River.

Zac: Advised that to reinstate the mussels back into the river, you need to dredge out the toxic sludge out of the river then store it and dry it to remove the toxic stuff. Remove the mussels and then repatriate them back in the River once the water was cleaned i.e. use aquaponics that will pull out the mussels, clean their bi-valves with clean water and put them back in the river — using aquaculture/aqua science so they can start breeding and multiplying again.

Vern: Commented that dredging in the CBD need to rid river of nutrients that is stopping the flows. He also asked why the health of the Cape River is much better than the Vasse River, Are

the barriers working better? Flush and dredge principle and cutting back on the nutrients needed.

70

Zac: Agreed with Vern's comments.

Paul: In regard to the Vasse Diversion Drain, the City has had more historical research information provided that informed us that the waterbody we have now have may not follow the natural course it previously did; and that it may have been artificially altered and deepened. Do you have any knowledge of what it used to look like?

Zac: Yes, the river used to meander out at top flood gates. Busselton is actually an island from Wonnerup to Dunsborough but the waterways have been altered and changed. The natural flow was changed and sheared off to create Busselton.

Paul: Is it correct that along some areas of the river (behind the City Admin building?) you would have been able to walk across the river.

Zac: Yes, that is correct. (Zac gave examples of past practices of indigenous people walking across the river to the beach – camping, fishing etc.).

Kath: Commented that she appreciated the inter-connectedness of the systems. Commented on algae spray being the heart attack idea but fixing the whole system where all the nutrients coming in the whole catchment area and nutrients coming off.

Zac: Yes, correct. Need to work with farmers to educate them in the use of fencing off the river, riparian areas to protect the river.

Native vegetation needs to be managed as well as it also become un-manageable. Removing 40% of flower stalks will cut down growth as well as managing fuel loads. Need to reduce bush sizes to manage the native plants.

We need to look at the ecosystems and how we teach people to manage them.

We need a holistic approach to managing the waterways and river system. We need to go back to the catchment and water sources and work our way down to here (Bsn/Dns) – start at the start and go down to the end.

Mathilde: Asked Zac to explain the cultural link between the *new river* and the Vasse River.

Zac: Water, camping kinship to look after these areas — a symbiotic relationship — without the water our animals and flora will DDDDDD from roots of the trees to every rock — animate and inanimate — all are related to each other and depend and need each other.

Tanya: Commented that farmers had re-contoured the land, including clearing, for drainage and food production purposes and that the Vasse Diversion Drain had been built way before she thought in circa 1920's. All of this is continuing to affect the Vasse River today.

Zac: Spoke of farming priorities and issues farmers have practising river protection practices educating them in the use of native species that will survive instead of using the current vegetation/practices they are currently using/doing.

18. MOTIONS OF WHICH PREVIOUS NOTICE HAS BEEN GIVEN

Nil

19. <u>URGENT BUSINESS</u>

20. CONFIDENTIAL MATTERS

The reports listed below are of a confidential nature, in accordance with section 5/23(2) of the Local Government Act 1995. These reports have been provided to Councillors, the Chief Executive Officer and Directors only.

COMMITTEE RECOMMENDATION AND OFFICER RECOMMENDATION

That the Council endorses the Officer Recommendation contained within the Officer Comment of the report.

20.1 Airport Advisory Committee - 9/9/2020 - INTERNATIONAL ALTERNATE: BUSSELTON MARGARET RIVER AIRPORT

This report contains information of a confidential nature in accordance with Section 5.23(2(c) of the Local Government Act 1995, as it contains information relating to a contract entered into, or which may be entered into, by the local government and which relates to a matter to be discussed at the meeting

21. <u>CLOSURE</u>