

CITY OF BUSSELTON

MEETING NOTICE AND AGENDA – 12 JUNE 2019

TO: THE MAYOR AND COUNCILLORS

NOTICE is given that a meeting of the Council will be held in the the Council Chambers, Administration Building, Southern Drive, Busselton on Wednesday, 12 June 2019, commencing at 5.30pm.

Your attendance is respectfully requested.

DISCLAIMER

Statements or decisions made at Council meetings or briefings should not be relied on (or acted upon) by an applicant or any other person or entity until subsequent written notification has been given by or received from the City of Busselton. Without derogating from the generality of the above, approval of planning applications and building permits and acceptance of tenders and quotations will only become effective once written notice to that effect has been given to relevant parties. The City of Busselton expressly disclaims any liability for any loss arising from any person or body relying on any statement or decision made during a Council meeting or briefing.



MIKE ARCHER

CHIEF EXECUTIVE OFFICER

31 May 2019

CITY OF BUSSELTON

AGENDA FOR THE COUNCIL MEETING TO BE HELD ON 12 JUNE 2019

TABLE OF CONTENTS

ITEM I	NO.	SUBJECT	PAGE NO.
1.	DECLARA	ATION OF OPENING AND ANNOUNCEMENT OF VISITORS	5
2.	ATTENDA	ANCE	5
3.	PRAYER .		5
4.	APPLICA	TION FOR LEAVE OF ABSENCE	5
5.	DISCLOS	URE OF INTERESTS	5
6.	ANNOUN	ICEMENTS WITHOUT DISCUSSION	5
7.	QUESTIO	N TIME FOR PUBLIC	5
8.	CONFIRM	ATION AND RECEIPT OF MINUTES	5
	Previous	Council Meetings	5
	8.1	Minutes of the Council Meeting held 22 May 2019	5
	Committe	ee Meetings	5
	8.2	Minutes of the Policy and Legislation Committee Meeting held 14 May 2019	5
	8.3	Minutes of the Finance Committee Meeting held 16 May 2019	5
9.	RECEIVIN	IG OF PETITIONS, PRESENTATIONS AND DEPUTATIONS	6
10.	•	ONS BY MEMBERS OF WHICH DUE NOTICE HAS BEEN GIVEN (WITHOUT ION)	6
11.	ITEMS BF	ROUGHT FORWARD FOR THE CONVENIENCE OF THOSE IN THE PUBLIC GALLERY	6
12.	REPORTS	OF COMMITTEE	7
	12.1	Policy and Legislation Committee - 14/05/2019 - PROPOSED COUNCIL POLICY HONORARY FREEMAN OF THE CITY OF BUSSELTON	
	12.2	Policy and Legislation Committee - 14/05/2019 - PREPARATION OF BUSSELTON CITY CENTRE ACTIVITY CENTRE PLAN	
	12.3	Finance Committee - 16/05/2019 - BUDGET AMENDMENT REQUEST / REVIEW	25
	12.4	Finance Committee - 16/05/2019 - FINANCIAL ACTIVITY STATEMENTS - PERIOI ENDING 30 APRIL 2019	
	12.5	Finance Committee - 16/05/2019 - LIST OF PAYMENTS MADE APRIL 2019	54
13.	PLANNIN	IG AND DEVELOPMENT SERVICES REPORT	64
14.	ENGINEE	RING AND WORK SERVICES REPORT	64
15.	сомми	NITY AND COMMERCIAL SERVICES REPORT	65
	15.1	MARKETING AND EVENTS REFERENCE GROUP MEETING OUTCOMES	65
16.	FINANCE	AND CORPORATE SERVICES REPORT	71
17.	CHIEF EX	ECUTIVE OFFICERS REPORT	72
	17.1	COUNCILLORS' INFORMATION BULLETIN	72

18.	MOTIONS OF WHICH PREVIOUS NOTICE HAS BEEN GIVEN	75
19.	URGENT BUSINESS	75
20.	CONFIDENTIAL MATTERS	75
21.	CLOSURE	75

1. DECLARATION OF OPENING AND ANNOUNCEMENT OF VISITORS

2. <u>ATTENDANCE</u>

Apologies

Approved Leave of Absence

Cr Rob Bennett

- 3. <u>PRAYER</u>
- 4. <u>APPLICATION FOR LEAVE OF ABSENCE</u>
- 5. DISCLOSURE OF INTERESTS
- 6. <u>ANNOUNCEMENTS WITHOUT DISCUSSION</u>

Announcements by the Presiding Member

7. QUESTION TIME FOR PUBLIC

Response to Previous Questions Taken on Notice

Public Question Time For Public

8. <u>CONFIRMATION AND RECEIPT OF MINUTES</u>

Previous Council Meetings

8.1 Minutes of the Council Meeting held 22 May 2019

RECOMMENDATION

That the Minutes of the Council Meeting held 22 May 2019 be confirmed as a true and correct record.

Committee Meetings

8.2 Minutes of the Policy and Legislation Committee Meeting held 14 May 2019

RECOMMENDATION

That the Minutes of the Policy and Legislation Committee Meeting held 14 May 2019 be noted.

8.3 Minutes of the Finance Committee Meeting held 16 May 2019

RECOMMENDATION

That the Minutes of the Finance Committee Meeting held 16 May 2019 be noted.

9. **RECEIVING OF PETITIONS, PRESENTATIONS AND DEPUTATIONS**

Petitions

Presentations

Deputations

10. <u>QUESTIONS BY MEMBERS OF WHICH DUE NOTICE HAS BEEN GIVEN (WITHOUT DISCUSSION)</u>

11. ITEMS BROUGHT FORWARD FOR THE CONVENIENCE OF THOSE IN THE PUBLIC GALLERY

12. <u>REPORTS OF COMMITTEE</u>

12.1 Policy and Legislation Committee - 14/05/2019 - PROPOSED COUNCIL POLICY - HONORARY FREEMAN OF THE CITY OF BUSSELTON

SUBJECT INDEX:	Council Policy
STRATEGIC OBJECTIVE:	Governance systems, process and practices are responsible, ethical
	and transparent.
BUSINESS UNIT:	Governance Services
ACTIVITY UNIT:	Governance Services
REPORTING OFFICER:	Governance Coordinator - Emma Heys
AUTHORISING OFFICER:	Director Finance and Corporate Services - Tony Nottle
VOTING REQUIREMENT:	Simple Majority
ATTACHMENTS:	Attachment A Proposed Policy 🖳 🖾
	Attachment B Current Policy 🗓 🖾

This item was considered by the Policy and Legislation Committee at its meeting on 14 May 2019, the recommendations from which have been included in this report.

PRÉCIS

This report presents a proposed Council Policy 'Honorary Freeman of the City of Busselton' (the Policy) (Attachment A) for Council approval, and recommends the rescission of Council Policy 003 'Community Recognition - Honours And Significant Events' (the Current Policy) (Attachment B), as part of the City's overall review of its Council policies, having regard to the recommendations of the Governance System Review (GSR) carried out by Mr John Woodhouse in 2017.

BACKGROUND

In November 2014 the requirements of Council Policy 003 "Well Wishes" were combined with Policy 035 "Community Recognition Honours and Events" to become the Current Policy 003 "Community Recognition – Honours and Significant Events" Policy (C1411/297).

The Current Policy was last reviewed as part of the City's policy review process and re-adopted in May 2017, with some minor amendments that included adding the ability of the Deputy Mayor and CEO to consider nominations received for various awards.

In August 2017 the CEO commissioned a high level independent review of the City's governance systems – the Governance Systems Review (GSR). The GSR made the following recommendations with respect to the City's policy and procedure framework:

- 1. There should be a review of the Council Policies with the intent that a Council Policy:
 - a. Should deal with higher level objectives and strategies;
 - b. Should not deal with operational matters, employee matters, or other matters which are the responsibility of the CEO; and
 - c. Should, where appropriate provide sufficient direction to the CEO to develop OPPs which deal with the implementation of the Council Policy or other detailed matters.
- 2. As part of that review, any existing Council Policy should be deleted where it could, more sensibly, be dealt with by an OPP adopted by the CEO.
- 3. Consideration should be given to developing a new Council Policy which sets out the 'framework' for Council Policies, OPPs and other procedures. The new Policy would explain the role to be played by each level of document. It could, for example, be called a Policy Framework Policy.

Prompted by the findings of the GSR and the ongoing requirement to periodically review Council policies, the Current Policy has again been reviewed by officers and it is recommended that the provisions of the High Honours Awards and Recognition Process be further developed into a new Council Policy (the Policy) and the Current Policy be rescinded, due to it being more administrative in nature.

STATUTORY ENVIRONMENT

In accordance with Section 2.7(2)(b) of the Local Government Act 1995 (the Act) it is the role of the Council to determine the local government's policies. The Council does this on the recommendation of a Committee it has established in accordance with Section 5.8 of the Act.

RELEVANT PLANS AND POLICIES

The City has a policy framework which was developed and endorsed by Council in response to the recommendations of the GSR. The framework sets out the intent of Council policies, as opposed to operational documents such as Staff Management Practices and operational procedures.

FINANCIAL IMPLICATIONS

Adoption of the Policy has no financial implications.

LONG-TERM FINANCIAL PLAN IMPLICATIONS

Adoption of the Policy has no long term financial plan implications.

STRATEGIC COMMUNITY OBJECTIVES

The officer recommendation primarily aligns with the following Key Goal Area and Community Objective of the City of Busselton's Strategic Community Plan 2017:

Key Goal Area 6 – LEADERSHIP: Visionary, collaborative, accountable 6.1 Governance Systems, processes and practices are responsible, ethical and transparent.

RISK ASSESSMENT

There are no risks identified of a medium or greater level associated with the officer recommendation, with the proposed Policy maintaining Council's support of an awards system in recognition of outstanding and meritorious service by individuals to the City of Busselton.

CONSULTATION

No external consultation was required or undertaken in relation to this matter.

OFFICER COMMENT

The purpose of the proposed Policy is to provide guidelines for the nomination, selection and awarding of the prestigious title of Honorary Freeman of the City of Busselton to an individual. Officers felt that given the high honour associated with this type of award, it is appropriate to develop an individual Council Policy to manage the eligibility and process provisions of this particular award.

Upon reviewing the Current Policy, it was identified that the General Awards and Recognition Process and Significant Events Recognition provisions are currently managed at an administration level and are proposed to be captured in an operational practice document. Further, it was identified that the eligibility criteria applicable to awarding the Honorary Freeman award required further clarity and development.

Council have been briefed on the proposal to develop a new Council Policy and were provided with several example policies on the same topic that detailed the types of criteria a policy of this nature may include.

CONCLUSION

The Policy seeks to make clear the eligibility criteria and process of awarding an Honorary Freeman of the City of Busselton and in doing so, ensures the important guidelines of doing so are maintained in a Council Policy.

Further, it is recommended that Council Policy 003 "Community Recognition – Honours and Significant Events", having had the provisions of High Honours Awards and Recognition Process moved to a new Council Policy, be rescinded.

OPTIONS

Council could require amendments to the proposed Policy, choose to not rescind the Current Policy, or require further amendments to be made to the Current Policy.

TIMELINE FOR IMPLEMENTATION OF OFFICER RECOMMENDATION

The officer recommendations will be effective immediately upon adoption.

OFFICER RECOMMENDATION

- 1. That the Council adopts the Honorary Freeman of the City of Busselton policy as per Attachment A; and
- 2. Rescinds Council Policy 003 "Community Recognition Honours and Significant Events" (Attachment B).

COMMITTEE RECOMMENDATION

- 1. That the Council adopts the Honorary Freeman of the City of Busselton policy as per Attachment A, inclusive of the following Committee changes;
 - i. Remove paragraph 5.3.
 - ii. Delete "...have made a contribution which can be seen to stand above the contributions made by most other people" from paragraph 5.5 and replace with "...have made a contribution that is considered extraordinary".
 - iii. Replace paragraph 5.9 with the following:

"5.9 In bestowing the title of Honorary Freeman of the City of Busselton, the following nomination procedure is to be observed:

- a. Nominations must be made in the strictest confidence without the nominees knowledge;
- b. Any resident or elector of the City of Busselton may make a nomination;
- c. Nominations must clearly outline in chronological order the history of service to the community of the person being nominated;

- d. Nominations must be made in writing to the Chief Executive Officer. A nomination must be supported in writing by at least one third of the total number of Elected Members of Council; and
- e. On receiving a conforming nomination, the nomination is to be submitted as a confidential report for consideration at an Ordinary Meeting of Council."
- iv. Delete "...has accepted the nomination..." from paragraph 5.11 and replace with "...has approved the award...".
- Rescinds Council Policy 003 "Community Recognition Honours and Significant Events" (Attachment B).

COUNCIL POLICY			
			City of Busselton
Council Policy Name:	Honorary Freeman of the City of Busselton		Gregerupne Sug
Responsible Directorate:	Finance and Corporate Services	Version:	Proposed

1. PURPOSE

1.1. The purpose of this policy is to set guidelines for the nomination, selection and awarding of the prestigious title of Honorary Freeman of the City of Busselton to an individual.

2. SCOPE

2.1. This policy is applicable to all nominations, applications and awards of the title Honorary Freeman of the City of Busselton.

3. DEFINITIONS

Term		Meaning		
Australian	Honours	A system of honours and awards in recognition of excellence, achievement or		
System		meritorious service and contribution to society, free of patronage or political		
		influence.		
Policy		this City of Busselton Council policy entitled "Honorary Freeman of the City of		
		Busselton"		

4. STRATEGIC CONTEXT

4.1. This policy links to Key Goal Area 1 - Community of the City's Strategic Community Plan 2017 and specifically Community Objective 1.1: A friendly safe and inclusive community with a strong community spirit.

5. POLICY STATEMENT

- 5.1. Subject to the eligibility and selection criteria of this Policy, Council may bestow the title of Honorary Freeman of the City of Busselton upon an individual in recognition of outstanding and meritorious service to the City of Busselton.
- 5.2. Council recognises the contribution made by many members of the community through the awarding of the annual Australia Day WA Community Citizen of the Year Awards, and the Volunteer of the Year Awards. The high honour associated with an Honorary Freeman is however reserved for the community's most significant contributors.

Eligibility Criteria

- 5.3. Nominees will have given distinguished service to the community.
- 5.4. Nominees will ordinarily be a resident of the City of Busselton and have lived within the City for a significant number of years, usually 15 years or greater, although this may be reduced by the significance of service.

- 5.5. The nominee should have given extensive and distinguished service to the community in either a civic, professional, or voluntary capacity and have made a contribution which can be seen to stand above the contributions made by most other people.
- 5.6. The nominee's endeavours will have demonstrable benefits to the community of the City of Busselton and possibly also the wider region.
- 5.7. The nominee's specific achievement/s must be of a nature which would encourage the City of Busselton to nominate that person for an honour under the Australian Honours System.
- 5.8. A current Elected Member cannot be nominated for the award.

Nomination Procedure

- 5.9. In bestowing the title of Honorary Freeman of the City of Busselton, the following nomination procedure is to be observed:
 - a. Nominations must be made in the strictest confidence without the nominees knowledge;
 - b. Any resident or elector of the City of Busselton may make a nomination;
 - A nomination must be supported in writing by at least one third of the total number of Elected Members of Council;
 - d. Nominations must be made in writing to the Chief Executive Officer. On receipt of a nomination, the nomination is to be submitted as a confidential report for consideration at an Ordinary Meeting of Council; and
 - e. Nominations must clearly outline in chronological order the history of service to the community of the person being nominated.

Awarding the Title

- 5.10. An Honorary Freeman will be awarded on an individual basis and by absolute majority of Council.
- 5.11. Once Council has accepted the nomination, the nominee will be contacted by the Chief Executive Officer on a confidential basis to determine whether the award will be accepted. Should a nominee decline to accept the award, all Elected Members will be informed and the matter will lapse.
- 5.12. On confirmation of the acceptance of the award, all Elected Members will be informed and a suitable media statement shall be prepared for release under the Mayors name.

Entitlements and Presentation

- 5.13. Any individual declared an Honorary Freeman of the City of Busselton may designate themselves 'Honorary Freeman of the City of Busselton'.
- 5.14. Conferral of the title is to be carried out at a formal function of Council.
- 5.15. The recipient shall be awarded a certificate to commemorate the receiving of the award.
- 5.16. Any Honorary Freeman of the City of Busselton is to be invited to all subsequent Civic events and functions.
- 5.17. The recipient's name shall be engraved/included on the City of Busselton Honour Roll Board.

6. RELATED DOCUMENTATION / LEGISLATION

6.1. Nil

7. REVIEW DETAILS

Review Frequency		3 yearly		
Council	DATE		Resolution #	
Adoption				

Last updated 10/05/2017

003	Community Recognition - Honours and Significant Events	V5 Current	
-----	--	------------	--

1. PURPOSE

This policy is to provide a framework for recognising significant achievements by individuals and groups within the City of Busselton and significant events in the personal lives of close associates of the City, with acknowledgement or support offered at that time.

2. SCOPE

The policy is to be applied to proposals for the contribution of community groups or individuals to be formally recognised by the Council of the City of Busselton with an award or presentation. It also may be applied for existing employees, former long-term employees, Councillors, former Councillors or close affiliates of the City when significant events occur in their lives and may include their family members.

3. POLICY CONTENT

It is appropriate that the local government formally acknowledges and rewards outstanding contributions from community members and community groups that enhance the community, environment, economy and social fabric of the City of Busselton.

This may be done by the presentation of an award, which will usually be presented at a Civic Reception for that purpose, and include invited guests appropriate to the occasion.

General Awards and Recognition Process

Any general award nomination or request for a Civic Reception is to be referred to the Mayor, Deputy Mayor and CEO for consideration who may approve or reject the nomination or request, or require further research be undertaken, with approval being cognisant of the existence of a specific or general budget authority for the award and/or reception to proceed. All Councillors are to be informed of all rejections or determinations made under this policy before any award or event proceeds.

As a general guide, and taking into consideration the community's needs, it may be possible to combine such events, including Naturalisation Ceremonies as appropriate, with the aim of reducing costs and the frequency of those events while maintaining their value to participants.

Arrangements for Civic Receptions including the invitation lists are to be made by the Mayor and the Chief Executive Officer without referral to Council.

High Honours Awards and Recognition Process

The Council has in the past made a limited number of individual community members Honorary Freeman of the Local Government, an award of high distinction for community members. In receiving a nomination for an Honorary Freeman award, or should the Mayor or any other Councillor deem a nominee for a general award may be worthy of consideration for this higher honour, the nomination is to be referred to the City.

Document Set ID: 2975453 Version: 1, Version Date: 29/05/2017

Last updated 10/05/2017

The Council will consider the nomination in confidential session as the proposal relates to the personal affairs of a person in accordance with the *Local Government Act 1995*. The Council may, by a resolution passed by an absolute majority of members, confer the title 'Honorary Freeman of the Local Government' on a person. Following this a ceremony to recognise the achievements of the person leading to the conferral of this high honour will be arranged, in accordance with Mayor and CEO's responsibilities established under the General Awards and Recognition Process.

While recognising and acknowledging the significant contribution made by many members of the community and groups in the community, the high honour associated with Honorary Freemanship will see the honour reserved for the community's most significant contributors. Therefore, in considering a nomination for Honorary Freemanship, any or all of the following criteria will be considered:

- Distinguished service to the community of the localgovernment;
- Achievement in a sphere which brings the local government area wide recognition;
- Meritorious and significant service rendered to the Council, community, sport, environment or business of the local government.

Significant Events Recognition

It is appropriate that significant events in the lives of close associates of the City of Busselton are recognised by the City. This may include milestone birthdays, bereavements or significant achievements.

Flowers, cards or small gifts, or suitable notices in the local paper are appropriate recognition in accordance with this policy. Due regard shall be given by the CEO to matters such as length of service or affiliation with the organisation and broader community acknowledgement in determining the appropriate recognition.

4. APPLICATION OF THE POLICY

The policy shall be applied by public relations and governance staff.

Policy Background

Policy Reference No. - 003 Owner Unit – Governance Policy approved by Council on 10 May 2017 Review Frequency – As required

<u>History</u>

Council Resolution	Date	Information
C1705/100	10 May 2017	
C1411/297	12 November, 2014	Version 4 Combination of "Community Recognition Honours and Events" with "Well Wishes" policy

12.2 <u>Policy and Legislation Committee - 14/05/2019 - PREPARATION OF BUSSELTON CITY</u> <u>CENTRE ACTIVITY CENTRE PLAN</u>

SUBJECT INDEX:	Town & City Centres		
STRATEGIC OBJECTIVE:	Creative urban design that produces vibrant, mixed-use town centres and public spaces.		
BUSINESS UNIT:	Strategic Planning		
ACTIVITY UNIT:	Strategic Planning		
REPORTING OFFICER:	Principal Strategic Planner - Louise Koroveshi		
AUTHORISING OFFICER:	SING OFFICER: Director, Planning and Development Services - Paul Needham		
VOTING REQUIREMENT: Simple Majority			
ATTACHMENTS:	Attachment A Busselton City Centre Conceptual Plan 🕂 🛣		
	Attachment B Proposed Extent of Busselton Activity Centre Plan and Urban Design Guidelines 🖟 🖾		

This item was considered by the Policy and Legislation Committee at its meeting on 14 May 2019, the recommendations from which have been included in this report.

PRÉCIS

The Council is requested to endorse the proposed preparation of an Activity Centre Plan (ACP) and Urban Design Guidelines (UDG) for the Busselton City Centre to guide future land uses, development opportunities and improvements to facilitate greater activation and vibrancy to the District's most important commercial, recreational, employment and administrative centre. This report details the rationale for doing so and proposes a programme, including public consultation, for preparing the ACP and UDG over the next 2 years.

BACKGROUND

The City is working towards establishing a practical and robust planning framework to provide and facilitate incentives for the ongoing rejuvenation and future development of the Busselton City Centre. Over the last five years the City has been actively planning to facilitate improvements to the function, attractiveness and vitality of the Busselton City Centre. This process has included a review of past planning instruments, adoption of the Busselton Traffic Study, the Busselton City Centre façade refurbishment subsidy programme, as well car parking management, control and supply (including land purchased by the City for that purpose). Consultation has also occurred with landowners and the broader community. This work culminated in the adoption of the Busselton City Centre Conceptual Plan (BCCCP) in January 2014 (provided at **Attachment A**).

Subsequently, the City has progressed various projects identified in the BCCCP including Amendment 1 (Omnibus 1) and draft Amendment 29 (Omnibus 4) to Local Planning Scheme 21. Amendment 1 (Gazetted on 4 August 2017) introduced a range of significant changes to planning controls for the Busselton City Centre as well as a number of recommendations of the City's Local Commercial Planning Strategy and Local Cultural Planning Strategy, including the –

- i. Introduction of an RAC-3 coding to support residential diversity and mixed use development;
- ii. Introduction of a range of incentives (including increased plot ratio) to support mixed use development and increased density;
- iii. Introduction of Additional Use areas fringing the City Centre to provide low impact business/commercial opportunities and a transitional area between land uses in the centre and adjoining residential areas; and
- iv. Relaxation of building height controls.

Amendment 29 proposes provisions to be incorporated into the Scheme for the Busselton City and Dunsborough Town Centres, to provide guidance for development within a new 'Regional Centre' zone (for Busselton) and new 'Centre' zone (for Dunsborough) in place of the current 'Business' zone, and including new controls on drive-through facilities within the two centres. The provisions have been derived from existing City and State policies and relate to:

- Setbacks;
- Articulation;
- Cross-overs;
- Openings;
- Glazing;
- Minimum ceiling heights; and
- Signage.

At the time of writing this report, the Gazettal of Amendment 29 was imminent.

STATUTORY ENVIRONMENT

The key elements of the statutory environment relevant to the preparation of the Busselton ACP are set out in the *Planning and Development (Local Planning Schemes) Regulations 2015* and Local Planning Scheme 21. Each is discussed under appropriate subheadings.

Planning and Development (Local Planning Schemes) Regulations 2015

The preparation of an ACP should be consistent with the procedure set out in Schedule 2, Part 5 of the Regulations. The Regulations specify that an ACP may be prepared if required under a State Planning Policy or where the WAPC considers it necessary for the purposes of orderly and proper planning. The City sought the consent of the WAPC to prepare an ACP for the Busselton City Centre and received endorsement on 23 September 2016.

Local Planning Scheme 21

The area to be included within the proposed Busselton ACP is provided at **Attachment B**. The proposed Busselton ACP area is generally bound by Peel Terrace, West Street, Marine Terrace and Brown Street and includes land currently zoned 'Business' (noting that Gazettal of Amendment 29 will change the zoning to 'Regional Centre'), 'Reserve for Public Purposes' and 'Reserve for Recreation'. The 'Business' zoned land has a residential density coding of R-AC3.

The proposed UDG will be prepared as a local planning policy in accordance with Part 2, deemed provisions of the Regulations 2015.

RELEVANT PLANS AND POLICIES

The key policy implications with respect to the proposal are set out in the following and are discussed below under appropriate subheadings –

- i. State Planning Policy 7.0 Design of the Built Environment (2019)
- ii. Liveable Neighbourhoods 2009 (draft 2015)
- iii. Draft City of Busselton Local Planning Strategy (2016)
- iv. Local Commercial Planning Strategy (2011)
- v. Busselton City Centre Conceptual Plan (2014)

State Planning Policy 7.0 – Design of the Built Environment

SPP 7.0 is the lead policy that establishes the requirement for design quality across the whole built environment to be considered as part of assessing planning proposals and will be applied to the preparation of the Busselton ACP.

SPP 7.0 (and supporting policies) apply to and provide guidance for apartment (multiple dwellings) development and residential components of mixed use development. This type of development is anticipated to become more prevalent within the Busselton City Centre subsequent to the introduction of favourable provisions in the Scheme. SPP 7.0 excludes general commercial development and the City's local planning framework will need to specifically address this element of the City Centre.

Liveable Neighbourhoods 2009 (draft 2015)

Liveable Neighbourhoods (LN) is a policy of the WAPC and sets out extensive planning direction relevant to consideration of proposed urban development. LN currently exists in two relevant forms, the adopted 2009 version (LN 2009) and the draft 2015 version (LN 2015) which has been advertised and should be 'seriously entertained'. Whilst LN generally applies to structure plans (and other subsidiary planning instruments such as activity centre plans and local development plans) and applications for subdivision approval, it does set out the WAPC overall direction for planning of urban areas, including urban design, and therefore provides useful advice when considering urban design requirements for the Scheme.

Draft City of Busselton Local Planning Strategy (2016)

The draft City of Busselton Local Planning Strategy (LPS) was adopted by the Council for final approval in September 2016 and is currently pending endorsement from the WAPC.

Theme 2 of the LPS 'Activity centres and economy' includes the following relevant objective and strategy –

Objective (d) – "The continued growth of the Busselton City Centre and the Dunsborough Town Centre as the main centres of the economic, social and cultural life of the District."

Strategy (c) – "Support and proactively plan for activity centre development as set out in the established activity centre framework , with activity centres, including new activity centres and significant expansions of existing activity centres, to be developed as centres of the social and cultural life of their communities and not just as shopping centres. All new activity centres and significant expansion of existing activity centres shall be accompanied by an 'Activity Centre Plan' and 'Retail Sustainability Assessment' and be developed along predominantly 'main-street' lines, with activated public streets and high levels of pedestrian amenity, with a mix of public spaces (parks and piazzas), shop, office, café/restaurant/bar/entertainment, tourism and community uses. Opportunities for delivery of medium or high density housing and tourist accommodation within and around all activity centres shall be pro-actively planned for."

Strategy (d) – "Significant office development should be located within or adjacent to the Busselton City Centre, Dunsborough Town Centre of Ambergate North Town Centre."

State Planning Policy 4.2 – Activity Centres for Perth and Peel (SPP 4.2)

While not directly applicable, SPP 4.2 serves as a useful reference for the preparation of an ACP for the Busselton City Centre as it identifies the range of planning considerations relevant to activity centres and the general policy position of the WA Planning Commission.

SPP 4.2 provides recommendations on such matters as the desirable hierarchy of centres, the integration of infrastructure and services, the concentration of commercial activities, and the assessment of retail needs and sustainability.

The preparation of an ACP and UDG for the Busselton City Centre will occur in general alignment with the principles of SPP 4.2.

Local Planning Policy 4B – Busselton Town Centre Urban Design Provisions (LPP 4B)

LPP 4B is an existing policy that provides development standards and design guidelines for the Busselton City Centre. The policy contains a range of principles that generally reflect good urban design but there is scope to update and expand the policy as part of the overall Busselton ACP project.

FINANCIAL IMPLICATIONS

The Busselton ACP project will be coordinated and substantially delivered in-house. Some limited specialised consultancy services will be required that is not realistically available in-house, such as retail/commercial analysis, transport and parking studies and potentially valuations and legal advice. Consideration of this has been included as part of the Strategic Planning Business Plan 2019-20/2022-23 and the 2019/20 budget.

LONG-TERM FINANCIAL PLAN IMPLICATIONS

There are no long term financial plan implications associated with the officer recommendation.

STRATEGIC COMMUNITY OBJECTIVES

Officers consider that the recommendation of this report reflects community objective 2.3 of the Strategic Community Plan 2017 –

- *Creative urban design that produces vibrant, mixed-use town centres and public spaces.*
 - e) Continue to revitalise and activate the Busselton and Dunsborough town centres.'

Proactively planning for the revitalisation and activation of the Busselton City Centre underpins a range of other City priorities such as the development of attractive community places and supporting the development, promotion and success of local businesses.

RISK ASSESSMENT

Officers have undertaken an assessment of the potential implications of carrying out the Officer Recommendation using the City's risk assessment framework. The assessment identifies 'downside' risks only, rather than 'upside' risks as well. The implementation of the Officer Recommendation will involve endorsement of the preparation of an ACP and urban design guidelines for the Busselton City Centre. In this regard, there are no significant risks identified.

CONSULTATION

The requirement to advertise a draft ACP is set out in the *Planning and Development (Local Planning Schemes) Regulations 2015*. Advertising is required, along with referral to relevant government agencies and advice to the WAPC. A draft ACP would be advertised for a minimum of 28 days.

The requirement to advertise a proposed local planning policy (the City's preferred format for UDG) is outlined in the Regulations. A proposed local planning policy is to be made available for public comment for a minimum of 21 days.

Two internal workshops have already been held for relevant staff and Councillors.

Officers propose to undertake preliminary consultation during the initial preparation and drafting phases as follows –

- Consult with the Economic Development Working Group sub-committee of the City's Economic Development Taskforce in order to ensure alignment of objectives, identify relevant issues and potentially to provide ongoing project reference;
- Meet with the Busselton Chamber of Commerce and Industry to brief the group on the project and identify common aspirations and issues of importance.

Formal public consultation with our community and stakeholders is proposed to include:

- Consultation with focus groups;
- Public workshops;
- Newspaper advertising;
- Website notification and engagement via 'Your Say'; and
- Notification (via letter) of directly affected land and business owners.

Other avenues of public consultation may also be identified as the project is progressed.

Responses received through the public consultation process will be considered in the finalising of the proposed ACP and UDG, which is expected to be submitted to the Council for consideration and endorsement in late 2020.

OFFICER COMMENT

In support of the recently introduced Scheme provisions in gazetted Amendment 1, and those proposed in Amendment 29, the preparation of an ACP and UDG is to be undertaken in order to provide guidance and direction for the future development of the Busselton City Centre. Officers consider this to be the next step in considering and addressing future land use and development opportunities and improvements to help bring greater activation and vibrancy to our City Centre, along with greater diversity, connectivity, interest, attractiveness and local business success.

The principal purpose of the ACP is to provide guidance and direction for better management and integration of traffic, parking, laneway and pedestrian networks as well as desirable urban forms in the interface between private development and the public realm and the most appropriate planning controls and incentives through which these can be provided.

The proposed ACP will also include consideration and assessment of -

- Better management and integration of traffic, parking, laneway and pedestrian networks and opportunities;
- Strategies to support and encourage the introduction of diverse residential housing opportunities into the City Centre, especially through apartment development above active commercial street frontages;
- Future community infrastructure and servicing requirements and the function and utilisation of publicly managed land;
- Strategies to support economic diversity and robustness in the local commercial sectors; and
- Strategies to support better engagement and communication, energy and interest in the utilisation of streetscapes, public areas (including place-making opportunities) and more diverse built design and structural outcomes.

The ACP will effectively supersede the BCCCP and will be prepared with a finer level of detail, be more orientated towards providing guidance for new development on private land, and will carry a greater level of statutory weight. The ACP will consider significant recent planning documents such as the draft LPS and relevant statutory and policy decisions.

The preparation of the ACP will consider the general matters set out in the Regulations 2015, where relevant to an existing and established centre, including reporting on the attributes and context of the Busselton City Centre and expectations for its population and commercial growth and development.

The Busselton ACP project will also focus on reviewing the scope and content of Local Planning Policy 4B - Busselton Town Centre Urban Design Provisions (LPP 4B) to supplement the provisions and controls to be incorporated in the Scheme.

CONCLUSION

The proposed preparation of an ACP and accompanying UDG for the Busselton City Centre is seen as a logical and necessary step towards providing a local planning framework that gives appropriate guidance and direction for future development. The support of the Council for initiating this process is recommended.

OPTIONS

The Council may consider other options, including:

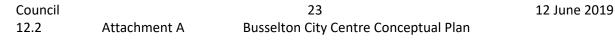
- 1. Not progressing the preparation of an ACP, UDG, or both at this time for reasons to be identified.
- 2. Providing specific direction on the matters to be considered within the proposed ACP and/or UDG.

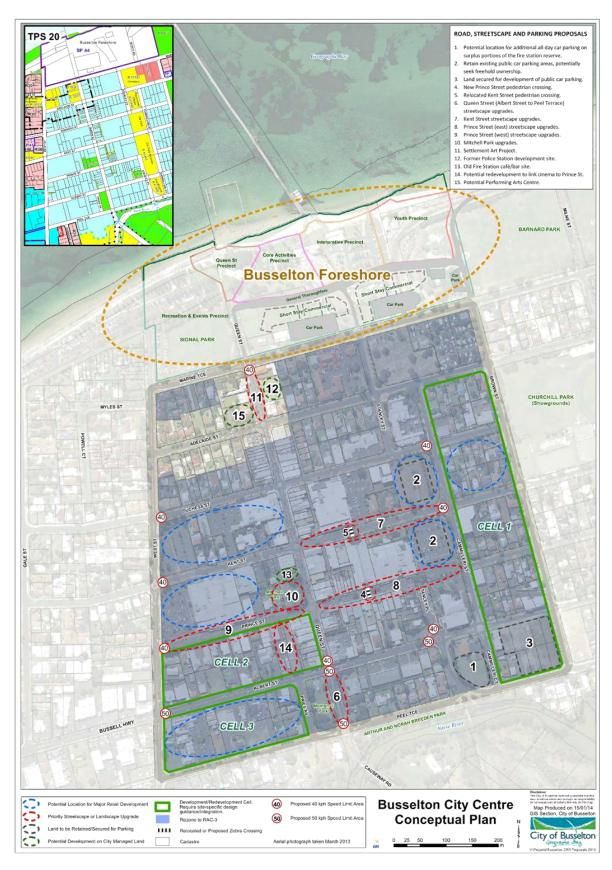
TIMELINE FOR IMPLEMENTATION OF OFFICER RECOMMENDATION

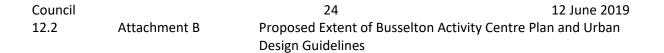
Should the Officer Recommendation be supported, preliminary consultation, scoping of consultancy requirements for technical assessments and initial drafting as outlined in this report will commence within two months of the Council's resolution.

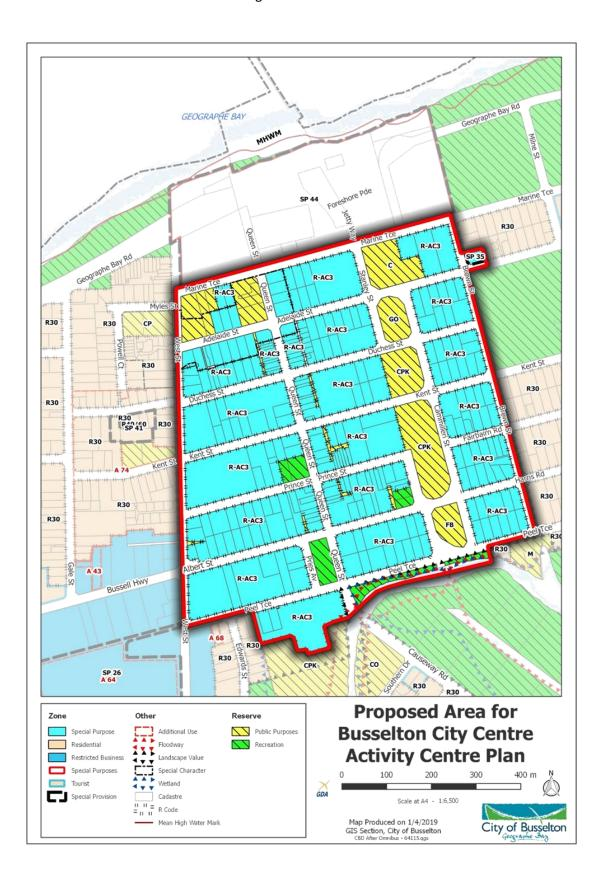
COMMITTEE RECOMMENDATION AND OFFICER RECOMMENDATION

That the Council endorses the preparation of an Activity Centre Plan and Urban Design Guidelines (as a Local Planning Policy) for the Busselton City Centre, as proposed.









12.3 <u>Finance Committee - 16/05/2019 - BUDGET AMENDMENT REQUEST / REVIEW</u>

SUBJECT INDEX: STRATEGIC OBJECTIVE:	Budget Planning and Reporting Governance systems, process and practices are responsible, ethical and transparent.
BUSINESS UNIT:	Finance and Corporate Services
ACTIVITY UNIT:	Finance and Corporate Services
REPORTING OFFICER:	Acting Manager Financial Services - Jeffrey Corker
AUTHORISING OFFICER:	Director Finance and Corporate Services - Tony Nottle
VOTING REQUIREMENT:	Absolute Majority
ATTACHMENTS:	

This item was considered by the Finance Committee at its meeting on 16 May 2019, the recommendations from which have been included in this report.

PRÉCIS

This report seeks recommendation of the Finance Committee to Council for the approval of budget amendments as detailed in this report. Adoption of the Officers recommendation will result in no change to the City's current amended budgeted surplus position of \$0.

BACKGROUND

Council adopted its 2018/2019 municipal budget on Wednesday, 25 July 2018 with a balanced budget position.

Since this time Council has been advised of certain expense changes that have impacted the original budget and Council is now being asked to consider budget amendments for the following key areas/projects:

1. Port Geographe Capital Works

STATUTORY ENVIRONMENT

Section 6.8 of the *Local Government Act 1995* refers to expenditure from the municipal fund that is not included in the annual budget. In the context of this report, where no budget allocation exists, expenditure is not to be incurred until such time as it is authorised in advance, by an absolute majority decision of the Council.

RELEVANT PLANS AND POLICIES

There are multiple plans and policies that support the proposed budget amendments.

FINANCIAL IMPLICATIONS

Budget amendments being sought will result in no change to Council's budget surplus position of \$0.

LONG-TERM FINANCIAL PLAN IMPLICATIONS

There are no Long Term Financial Plan implications in relation to this item.

STRATEGIC COMMUNITY OBJECTIVES

This matter principally aligns with Key Goal Area 6 – 'Leadership' and more specifically Community Objective 6.1 - 'Governance systems, process and practices are responsible, ethical and transparent'.

RISK ASSESSMENT

There is a risk to the City, as there is with all projects undertaken, that the final cost could exceed budget. If this looks to be the case Council will be notified so a suitable offset / project scope back can be identified.

CONSULTATION

No external consultation was considered necessary in relation to the budget amendments.

OFFICER COMMENT

The Officer recommends the following requested budget amendment to the Finance Committee for consideration and recommendation to Council.

1. Port Geographe Capital Works

Council allocated funds within the 2018/19 budget to undertake a number of significant capital upgrade projects with Port Geographe totalling \$886,241 as follows:

Cost Code	Project	Budget
C3157	Layman Road Native Tree Planting	\$33,158
C3158	Casuarina Replacement	\$21,100
C3159	Burgee Cove POS Upgrade	\$92,543
C3160	Lanyard Boulevard / Layman Road POS Upgrade	\$286,513
C3163	Minor Repairs	\$30,000
C3164/3187	Reticulation Upgrade Scheme to Bore Water	\$397,927
C3188	General Tree Planting and Replacement	\$25,000

It has been identified that there will be an overspend of approximately \$21,822.92 across the 7 projects, with the following contributing to this amount:

- \$34,298.54 in contract variations within the Burgee and Lanyard POS's upgrades, additional works included the installation of concrete edging to formal garden beds, mulching of revegetation areas, installation of additional bollards and minor modifications to the irrigation system which were not identified in the original scope of works. These works were considered essential as they will reduce the ongoing maintenance requirements and add to the overall success of the projects.
- \$26,000 in additional trenching, under road boring and reinstatement costs associated with the installation of new mainline through Port Geographe as part of the scheme to bore conversion.
- These have been offset by the fact that only half of the maintenance period will be delivered this financial year and the remaining allowance will fund a portion of the overspend.

It is the relevant Officer's recommendation that to manage the anticipated overspend at Port Geographe that an amount of \$21,822.92 be transferred from the Port Geographe Reserve and that the expense budgets for C3160 and C3187 be amended to allow for the increased cost.

Planned Expenditure Item

Officers propose that the 2018/2019 adopted budget be amended to reflect the following funding changes, shown in Table 1.

Table 1:

Cost Code	Description	Current Budget	Change	Resulting Proposed Amended Budget
Expenditure				
545-C3160-3280-0000	Lanyard Boulevard / Layman Rd POS Upgrade	65,000	1,823	66,823
545-C3187-3280-0000	Reticulation Upgrade Scheme to Bore Water	286,513	20,000	306,513
Income				
Equity Transfer (Reserve 122)	Port Geographe Development Reserve	-1,125,591	-21,823	-1,147,414
	Net Total	-774,078	0	-774,078

CONCLUSION

Council's approval is sought to amend the budget as per the details contained in this report. Upon approval the proposed works will be planned, organised and completed.

OPTIONS

The Council could decide not to go ahead with any or all of the proposed budget amendment requests.

TIMELINE FOR IMPLEMENTATION OF OFFICER RECOMMENDATION

Should the Officer Recommendation be endorsed, the associated budget amendment will be processed within a month of being approved.

COMMITTEE RECOMMENDATION AND OFFICER RECOMMENDATION

That Council endorse the request budget amendment outlined in Table 1 below resulting in no change to an amended budget surplus position of \$0.

Table 1:

Cost Code	Description	Current Budget	Change	Resulting Proposed Amended Budget
Expenditure				
545-C3160-3280-0000	Lanyard Boulevard / Layman Rd POS Upgrade	65,000	1,823	66,823
545-C3187-3280-0000	Reticulation Upgrade Scheme to Bore Water	286,513	20,000	306,513
Income				
Equity Transfer (Reserve 122)	Port Geographe Development Reserve	-1,125,591	-21,823	-1,147,414
	Net Total	-774,078	0	-774,078

12.4	Finance Committee - 16/05/2019 - FINANCIAL ACTIVITY STATEMENTS - PERIOD ENDING 30
	<u>APRIL 2019</u>

SUBJECT INDEX:	Budget Planning and Reporting		
STRATEGIC OBJECTIVE:	Governance systems, process and practices are responsible, ethical and transparent.		
BUSINESS UNIT:	Finance and Co	rporate Services	
ACTIVITY UNIT:	Financial Servic	es	
REPORTING OFFICER:	Acting Manage	r Financial Services - Jeffrey Corker	
AUTHORISING OFFICER:	Director Finance	e and Corporate Services - Tony Nottle	
VOTING REQUIREMENT:	Absolute Major	rity	
ATTACHMENTS:	Attachment A Statement of Financial Activity - Period Ended 30 April 2019 1		
	Attachment B	Investment Report for Month Ending 30 April 2019	

This item was considered by the Finance Committee at its meeting on 16 May 2019, the recommendations from which have been included in this report.

PRÉCIS

Pursuant to Section 6.4 of the Local Government Act ('the Act') and Regulation 34(4) of the Local Government (Financial Management) Regulations ('the Regulations'), a local government is to prepare, on a monthly basis, a statement of financial activity that reports on the City's financial performance in relation to its adopted / amended budget.

This report has been compiled to fulfil the statutory reporting requirements of the Act and associated Regulations, whilst also providing the Council with an overview of the City's financial performance on a year to date basis for the period ending 30 April 2019.

BACKGROUND

The Regulations detail the form and manner in which financial activity statements are to be presented to the Council on a monthly basis; and are to include the following:

- Annual budget estimates
- Budget estimates to the end of the month in which the statement relates
- Actual amounts of revenue and expenditure to the end of the month in which the statement relates
- Material variances between budget estimates and actual revenue/ expenditure/ (including an explanation of any material variances)
- The net current assets at the end of the month to which the statement relates (including an explanation of the composition of the net current position)

Additionally, and pursuant to Regulation 34(5) of the Regulations, a local government is required to adopt a material variance reporting threshold in each financial year. At its meeting of 25 July 2018, the Council adopted (C1807/138) the following material variance reporting threshold for the 2018/19 financial year:

"That pursuant to Regulation 34(5) of the Local Government (Financial Management) Regulations, the Council adopts a material variance reporting threshold with respect to financial activity statement reporting for the 2018/19 financial year as follows:

- Variances equal to or greater than 10% of the year to date budget amount as detailed in the Income Statement by Nature and Type/ Statement of Financial Activity report, however variances due to timing differences and/or seasonal adjustments are to be reported on a quarterly basis; and
- Reporting of variances only applies for amounts greater than \$25,000."

STATUTORY ENVIRONMENT

Section 6.4 of the Act and Regulation 34 of the Regulations detail the form and manner in which a local government is to prepare financial activity statements.

RELEVANT PLANS AND POLICIES

There are no plans or policies directly relevant to this matter.

FINANCIAL IMPLICATIONS

Any financial implications are detailed within the context of this report.

LONG-TERM FINANCIAL PLAN IMPLICATIONS

Any long term financial implications are detailed within the context of this report.

STRATEGIC COMMUNITY OBJECTIVES

This matter principally aligns with Key Goal Area 6 – 'Leadership' and more specifically Community Objective 6.1 - 'Governance systems, process and practices are responsible, ethical and transparent'. The achievement of the above is underpinned by the Council strategy to 'ensure the long term financial sustainability of Council through effective financial management'.

RISK ASSESSMENT

Risk assessments have been previously completed in relation to a number of 'higher level' financial matters, including timely and accurate financial reporting to enable the Council to make fully informed financial decisions. The completion of the monthly Financial Activity Statement report is a control that assists in addressing this risk.

CONSULTATION

Consultation is not applicable in relation to this matter.

OFFICER COMMENT

In order to fulfil statutory reporting requirements, and to provide the Council with a synopsis of the City's overall financial performance on a full year basis, the following financial reports are attached here to:

Statement of Financial Activity

This report provides details of the City's operating revenues and expenditures on a year to date basis, by nature and type (i.e. description). The report has been further extrapolated to include details of non-cash adjustments and capital revenues and expenditures, to identify the City's net current position; which reconciles with that reflected in the associated Net Current Position report.

Net Current Position

This report provides details of the composition of the net current asset position on a full year basis, and reconciles with the net current position as per the Statement of Financial Activity.

Capital Acquisition Report

This report provides full year budget performance (by line item) in respect of the following capital expenditure activities:

- Land and Buildings
- Plant and Equipment
- Furniture and Equipment
- Infrastructure

Reserve Movements Report

This report provides summary details of transfers to and from reserve funds, and also associated interest earnings on reserve funds, on a full year basis.

Additional reports and/or charts are also provided as required to further supplement the information comprised within the statutory financial reports.

COMMENTS ON FINANCIAL ACTIVITY TO 30 APRIL 2019

The Statement of Financial Activity for the period ending 30 April 2019 shows a better than expected Net Current Position "Surplus" of \$5.2M being \$9.5M higher than year to date amended budget of - \$4.3M.

The following summarises the major variances in accordance with *Council's adopted material variance reporting threshold* that collectively make up the above difference:

Description	2018/2019 Actual	2018/2019 Amended Budget YTD	2018/2019 Amended Budget	2018/19 YTD Bud Variance	2018/19 YTD Bud Variance
	\$	\$	\$	%	\$
Revenue from Ordinary Activ	ities				
Other Revenue	1,046,214	302,916	362,981	245.38%	743,298
Profit on Asset Disposal	100,283	82,137	82,137	22.09%	18,146
Expenses from Ordinary Activ	vities				
Materials & Contracts	(12,833,940)	(16,299,732)	(19,834,500)	21.26%	3,465,792
Depreciation	(18,405,135)	(15,916,080)	(19,070,922)	-15.64%	(2,489,055)
Insurance Expenses	(713,980)	(589,743)	(698,808)	-21.07%	(124,237)
Other Expenditure	(2,402,996)	(3,984,970)	(4,862,439)	39.70%	1,581,974
Allocations	1,616,284	1,426,553	1,723,162	-13.30%	189,731
Non-Operating Grants,					
Subsidies and Contributions	3,556,391	15,867,748	32,471,094	-77.59%	(12,311,357)
Capital Revenue & (Expenditu	ure)				
Land & Buildings	(1,019,174)	(15,065,019)	(17,986,501)	93.23%	14,045,845
Plant & Equipment	(2,199,023)	(5,191,100)	(6,900,100)	57.64%	2,992,077
Furniture & Equipment	(287,164)	(734,967)	(890,640)	60.93%	447,803
Infrastructure	(17,753,366)	(30,754,407)	(37,644,708)	42.27%	13,001,041
Proceeds from Sale of Assets	696,180	915,150	1,045,950	-23.93%	(218,970
Proceeds from New Loans	0	3,150,000	3,150,000	-100.00%	(3,150,000
Advances to Com. Groups	0	(150,000)	(150,000)	100.00%	150,000
Transfer to Restricted Assets	(1,010,424)	(459,660)	(551,000)	-119.82%	(550,764

Transfer from Restricted Assets	7,697,118	10,759,680	14,530,252	-28.46%	(3,062,562)
Transfer from Reserves	3,106,401	11,825,440	27,075,171	-73.73%	(8,719,039)

Revenue from Ordinary Activities:

YTD actual income from ordinary activities is \$1.07M more than expected when compared to YTD budget with the three items meeting the material variance reporting threshold being;

- 1. Other Revenue is \$743k better than YTD budget. In part this variance is due to better than expected returns on the sale of scrap metal by \$240k. IT lease buybacks reflect additional income of \$544k which is offset by additional expenses in the IT leasing account 3381.
- Profit on asset disposal is \$18k better than YTD budget. This line item is an accounting book entry to recognise profit on asset disposal and as a consequence will not affect the City's "cash" position.

Expenses from Ordinary Activities

Expenditure from ordinary activities, excluding depreciation, is \$3.7M less than expected when compared to YTD budget with the following items meeting the material variance reporting threshold.

Materials and Contracts:

The main items affected are listed below:

Cost Code	Cost Code Description / GL Activity	Variance YTD \$		
Finance and Co	orporate Services			
10250	Information & Communication Technology Services	(551,483)		
10300	Records	29,911		
10251	Business Systems	58,504		
10500	Legal and Compliance Services	83,995		
Community an	nd Commercial Services			
10540	Recreation Administration	29,750		
B1361	YCAB (Youth Precinct Foreshore)	34,070		
10630	Property and Business Development	36,012		
10591	Geographe Leisure Centre	38,971		
11151	Airport Operations	39,956		
10590	Naturaliste Community Centre	60,925		
10380	Busselton Library	81,477		
10600	Busselton Jetty Tourist Park	85,319		
Planning and Development Services				
10925	Preventative Services - CLAG	27,521		
10931	Protective Burning & Firebreaks-Reserves 4			
10820	Strategic Planning 77,3			
10830	Environmental Management Administration 105,1			
11170	Meelup Regional Park 1			

Cost Code	Cost Code Description / GL Activity	Variance YTD \$
Engineering a	nd Works Services	
		(77.4.47)
12620	Rural-Tree Pruning	(80,140)
G0030	Busselton Transfer Station	(39,459)
C8500	Cycle Ways Maintenance Busselton	(32,802)
G0031	Dunsborough Waste Facility	(32,237)
10115	Major Projects Administration	26,478
11162	Busselton Jetty - Underwater Observatory	30,649
G0010	Domestic Recycling Collections	31,391
F9999	Footpaths Maintenance	34,531
G0034	External Waste Disposal	37,768
11108	Rural Intersection (Lighting) Compliance	41,634
G0042	BTS External Restoration Works	43,438
B1000	Administration Building- 2-16 Southern Drive	45,294
G0033	Green Waste	46,131
11106	Street Lighting Installations	47,270
12600	Street & Drain Cleaning	49,765
A6004	Pedestrian Bridge (Port Geographe)	53,330
B1514	Asbestos Removal & Replacement	62,500
G0032	Rubbish Sites Development	83,330
11301	Regional Waste Management Administration	100,000
A9999	Miscellaneous Bridge Maintenance	103,926
11101	Engineering Services Administration	114,394
11160	Busselton Jetty	647,434
B1401	Old Butter Factory	804,081
R0301	Cultural Precinct Queen Street	26,670
R0750	Barnard Park Ovals	27,263
R0822	Lavender Park (Provence)	28,627
R0821	Avignon Park (Provence)	30,421
R0820	Almond Green Park (Provence)	38,131
R2001	Tree Planting - Urban Verges	51,520
R0004	Busselton Foreshore Precinct (not including Skate Park)	83,515
5280	Transport - Fleet Management	211,143

Depreciation:

There is an overall variance in depreciation of \$2.5M, however it should be noted that this is a noncash item and does not impact on the City's surplus position. The variance can be attributed to Fair Valuation of infrastructure assets being completed post budget adoption and the increase in valuation was unable to be included in the 2018/2019 budget.

Insurance:

There is a year to date variance in insurance costs of \$124K. This is a timing issue only which relates to the fleet management business unit insurance budget being projected to occur in period 12 (i.e. June) whereas the actual expenditure was incurred in period 1 (i.e. July).

Other Expenditure:

There is an YTD variance in other costs of \$1.6M less than year to date budget. The main items affected are listed below:

Cost Code	Cost Code Description / GL Activity	Variance YTD		
Executive Services				
10001	Executive Services	29,883		
Finance and	Corporate Services			
10618	Winderlup Court Aged Housing	47,302		
10700	Public Relations	55,726		
10151	Rates Administration	63,894		
10000	Members of Council	74,220		
Community	and Commercial Services			
12631	Peel Terrace Building & Surrounds	(33,216)		
10547	Iron Man	(31,670)		
10540	Recreation Administration	28,675		
10548	Half Iron	38,500		
10530	Community Services Administration	100,572		
11156	Airport Development Operations	1,250,000		
Planning and	d Development Services			
10942	Bushfire Risk Management Planning - DFES	(39,283)		
10805	Planning Administration	41,410		
Engineering	and Works Services			
G0042	BTS External Restoration Works	(191,045)		
11160	Busselton Jetty			
B1223	Micro Brewery - Public Ablution	100,000		

With regard to the \$1.25M variance associated with the Airport marketing incentive, it is not anticipated that this expense will be incurred this year. However this will not constitute a saving as this cost is reserve backed, hence if expenditure is not incurred then then it follows that the transfer from reserve will also not be processed. All other items above have been classified as timing differences.

Non-Operating Grants, Subsidies and Contributions:

Non-Operating Grants, Subsidies and Contributions are less than YTD budget by \$12.3M with the main items impacting on the above result being the timing of the receipt of funding which is also offset with less than anticipated expenditure at this time:

Cost Code	Cost Code Description	Variance YTD			
Finance and Cor	porate Services				
10250	IT Capital Grant - CCTV at NCC	140,044			
10240	Contributions to Works	(138,330)			
10239	Contributions Community Facilities	(1,039,234)			
Community and	Community and Commercial Services				
10900	Cultural Planning - Donated Assets 37				
C6099 & 6086	Airport Development - Project Expenses (Net)	(8,271,053)			
	•				

Cost Code	Cost Code Description	Variance YTD
Planning and De	evelopment Services	•
B9109	Hithergreen Building Renovations	(68,886)
B1013	Dunsborough Bushfire Brigade	(178,300)
B9112	Ambergate Bushfire Brigade Shed	(300,760)
B1015	Hithergreen District Bushfire Brigade	(465,200)
B1026	Yallingup Rural Bushfire Brigade	(597,600)
Engineering and	Works Services	
D0017	Chain Avenue - Drainage Works	(39,000)
C2512	Sand Re-Nourishment	(55,000)
S0069	Peel Terrace (Brown Street Intersection Upgrades)	(72,223)
C2523	Broadwater Beach Coastal Protection Stage 1 of 4	(75,000)
C3150	Busselton Foreshore Stage 3: Toddler's Playground	(91,631)
F1018	Dunsborough Cycleway CBD to Our Lady of the Cape School	(119,170)
C2528	Craig Street Groyne and Sea Wall	(125,000)
S0035	Strelly Street / Barlee Street Roundabout	(130,000)
C0049	Port Geographe Marina Car Parking	(143,130)
S0064	Peel Terrace (Stanley PI/Cammilleri St Intersection Upgrade)	(144,447)
S0051	Causeway Road / Rosemary Drive Roundabout	(216,670)
C3168	Busselton Foreshore Jetty Precinct	(308,221)

Capital Expenditure

As at 30 April 2019, there is a variance of -59% or -\$30.4M in total capital expenditure with YTD actual at -\$21.3M against YTD budget of -\$51.7M.

The airport development makes up for \$12.9M (main variance relates to the Airport Terminal \$10.8M), Busselton Tennis Club – Infrastructure \$1.4M, Plant and Equipment \$3M, Council Roads Initiative projects \$1.26M, Eastern Link - Busselton Traffic Study \$2.3M, Dunsborough Land Purchase Parking \$1.3M, Main Roads projects \$1.5M, Parks, Gardens and Reserves \$780K, Sanitation Infrastructure \$1.1M, Beach Restoration \$1.1M, Busselton Senior Citizens \$615K, Dunsborough Cycleway CBD to Our Lady of the Cape School \$221K, Furniture and Equipment \$448K, Busselton Jetty Tourist Park Upgrade \$214K, Beach Front Infrastructure \$72K, GLC - Pool Relining \$50K, Energy Efficiency Initiatives (Various Buildings) \$79K, Boat Ramp Construction \$259K, and Major Projects Lou Weston Oval \$567K and Busselton Foreshore \$1.6M.

These items of under expenditure also assists in explaining the above current YTD shortfall in Non-Operating Grants.

The attachments to this report include detailed listings of the following capital expenditure (project) items, to assist in reviewing specific variances.

Proceeds from Loans/ Advances to Community Groups

As at 30 April 2019, there is a variance of \$3.15M which relates to the budgeted drawdown of loans that as at this time is yet to occur. The two main loans to be raised are as follow;

- Busselton Tennis Club \$1.5M; and
- Air Freight Hub Stage 1 \$1.5M;

As at this time an application has been submitted to draw down both loans within May 2019 as the related expenditure has/ will be incurred. Hence, this variance is only a timing difference.

With regard to the self-supporting loan for community groups, it is not expected that this will occur, hence the contra entry "advances to community groups" as a consequence will also not be required. The transactions associated with self-supporting loans is ordinarily cost neutral to the City, therefore this transaction will have no effect on the City's net current position.

Investment Report

As at 30th April 2019 the value of the City's invested funds totalled \$73.95M, down from \$74.40M as at 31st March. The decrease is due to the withdrawal of funds from the Airport Development ANZ cash account as required to meet expenditure.

During the month of April five term deposits held with four different institutions totalling \$16.0M matured. All were renewed for a further 121 days at 2.37% (on average).

The balance of the 11am account (an intermediary account which offers immediate access to the funds compared to the term deposits and a higher rate of return compared to the cheque account) remained steady.

The balance of the Airport Development ANZ cash account reduced by \$465K with funds withdrawn to meet expenditure. The Airport Development fixed term deposit held at the WA Treasury Corp. (as required by the funding agreement) was renewed for a further 61 days at 1.57%

The RBA left official rates on hold during April and May. Future movements remain uncertain at this point, however as an indication of current sentiment financial markets have priced in a rate decrease at some stage in the coming months. This has resulted in the rates on offer for the renewal of maturing term deposits to be lower than previously available.

Chief Executive Officer – Corporate Credit Card

Details of monthly (March to April) transactions made on the Chief Executive Officer's corporate credit card are provided below to ensure there is appropriate oversight and awareness of credit card transactions made.

Date	Amount	Payee	Description
28-Mar-19	425.50	Trybooking LG	LGCOG EAA Meeting Registration
05-Apr-19	30.00	Sticky Tickets	Budget Breakfast (Mayor)
08-Apr-19	115.12	Perth Airport Pty Ltd	Parking
08-Apr-19	820.00	Lexus of Perth	Tyres CEO Vehicle
08-Apr-19	12.00	Tokyo Station	Parking
08-Apr-19	9.09	CPP His Majesty's	Parking
10-Apr-19	185.00	Compasses Esplanade Hotel	Accommodation Port Hedland CME Meeting
10-Apr-19	196.00	Compasses Esplanade Hotel	Accommodation Port Hedland CME Meeting

*Funds debited against CEO Annual Professional Development Allowance as per employment Contract Agreement + Allocated against CEO Hospitality Expenses Allowance

CONCLUSION

As at 30 April 2019, the financial performance for the City of Busselton is considered satisfactory based on the information received from directorates and the recent budget review.

OPTIONS

The Statements of Financial Activity are presented in accordance with Section 6.4 of the Act and Regulation 34 of the Regulations and are to be received. Council may wish to make additional resolutions as a result of having received these reports.

TIMELINE FOR IMPLEMENTATION OF OFFICER RECOMMENDATION

Not Applicable

COMMITTEE RECOMMENDATION AND OFFICER RECOMMENDATION

That the Council receives the statutory financial activity statement reports for the period ending 30 April 2019, pursuant to Regulation 34(4) of the Local Government (Financial Management) Regulations.

Statement of Financial Activity

	2018/2019	2018/2019	2018/2019	2018/2019	2018/2019	2018/19
	Actual	Amended	Original	Amended	Original	YTD Bud (A)
	s	Budget YTD	Budget YTD	Budget	Budget	Variance %
Revenue from Ordinary Activities	\$	\$	\$	\$	\$	%
Rates	48,622,762	48,465,911	48,465,911	48,575,646	48,575,646	0.32%
Operating Grants, Subsidies and Contributions	3,844,416	3,697,370	2,450,484	5,032,780	3,747,650	3.98%
Fees & Charges	14,387,106	14,478,896	14,445,896	15,861,160	15,828,160	-0.63%
Other Revenue	1,046,214	302,916	277,675	362,981	337,740	245.38%
Interest Earnings	2,055,316	1,941,810	1,941,810	2,283,760	2,283,760	5.85%
	69,955,814	68,886,903	67,581,776	72,116,327	70,772,956	1.55%
Expenses from Ordinary Activities						
Employee Costs	(25,391,987)	(26,375,055)	(26,330,055)	(31,260,454)	(31,215,454)	3.73%
Materials & Contracts	(12,833,940)	(16,299,732)	(15,112,272)	(19,834,500)	(18,621,467)	21.26%
Utilities (Gas, Electricity, Water etc)	(2,029,321)	(2,140,345)	(2,140,345)	(2,569,240)	(2,569,240)	5.19%
Depreciation on non current assets Insurance Expenses	(18,405,135) (713,980)	(15,916,080) (589,743)	(15,916,080) (589,743)	(19,070,922) (698,808)	(19,070,922) (698,808)	-15.64% -21.07%
Other Expenditure	(2,402,996)	(3,984,970)	(3,876,809)	(4,862,439)	(4,770,041)	39.70%
Allocations	1,616,284	1,426,553	1,426,553	1,723,162	1,723,162	-13.30%
	(60,161,075)	(63,879,372)	(62,538,751)	(76,573,201)	(75,222,770)	5.82%
Remewines Cost Function						
Borrowings Cost Expense Interest Expenses	(1,022,878)	(1,091,841)	(1,091,841)	(1,374,387)	(1,374,387)	6.32%
	(1,022,878)	(1,091,841)	(1,091,841)	(1,374,387)	(1,374,387)	6.32%
Non-Operating Grants, Subsidies and Contributions	3,556,391	15,867,748	14,019,339	32,471,094	30,347,185	-77.59%
Profit on Asset Disposals	100,283	82,137	82,137	82,137	82,137	22.09%
Loss on Asset Disposals	(26,581)	(26,962)	(26,962)	(34,577)	(34,577)	1.41%
	3,630,093	15,922,923	14,074,514	32,518,654	30,394,745	-77.20%
Net Result	12,401,954	19,838,613	18,025,698	26,687,393	24,570,544	-37.49%
Adjustments for Non-cash Revenue & Expenditure						
Depreciation	18,405,135	15,916,080	15,916,080	19,070,922	19,070,922	
Donated Assets	(42,000)	(5,000)	(5,000)	(8,365,000)	(8,365,000)	
(Profit)/Loss on Sale of Assets	(73,702)	(55,175)	(55,175)	(47,560)	(47,560)	
Allocations & Other Adjustments	(1,273) 10,233	0	0	(105,000)	0	
Deferred Pensioner Movements (Non-current) Recording of Employee Benefit Provisions (NC)	10,255	0	0	0	0	
Deposit & Bonds Movements (cash backed NC)	(1,047,313)	õ	ő	ő	0	
Capital Revenue & (Expenditure)						
Land & Buildings	(1,019,174)	(15,065,019)	(14,721,480)	(17,986,501)	(17,618,620)	93.23%
Plant & Equipment	(2,199,023)	(5,191,100)	(3,930,000)	(6,900,100)	(5,363,500)	57.64%
Furniture & Equipment	(287,164)	(734,967)	(727,967)	(890,640)	(883,640)	60.93%
Infrastructure	(17,753,366)	(30,754,407)	(30,033,146)	(37,644,708)	(36,804,070)	42.27%
Proceeds from Sale of Assets	696,180	915,150	915,150	1,045,950	1,045,950	-23.93%
Proceeds from New Loans	0	3,150,000	3,150,000	3,150,000	3,150,000	-100.00%
Self Supporting Loans - Repayment of Principal	61,735	61,735	61,735	79,253	79,253	0.00%
Total Loan Repayments - Principal	(2,526,489)	(2,498,848)	(2,498,848)	(3,155,395)	(3,155,395)	-1.11%
Advances to Community Groups Transfer to Restricted Assets	0 (1,010,424)	(150,000) (459,660)	(150,000) (459,660)	(150,000) (551,000)	(150,000) (551,000)	100.00% -119.82%
Transfer for Restricted Assets	7,697,118	(459,660)	10,759,680	(551,000) 14,530,252	(551,000) 14,423,922	-119.82%
Transfer from Restricted Assets Transfer to Reserves	(14,743,227)	(15,364,319)	(15,279,114)	(19,354,328)	(19,269,123)	-28.46%
Transfer from Reserves	3,106,401	11,825,440	11,825,440	27,075,171	26,356,026	-73.73%
Opening Funds Surplus/ (Deficit)	3,511,291	3,511,291	3,511,291	3,511,291	3,511,291	
Net Current Position - Surplus / (Deficit)	5,186,892	(4,300,506)	(3,695,316)	0	0	

Net Current Position

	2018/19 Actual	2018/19 Amended Budget	2018/19 Original Budget	2017/18 Actual
NET CURRENT ASSETS	\$	\$	\$	\$
CURRENT ASSETS				
Cash - Unrestricted	2,591,527	1,577,000	1,577,000	4,885,287
Cash - Restricted	72,336,241	45,827,957	46,568,227	67,528,052
Sundry Debtors	1,171,172	2,800,000	2,800,000	3,078,872
Rates Outstanding - General	2,707,949	1,100,000	1,100,000	1,262,372
Stock on Hand	16,543	23,000	23,000	23,671
	78,823,432	51,327,957	52,068,227	76,778,254
LESS: CURRENT LIABILITIES Bank Overdraft Sundry Creditors	0 1,300,299	0 5,500,000	0 5,500,000	0 5,738,911
Performance Bonds	2,771,249	3,818,562	3,818,562	3,818,562
	4,071,548	9,318,562	9,318,562	9,557,473
Current Position (inclusive of Restricted Funds)	74,751,884	42,009,395	42,749,665	67,220,781
Add: Cash Backed Liabilities (Deposits & Bonds)	2,771,249	3,818,562	3,818,562	3,818,562
Less: Cash - Restricted Funds	(72,336,241)	(45,827,957)	(46,568,227)	(67,528,052)
NET CURRENT ASSET POSITION	5,186,892	0	0	3,511,291

Capital Acquisition Report

Property, Plant & Equipment, Infrastructure

	Description	2018/19 Actual	2018/19 Amended Budget YTD	2018/19 Original Budget YTD	2018/19 Amended Budget	2018/19 Original Budget	2018/19 Budget YTD Variance
> Prope	erty, Plant & Equipment	\$	\$	\$	\$	\$	%
	Land						
10610	Property Services Administration	0	50,000	50,000	100,000	100,000	-100.00
0930	Fire Prevention Council	170,000	200,000	200,000	200,000	200,000	-15.00
10970 11300	Parking Control Sanitation Waste Services Administration	0 50,000	1,300,000	1,300,000	1,300,000 50,000	1,300,000 50,000	-100.00
1.1.500	Janitation waste Jervices Administration	220,000	1,550,000	1,550,000	1,650,000	1,650,000	-85.81
	Buildings	220,000	1,330,000	1,530,000	1,030,000	1,030,000	-05.01
	Major Projects						
	Major Project - Busselton Foreshore						
89570	Foreshore East-Youth Precinct Community Youth Building/SLSC	9,190	10,590	10,590	12,710	12,710	-13.2
B9583 B9600	Railway House Old Vasse Lighthouse	18,010 2,600	15,300 0	15,300 0	18,360 220,000	18,360 220,000	17.72
	Major Project - Library Expansion	29,800	25,890	25,890	251,070	251,070	15.1
89516	Busselton Library Upgrade	0	9,000	9,000	11,000	11,000	-100.0
	-	0	9,000	9,000	11,000	11,000	-100.0
	Major Project - Administration Building			5,000	11,000	**/***	
B9010	Civic and Administration Centre Construction	18,519	79,160	79,160	95,000	95,000	-76.6
	– Buildings (Other)	18,519	79,160	79,160	95,000	95,000	-76.6
89109	Hithergreen Building Renovations	0	68,886 334,710	0 136,710	68,886	0 164,055	-100.0
B9112 B9113	Ambergate Bushfire Brigade Shed Vasse Bushfire Brigade Appliance Bay Facility	309,282 8,655	334,710	136,710	362,055 8,655	164,055	-7.6
B9114	Sussex BFB Concrete Apron	8,655	8,655	ō	8,655	0	0.0
B9300	Aged Housing Capital Improvements - Winderlup	69,782	85,000	50,000	95,000	60,000	-17.9
B9301 B9302	Aged Housing Capital Improvements - Harris Road Aged Housing Capital Improvements - Winderlup Court (City)	46,279 12,266	40,150 42,500	40,150 42,500	48,200 51,000	48,200 51,000	15. -71.
B9407	Busselton Senior Citizens	9,152	625,000	625,000	750,000	750,000	-98.
B9511	ArtGeo Building	0	60,830	60,830	73,000	73,000	-100.
89512	GLC Aerobic Additions / Sauna Room	13,125	30,000	30,000	30,000	30,000	-56.
B9517 B9528	GLC - Pool Relining GLC - Plant Room	0 41,775	50,000 52,350	50,000 52,350	50,000 57,819	50,000 57,819	-100.0
B9538	Weld Theatre	6,235	15,000	15,000	15,000	15,000	-58.4
B9556	NCC Upgrade	57,357	106,520	106,520	107,818	107,818	-46.1
B9588 B9591	Old Court House Building Upgrade Performing Arts Convention Centre	0 38,327	62,500 41,670	62,500 41,670	75,000 50,000	75,000 50,000	-100.0
89596	GLC Building Improvements	111,148	195,000	195,000	260,000	260,000	-43.0
B9604	Womens Change Facility Bovell	0	50,593	26,250	83,685	35,000	-100.0
B9605	Energy Efficiency Initiatives (Various Buildings	4,000	83,330	83,330	100,000	100,000	-95.2
B9716 B9717	Airport Terminal Stage 2 Airport Construction, Existing Terminal Upgrade	(24,308)	10,762,500 416,670	10,762,500 416,670	12,915,000 500,000	12,915,000 500,000	-100.2
B9804	Bsn Jetty Tourist Park Home	39,126	46,050	46,050	55,258	55,258	-15.0
89808	Busselton Jetty Tourist Park Upgrade	0	214,400	214,400	214,400	214,400	-100.0
	-	750,855	13,400,969	13,057,430	15,979,431	15,611,550	-94.4
	Total Buildings	799,174	13,515,019	13,171,480	16,336,501	15,968,620	-94.0
	Plant & Equipment						
10250	Information & Communication Technology Services	0	15,000	15,000	15,000	15,000	-100.0
10251 10360	Business Systems Customer Services	37,709 36,635	40,000 40,000	40,000 40,000	40,000 40,000	40,000 40,000	-5.7
10360	Customer Services Community & Commercial Services Support	47,995	50,000	50,000	50,000	50,000	-8.4
10530	Community Services Administration	37,605	40,000	40,000	40,000	40,000	-5.5
10630	Property and Business Development	31,292	35,000	35,000	35,000	35,000	-10.
10800	Planning Directorate Support	43,578	50,000	50,000	50,000	50,000	-12.
10808 10820	Compliance Services Strategic Planning	35,627 37,605	40,000 40,000	40,000 40,000	40,000 40,000	40,000 40,000	-10.9
10920	Environmental Health Services Administration	38,885	40,000	40,000	40,000	40,000	-2.1
10930	Fire Prevention Council	6,000	0	0	0	0	0.0
10940	Fire Prevention DFES	55,537	55,000	55,000	55,000	55,000	0.
0980	Other Law, Order & Public Safety	31,877	35,000	35,000	35,000	35,000	-8

Capital Acquisition Report

Property, Plant & Equipment, Infrastructure

		2018/ 19 Actual	2018/19 Amended Budget YTD	2018/19 Original Budget YTD	2018/19 Amended Budget	2018/19 Original Budaet	2018/19 Budget Y Variance
11000	Engineering & Works Services Support	55,000	50,000	50,000	50,000	50,000	10
1101	Engineering Services Administration	33,844	35,000	35,000	35,000	35,000	-3
1107	Engineering Services Design	34,071	35,000	35,000	35,000	35,000	-2
1156	Airport Development Operations	84,400	112,500	112,500	150,000	150,000	-24
1300	Sanitation Waste Services Administration	36,816	40,000	40,000	40,000	40,000	-7
1401	Transport - Workshop	3,495	105,000	105,000	111,000	111,000	-96
1401	Plant Purchases (P10)	462,418			1.947.000	1.927.000	-90
			1,172,000	1,152,000			
1403	Plant Purchases (P11)	259,479	689,500	689,500	805,500	805,500	-62
1404	Plant Purchases (P12)	692,627	996,000	996,000	1,470,000	1,470,000	-30
1407	P&E - P&G Smart Technologies	7,598	125,000	125,000	150,000	150,000	-93
1500	Operations Services Administration	72,658	110,000	110,000	110,000	110,000	-33
81013	Dunsborough Bushfire Brigade	0	178,300	0	178,300	0	-100
81015	Hithergreen District Bushfire Brigade	0	465,200	0	465,200	0	-100
31024	Wilyabrup Bushfire Brigade	0	0	0	178,300	0	0
31026	Yallingup Rural Bushfire Brigade	0	597,600	0	597,600	0	-100
81029	Busselton Branch SES	1,272	0	ő	97,200	ő	-100
50030			0	0	57,200	0	
	Busselton Transfer Station	7,500					
50031	Dunsborough Waste Facility	7,500	0	0	0	0	(
	-	2,199,023	5,191,100	3,930,000	6,900,100	5,363,500	-57
	Furniture & Office Equipment						
10250	Information & Communication Technology Services	19,594	38,650	38,650	46,400	46,400	-49
0251	Business Systems	147,732	215,380	215,380	258,500	258,500	-31
0530	Community Services Administration	0	4,170	4,170	5,000	5,000	-100
0590	Naturaliste Community Centre	0	8.057	8,057	16,110	16,110	-100
0591	Geographe Leisure Centre	12,700	56,340	56,340	63,600	63,600	-77
0625	Art Geo Administration	10,000	12,000	12,000	12,000	12,000	-16
0900	Cultural Planning	67,500	149,530	142,530	159,030	152,030	-54
1156				225,000	300,000	300,000	-86
	Airport Development Operations	29,637	225,000				
1160	Busselton Jetty	0	4,170	4,170	5,000	5,000	-100
1361	YCAB (Youth Precinct Foreshore)	0	21,670	21,670	25,000	25,000	-100
	-	287,164	734,967	727,967	890,640	883,640	-60
	Sub-Total Property, Plant & Equipment	3,505,361	20,991,086	19,379,447	25,777,241	23,865,760	-8
Infras	structure						
Infras	Major Project - Busselton Foreshore						
Infras		166,977	169,170	169,170	203,000	203,000	-1
0029	Major Project - Busselton Foreshore Queen West Foreshore Carpark						-1 -21
:0029 :3065	Major Project - Busselton Foreshore Queen West Foreshore Carpark Signal Park	47,379	60,000	60,000	72,000	72,000	-21
0029 3065 3094	Major Project - Busselton Foreshore Queen West Foreshore Carpark Signal Park Busselton Foreshore - Stage 3	47,379 23,191	60,000 172,735	60,000 239,700	72,000 220,672	72,000 287,637	-21 -86
0029 3065 3094 3112	Major Project - Busselton Foreshore Queen West Foreshore Carpark Signal Park Busselton Foreshore - Exercise Equipment	47,379 23,191 0	60,000 172,735 0	60,000 239,700 0	72,000 220,672 225,000	72,000 287,637 225,000	-21 -86
0029 3065 3094 3112 3113	Major Project - Busselton Foreshore Queen West Foreshore Carpark Signal Park Busselton Foreshore - Stage 3 Busselton Foreshore - Sterribe Equipment Busselton Foreshore - Exercise Equipment	47,379 23,191 0 1,824,510	60,000 172,735 0 3,219,080	60,000 239,700 0 3,219,080	72,000 220,672 225,000 3,862,894	72,000 287,637 225,000 3,862,894	-21 -86 () -43
0029 3065 3094 3112 3113 3150	Major Project - Busselton Foreshore Queen West Foreshore Carpark Signal Park Busselton Foreshore - Stage 3 Busselton Foreshore - Exercise Equipment Busselton Tennis Club - Infrastructure Busselton Tennis Club - Infrastructure	47,379 23,191 0 1,824,510 158,058	60,000 172,735 0 3,219,080 174,301	60,000 239,700 0 3,219,080 133,510	72,000 220,672 225,000 3,862,894 174,301	72,000 287,637 225,000 3,862,894 133,510	-21 -8((-4)
20029 23065 23094 23112 23113 23150 23168	Agior Project - Busselton Foreshore Queen West Foreshore Carpark Signal Park Busselton Foreshore - Stage 3 Busselton Foreshore - Exercise Equipment Busselton Foreshore - Exercise Guipment Busselton Foreshore Stage 3: Toddler's Playground Busselton Foreshore Jetty Precient	47,379 23,191 0 1,824,510 158,058 1,435,890	60,000 172,735 0 3,219,080 174,301 1,382,425	60,000 239,700 0 3,219,080 133,510 1,315,460	72,000 220,672 225,000 3,862,894 174,301 1,645,509	72,000 287,637 225,000 3,862,894 133,510 1,578,544	-21 -86 (0 -43
0029 3065 3094 3112 3113 3150	Major Project - Busselton Foreshore Queen West Foreshore Carpark Signal Park Busselton Foreshore - Stage 3 Busselton Foreshore - Exercise Equipment Busselton Tennis Club - Infrastructure Busselton Tennis Club - Infrastructure	47,379 23,191 0 1,824,510 158,058	60,000 172,735 0 3,219,080 174,301 1,382,425 10,410	60,000 239,700 0 3,219,080 133,510 1,315,460 10,410	72,000 220,672 225,000 3,862,894 174,301 1,645,509 12,500	72,000 287,637 225,000 3,862,894 133,510 1,578,544 12,500	-2: -8((-43 -5 -15
20029 23065 23094 23112 23113 23150 23168	Agior Project - Busselton Foreshore Queen West Foreshore Carpark Signal Park Busselton Foreshore - Stage 3 Busselton Foreshore - Exercise Equipment Busselton Foreshore - Exercise Guipment Busselton Foreshore Stage 3: Toddler's Playground Busselton Foreshore Jetty Precient	47,379 23,191 0 1,824,510 158,058 1,435,890	60,000 172,735 0 3,219,080 174,301 1,382,425	60,000 239,700 0 3,219,080 133,510 1,315,460	72,000 220,672 225,000 3,862,894 174,301 1,645,509	72,000 287,637 225,000 3,862,894 133,510 1,578,544	-2: -8((-43 -5 -15
00029 3065 3094 3112 3113 3150 3168 3179 3180	Queen West Foreshore Carpark Signal Park Busselton Foreshore - Stage 3 Busselton Foreshore - Exercise Equipment Busselton Tennis Club - Infrastructure Busselton Tennis Club - Infrastructure Busselton Tereshore Stage 3: Toddler's Playground Busselton Toreshore Jetty Precinct Jetty Precinct Bike Racks/Bin Enclosures Marine Tce Sword Planting	47,379 23,191 0 1,824,510 158,058 1,435,890 8,756 53,450	60,000 172,735 0 3,219,080 174,301 1,382,425 10,410 75,000	60,000 239,700 0 3,219,080 133,510 1,315,460 10,410 75,000	72,000 220,672 225,000 3,862,894 174,301 1,645,509 12,500 90,000	72,000 287,637 225,000 3,862,894 133,510 1,578,544 12,500 90,000	-2: -86 (-4: -5 -1: -25
00029 3065 3094 3112 3113 3150 3168 3179 3180 3181	Major Project - Busselton Foreshore Queen West Foreshore Carpark Signal Park Busselton Foreshore - Stage 3 Busselton Foreshore - Stercise Equipment Busselton Foreshore Stage 3: Toddler's Playground Busselton Foreshore Stage 3: Toddler's Playgroun	47,379 23,191 0 1,824,510 158,058 1,435,890 8,756 53,450 9,705	60,000 172,735 0 3,219,080 174,301 1,382,425 10,410	60,000 239,700 0 3,219,080 133,510 1,315,460 10,410	72,000 220,672 225,000 3,862,894 174,301 1,645,509 12,500 90,000 20,500	72,000 287,637 225,000 3,862,894 133,510 1,578,544 12,500 90,000 20,500	-2: -8(-4; -4; -1: -2(-4;
00029 3065 3094 3112 3113 3150 3168 3179 3180 3181 3182	Augor Project - Busselton Foreshore Queen West Foreshore Carpark Signal Park Busselton Foreshore - Exercise Equipment Busselton Tenshore - Exercise Equipment Busselton Tenshore - Exercise Equipment Busselton Tenshore - Stage 3: Ordeler's Playground Busselton Foreshore Stage 3: Ordeler's Playground Busselton Foreshore Stage 3: Ordeler's Playground Busselton Foreshore Jetty Precinct Jetty Precinct Bike Racks/Bin Enclosures Marine Tce Sword Planting Minor Capital Improvements, Fencing, Seating, Lighting etc Relocation of Veteran Car Club	47,379 23,191 0 1,824,510 158,058 1,435,890 8,756 53,450 9,705 3,000	60,000 172,735 0 3,219,080 174,301 1,382,425 10,410 75,000 17,080 0	60,000 239,700 0 3,219,080 133,510 1,315,460 10,410 75,000 17,080 0	72,000 220,672 225,000 3,862,894 174,301 1,645,509 12,500 90,000 20,500 250,000	72,000 287,637 225,000 3,862,894 133,510 1,578,544 12,500 90,000 20,500 250,000	-2: -8(-4: -5: -1: -2: -2: -4: (
0029 3065 3094 3112 3113 3150 3168 3179 3180 3181 3182 3183	Major Project - Busselton Foreshore Queen West Foreshore Carpark Signal Park Busselton Foreshore - Stage 3 Busselton Foreshore - Stage 3. Busselton Foreshore - Stage 3. Toddler's Playground Busselton Foreshore Stuty Precinct Jetty Precinct Bike Racks/Bin Enclosures Marine Tce Sword Planting Minor Capital Improvements, Fencing, Seating, Lighting etc	47,379 23,191 0 1,824,510 158,058 1,435,890 8,756 53,450 9,705	60,000 172,735 0 3,219,080 174,301 1,382,425 10,410 75,000 17,080	60,000 239,700 0 3,219,080 1,315,460 10,410 75,000 17,080	72,000 220,672 225,000 3,862,894 174,301 1,645,509 12,500 90,000 20,500	72,000 287,637 225,000 3,862,894 133,510 1,578,544 12,500 90,000 20,500	-2 -8 -4 -4 -1 -1 -2 -2 -4 -4 -10
0029 3065 3094 3112 3113 3150 3168 3179 3180 3181 3182 3183	Major Project - Busselton Foreshore Queen West Foreshore Carpark Signal Park Busselton Foreshore - Stage 3 Busselton Foreshore - Exercise Equipment Busselton Foreshore - Stage 3: Toddler's Playground Busselton Foreshore Stage 3: Toddler's Playground Busselton Foreshore Stage 7: Toddler's Playground Busselton Foreshore Stage 7: Toddler's Playground Busselton Foreshore Stage 3: Toddler's Playground Busselton Foreshore 2: Toddler's Playground Busselton Foreshore - Extension Foreshore - Stage 3: Toddler's Playground Busselton Foreshore - Extension - Stage 3: Toddler's Playground Busselton - Toddler's Playground Busselton - Stage 3: Toddler's Playground Busselton - S	47,379 23,191 1,824,510 158,058 1,435,890 8,756 53,450 9,705 3,000 0	60,000 172,735 0 3,219,080 174,301 1,382,425 10,410 75,000 17,080 0 25,000	60,000 239,700 0 3,219,080 1,315,460 10,410 75,000 17,080 0 25,000	72,000 220,672 225,000 3,862,894 174,301 1,645,509 12,500 90,000 20,500 250,000 25,000	72,000 287,637 225,000 3,862,894 133,510 1,578,544 12,500 90,000 20,500 250,000 250,000	-2: -8((-4; -1; -2; -4; (-10) -99
0029 3065 3094 3112 3113 3150 3168 3179 3180 3181 3182 3183	Major Project - Busselton Foreshore Queen West Foreshore Carpark Signal Park Busselton Foreshore - Stage 3 Busselton Foreshore - Exercise Equipment Busselton Foreshore - Stage 3: Toddler's Playground Busselton Foreshore Stage 3: Toddler's Playground Busselton Foreshore Stage 7: Toddler's Playground Busselton Foreshore Stage 7: Toddler's Playground Busselton Foreshore Stage 3: Toddler's Playground Busselton Foreshore 2: Toddler's Playground Busselton Foreshore - Extension Foreshore - Stage 3: Toddler's Playground Busselton Foreshore - Extension - Stage 3: Toddler's Playground Busselton - Toddler's Playground Busselton - Stage 3: Toddler's Playground Busselton - S	47,379 23,191 0 1,824,510 158,058 1,435,890 8,756 53,450 9,705 3,000 0 144	60,000 172,735 0 3,219,080 174,301 1,382,425 10,410 75,000 17,080 0 25,000 30,000	60,000 239,700 0 3,219,080 133,510 1,315,460 10,410 75,000 17,080 0 25,000 30,000	72,000 220,672 225,000 3,862,894 174,301 1,645,509 12,500 90,000 20,500 255,000 255,000 30,000	72,000 287,637 225,000 3,862,894 133,510 1,578,544 12,500 90,000 20,500 250,000 25,000 30,000	-2: -8((-4; -1; -2; -4; (-10) -99
20029 3065 3094 3112 3113 3150 3168 3179 3180 3181 3181 3181 3182 3183 3189	Major Project - Busselton Foreshore Queen West Foreshore Carpark Signal Park Busselton Foreshore - Stage 3 Busselton Toreshore - Exercise Equipment Busselton Toreshore Stage 3: Toddler's Playground Busselton Toreshore Jetty Precinct Jetty Precinct Bike Racks/Bin Enclosures Marine Tce Sword Planting Minor Capital Improvements, Fencing, Seating, Lighting etc Relocation of Veteran Car Club Queen Street Look Out Art Work Fencing Possum Park Barnard East	47,379 23,191 0 1,824,510 158,058 1,435,890 8,756 53,450 9,705 3,000 0 144	60,000 172,735 0 3,219,080 174,301 1,382,425 10,410 75,000 17,080 0 25,000 30,000	60,000 239,700 0 3,219,080 133,510 1,315,460 10,410 75,000 17,080 0 25,000 30,000	72,000 220,672 225,000 3,862,894 174,301 1,645,509 12,500 90,000 20,500 255,000 255,000 30,000	72,000 287,637 225,000 3,862,894 133,510 1,578,544 12,500 90,000 20,500 250,000 25,000 30,000	-2: -84 (-4; -4; -1; -2; -1; -2; -4; ((-10) -9; -3(
20029 3065 3094 3112 3113 3150 3168 3179 3180 3181 3181 3181 3182 3183 3183 3183	Augor Project - Busselton Foreshore Queen West Foreshore Carpark Signal Park Busselton Foreshore - Exercise Equipment Busselton Tenshore - Stage 3 Busselton Tenshore - Stage 3 Busselton Tenshore - Stage 3: Oddler's Playground Busselton Foreshore Stage 3: Oddler's Playground Busselt	47,379 23,191 0 1,524,510 1,558 1,435,890 8,756 53,450 9,705 3,000 0 144 3,731,060	60,000 172,735 0 3,219,080 174,301 1,382,425 10,410 75,000 0 25,000 30,000 5,335,201 83,330	60,000 239,700 0 3,219,080 1133,510 10,410 75,000 17,080 0 25,000 30,000 5,294,410	72,000 220,672 225,000 3,862,894 174,301 1,645,509 90,000 20,000 25,000 25,000 30,000 6,831,376 6,831,376	72,000 287,637 225,000 3,862,894 133,510 1,578,544 12,500 90,000 25,000 25,000 25,000 30,000 6,790,585	-21 -86 -43 -5 -15 -28 -43 -15 -28 -43 -0 -100 -99 -30
20029 3065 3094 3112 3113 3150 3168 3179 3180 3181 3181 3181 3182 3183 3189	Major Project - Busselton Foreshore Queen West Foreshore Carpark Signal Park Busselton Foreshore - Exercise Equipment Busselton Ternshore - Stage 3 Busselton Ternshore - Stage 3 Busselton Ternshore - Stage 3- Toddler's Playground Busselton Foreshore - Stage 3- Busselton - B	47,379 23,191 0 1,824,510 1,435,850 1,435,850 3,000 0 144 3,731,060	60,000 172,735 0 3,219,080 174,301 1,382,425 10,410 75,000 17,080 0 25,000 30,000 5,335,201	60,000 239,700 0 3,219,080 133,510 1,315,460 10,410 75,000 0 25,000 30,000 5,294,410 83,330	72,000 220,672 225,000 3,862,894 174,301 1,645,509 90,000 20,500 25,000 30,000 30,000 6,831,376	72,000 287,637 225,000 3,862,894 133,510 1,578,544 12,550 90,000 20,500 250,000 250,000 30,000 6,790,585	-2 -8 (-4) -3 -11 -12 -12 -12 -10 -10 -99 -31
0029 3065 3094 3112 3113 3150 3168 3179 3180 3181 3182 3183 3183 3189	Major Project - Busselton Foreshore Queen West Foreshore Carpark Signal Park Busselton Foreshore - Exercise Equipment Busselton Tennis Club - Infrastructure Busselton Foreshore - Exercise Equipment Busselton Foreshore - Stage 3- Stodler's Playground Busselton Foreshore - Stage 3- Stodler's Playground Busselton Foreshore - Stage 3- Stodler's Playground Busselton Foreshore - Exercise Equipment Busselton Foreshore - Stage 3- Stodler's Playground Busselton Foreshore - Exercise Equipment Busselton Foreshore - Exercise Equipment Busselton Foreshore - Exercise Equipment Minor Capital Improvements, Fencing, Seating, Lighting etc Relocation of Veteran Car Club Queen Street Look Out Art Work Fencing Possum Park Barnard East Major Project - Administration Building Administration Building Carpark	47,379 23,191 1,824,510 1,158,058 1,435,890 8,756 53,450 9,705 3,000 0 144 3,731,060 613 613	60,000 172,735 0 3,219,301 1,382,425 10,410 75,000 17,080 0 0 25,000 30,000 5,335,201 83,330	60,000 239,700 0 3,219,080 1,33,510 1,0,410 75,000 0,0 0,25,000 30,000 5,294,410 83,330 83,330	72,000 220,672 225,000 3,862,894 174,301 1,645,509 90,000 20,500 250,000 250,000 250,000 30,000 6,831,376 100,000	72,000 287,637 225,000 3,862,894 133,510 1,578,544 12,500 90,000 250,000 250,000 250,000 30,000 6,790,585 100,000	-2: -88 ((-4; -4; -12; -22; -43; (-100; -99; -30; -99; -99;
0029 3065 3094 3112 3113 3150 3168 3179 3180 3181 3182 3183 3183 3189	Major Project - Busselton Foreshore Queen West Foreshore Carpark Signal Park Busselton Foreshore - Exercise Equipment Busselton Ternshore - Stage 3 Busselton Ternshore - Stage 3 Busselton Ternshore - Stage 3- Toddler's Playground Busselton Foreshore - Stage 3- Busselton - B	47,379 23,191 1,824,510 1,158,058 1,435,890 8,756 53,450 0,9,705 3,000 0 144 3,731,060 613 613	60,000 172,735 0 3,219,4301 1,382,425 10,410 75,000 0,0 0,25,000 30,000 5,335,201 83,330 83,330	60,000 239,700 0 3,219,080 1,3,5,10 1,0,410 75,000 0 0,0 0,000 5,294,410 83,330 83,330 583,330	72,000 220,672 225,000 3,862,894 174,301 1,645,509 90,000 20,500 250,000 250,000 250,000 30,000 6,831,376 100,000 	72,000 287,637 225,000 3,862,894 133,510 1,578,544 12,500 90,000 250,000 250,000 30,000 6,790,585 100,000 700,000	-2: -88 () -4; -4; -2; -4; -2; -4; -2; -4; -2; -4; -2; -4; -2; -4; -2; -3; -9; -9; -9;
0029 3065 3094 3112 3113 3150 3168 3179 3180 3181 3182 3183 3183 3189	Major Project - Busselton Foreshore Queen West Foreshore Carpark Signal Park Busselton Foreshore - Exercise Equipment Busselton Tennis Club - Infrastructure Busselton Foreshore - Exercise Equipment Busselton Foreshore - Stage 3 Busselton Tennis Club - Infrastructure Busselton Foreshore - Stage 3 Busselton Foreshore - Exercise Equipment Busselton Foreshore - Exercise Equipment Busselton Foreshore - Stage 3 Busselton Foreshore - Stage 3 Busselton Foreshore - Exercise Equipment Busselton Foreshore - Stage 3 Busselton Foreshore - Stage 3 Marine Tce Sword Planting Minor Capital Improvements, Fencing, Seating, Lighting etc Relocation of Veteran Car Club Queen Street Look Out Art Work Fencing Possum Park Barnard East Major Project - Administration Building Administration Building Carpark Major Project - Lou Weston Oval Lou Weston Oval - Courts	47,379 23,191 1,824,510 1,158,058 1,435,890 8,756 53,450 9,705 3,000 0 144 3,731,060 613 613	60,000 172,735 0 3,219,301 1,382,425 10,410 75,000 17,080 0 0 25,000 30,000 5,335,201 83,330	60,000 239,700 0 3,219,080 1,33,510 1,0,410 75,000 0,0 0,25,000 30,000 5,294,410 83,330 83,330	72,000 220,672 225,000 3,862,894 174,301 1,645,509 90,000 20,500 250,000 250,000 250,000 30,000 6,831,376 100,000	72,000 287,637 225,000 3,862,894 133,510 1,578,544 12,500 90,000 250,000 250,000 250,000 30,000 6,790,585 100,000	-2: -88 () -4; -4; -2; -4; -2; -4; -2; -4; -2; -4; -2; -4; -2; -4; -2; -3; -9; -9; -9;
20029 3065 3094 3112 3113 3150 3168 3180 33181 33181 33181 33181 33183 33183 33189	Major Project - Busselton Foreshore Queen West Foreshore Carpark Signal Park Busselton Foreshore - Exercise Equipment Busselton Tennis Club - Infrastructure Busselton Foreshore - Exercise Equipment Busselton Foreshore - Stage 3- Stodler's Playground Busselton Foreshore - Stage 3- Stodler's Playground Busselton Foreshore - Stage 3- Stodler's Playground Busselton Foreshore - Exercise Equipment Busselton Foreshore - Stage 3- Stodler's Playground Busselton Foreshore - Exercise Equipment Busselton Foreshore - Exercise Equipment Busselton Foreshore - Exercise Equipment Minor Capital Improvements, Fencing, Seating, Lighting etc Relocation of Veteran Car Club Queen Street Look Out Art Work Fencing Possum Park Barnard East Major Project - Administration Building Administration Building Carpark	47,379 23,191 1,824,510 1,158,058 1,435,890 8,756 53,450 0,9,705 3,000 0 144 3,731,060 613 613	60,000 172,735 0 3,219,4301 1,382,425 10,410 75,000 0,0 0,25,000 30,000 5,335,201 83,330 83,330	60,000 239,700 0 3,219,080 1,3,5,10 1,0,410 75,000 0 0,0 0,000 5,294,410 83,330 83,330 583,330	72,000 220,672 225,000 3,862,894 174,301 1,645,509 90,000 20,500 250,000 250,000 250,000 30,000 6,831,376 100,000 700,000	72,000 287,637 225,000 3,862,894 133,510 1,578,544 12,500 90,000 250,000 250,000 30,000 6,790,585 100,000 700,000	-2 -8 -8 -4 -4 -1 -1 -1 -1 -1 -1 -1 -2 -2 -4 -1 -1 -2 -2 -4 -1 -2 -3 -9 -9 -9 -9 -9
20029 3065 3094 3112 3113 3150 33168 33190 33181 33183	Major Project - Busselton Foreshore Queen West Foreshore Carpark Signal Park Busselton Foreshore - Exercise Equipment Busselton Tennis Club - Infrastructure Busselton Foreshore - Exercise Equipment Busselton Foreshore - Stage 3 Busselton Foreshore - Exercise Equipment Busselton Foreshore - Exercise Equipment Busselton Foreshore - Stage 3 Busselton Foreshore - Exercise Equipment Busselton Foreshore - Stage 3 Busselton Foreshore - Stage 3 Maine Tce Sword Planting Minor Capital Improvements, Fencing, Seating, Lighting etc Relocation of Veteran Car Club Queen Street Look Out Art Work Fencing Project - Administration Building Administration Building Carpark Major Project - Lou Weston Oval Lou Weston Oval - Courts Footpaths Construction Dunsborough Lakes Drive to N.C.C.	47,379 23,191 0 1,824,510 8,756 53,450 9,705 3,000 0 144 3,731,060 613 613 613 16,600 16,600	60,000 172,735 0 3,219,080 174,301 1,382,425 10,410 75,000 25,000 30,000 5,335,201 5,335,201 83,330 83,330 583,330 583,330	60,000 239,700 0 3,219,080 1,33,510 1,315,460 75,000 75,000 30,000 5,294,410 83,330 83,330 583,330 583,330	72,000 220,672 225,000 3,862,894 174,301 1,645,509 90,000 20,500 250,000 250,000 30,000 6,831,376 100,000 100,000 700,000 700,000 152,000	72,000 287,637 225,000 3,862,894 133,510 1,578,544 12,500 90,000 250,000 250,000 30,000 6,790,585 100,000 700,000 700,000 152,000	-2: -84 (4 -4; -4; -2; -2; -2; -2; -2; -3; -9; -9; -9; -9; -9; -9; -9; -9; -9;
20029 30055 3094 3112 3113 3150 33168 33179 33180 33181 33181 33181 33183 33189	Major Project - Busselton Foreshore Queen West Foreshore Carpark Signal Park Busselton Foreshore - Exercise Equipment Busselton Tenshore - Stage 3 Busselton Tenshore - Exercise Equipment Busselton Tenshore - Stage 3 Busselton Tenshore - Stage 3 Busselton Tenshore - Exercise Equipment Busselton Tenshore - Stage 3 Busselton Foreshore - Infrastructure Busselton Foreshore Stage 3 Maine Tee Sword Planting Minor Capital Improvements, Fencing, Seating, Lighting etc Relocation of Veteran Car Club Queen Street Look Out Art Work Fencing Possum Park Barnard East Major Project - Administration Building Administration Building Carpark Major Project - Lou Weston Oval Lou Weston Oval - Courts Bussell Nighway Footpath Sections	47,379 23,191 0,1,824,510 1,58,058 1,435,850 8,756 53,450 0 0 144 3,731,060 613 613 613 16,600 16,600	60,000 172,735 0 60 174,301 1,382,425 10,410 75,000 30,000 5,335,201 83,330 83,330 583,330 583,330	60,000 239,700 03,219,800 133,510 133,510 10,410 75,000 25,000 30,000 5,294,410 83,330 83,330 583,330 583,330	72,000 220,672 225,000 3,862,894 174,301 1,645,509 90,000 20,500 250,000 30,000 6,831,376 6,831,376 100,000 700,000 700,000 700,000	72,000 287,637 225,000 3,862,894 133,510 1,578,544 12,500 90,000 250,000 250,000 250,000 250,000 30,000 6,790,585 100,000 700,000 700,000 152,000 589,820	-2: -84 (4 -4; -4; -2; -2; -2; -2; -2; -3; -9; -9; -9; -9; -9; -9; -9; -9; -9;
20029 3065 3094 3112 3113 3150 33168 33190 33181 33183	Major Project - Busselton Foreshore Queen West Foreshore Carpark Signal Park Busselton Foreshore - Exercise Equipment Busselton Tenshore - Stage 3 Busselton Tenshore - Exercise Equipment Busselton Tenshore - Stage 3 Busselton Tenshore - Stage 3 Busselton Tenshore - Exercise Equipment Busselton Tenshore - Stage 3 Busselton Foreshore - Infrastructure Busselton Foreshore Stage 3 Maine Tee Sword Planting Minor Capital Improvements, Fencing, Seating, Lighting etc Relocation of Veteran Car Club Queen Street Look Out Art Work Fencing Possum Park Barnard East Major Project - Administration Building Administration Building Carpark Major Project - Lou Weston Oval Lou Weston Oval - Courts Bussell Nighway Footpath Sections	47,379 23,191 0,1,824,510 1,58,058 1,435,850 8,756 53,450 0 0 144 3,731,060 613 613 613 16,600 16,600	60,000 172,735 0 60 174,301 1,382,425 10,410 75,000 30,000 5,335,201 83,330 83,330 583,330 583,330	60,000 239,700 03,219,800 133,510 133,510 10,410 75,000 25,000 30,000 5,294,410 83,330 83,330 583,330 583,330	72,000 220,672 225,000 3,862,894 174,301 1,645,509 90,000 20,500 250,000 30,000 6,831,376 6,831,376 100,000 700,000 700,000 700,000	72,000 287,637 225,000 3,862,894 133,510 1,578,544 12,500 90,000 250,000 250,000 250,000 250,000 30,000 6,790,585 100,000 700,000 700,000 152,000 589,820	-21 -86 -63 -43 -43 -43 -22 -44 -100 -99 -30 -99 -99 -99 -99 -99 -99 -99 -99 -99 -9
20029 33055 33034 33112 33133 33150 33180 33181 33182 33183 33189 20043 33186	Major Project - Busselton Foreshore Queen West Foreshore Carpark Signal Park Busselton Foreshore - Starge 3 Busselton Foreshore - Exercise Equipment Busselton Tennis Club - Infrastructure Busselton Foreshore - Stage 3- Toddler's Playground More Capital Improvements, Fencing, Seating, Lighting etc Relocation of Veteran Car Club Queen Street Look Out Art Work Fencing Possum Park Barnard East Maior Project - Administration Building Administration Building Carpark Major Project - Lou Weston Oval Lou Weston Oval - Courts Tonsborough Lakes Drive to N.C.C. Busseling Highway Footpath Sections Armitage Drive Footpath - Navigation Way to Avocet Boulevard	47,379 23,191 0 1,824,510 1,58,058 1,435,850 9,755 3,000 0 144 3,731,060 613 613 613 16,600 16,600 124,399 389,881 4,771	60,000 172,735 0 3,219,4301 1,382,425 10,410 75,000 30,000 5,335,201 83,330 83,330 583,330 583,330 126,670 491,520 37,170	60,000 239,700 0 3,219,080 1,315,460 1,0,410 75,000 0,0 0,0 0,0 0,0 0,0 0,0 0,0 0,0 0,	72,000 220,672 225,000 3,862,894 174,301 1,645,509 90,000 20,500 250,000 250,000 30,000 6,831,376 100,000 100,000 700,000 700,000 152,000 589,820 44,608	72,000 287,637 225,000 3,862,894 133,510 1,578,544 12,500 20,500 250,000 30,000 6,790,585 100,000 700,000 700,000 152,000 589,820 44,608	-21 -86 () -95 -26 -26 -26 -26 -26 -26 -26 -26 -26 -26
0029 3065 3094 3113 3150 3180 3180 3181 3182 3183 3182 3183 3182 3183 3182 3183 3182 3183 3182 3183 3182 0043	Major Project - Busselton Foreshore Queen West Foreshore Carpark Signal Park Busselton Foreshore - Exercise Equipment Busselton Tenshore - Infrastructure Busselton Foreshore - Stage 3 Busselton Foreshore - Lercise Equipment Busselton Tenshore - Lordoller's Playground Busselton Foreshore - Stage 3 Busselton Foreshore - Stage 3 Busselton Foreshore - Lordoller's Playground Busselton Foreshore - Stage 3 Maine Tce Sword Planting Minor Capital Improvements, Fencing, Seating, Lighting etc Relocation of Veteran Car Cub Queen Street Look Out Art Work Fencing Possum Park Barnard East Major Project - Administration Building Administration Building Carpark Major Project - Lou Weston Oval Lou Weston Oval - Courts Bussell Highway Footpath Sections Armitage Drive Footpath - Navigation Way to Avocet Boulevard Valler Road Footpath	47,379 23,191 0,1,224,54 1,435,850 8,756 53,450 0 0 144 3,731,060 613 613 613 16,600 16,600 124,399 328,881 4,771 55,945	60,000 172,735 080 174,301 1,382,425 10,410 75,000 30,000 5,335,201 83,330 83,330 583,330 583,330 126,670 491,520 37,170	60,000 239,700 03,219,080 133,510 1,315,460 0 0 0 0 0,25,000 30,000 5,294,410 83,330 83,330 583,330 583,330 126,670 491,520 37,170	72,000 220,672 225,000 3,862,894 174,301 1,645,509 90,000 20,500 250,000 30,000 6,831,376 6,831,376 100,000 700,000 700,000 589,820 44,608 62,000	72,000 287,637 225,000 3,862,894 133,510 1,578,544 12,500 90,000 250,000 250,000 250,000 250,000 30,000 6,790,585 100,000 700,000 700,000 152,000 589,820 44,608 62,000	-2:2 84 4 4 4 4 4 4 4 4 4 4 4 4 4 4 4 4 4 4
0029 3065 3094 3112 3113 3150 3181 3180 3181 3182 3183 3189 0043 3186 0043	Major Project - Busselton Foreshore Queen West Foreshore Carpark Signal Park Busselton Foreshore - Starge 3 Busselton Foreshore - Exercise Equipment Busselton Tennis Club - Infrastructure Busselton Foreshore - Stage 3- Toddler's Playground Mora Capital Improvements, Fencing, Seating, Lighting etc Relocation of Veteran Car Club Queen Street Look Out Art Work Fencing Possum Park Barnard East Major Project - Administration Building Administration Building Carpark Major Project - Lou Weston Oval Lou Weston Oval - Courts Postpaths Construction Dunsborough Lakes Drive to N.C.C. Bussel Highway Footpath Sections Armitage Drive Footpath - Navigation Way to Avocet Boulevard Valley Road Footpath Signal Park Klypas New Path </td <td>47,379 23,191 1,824,510 1,158,058 1,435,850 9,755 3,000 0 144 3,731,060 613 613 16,600 16,600 124,399 389,881 4,771 58,945 59,554</td> <td>60,000 172,735 0 3,219,082,451 174,301 75,000 0,0 0,000 5,335,201 5,355,2010</td> <td>60,000 239,700 0 3,219,080 1,315,460 1,0,410 75,000 30,000 5,294,410 5,294,410 83,330 83,330 583,330 583,330 126,670 491,520 37,170 51,660 58,350</td> <td>72,000 220,672 225,000 3,862,894 174,301 1,645,509 90,000 20,500 25,000 30,000 6,831,376 100,000 100,000 700,000 589,820 44,608 62,000 70,000</td> <td>72,000 287,637 225,000 3,862,894 133,510 1,578,544 12,500 20,500 250,000 250,000 250,000 30,000 6,790,585 100,000 100,000 700,000 700,000 152,000 152,000 44,608 62,000 70,000</td> <td>-2:2 -2:2 -38 -38 -4 -4 -4 -4 -4 -4 -4 -4 -4 -4 -4 -4 -4</td>	47,379 23,191 1,824,510 1,158,058 1,435,850 9,755 3,000 0 144 3,731,060 613 613 16,600 16,600 124,399 389,881 4,771 58,945 59,554	60,000 172,735 0 3,219,082,451 174,301 75,000 0,0 0,000 5,335,201 5,355,2010	60,000 239,700 0 3,219,080 1,315,460 1,0,410 75,000 30,000 5,294,410 5,294,410 83,330 83,330 583,330 583,330 126,670 491,520 37,170 51,660 58,350	72,000 220,672 225,000 3,862,894 174,301 1,645,509 90,000 20,500 25,000 30,000 6,831,376 100,000 100,000 700,000 589,820 44,608 62,000 70,000	72,000 287,637 225,000 3,862,894 133,510 1,578,544 12,500 20,500 250,000 250,000 250,000 30,000 6,790,585 100,000 100,000 700,000 700,000 152,000 152,000 44,608 62,000 70,000	-2:2 -2:2 -38 -38 -4 -4 -4 -4 -4 -4 -4 -4 -4 -4 -4 -4 -4
0029 3065 3094 3112 3113 3150 3182 3183 3189 0043 3186	Major Project - Busselton Foreshore Queen West Foreshore Carpark Signal Park Busselton Foreshore - Exercise Equipment Busselton Tenshore - Infrastructure Busselton Foreshore - Stage 3 Busselton Foreshore - Lercise Equipment Busselton Tenshore - Lordoller's Playground Busselton Foreshore - Stage 3 Busselton Foreshore - Stage 3 Busselton Foreshore - Lordoller's Playground Busselton Foreshore - Stage 3 Maine Tce Sword Planting Minor Capital Improvements, Fencing, Seating, Lighting etc Relocation of Veteran Car Cub Queen Street Look Out Art Work Fencing Possum Park Barnard East Major Project - Administration Building Administration Building Carpark Major Project - Lou Weston Oval Lou Weston Oval - Courts Bussell Highway Footpath Sections Armitage Drive Footpath - Navigation Way to Avocet Boulevard Valler Road Footpath	47,379 23,191 0,1,224,54 1,435,850 8,756 53,450 0 0 144 3,731,060 613 613 613 16,600 16,600 124,399 328,881 4,771 55,945	60,000 172,735 080 174,301 1,382,425 10,410 75,000 30,000 5,335,201 83,330 83,330 583,330 583,330 126,670 491,520 37,170	60,000 239,700 03,219,080 133,510 1,315,460 0 0 0 0 0,25,000 30,000 5,294,410 83,330 83,330 583,330 583,330 126,670 491,520 37,170	72,000 220,672 225,000 3,862,894 174,301 1,645,509 90,000 20,500 250,000 30,000 6,831,376 6,831,376 100,000 700,000 700,000 589,820 44,608 62,000	72,000 287,637 225,000 3,862,894 133,510 1,578,544 12,500 90,000 250,000 250,000 250,000 250,000 30,000 6,790,585 100,000 700,000 700,000 152,000 589,820 44,608 62,000	

Capital Acquisition Report

Property, Plant & Equipment, Infrastructure

	Description	2018/ 19 Actual	2018/19 Amended Budget YTD	2018/19 Original Budget YTD	2018/19 Amended Budget	2018/19 Original Budget	2018/19 Budget Yi Variance
	Drainage Construction - Street						
D0009	Busselton LIA - Geocatch Drain Partnership	2,304	25,000	25.000	30,000	30,000	-90.
D0015	Valley Road Drainage Upgrade	226,858	191,670	191,670	230,000	230,000	18.
D0017	Chain Avenue - Drainage Works	24,402	156,660	156,660	187,982	187,982	-84
D0018	Centurion Way - Drainage Works	27,759	9,990	9,990	11,991	11,991	177
D0019 D0020	Johnston Avenue Drainage Upgrade - Stage 2 Glenmeer Ramble Drainage	49,272 7,806	20,830 50,010	20,830 50,010	25,000 60,000	25,000 60,000	136 -84
		338,400	454,160	454,160	544,973	544,973	-25
	Car Parking Construction						
C0013	Yallingup Beach Car Park	263	84,160	84,160	101,000	101,000	-99
C0044	Meelup Coastal Nodes - Carpark upgrade	118,464	136,917	136,917	256,886	256,886	-13
C0049	Port Geographe Marina Carparking	192,995	158,650	158,650	190,380	190,380	21
		311,722	379,727	379,727	548,266	548,266	-17
	Bridges Construction						
A0022	Yallingup Beach Road Bridge - 3347	0	0	0	222,000	222,000	0
		0	0	0	222,000	222,000	C
	Cycleways Construction						
F1018	Dunsborough Cycleway CBD to Our Lady of the Cape School	346,502	567,500	567,500	681,000	681,000	-38
		346,502	567,500	567,500	681,000	681,000	-38
	Townscape Construction						
C1001	Queen Street Upgrade - Duchess to Kent Street	0	102,040	102,040	122,450	122,450	-100
C1024	Dunsborough Road Access Improvements Stage 1	905,652	1,080,410	1,080,410	1,296,501	1,296,501	-16
		905,652	1,182,450	1,182,450	1,418,951	1,418,951	-23
	Boat Ramps Construction						
C1502 C1512	Old Dunsborough Boat Ramp Finger Jetty Port Geographe Boat Ramp Renewal Works	26,900 0	18,500 266,933	18,500 183,330	22,200 470,810	22,200 220,000	-100
		26,900	285,433	201,830	493,010	242,200	-90
	Depot Construction			-		-	
C2006	Depot Washdown Facility Upgrades	867	90,000	90,000	110,000	110,000	-99
		867	90,000	90,000	110,000	110,000	-99
	Beach Restoration						
C2504	Groyne Construction	25,396	40,130	40,130	48,150	48,150	-36
C2512	Sand Re-Nourishment	657	153,670	98,670	173,410	118,410	-99
C2520	Coastal Protection Works	3,792	37,500	37,500	45,000	45,000	-89
C2523	Broadwater Beach Coastal Protection Stage 1 of 4	0	150,000	0	150,000	0	-100
C2525	Wonnerup Groynes 3, 5, & 6	6,248	250,000	250,000	300,000	300,000	-97
C2526 C2527	Baudin/ Wonnerup Groynes Storm Damage Renewal of Infrastructure	0 78,312	250,000 79,170	250,000 79,170	300,000 95,000	300,000 95,000	-100
C2528	Craig Street Groyne and Sea Wall	21,060	250,000	0	250,000	0	-91
		135,465	1,210,470	755,470	1,361,560	906,560	-88
	Parks, Gardens & Reserves						
C3006	Playgrounds General - Replacement of playground equipment	778	7,500	7,500	15,000	15,000	-89
C3007	Park Furniture Replacement - Replace aged & unsafe Equip	27,529	43,000	43,000	43,000	43,000	-35
C3017	Bovell Park - Upgrade Lighting	0	79,000	0	79,000	0	-100
C3024 C3048	Dunsborough Oval - Lighting Upgrade BBO Placement and Replacement	0 15,036	45,830	45,830	55,000	55,000	-100
C3048 C3122	BBQ Placement and Replacement Rails to Trails	15,036	10,830 208,670	10,830 207,270	13,000 250,123	13,000 248,723	se -90
C3131	Elijah Circle POS	5,134	208,870	20,520	24,620	248,723	-74
C3143	NCC Infrastructure	3,039	2,530	2,530	3,039	3,039	20
C3145	Churchill Park	49,843	157,360	157,360	188,837	188,837	-68
C3146	Dunsborough Town Centre	88,012	72,880	72,880	87,457	87,457	20
C3154 C3157	Administration Building Landscaping Works	19,845 13,819	16,670 27,630	16,670 27,630	20,000 33,158	20,000 33,158	19 -49
-9191	Port Geographe - Layman Road Native Tree Planting	15,819	27,030	27,030	33,136	33,138	-4

City of Busselton

Capital Acquisition Report

Property, Plant & Equipment, Infrastructure

-	Description	2018/19	2018/19	2018/19	2018/19	2018/19	2018/19
		Actual	Amended Budget YTD	Original Budget YTD	Amended Budget	Original Budget	Budget YTD Variance
C3158	Port Geographe - Casurina Replacements on Layman Road	3,436	17,580	17,580	21,100	21,100	-80.46%
C3159	Port Geographe - Burgee Cove (Western Side of Bridge)	66,720	77,120	77,120	92,543	92,543	-13.49%
C3160 C3163	Port Geographe - Reticulated POS at Layman Rd R/About Port Geographe - Outstanding Minor Repairs	282,397 7,497	238,760 25,000	238,760 25,000	286,513 30,000	286,513 30,000	18.289
C3164	Port Geographe - Reticulation Upgrade Scheme to Bore Water	180,136	277,440	23,000	332,927	332,927	-35.079
C3166	Vasse River Foreshore - Bridge to Bridge	4,703	83,260	83,260	94,317	94,317	-94.359
C3174	Old Broadwater Farm Drink Fountain	2,813	5,000	5,000	5,000	5,000	-43.749
C3175	Currawong Drive Drink Fountain	2,908	5,000	5,000	5,000	5,000	-41.849
C3176	Geographe Bay Road (Earnshaw) Coastal Fencing Renewal	481	8,330	8,330	10,000	10,000	-94.229
C3177	Shade Sail Program	1,251	83,330	83,330	100,000	100,000	-98.509
C3178 C3184	Ping Pong Facility at Foreshore	8,639 0	10,000 13,500	10,000 13,500	10,000 13,500	10,000 13,500	-13.61
C3184	Rotary Park Entry Gateway Landscape Upgrade Foreshore Skate Park Seating	16,045	26,000	26,000	26,000	26,000	-38.29
C3187	Port Geographe Reticulation Upgrades	0	54,170	54,170	65,000	65,000	-100.00
C3188	Port Geographe Capital Replacement and Tree Planting	24,509	20,830	20,830	25,000	25,000	17.66
C3190	Mobile Grand Stands	34,135	25,000	25,000	30,000	30,000	36.54
C3191	Armistice Centenary Program	14,651	13,637	0	13,637	0	7.449
		893,081	1,676,377	1,582,340	1,972,771	1,878,734	-46.73
	Cemetery Capital Works						
C1604	Pioneer Cemetery Infrastructure Upgrades	0	43,330	43,330	52,000	52,000	-100.009
C1605	Busselton Cemetery Infrastructure Upgrades	860	0	0	100,000	100,000	0.005
C1609	Pioneer Cemetery - Implement Conservation Plan	11,912	16,670	16,670	20,000	20,000	-28.54
		12,771	60,000	60,000	172,000	172,000	-78.719
	Beach Front Infrastructure Works						
C1755	Dunsborough Beach Enclosure Net Replacement	95,500	90,000	90,000	90,000	90,000	6.119
C1758	Beach Access Stairs - Bay View Cresent	909	21,000	21,000	21,000	21,000	-95.67
C1760	King Street Reserve - Park Upgrade (Coastal Node)	126	57,500	57,500	77,500	77,500	-99.78
		96,535	168,500	168,500	188,500	188,500	-42.71
	Aged Housing - Infrastructure Works						
C3451	Aged Housing Infrastructure (Upgrade)	2,444	11,100	11,100	13,300	13,300	-77.98
		2,444	11,100	11,100	13,300	13,300	-77.989
	Sanitation Infrastructure						
C3479	Vidler Road Waste Site Capital Improvements	21,335	336,460	336,460	403,750	403,750	-93.669
C3481	Transfer Station Development	41,994	368,610	368,610	442,340	442,340	-88.61
C3485	Site Rehabilitation - Busselton	444,339	875,000	875,000	1,050,000	1,050,000	-49.22
		507,669	1,580,070	1,580,070	1,896,090	1,896,090	-67,87
	Airport Development						
C6086							18.27
C6085	Airport Construction - Air Freight Hub Stage 1 Airport Construction Stage 2, Landside Civils & Services Inf	2,956,870 1,213,175	2,500,000 575,970	2,500,000 575,970	3,000,000 691,170	3,000,000 691,170	110.63
C6091	Airport Construction Stage 2, Canoside Clais & Services in Airport Construction Stage 2, Noise Management Plan	2,400	724,630	724,630	869,550	869,550	-99.67
C6092	Airport Construction Stage 2, Airfield	947,132	958,330	958,330	1,150,000	1,150,000	-1.17
C6095	Airport Construction Stage 2, External Services	873,388	1,916,670	1,916,670	2,300,000	2,300,000	-54.43
C6099	Airport Development - Project Expenses	778,350	1,588,079	1,588,079	1,892,760	1,892,760	-50.99
		6,771,314	8,263,679	8,263,679	9,903,480	9,903,480	-18.06
	Main Roads						
\$0022	Floodgate Road	6,027	25,830	25,830	31,000	31,000	-76.67
\$0035	Strelly Street / Barlee Street Roundabout	148,699	375,000	375,000	450,000	450,000	-60.35
\$0051	Causeway Road / Rosemary Drive Roundabout	39,470	625,000	625,000	750,000	750,000	-93.68
S0064	Peel Terrace (Stanley PI/Cammilleri St Intersection Upgrade)	184,575	510,860	510,860	613,033	613,033	-63.87
50066	Queen Street	2,458	44,040	44,040	52,846	52,846	-94.42
S0067 S0068	Layman Road - Reconstruction Georgiana Mollov Bus Bay Facilities	132,136 308,248	127,070 200,000	127,070 200,000	152,487 197,286	152,487 197,286	3.99 54.12
S0068 S0069	Georgiana Molloy Bus Bay Facilities Peel Terrace (Brown Street Intersection Upgrades)	308,248 3,090	200,000 208,330	200,000 208,330	197,286 250,000	197,286 250,000	54.12 -98.52
50069	Naturaliste Terrace Asphalt Overlay	20,077	127,570	127,570	153,080	153,080	-98.52
50318	Bentley Road Reseal	5,100	22,500	22,500	27,000	27,000	-77.33
50319	Webster Road Reseal	172	25,830	25,830	31,000	31,000	-99.33
\$0320	Ballarat Road Reseal	129	62,500	62,500	75,000	75,000	-99.79
		850,181	2,354,530	2,354,530	2,782,732	2,782,732	-63.89

Capital Acquisition Report

Property, Plant & Equipment, Infrastructure

	Description		2018/ 19 Actual	2018/19 Amended Budget YTD	2018/19 Original Budget YTD	2018/19 Amended Budget	2018/19 Original Budget	2018/19 Budget YTD Variance
	Black Spot							
V0002	Eastern Link - Busselton Traffic Study		146,788	2,416,670	2,416,670	2,900,000	2,900,000	-93.93
		_	146,788	2,416,670	2,416,670	2,900,000	2,900,000	-93.93
	Council Roads Initiative							
W0005	Kaloorup Road		38,512	32.090	32.090	38,500	38.500	20.01
W0016	Hairpin Road		48,850	70,830	70,830	85,000	85,000	-31.03
W0026	Yoongarillup Road		735,288	741,670	741,670	890,000	890,000	-0.86
W0055	Lindberg Road		60,460	144,580	144,580	173,500	173,500	-58.18
W0058	Quininup Road		32,545	65,840	65,840	79,000	79,000	-50,57
W0074	Chapman Hill Road		21,905	29,510	29,510	35,400	35,400	-25.77
W0084	Vasse Yallingup Siding Road		187	16,830	16,830	20,200	20,200	-98.89
W0136	DAIP Issues District ACROD Bays, ramps, signs etc		35,648	33,480	33,480	40,173	40,173	6.48
N0176	Signage (Alternate CBD Entry)		3,273	16,500	16,500	19,796	19,796	-80.17
W0183	Carter Road		29,570	21,680	21,680	26,000	26,000	36.39
W0190	Miamup Road		13,313	13,500	13,500	16,200	16,200	-1.38
W0192	Valley Road		45,999	39,030	39,030	46,840	46,840	17.86
W0195	Yallingup Beach Road		5,793	16,670	16,670	20,000	20,000	-65.25
V0204	Greenfield Road (Loop) - One way layout		25,705	45,600	45,600	54,720	54,720	-43.63
N0209	Layman Road Re-Shouldering		26,600	41,670	41,670	50,000	50,000	-36.16
N0210	Lewis Road Gravel Resheet		27,920	30,000	30,000	36,000	36,000	-6.93
N0211	Koorabin Drive Stage 2		0	41,670	41,670	50,000	50,000	-100.00
N0212	Hamilton Way Asphalt Overlay		146,874	234,180	234,180	281,000	281,000	-37.28
N0213	Forsythe Place Asphalt Overlay		55,483	88,660	88,660	106,400	106,400	-37.42
W0213	McGregor Place Asphalt Overlay		29,603	39,920	39,920	47,900	47,900	-37.42
W0214	Langridge Place Asphalt Overlay		46,645	65,170	65,170	78,200	78,200	-25.64
W0215 W0216	Fredrick Street Partial Reconstruction		40,045	33,350	33,350	40,000	40,000	-100.00
W0216	Russell Street Asphalt Overlay & Footpath		66,442	65,830	65,830	79,000	79,000	-100.00
W0217	Herring Street Asphalt Overlay & Pootpath		63,820	55,840	55,840	67,000	67,000	14.29
W0218	Wakeford Street Asphalt Overlay		52,083	55,590	55,590	66,700	66,700	-6.31
N0220	Mann Street Asphalt Overlay		31,517	16,580	16,580	19,900	19,900	90.09
W0221	Eagle Bay Meelup Road Reseal		12,244	12,520	12,520	15,000	15,000	-2.21
W0222	Neville Hyder Drive & Vasse Hwy Intersection		107.297	287.000	239,170	287.000	287,000	-62.61
W0223	Reading Street Reconstruction and Widen		145,471	154,170	154,170	185,000	185,000	-5.64
W0224	Jones Way Asphalt Overlay		2,074	295,840	295,840	355,000	355,000	-99.30
W0225	College Avenue Reconstruction		2,723	76,670	76,670	92,000	92,000	-96.45
W0225	Vickery/O'Donnel Asphalt Overlay		1,659	43,440	43,440	52,132	52,000	-96.18
W0220	William Drive Asphalt Overlay		21.067	190.250	190.250	228,310	228,310	-90.10
W0228	Gaia Close Asphalt Overlay		32,147	39,500	39,500	47,400	47,400	-18.62
W0229	Tom Cullity Drive Second Coat Seal		6,884	80,850	80,850	97,000	97,000	-91.49
		-	1,975,602	3,236,510	3,188,680	3,826,271	3,826,271	-38.96
		Sub-Total Infrastructure	17,753,366	30,754,407	30,033,146	37,644,708	36,804,070	-42.27
	Grand Total - Capital Acquisitions		21,258,727	51,745,493	49,412,593	63,421,949	60,669,830	

Reserves Movement Report

		2018/2019 Actual	2018/2019 Amended Budget YTD	2018/2019 Original Budget YTD	2018/2019 Amended Budget	2018/2019 Original Budget	2017/2018 Actual
100	Airport Infrastructure Renewal and Replacement Re	\$ serve	\$	Ş	\$	\$	\$
	Accumulated Reserves at Start of Year Interest transfer to Reserves Transfer from Muni Transfer to Muni	1,325,501.46 33,816.27 447,040.00 (39,000.00)	1,325,501.46 20,720.00 447,040.00 (39,000.00)	1,325,501.46 20,720.00 447,040.00 (39,000.00)	1,325,501.46 24,864.00 536,450.00 (231,630.00)	1,325,501.46 24,864.00 536,450.00 (231,630.00)	1,428,767.68 36,998.87 452,365.03 (592,630.12)
136	Airport Marketing Reserve	1,767,357.73	1,754,261.46	1,754,261.46	1,655,185.46	1,655,185.46	1,325,501.46
	Accumulated Reserves at Start of Year Interest transfer to Reserves Transfer from Muni Transfer to Muni	1,583,014.10 64,640.52 1,581,030.00 0.00 3,228,684.62	1,583,014.10 24,750.00 1,581,030.00 (1,500,000.00) 1,688,794.10	1,583,014.10 24,750.00 1,581,030.00 (1,500,000.00) 1,688,794.10	1,583,014.10 29,700.00 1,708,245.00 (1,590,287.00) 1,730,672.10	1,583,014.10 29,700.00 1,708,245.00 (1,590,287.00) 1,730,672.10	912,986.35 39,347.10 630,680.65 0.00 1,583,014.10
143	Airport Noise Mitigation Reserve						
	Interest transfer to Reserves Transfer from Muni Transfer to Muni	17,705.84 869,550.00 0.00	0.00 869,550.00 0.00	0.00 869,550.00 0.00	0.00 869,550.00 (869,550.00)	0.00 869,550.00 (869,550.00)	0.00 0.00 0.00
148	Airport Existing Terminal Building Reserve	887,255.84	869,550.00	869,550.00	0.00	0.00	0.00
	Interest transfer to Reserves Transfer from Muni	727.55 39,000.00	0.00 39,000.00	0.00 39,000.00	0.00 39,000.00	0.00 39,000.00	0.00 0.00
106	- Building Reserve	39,727.55	39,000.00	39,000.00	39,000.00	39,000.00	0.00
	Accumulated Reserves at Start of Year Interest transfer to Reserves Transfer from Muni Transfer to Muni	1,193,933.21 24,083.40 324,060.63 (293,918.00)	1,193,933.21 18,660.00 324,060.63 (293,918.00)	1,193,933.21 18,660.00 301,220.00 (293,918.00)	1,193,933.21 22,392.00 891,312.81 (690,068.00)	1,193,933.21 22,392.00 868,472.18 (661,918.00)	1,159,783.82 28,040.78 28,783.76 (22,675.15)
404	Barnard Park Sports Pavilion Building Reserve	1,248,159.24	1,242,735.84	1,219,895.21	1,417,570.02	1,422,879.39	1,193,933.21
	Interest transfer to Reserves Transfer from Muni	121.20 8,750.00	0.00 8,750.00	0.00 8,750.00	0.00 10,500.00	0.00 10,500.00	0.00 0.00
405	- Railway House Building Reserve	8,871.20	8,750.00	8,750.00	10,500.00	10,500.00	0.00
	Interest transfer to Reserves Transfer from Muni	190.45 13,750.00	0.00 13,750.00	0.00 13,750.00	0.00 16,500.00	0.00 16,500.00	0.00 0.00
406	- Youth and Community Activities Building Reserve	13,940.45	13,750.00	13,750.00	16,500.00	16,500.00	0.00
	Interest transfer to Reserves Transfer from Muni	519.41 37,500.00	0.00 37,500.00	0.00 37,500.00	0.00 45,000.00	0.00 45,000.00	0.00 0.00
407	- Busselton Library Building Reserve	38,019.41	37,500.00	37,500.00	45,000.00	45,000.00	0.00
	Interest transfer to Reserves Transfer from Muni Transfer to Muni	1,129.75 68,800.00 0.00	0.00 68,800.00 0.00	0.00 68,800.00 0.00	0.00 83,580.00 (11,000.00)	0.00 83,580.00 (11,000.00)	0.00 0.00 0.00
131	Busselton Community Resource Centre	69,929.75	68,800.00	68,800.00	72,580.00	72,580.00	0.00
	Accumulated Reserves at Start of Year Interest transfer to Reserves Transfer from Muni	156,653.93 3,642.69 22,074.00 182,370.62	156,653.93 2,450.00 22,074.00 181,177.93	156,653.93 2,450.00 22,074.00 181,177.93	156,653.93 2,940.00 29,433.00 189,026.93	156,653.93 2,940.00 29,433.00	123,721.93 3,331.16 29,600.84 156,653.93
408	Busselton Jetty Tourist Park Reserve	102,370.02	101,177.33	101/11/23	103,020.33	103,020.33	130,033.93
	Interest transfer to Reserves Transfer from Muni Transfer to Muni	2,519.34 181,890.00 0.00	0.00 181,890.00 (214,400.00)	0.00 181,890.00 (214,400.00)	0.00 218,272.00 (214,400.00)	0.00 218,272.00 (214,400.00)	0.00 0.00 0.00
		184,409.34	(32,510.00)	(32,510.00)	3,872.00	3,872.00	0.00

Reserves Movement Report

		2018/2019 Actual	2018/2019 Amended Budget	2018/2019 Original Budget	2018/2019 Amended	2018/2019 Original	2017/2018 Actual
		\$	YTD \$	YTD \$	Budget \$	Budget \$	\$
409	Geographe Leisure Centre Building Reserve						
	Interest transfer to Reserves	6,438.36	0.00	0.00	0.00	0.00	0.00
	Transfer from Muni	392,330.00	392,330.00	392,330.00	476,640.00	476,640.00	0.00
	Transfer to Muni	0.00	(225,000.00)	(225,000.00)	(290,000.00)	(290,000.00)	0.00
		398,768.36	167,330.00	167,330.00	186,640.00	186,640.00	0.00
331	Joint Venture Aged Housing Reserve						
	Accumulated Reserves at Start of Year	997,854.77	997,854.77	997,854.77	997,854.77	997,854.77	874,987.03
	Interest transfer to Reserves	23,100.39	15,600.00	15,600.00	18,720.00	18,720.00	23,462.75
	Transfer from Muni	147,330.00	147,330.00	147,330.00	176,800.00	176,800.00	124,404.99
	Transfer to Muni	0.00	0.00	0.00	(156,500.00)	(121,500.00)	(25,000.00)
403	Aged Housing Resident Funded (Council)	1,168,285.16	1,160,784.77	1,160,784.77	1,036,874.77	1,071,874.77	997,854.77
403	Aged Housing Resident Funded (Council)						
	Accumulated Reserves at Start of Year	186,717.69	186,717.69	186,717.69	186,717.69	186,717.69	175,334.77
	Interest transfer to Reserves Transfer from Muni	3,960.42	2,920.00	2,920.00	3,504.00	3,504.00	4,514.14
	Transfer to Muni	0.00	0.00	0.00	(66,200.00)	(66,200.00)	0.00
		190,678.11	189,637.69	189,637.69	124,021.69	124,021.69	186,717.69
410	Naturaliste Community Centre Building Reserve	150,078.11	165,057.05	103,037.03	124,021.05	124,021.05	100,717.05
	Interest transfer to Reserves	2,051.89	0.00	0.00	0.00	0.00	0.00
	Transfer from Muni	131,448.00	131,448.00	131,448.00	159,078.00	159,078.00	0.00
	Transfer to Muni	0.00	(100,000.00)	(100,000.00)	(100,000.00)	(100,000.00)	0.00
		133,499.89	31,448.00	31,448.00	59,078.00	59,078.00	0.00
411	Civic and Administration Building Reserve						
	Interest transfer to Reserves	2,135.39	0.00	0.00	0.00	0.00	0.00
	Transfer from Muni	154,170.00	154,170.00	154,170.00	185,000.00	185,000.00	0.00
		156.305.39	154.170.00	154.170.00	185.000.00	185.000.00	0.00
110	Jetty Maintenance Reserve						
	Accumulated Reserves at Start of Year	4,193,450.51	4,193,450.51	4,193,450.51	4,193,450.51	4,193,450.51	3,158,774.78
	Interest transfer to Reserves	91,250.61	65,550.00	65,550.00	78,660.00	78,660.00	84,237.74
	Transfer from Muni	420,970.75	409,990.00	409,990.00	1,249,044.00	1,249,044.00	1,199,232.64
	Transfer to Muni	(300,000.00)	(300,000.00)	(300,000.00)	(1,552,610.00)	(1,552,610.00)	(248,794.65)
150	Jetty Self Insurance Reserve	4,405,671.87	4,368,990.51	4,368,990.51	3,968,544.51	3,968,544.51	4,193,450.51
150	Jerry Jen madiance Reserve						
	Interest transfer to Reserves Transfer from Muni	4,155.25 300,000.00	0.00 300,000.00	0.00 300,000.00	0.00 360,000.00	0.00 360,000.00	0.00
	Transfer from Muni						
222	Asset Depreciation Reserve	304,155.25	300,000.00	300,000.00	360,000.00	360,000.00	0.00
LLL	Asset Depretiation Reserve						
	Accumulated Reserves at Start of Year	563,412.18	563,412.18	563,412.18	563,412.18	563,412.18	570,623.01
	Interest transfer to Reserves Transfer to Muni	11,790.32 0.00	8,810.00 0.00	8,810.00 0.00	10,572.00 (573,984.18)	10,572.00 (573,984.18)	13,499.02 (20,709.85)
		575,202.50	572,222.18	572,222.18	0.00	0.00	563,412.18
223	Road Asset Renewal Reserve	575,202.30	572,222.10	372,222.10	0.00	0.00	303,412.10
	Accumulated Reserves at Start of Year	1,299,765.50	1,299,765.50	1,299,765.50	1,299,765.50	1,299,765.50	505,707.47
	Interest transfer to Reserves	46,257.83	20,320.00	20,320.00	24,384.00	24,384.00	33,919.73
	Transfer from Muni	2,125,800.00	2,125,800.00	2,125,800.00	2,550,956.00	2,550,956.00	2,200,270.00
	Transfer to Muni	(1,551,086.53)	(194,182.00)	(194,182.00)	(3,875,096.00)	(3,875,096.00)	(1,440,131.70)
		1,920,736.80	3,251,703.50	3,251,703.50	9.50	9.50	1,299,765.50
224	Footpath/ Cycle Ways Reserve						
	Interest transfer to Reserves	2,676.82	0.00	0.00	0.00	0.00	0.00
	Transfer from Muni Transfer to Muni	193,260.00 0.00	193,260.00 0.00	193,260.00 0.00	231,906.00 (231,906.00)	231,906.00 (231,906.00)	0.00
	renarci co mun						
		195,936.82	193,260.00	193,260.00	0.00	0.00	0.00

Reserves Movement Report

		2018/2019 Actual	2018/2019 Amended Budget	2018/2019 Original Budget	2018/2019 Amended	2018/2019 Original	2017/2018 Actual
		\$	YTD S	YTD \$	Budget \$	Budget \$	\$
115	Plant Replacement Reserve	<i>•</i>	•	•	*	*	*
	Accumulated Reserves at Start of Year	2,185,395.64	2.185.395.64	2.185.395.64	2.185.395.64	2.185.395.64	2.325.777.71
	Interest transfer to Reserves	53,497.13	34,160.00	34,160.00	40,992.00	40,992.00	57,071.07
	Transfer from Muni	704,660.00	704,660.00	704,660.00	845,588.00	845,588.00	751,597.95
	Transfer to Muni	0.00	(1,783,350.00)	(1,783,350.00)	(2,179,650.00)	(2,179,650.00)	(949,051.09)
	-	2,943,552.77	1,140,865.64	1,140,865.64	892,325.64	892,325.64	2,185,395.64
137	Busselton Traffic Study Implementation Reserve						
	Accumulated Reserves at Start of Year	432,138.26	432,138.26	432,138.26	432,138.26	432,138.26	0.00
	Interest transfer to Reserves	23,847.72	6,760.00	6,760.00	8,112.00	8,112.00	7,153.02
	Transfer from Muni	1,041,622.00	1,041,622.00	1,041,622.00	1,211,110.00	1,211,110.00	501,952.00
	Transfer to Muni	0.00	(1,000,000.00)	(1,000,000.00)	(1,650,000.00)	(1,650,000.00)	(76,966.76)
	-	1,497,607.98	480,520.26	480,520.26	1,360.26	1,360.26	432,138.26
132	CBD Enhancement Reserve						
	Accumulated Reserves at Start of Year	122,490.23	122,490.23	122,490.23	122,490.23	122,490.23	84,897.67
	Interest transfer to Reserves	3,085.48	1,910.00	1,910.00	2,292.00	2,292.00	2,472.56
	Transfer from Muni	33,750.00	33,750.00	33,750.00	45,000.00	45,000.00	35,120.00
	Transfer to Muni	0.00	0.00	0.00	(120,000.00)	(120,000.00)	0.00
127	- New Infrastructure Development Reserve	159,325.71	158,150.23	158,150.23	49,782.23	49,782.23	122,490.23
	Accumulated Reserves at Start of Year	1,834,714.76	1,834,714.76	1,834,714.76	1,834,714.76	1,834,714.76	2,033,639.44
	Interest transfer to Reserves	42,510.81	28,680.00	28,680.00	34,416.00	34,416.00	51,007.57
	Transfer from Muni Transfer to Muni	342,450.00	342,450.00	342,450.00	410,941.00	410,941.00	653,105.00
	Transfer to Muni	0.00	(1,295,000.00)	(1,295,000.00)	(1,670,740.00)	(1,470,740.00)	(903,037.25)
141	- CPA Infrastructure Road Upgrades Reserve	2,219,675.57	910,844.76	910,844.76	609,331.76	809,331.76	1,834,714.76
	Accumulated Reserves at Start of Year Interest transfer to Reserves	225,574.67 4,752.55	225,574.67 3,530.00	225,574.67 3,530.00	225,574.67 4,236.00	225,574.67 4,236.00	0.00 4,804.44
	Transfer from Muni	4,752.55	3,530.00	3,530.00	4,236.00	4,236.00	220,770.23
114	City Car Parking and Access Reserve	230,327.22	229,104.67	229,104.67	229,810.67	229,810.67	225,574.67
	Accumulated Reserves at Start of Year	875,925.14	875,925.14	875,925.14	875,925.14	875,925.14	623,501.69
	Interest transfer to Reserves Transfer from Muni	24,462.99 448,360.00	13,690.00 448,360.00	13,690.00 448.360.00	16,428.00 538,024.00	16,428.00 538,024.00	19,219.69 440,050.00
	Transfer to Muni	0.00	(1,050,000.00)	(1,050,000.00)	(1,312,249.00)	(1,312,249.00)	(206,846.24)
	-	1.348,748.13	287,975.14	287,975.14	118,128.14	118,128.14	875,925.14
107	Corporate IT System Programme	2,540,740.25	201,010.24	201,515.24	110,120.14	110,120.14	075,525.24
	Accumulated Reserves at Start of Year	78,625.03	78,625,03	78,625.03	78,625.03	78,625.03	125,981.19
	Interest transfer to Reserves	1,462.17	1,230.00	1,230.00	1,476.00	1,476.00	2,966.44
	Transfer to Muni	0.00	0.00	0.00	0.00	0.00	(50,322.60)
	-	80,087.20	79,855.03	79,855.03	80,101.03	80,101.03	78,625.03
133	Election, Valuation and Corporate Expenses Reserve						
	Accumulated Reserves at Start of Year	149,557.64	149,557.64	149,557.64	149,557.64	149,557.64	331,552.54
	Interest transfer to Reserves	6,304.05	2,340.00	2,340.00	2,808.00	2,808.00	9,521.18
	Transfer from Muni	292,450.00	292,450.00	292,450.00	350,949.00	350,949.00	177,904.00
	Transfer to Muni	0.00	0.00	0.00	(10,300.00)	(10,300.00)	(369,420.08)
		448,311.69	444,347.64	444,347.64	493,014.64	493,014.64	149,557.64
111	Legal Expenses Reserve						
	Accumulated Reserves at Start of Year	557,904.00	557,904.00	557,904.00	557,904.00	557,904.00	544,831.88
	Interest transfer to Reserves	12,575.33	8,720.00	8,720.00	10,464.00	10,464.00	13,072.12
	Transfer from Muni	61,364.00	61,364.00	0.00	61,364.00	0.00	0.00
	Transfer to Muni	0.00	0.00	0.00	(30,000.00)	(30,000.00)	0.00
	-	631,843.33	627,988.00	566,624.00	599,732.00	538,368.00	557,904.00

Reserves Movement Report

		2018/2019 Actual	2018/2019 Amended Budget YTD	2018/2019 Original Budget YTD	2018/2019 Amended Budget	2018/2019 Original Budget	2017/2018 Actual
		\$	\$	\$	\$	\$	\$
202	Long Service Leave Reserve						
	Accumulated Reserves at Start of Year	3,111,698.09	3,111,698.09	3,111,698.09	3,111,698.09	3,111,698.09	2,763,368.00
	Interest transfer to Reserves	80,461.72	48,640.00	48,640.00	58,368.00	58,368.00	56,523.18
	Transfer from Muni Transfer to Muni	208,330.00	208,330.00 0.00	208,330.00 0.00	250,000.00 (606,308.00)	250,000.00 (606,308.00)	676,352.91 (384,546.00)
	Tansier to wom						
203	Professional Development Reserve	3,400,489.81	3,368,668.09	3,368,668.09	2,813,758.09	2,813,758.09	3,111,698.09
	Accumulated Reserves at Start of Year	113,024.66	113,024.66	113,024.66	113,024.66	113,024.66	95,329.27
	Interest transfer to Reserves	3,028.62	1,770.00	1,770.00	2,124.00	2,124.00	3,023.86
	Transfer from Muni Transfer to Muni	58,330.00 0.00	58,330.00 0.00	58,330.00 0.00	70,000.00 (70,000.00)	70,000.00 (70,000.00)	75,000.00 (60,328.47)
	-	174,383.28	173,124.66	173,124.66	115,148.66	115,148.66	113,024.66
204	Sick Pay Incentive Reserve	174,383.28	1/3,124.66	173,124.66	115,148.66	115,148.66	113,024.66
	Accumulated Reserves at Start of Year	175,935.04	175,935.04	175,935.04	175,935.04	175,935.04	146,379.59
	Interest transfer to Reserves	4,386.14	2,750.00	2,750.00	3,300.00	3,300.00	2,902.35
	Transfer from Muni Transfer to Muni	0.00	0.00	0.00	0.00 (70,000.00)	0.00 (70,000.00)	80,588.53 (53,935.43)
124	Workers Compensation Contingency Reserve	180,321.18	178,685.04	178,685.04	109,235.04	109,235.04	175,935.04
	Accumulated Reserves at Start of Year	356,227.48	356,227.48	356,227.48	356,227.48	356,227.48	322,008.37
	Accumulated Reserves at start of Year Interest transfer to Reserves	7,457.66	5,570.00	5,570.00	6,684.00	6,684.00	322,008.37 8.469.11
	Transfer from Muni	0.00	0.00	0.00	0.00	0.00	50,750.00
	Transfer to Muni	0.00	0.00	0.00	(60,000.00)	(60,000.00)	(25,000.00)
302	- Community Facilities - City District	363,685.14	361,797.48	361,797.48	302,911.48	302,911.48	356,227.48
302	community facilities - City District						
	Accumulated Reserves at Start of Year	2,303,095.83	2,303,095.83	2,303,095.83	2,303,095.83	2,303,095.83	2,103,562.86
	Interest transfer to Reserves Transfer from Muni	50,613.88 178,172.37	36,000.00 494,900.00	36,000.00 494,900.00	43,200.00 593,880.00	43,200.00	49,430.64 381,473.53
	Transfer to Muni	0.00	494,900.00	494,900.00	(643,415.00)	(643,415.00)	(231,371.20)
	-	2,531,882.08	2,833,995.83	2,833,995.83	2,296,760.83	2,296,760.83	2,303,095.83
304	Community Facilities - Broadwater						
	Accumulated Reserves at Start of Year	138,048.48	138,048.48	138,048.48	138,048.48	138,048.48	108,039.51
	Interest transfer to Reserves	2,970.36	2,160.00	2,160.00	2,592.00	2,592.00	2,907.17
	Transfer from Muni	16,818.30	24,180.00	24,180.00	29,020.00	29,020.00	27,101.80
303	- Community Facilities - Busselton	157,837.14	164,388.48	164,388.48	169,660.48	169,660.48	138,048.48
	Accumulated Reserves at Start of Year	34,546.40	34,546.40	34,546.40	34,546.40	34,546.40	93,422.75
	Interest transfer to Reserves Transfer from Muni	790.34 4,227.50	540.00 42,140.00	540.00 42,140.00	648.00 50,560.00	648.00 50,560.00	461.74 21,731.91
	Transfer to Muni	0.00	0.00	0.00	(80,000.00)	(20,000.00)	(81,070.00)
	-	39,564.24	77,226.40	77,226.40	5,754.40	65,754.40	34,546.40
305	Community Facilities - Dunsborough						
	Accumulated Reserves at Start of Year	166,327.12	166,327.12	166,327.12	166,327.12	166,327.12	147,095.42
	Interest transfer to Reserves Transfer from Muni	3,820.55 17,185.66	2,600.00 65,500.00	2,600.00 65,500.00	3,120.00 78,600.00	3,120.00 78,600.00	3,714.84 15,516.86
	Transfer from Mont						
311	Community Facilities - Dunsborough Lakes Estate	187,333.33	234,427.12	234,427.12	248,047.12	248,047.12	166,327.12
	Assessment of the second states of the second state	F35 105 3-	P35 405 3-	F35 405 35	P32 405 35	F3F 405 30	453 303
	Accumulated Reserves at Start of Year Interest transfer to Reserves	525,105.39 16,046.94	525,105.39 8,210.00	525,105.39 8,210.00	525,105.39 9,852.00	525,105.39 9,852.00	153,792.54 9,041.85
	Transfer from Muni	378,036.00	406,480.00	406,480.00	487,780.00	487,780.00	362,271.00
	-	919,188.33	939,795.39	939,795.39	1,022,737.39	1,022,737.39	525,105.39
306	Community Facilities - Geographe						
	Accumulated Reserves at Start of Year	95,061.38	95,061.38	95,061.38	95,061.38	95,061.38	55,970.01
	Interest transfer to Reserves Transfer from Muni	2,027.52 1,360.20	1,490.00 5,140.00	1,490.00 5,140.00	1,788.00 6,170.00	1,788.00 6,170.00	1,777.79 37,313.58
		98,449.10	101,691.38	101,691.38	103,019.38	103,019.38	95,061.38

Reserves Movement Report

		2018/2019 Actual	2018/2019 Amended Budget YTD	2018/2019 Original Budget YTD	2018/2019 Amended Budget	2018/2019 Original Budget	2017/2018 Actual
310	Community Facilities - Port Geographe	\$	\$	\$	\$	\$	\$
	community rounces i or ocographic						
	Accumulated Reserves at Start of Year	335,116.76	335,116.76	335,116.76	335,116.76	335,116.76	327,264.72
	Interest transfer to Reserves	7,060.44	5,240.00	5,240.00	6,288.00	6,288.00	7,852.04
09	Community Facilities - Vasse	342,177.20	340,356.76	340,356.76	341,404.76	341,404.76	335,116.76
	Accumulated Reserves at Start of Year Interest transfer to Reserves	589,760.45 12,461.48	589,760.45 9,220.00	589,760.45 9,220.00	589,760.45 11,064.00	589,760.45 11,064.00	901,072.26 17,542.06
	Transfer from Muni	10,976.42	379,550.00	379,550.00	455.460.00	455,460.00	6,666.62
	Transfer to Muni	0.00	0.00	0.00	0.00	0.00	(335,520.49)
		613,198.35	978,530.45	978,530.45	1,056,284.45	1,056,284.45	589,760.45
08	Community Facilities - Airport North						
	Accumulated Reserves at Start of Year	2,826,296.71	2,826,296.71	2,826,296.71	2,826,296.71	2,826,296.71	2,760,074.43
	Interest transfer to Reserves	59,546.14	44,180.00	44,180.00	53,016.00	53,016.00	66,222.28
	Transfer from Muni	0.00	176,740.00	176,740.00	212,080.00	212,080.00	0.00
		2,885,842.85	3,047,216.71	3,047,216.71	3,091,392.71	3,091,392.71	2,826,296.71
30	Locke Estate Reserve						
	Accumulated Reserves at Start of Year	0.00	0.00	0.00	0.00	0.00	129,971.14
	Interest transfer to Reserves	738.68	0.00	0.00	0.00	0.00	2,963.03
	Transfer from Muni	53,330.00	53,330.00	53,330.00	64,000.00	64,000.00	64,000.00
	Transfer to Muni	0.00	0.00	0.00	(64,000.00)	(64,000.00)	(196,934.17)
22	Port Geographe Development Reserve	54,068.68	53,330.00	53,330.00	0.00	0.00	0.00
	Accumulated Reserves at Start of Year	1,455,440.82	1,455,440.82	1,455,440.82	1,455,440.82	1,455,440.82	1,534,670.81
	Interest transfer to Reserves	30,796,78	22.750.00	22.750.00	27.300.00	27.300.00	35,863.99
	Transfer from Muni	41,670.00	41,670.00	41,670.00	50,000.00	50,000.00	0.0
	Transfer to Muni	(462,396.64)	0.00	0.00	(1,125,591.00)	(999,781.00)	(115,093.98)
3	Port Geographe Waterways Managment Reserve	1,065,510.96	1,519,860.82	1,519,860.82	407,149.82	532,959.82	1,455,440.82
23	Fort Geographic waterways Managment Reserve	(3AR)					
	Accumulated Reserves at Start of Year	3,387,485.07	3,387,485.07	3,387,485.07	3,387,485.07	3,387,485.07	3,422,821.20
	Interest transfer to Reserves	73,418.29	52,950.00	52,950.00	63,540.00	63,540.00	81,230.24
	Transfer from Muni Transfer to Muni	156,310.00 (20,000.00)	156,310.00 (20,000.00)	156,310.00 (20,000.00)	187,573.00 (337,800.00)	187,573.00 (337,800.00)	183,433.63 (300,000.00)
		3,597,213.36	3,576,745.07	3,576,745.07	3,300,798.07	3,300,798.07	3,387,485.07
26	Provence Landscape Maintenance Reserve (SAR)		3,576,745.07	3,576,745.07	3,300,798.07	3,300,798.07	3,387,485.07
	Accumulated Reserves at Start of Year	1.101.707.78	1.101.707.78	1.101.707.78	1.101.707.78	1,101,707,78	1.001.808.42
	Interest transfer to Reserves	24,968.46	17,220.00	17,220.00	20,664.00	20,664.00	26,306.82
	Transfer from Muni	138,980.00	138,980.00	138,980.00	166,778.00	166,778.00	163,821.22
	Transfer to Muni	0.00	0.00	0.00	(162,645.00)	(162,645.00)	(90,228.68)
28	Vasse Newtown Landscape Maintenance Reserve	1,265,656.24 e (SAR)	1,257,907.78	1,257,907.78	1,126,504.78	1,126,504.78	1,101,707.78
	Accumulated Reserves at Start of Year Interest transfer to Reserves	535,722.24 12,911.54	535,722.24 8,370.00	535,722.24 8,370.00	535,722.24 10,044.00	535,722.24 10.044.00	485,466.16 13,173.43
	Transfer from Muni	141,990.00	141,990.00	141,990.00	170,390.00	170,390.00	168,932.54
	Transfer to Muni	0.00	0.00	0.00	(174,860.00)	(174,860.00)	(131,849.89
		690,623.78	686,082.24	686,082.24	541,296.24	541,296.24	535,722.24
8	CPA Bushfire Facilities Reserve						
	Accumulated Reserves at Start of Year	55,861.58	55,861.58	55,861.58	55,861.58	55,861.58	0.00
	Interest transfer to Reserves Transfer from Muni	1,176.91 0.00	870.00 0.00	870.00 0.00	1,044.00	1,044.00	1,189.78 54,671.80
39	CPA Community Facilities Dunsborough Lakes So	57,038.49 uth Reserve	56,731.58	56,731.58	56,905.58	56,905.58	55,861.58
	Accumulated Reserves at Start of Year	70,848.15	70,848.15	70,848.15	70,848.15	70,848.15	0.00
	Interest transfer to Reserves	1,492.65	1,110.00	1,110.00	1,332.00	1,332.00	1,508.95
	Transfer from Muni	0.00	0.00	0.00	0.00	0.00	69,339.20
		72,340.80	71,958.15	71,958.15	72,180.15	72,180.15	70,848.15
		72,340.80	/1,956.15	/1,956.15	/2,100.15	72,100.15	70,648.15

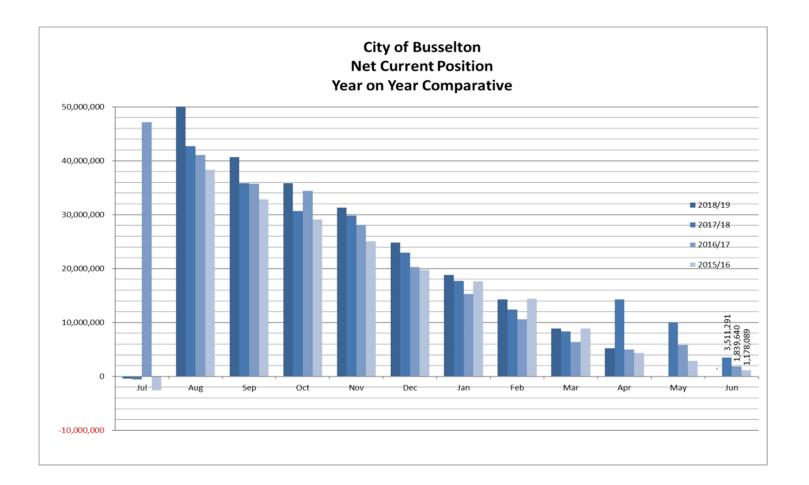
Reserves Movement Report

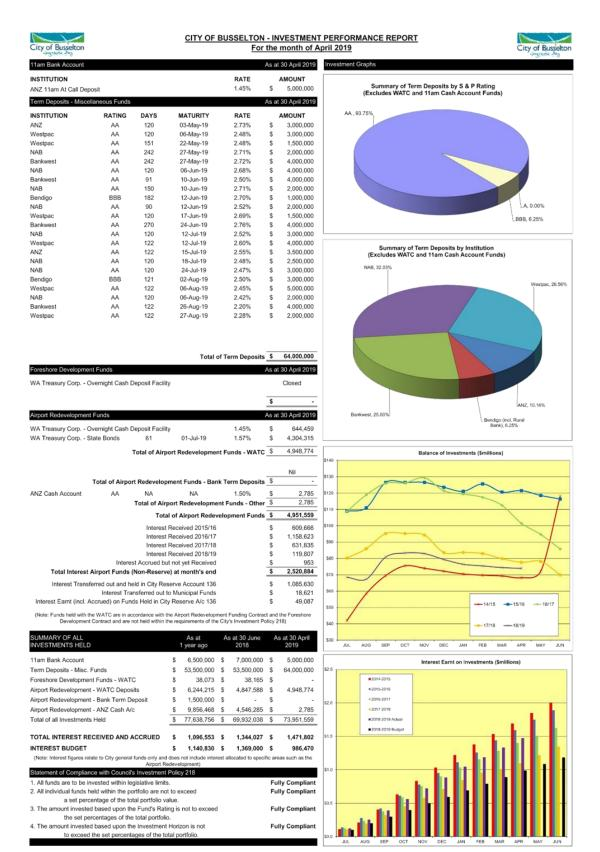
		2018/2019 Actual	2018/2019 Amended Budget YTD	2018/2019 Original Budget YTD	2018/2019 Amended Budget	2018/2019 Original Budget	2017/2018 Actual
140	CPA Community Facilities South Biddle Precinct Re	\$ serve	\$	\$	\$	\$	\$
	Accumulated Reserves at Start of Year	1,030,368.46	1,030,368.46	1,030,368.46	1,030,368.46	1,030,368.46	0.00
	Interest transfer to Reserves	21,708.41	16,110.00	16,110.00	19,332.00	19,332.00	26,544.32
	Transfer from Muni	0.00	0.00	0.00	0.00	0.00	1,003,824.14
	Transfer to Muni	0.00	0.00	0.00	(200,000.00)	(200,000.00)	0.00
321	Busselton Area Drainage and Waterways Improve	1,052,076.87 ment Reserve	1,046,478.46	1,046,478.46	849,700.46	849,700.46	1,030,368.46
	,,,,,,,,						
	Accumulated Reserves at Start of Year	548,820.67	548,820.67	548,820.67	548,820.67	548,820.67	609,789.27
	Interest transfer to Reserves Transfer to Muni	11,270.93	8,580.00 0.00	8,580.00 0.00	10,296.00 (169,317.00)	10,296.00 (169,317.00)	14,630.64 (75,599,24)
	Tansier to main	0.00					1 1 1
102	Climate Adaptation Reserve	560,091.60	557,400.67	557,400.67	389,799.67	389,799.67	548,820.67
	Accumulated Reserves at Start of Year	2,472,424.34	2,472,424.34 38.650.00	2,472,424.34 38.650.00	2,472,424.34 46.380.00	2,472,424.34 46.380.00	1,900,992.93
	Interest transfer to Reserves Transfer from Muni	58,142.22 386,440.00	386,440.00	386,440.00	527,732.00	527,732.00	50,101.34 650,654.17
	Transfer to Muni	0.00	0.00	0.00	(1,317,290.00)	(1,091,290.00)	(129,324.10)
		2,917,006.56	2,897,514.34	2,897,514.34	1,729,246.34	1,955,246.34	2,472,424.34
144	Emergency Disaster Recovery Reserve						
	Accumulated Reserves at Start of Year	50.000.00	50,000.00	50.000.00	50,000.00	50,000.00	0.00
	Interest transfer to Reserves	1,492.34	780.00	780.00	936.00	936.00	0.00
	Transfer from Muni	17,670.40	17,670.40	16,670.00	21,000.40	20,000.00	50,000.00
145		69,162.74	68,450.40	67,450.00	71,936.40	70,936.00	50,000.00
145	Energy Sustainability Reserve						
	Accumulated Reserves at Start of Year	100,000.00	100,000.00	100,000.00	100,000.00	100,000.00	0.00
	Interest transfer to Reserves	3,647.25	1,560.00	1,560.00	1,872.00	1,872.00	0.00
	Transfer from Muni	83,330.00	83,330.00	83,330.00	100,000.00	100,000.00	100,000.00
	Transfer to Muni	0.00	0.00	0.00	(120,000.00)	(120,000.00)	0.00
146	Cemetery Reserve	186,977.25	184,890.00	184,890.00	81,872.00	81,872.00	100,000.00
	Accumulated Reserves at Start of Year	100,000.00	100,000.00	100,000.00	100,000.00	100,000.00	0.00
	Interest transfer to Reserves	3,372.57	1,560.00	1,560.00	1,872.00	1,872.00	0.00
	Transfer from Muni Transfer to Muni	63,500.00 0.00	63,500.00 0.00	63,500.00 0.00	76,200.00 (120,000.00)	76,200.00 (120,000.00)	100,000.00
	nanster to man						
341	Public Art Reserve	166,872.57	165,060.00	165,060.00	58,072.00	58,072.00	100,000.00
	Accumulated Reserves at Start of Year Interest transfer to Reserves	229,685.21 4,785.08	229,685.21	229,685.21	229,685.21 4,308.00	229,685.21 4,308.00	94,836.29 5,367,42
	Transfer from Muni	4,785.08	83,330.00	83,330.00	100,000.00	100,000.00	143,481.50
	Transfer to Muni	0.00	0.00	0.00	(167,185.00)	(143,000.00)	(14,000.00)
		234,470.29	316,605.21	316,605.21	166,808.21	190,993.21	229,685.21
121	Waste Management Facility and Plant Reserve						
	Accumulated Reserves at Start of Year	7,881,068.17	7,881,068.17	7,881,068.17	7,881,068.17	7,881,068.17	7,578,591.65
	Interest transfer to Reserves	168,161.57	123,200.00	123,200.00	147,840.00	147,840.00	201,558.61
	Transfer from Muni	1,193,220.00	1,193,220.00	1,193,220.00	1,431,862.00	1,431,862.00	2,007,303.35
	Transfer to Muni	(440,000.00)	(3,810,590.00)	(3,810,590.00)	(4,160,590.00)	(4,140,590.00)	(1,906,385.44)
		8,802,449.74	5,386,898.17	5,386,898.17	5,300,180.17	5,320,180.17	7,881,068.17
120	Strategic Projects Reserve						
	Accumulated Reserves at Start of Year	226,213.20	226,213.20	226,213.20	226,213.20	226,213.20	230,336.88
	Interest transfer to Reserves	4,943.84	3,530.00	3,530.00	4,236.00	4,236.00	5,792.39
	Transfer from Muni	20,830.00	20,830.00	20,830.00	25,000.00	25,000.00	25,000.00
	Transfer to Muni	0.00	0.00	0.00	0.00	0.00	(34,916.07)
129	Untied Grants Reserve	251,987.04	250,573.20	250,573.20	255,449.20	255,449.20	226,213.20
123	ontred orants neserve						
	Accumulated Reserves at Start of Year	0.00	0.00	0.00	0.00	0.00	1,146,659.00
	Transfer to Muni	0.00	0.00	0.00	0.00	0.00	(1,146,659.00)
		0.00	0.00	0.00	0.00	0.00	0.00

City of Busselton

Reserves Movement Report

		2018/2019 Actual	2018/2019 Amended Budget YTD	2018/2019 Original Budget YTD	2018/2019 Amended Budget	2018/2019 Original Budget	2017/2018 Actual
		\$	\$	\$	\$	\$	\$
134	Civic and Administration Centre Construction F	eserve					
	Accumulated Reserves at Start of Year	0.00	0.00	0.00	0.00	0.00	444,863.46
	Transfer to Muni	0.00	0.00	0.00	0.00	0.00	(444,863.46)
		0.00	0.00	0.00	0.00	0.00	0.00
	Total Cash Back Reserves	59,615,344.50	51,517,397.23	51,432,192.20	40,257,675.23	40,891,615.20	47,978,518.20
	Summary Reserves						
	Accumulated Reserves at Start of Year	47,978,518.20	47,978,518.20	47,978,518.20	47,978,518.20	47,978,518.20	43,539,055.90
	Interest transfer to Reserves	1,189,111.24	750,000.00	750,000.00	900,000.00	900,000.00	1,130,739.25
	Transfer from Muni	13,554,116.23	14,614,319.03	14,529,114.00	18,454,328.21	18,369,123.18	13,971,934.16
	Transfer to Muni	(3,106,401.17)	(11,825,440.00)	(11,825,440.00)	(27,075,171.18)	(26,356,026.18)	(10,663,211.11)
	Closing Balance	59,615,344.50	51,517,397.23	51,432,192.20	40,257,675.23	40,891,615.20	47,978,518.20





12.5 Finance Committee - 16/05/2019 - LIST OF PAYMENTS MADE APRIL 2019

SUBJECT INDEX:	Financial Operations
STRATEGIC OBJECTIVE:	Governance systems, process and practices are responsible, ethical and transparent.
BUSINESS UNIT:	Finance and Corporate Services
	Financial Services
ACTIVITY UNIT:	Financial Services
REPORTING OFFICER:	Acting Manager Financial Services - Jeffrey Corker
AUTHORISING OFFICER:	Director Finance and Corporate Services - Tony Nottle
VOTING REQUIREMENT:	Simple Majority
ATTACHMENTS:	Attachment A List of Payments Made - April 2019 🗓 🖾

This item was considered by the Finance Committee at its meeting on 16 May 2019, the recommendations from which have been included in this report.

PRÉCIS

This report provides details of payments made from the City's bank accounts for the month of March 2019, for noting by the Council and recording in the Council Minutes.

BACKGROUND

The Local Government (Financial Management) Regulations 1996 (Regulations) require that when the Council has delegated authority to the Chief Executive Officer to make payments from the City's bank accounts, that a list of payments made is prepared each month for presentation to, and noting by, Council.

STATUTORY ENVIRONMENT

Section 6.10 of the Local Government Act and more specifically, Regulation 13 of the Regulations refer to the requirement for a listing of payments made each month to be presented to the Council.

RELEVANT PLANS AND POLICIES

Not Applicable.

FINANCIAL IMPLICATIONS

Not Applicable.

LONG-TERM FINANCIAL PLAN IMPLICATIONS

Not Applicable.

STRATEGIC COMMUNITY OBJECTIVES

This matter principally aligns with Key Goal Area 6 – 'Leadership' and more specifically Community Objective 6.1 - 'Governance systems, process and practices are responsible, ethical and transparent'.

RISK ASSESSMENT

Not Applicable.

CONSULTATION

Not Applicable.

OFFICER COMMENT

In accordance with regular custom, the list of payments made for the month of March 2019 is presented for information.

CONCLUSION

The list of payments made for the month of March 2019 is presented for information.

OPTIONS

Not Applicable.

TIMELINE FOR IMPLEMENTATION OF OFFICER RECOMMENDATION

Not Applicable.

COMMITTEE RECOMMENDATION AND OFFICER RECOMMENDATION

That the Council notes payment of voucher numbers M116780 – M116843, EF064339 – EF064794, T007441 – T007443, and DD003748 – DD003776 together totalling \$7,009,730.78.



LISTING OF PAYMENTS MADE UNDER DELEGATED AUTHORITY FOR THE MONTH OF APRIL 2019

MUNICIPAL ACCOUNT	CHEQUE # 116780 -116843	\$ 420,315.21
ELECTRONIC TRANSFER PAYMENTS	EF064339 - EF064794	\$ 4,902,940.36
TRUST ACCOUNT	7441 - 7443	\$ 51,220.48
INTERNAL PAYMENT VOUCHERS	DD3748 - 3776	\$ 1,635,254.73
		\$ 7,009,730.78

DATE	PAYMENT #	NAME	DESCRIPTION	A	NOUNT
2/04/2019	116780	CITY OF BUSSELTON	VARIOUS REIMBURSEMENTS	\$	3,804.00
2/04/2019	116781	DEPARTMENT OF TRANSPORT	PURCHASE SPECIAL SERIES NUMBER PLATES	\$	654.00
2/04/2019	116782	CITY OF BUSSELTON - PETTY CASH	HEALTH FOOD SAMPLING PETTY CASH	\$	200.00
4/04/2019	116783	D.ODELL	CROSSOVER SUBSIDY PAYMENT	\$	131.40
4/04/2019	116784	L.ODELL	CROSSOVER SUBSIDY PAYMENT	\$	131.40
4/04/2019	116785	SOUTHERN BUILT HOMES	REFUND COPY OF RATES NOTICE FEE	\$	19.00
4/04/2019	116786	OFFICE OF STATE REVENUE	REFUND OF RATE OVERPAYMENT	\$	24.72
4/04/2019	116787	CHEQUE CANCELLED	CHEQUE CANCELLED	\$	-
4/04/2019	116788	CHEQUE CANCELLED	CHEQUE CANCELLED	\$	-
4/04/2019	116789	OFFICE OF THE CEO - PETTY CASH	PETTY CASH REIMBURSEMENT	\$	482.85
4/04/2019	116790	BUSSELTON PUBLIC LIBRARY - PETTY CASH	PETTY CASH REIMBURSEMENT	\$	80.30
4/04/2019	116791	BUSSELTON HOSPICE	DONATION MEMORIAL CHARITY DAY	\$	250.00
4/04/2019	116792	NATIONAL DISABILITY INSURANCE	REFUND BOOKING CANCELLATION	\$	7,275.00
4/04/2019	116793	P.ANSTEE	REFUND OF RATE OVERPAYMENT	\$	750.00
4/04/2019	116794	MESSY MONKEYS	REFUND OF HALL & KEY DEPOSITS	\$	200.00
4/04/2019	116795	CINEFEST OZ	REFUND OF HALL & KEY DEPOSITS	\$	200.00
4/04/2019	116796	SOUTH WEST WOMERNS HEALTH	REFUND OF HALL & KEY DEPOSITS	ŝ	500.00
4/04/2019	116797	NADIA JONGEN	REFUND DUPLICATED PAYMENT OF HOL/HOME REGISTRATION	Ś	374.00
4/04/2019	116798	RICHARD ROWELL	REFUND CANCELLED HOL/HOME APPLICATION FEE	s	364.00
4/04/2019	116799	G. EGERTON-WARBURTON	REFUND OF ANIMAL TRAP BOND	Ś	100.00
4/04/2019	116800	S.HOUSE	REFUND OF ANIMAL TRAP BOND	Ś	100.00
4/04/2019	116801	KRISTY PITT	DONATION U15'S GIRLS GOLD STATE HOCKEY ASSISTANCE	Ś	300.00
5/04/2019	116802	SYNERGY	ELECTRICITY SUPPLIES	\$	223.55
5/04/2019	116803	BUSSELTON WATER CORPORATION	WATER SERVICES	Ś	2,947.13
5/04/2019	116804	SYNERGY	ELECTRICITY SUPPLIES	Ś	60,875.75
5/04/2019	116805	CHEQUE VOID	CHEQUE VOID	Ś	
5/04/2019	116806	CHEQUE VOID	CHEQUE VOID	Ś	
11/04/2019	116807	CITY OF BUSSELTON	VARIOUS STAFF REIMBURSEMENTS	Ś	5.286.93
11/04/2019	116808	CALLOWS CORNER NEWS	NEWSAGENCY / STATIONERY SUPPLIES	Ś	278.00
12/04/2019	116809	DEPARTMENT OF TRANSPORT	TRANSFEER FEES	Ś	76.30
12/04/2019	116810	WATER CORPORATION	WATER SERVICES	Ś	39.854.57
12/04/2019	116811	DUNSBOROUGH POST OFFICE	POSTAL SERVICE	Ś	473.00
12/04/2019	116812	DEPT PRIMARY INDUSTRIES & REGIONAL DEV.	GRANT ACQUITTAL BUSSELTON FORESHORE PROJECT	Ś	60,944.11
17/04/2019	116812	WA STRATA MANAGEMENT	STRATA LEVY FEES	Ś	4,051.74
17/04/2019	116813	BEN RYAN BUILDING	BUILDING/INSPECTION SERVICES	Ś	1,927.20
17/04/2019	116814	SYNERGY	ELECTRICITY SUPPLIES	Ś	88,583.25
17/04/2019	116815	CHEQUE VOID	CHEQUE VOID	ŝ	00,303.23
17/04/2019	116816	SHIRE OF AUGUSTA MARGARET RIVER	NCC VACATION CARE SERVICES	\$	136.50
17/04/2019	116818	CALLOWS CORNER NEWSAGENCY	NEWSPAPERS AND STATIONERY	\$	321.20
17/04/2019	116818	TELSTRA CORPORATION	COMMUNICATION SERVICES	Ś	8,039.23
		WATER CORPORATION	WATER SERVICES	Ś	
17/04/2019	116820			Ś	6,786.05
17/04/2019	116821	BUSSELTON DISCOUNT DRUG STORE	MEDICAL SERVICES		134.57
17/04/2019	116822	PARMELIA HILTON HOTEL	ACCOMMODATION	\$	1,364.00
17/04/2019	116823	FRED ROSE EXCAVATOR HIRE	EARTHMOVING - WASTE FACILITY & ROADWORKS		23,171.50
16/04/2019	116824	BUSSELTON ART SOCIETY	REFUND OF HALL & KEY DEPOSITS	\$	200.00
16/04/2019	116825	GEOCATCH	DONATION TO ASSIST W\- PETS AWAY POSSUMS PLAY PROJ.	\$	500.00
17/04/2019	116826	DUNSBOROUGH PUBLIC LIBRARY - PETTY CASH	PETTY CASH REIMBURSEMENT	\$	66.10
17/04/2019	116827	SIESTA PARK PTY LTD	REFUND OF ANIMAL TRAP BOND	\$	100.00
17/04/2019	116828	M.FUSSELL	REFUND OF ANIMAL TRAP BOND	\$	100.00
17/04/2019	116829	D. DICKSON	REFUND OF ANIMAL TRAP BOND	\$	100.00
17/04/2019	116830	C.WALKER	PARTIAL REFUND SEPTIC APPLICATION FEE	\$	118.00
17/04/2019	116831	CITY OF BUSSELTON	REFUND PRE-PAID BUILDING APP FEE	\$	159.35
17/04/2019	116832	DEPARTMENT OF TRANSPORT	JETTY LICENCE RENEWWAL FEES	\$	569.80
17/04/2019	116833	CHEQUE VOID	CHEQUE VOID	\$	-
18/04/2019	116834	M.ANSON	REFUND DOG REGISTRATION	\$	150.0
24/04/2019	116835	CITY OF BUSSELTON	VARIOUS STAFF REIMBURSEMENTS	\$	5,134.12
24/04/2019	116836	CALLOWS CORNER NEWS	NEWSAGENCY / STATIONERY SUPPLIES	\$	278.00
29/04/2019	116837	BAMBIL PTY LTD	TOWN PLAN & ROAD BOND REFUND	\$	792.57
	116838	BOYANUP GRAZING CO PTTY LTD	TOWN PLAN & ROAD BOND REFUND	Ś	3,378.87
29/04/2019	110030	Berraiter ditazine corrittero		2	
29/04/2019 30/04/2019	116839	SYNERGY	ELECTRICITY SUPPLIES	\$	52,963.50

List of Payments Made - April 2019

30/04/2019	116841	CHEQUE VOID	CHEQUE VOID	\$	-
30/04/2019	116842	WATER CORPORATION	WATER SERVICES	\$	9,289.0
30/04/2019	116843	CHAPMAN PTY LTD	CONTRIBUTION TO MOWER REPAIRS	\$	25,000.0
			ER PAYMENTS - APRIL 2019	\$	420,315.2
DATE	PAYMENT #	NAME	DESCRIPTION		AMOUNT
5/04/2019	EF064339	OLIVER DARBY	STAFF REIMBURSEMENT	\$	79.9
5/04/2019	EF064340	ARBOR CARBON	TREE DIAGNOSIS AND TREATMENT	\$	4,950.0
5/04/2019	EF064341	JIGSAW SIGNS & PRINT	SIGNAGE SERVICES	\$	935.0
5/04/2019	EF064342	PENNY CROWLEY	CANCELLED FUNDS TRANSFER	\$	-
5/04/2019	EF064343	LANDSAVE ORGANICS	LANDSCAPING SERVICE	\$	1,485.0
5/04/2019	EF064344	COBUS BOTHA	STAFF REIMBURSEMENT	\$	150.
5/04/2019	EF064345	MARY EVERUSS	STAFF REIMBURSEMENT	\$	54.8
5/04/2019 5/04/2019	EF064346 EF064347	ALICE ALDER SHANNON PETTENGELL	ART SALES & WORKSHOPS STAFF REIMBURSEMENT	\$	150.0
5/04/2019	EF064347 EF064348	SOUTH WEST EMPLOYEE ASSISTANCE PROGRAM	MEDICAL SERVICES	Ś	1,870.0
5/04/2019	EF064349	BCP CIVIL & PLANT	EXCAVATOR & PLANT HIRE - VARIOUS WORKS	Ś	35,710.
5/04/2019	EF064350	COLIN WOODFORD CARPENTRY & FINE FURNITURE	CARPENTRY SERVICES	Ś	1,056.
5/04/2019	EF064351	ANN STRANG	STAFF REIMBURSEMENT	\$	94.
5/04/2019	EF064352	PRIME URBAN WA PTY LTD	LANDSCAPE IMPLEMENTATION BOND	\$	21,471.
5/04/2019	EF064353	OCEAN AIR CARPET CARE	CLEANING SERVICES	\$	9,441.
5/04/2019	EF064354	ALINTA ENERGY	GAS SUPPLY CHARGEA	\$	260
5/04/2019	EF064355	SUPPER ROAD	CATERING	\$	2,332
5/04/2019	EF064356	KITCHEN TAKEOVERS	CATERING	\$	993.
5/04/2019	EF064357	WIDEBAND NETWORKS PTY LTD	NBN BROADBAND	\$	2,676
5/04/2019	EF064358	KEVIN NEWELL	WATER CHARGES REIMBURSEMENT	\$	820
5/04/2019 5/04/2019	EF064359 EF064360	FRANK SUTTON BUSSELTON FRESH IGA	VATER CHARGES REIMBURSEMENT VARIOUS SUPPLIES	\$	102
5/04/2019	EF064360 EF064361	MAX BALL	DONATED ARTWORK DELIVERY	\$	265
5/04/2019	EF064362	ARUP AUSTRALIA PTY LTD	BEACH STRUCTURE AND SERVICES CONSULTANCY	\$	16,720
5/04/2019	EF064363	MERRILIES MARRIOTT	RATES REFUND	Ś	1,000
5/04/2019	EF064364	COMMERCIAL CLEANING EQUIPMENT	CLEANING EQUIPMENT SUPPLIER	\$	2,018
5/04/2019	EF064365	FTE ENGINEERING	FABRICATION REPAIR WORK	\$	1,320
5/04/2019	EF064366	COLES	COUNCIL & STAFF REFRESHMENTS	\$	833
5/04/2019	EF064367	BAREFOOT BOOKS	LIBRARY RESOURCES	\$	793
5/04/2019	EF064368	BUSSELTON WELDING SERVICES	WELDING SERVICES	\$	2,431
5/04/2019	EF064369	D W & S V ROBERTS	CONCRETE & EARTH WORKS SERVICES	\$	2,584
5/04/2019	EF064370	CLEANAWAY	WASTE MANAGEMENT SERVICES	\$	315
5/04/2019 5/04/2019	EF064371	INNOVEST CONSTRUCTION LAMANNA COMMERCIAL PLUMBING & DRAINAGE	CONSTRUCTION SERVICES-BUSSELTON TENNIS LCUB PLUMBING & DRAINAGE SERVICES	\$	205,183 21,820
5/04/2019	EF064372 EF064373	BROADWATER BRICK PAVING	PAVING SERVICES	\$	3,286
8/04/2019	EF064374	SPOILT PHOTO BOOTHS	PHOTO BOOTHS AND PHOTOGRAPHY	\$	200
8/04/2019	EF064375	TEAGAN FYNN	MUSIC WORKSHOP	Ś	600
8/04/2019	EF064376	BUSSELTON WELDING SERVICES	WELDING SERVICES	\$	7,716
1/04/2019	EF064377	HIF	HEALTH INSURANCE	\$	239
11/04/2019	EF064378	PAY-PLAN PTY LTD	SALARY PACKAGING	\$	24,066
11/04/2019	EF064379	GR & LC CHRISTIAN	RENTAL LEASE AGREEMENT	\$	1,200
11/04/2019	EF064380	ACTON SOUTH WEST	STAFF REIMBURSEMENT	\$	1,100
1/04/2019	EF064381	AUSTRALIAN TAXATION OFFICE	PAYG TAXATION	\$	230,899
1/04/2019	EF064382	AUSTRALIAN SERVICES UNION	UNION FEES	\$	49
1/04/2019	EF064383	HBF HEALTH LIMITED	MEDICAL INSURANCE	\$	447
1/04/2019	EF064384 EF064385	LOCAL GOV'T RACE COURSE & CEMETERY EMPLOYEES DEPUTY CHILD SUPPORT REGISTRAR	UNION FEES SALARY DEDUCTIONS	\$	399
1/04/2019	EF064385 EF064386	CITY OF BUSSELTON-SOCIAL CLUB	SOCIAL CLUB REIMBURSEMENT	Ś	219
1/04/2019	EF064386 EF064387	STAFF CHRISTMAS CLUB	PAYROLL DEDUCTIONS	\$	3,967
1/04/2019	EF064387	SUPERCHOICE	SUPERANNUATION	\$	159,930
2/04/2019	EF064389	DENNIS HADDON	ART SALES	\$	38
2/04/2019	EF064390	CR. G HENLEY	COUNCILLOR PAYMENT	\$	421
2/04/2019	EF064391	PHIL HOLLETT PHOTOGRAPHY	ART SALES	\$	21
2/04/2019	EF064392	MICHELLE SHERWOOD	STAFF REIMBURSEMENT	\$	85
2/04/2019	EF064393	TRACIE ANDERSON	ART SALES	\$	85
2/04/2019	EF064394	PENNY CROWLEY	STAFF REIMBURSEMENT	\$	80
2/04/2019	EF064395	MICHAEL CLARK	ART SALES	\$	100
2/04/2019	EF064396	ELIZABETH ROYCE	ART SALES	\$	147
2/04/2019	EF064397	PROFESSIONAL CABLING	CABLING SERVICES	\$	63,544
2/04/2019 2/04/2019	EF064398 EF064399	CR. J McCALLUM DOROTHY SADDLETON	COUNCILLOR PAYMENT ART SALES	\$	492
2/04/2019 2/04/2019	EF064399 EF064400	MARGARET PARKE	ART SALES ART SALES	\$	44
2/04/2019	EF064400	SOUTH WEST SHADE CO	SHADE SAILS	\$	2,648
2/04/2019	EF064402	JOHN GOSPER	STAFF CONFERENCE EXPENSES REIMBURSEMENT	\$	197
2/04/2019	EF064403	MATTHEW SHARP	ART SALES	ŝ	28
2/04/2019	EF064404	PANCAKE DESIGNS RESIN	ART SALES	\$	127
2/04/2019	EF064405	NALDA HOSKINS	ART SALES	\$	58
2/04/2019	EF064406	ERTECH PTY LTD	AIRPORT DESIGN AND CONSTRUCTION	\$	716,354
2/04/2019	EF064407	COLES.COM.AU	COUNCIL & STAFF REFRESHMENTS	\$	70
2/04/2019	EF064408	CR. R REEKIE	COUNCILLOR PAYMENT	\$	104
2/04/2019	EF064409	BUSSELTON DUNSBOROUGH MAIL	ADVERTISING SERVICES	\$	1,347
2/04/2019	EF064410	DEPARTMENT OF THE ENVIRONMENT AND ENERGY	ENVIRONMENTAL REFERRAL	\$	6,098
	EF064411	LGISWA	WORKER COMPENSATION SERVICES	\$	16,969
2/04/2019	EE05		ART SALES	\$	120
2/04/2019 2/04/2019	EF064412	RUTH BROOKS			
	EF064412 EF064413 EF064414	INTH BROOKS JENNIFER BROWN ELAMOORE NATURAL SOAPS & COSMETICS PTY LTD	ART SALES ART SALES	\$	68

12/Q4/2019 EF064416 ABEL CONCEPTS (AUST)PTY LTD FLAG POLES \$ 12/Q4/2019 EF064418 DEBBIE MORGAN ART SALES \$ 12/Q4/2019 EF064418 DEBBIE MORGAN ART SALES \$ 12/Q4/2019 EF064420 CAMPBELLS GLC KIOSK PURCHASES \$ 12/Q4/2019 EF064421 MOSS WOOD WINERY BOND REFUND \$ 12/Q4/2019 EF064422 JUDPS FLOORCOVERING BUNBURY SUPPLY AND INSTALL FLOORCOVERING S \$ 12/Q4/2019 EF064422 JUDPS FLOORCOVERING BUNBURY SUPPLY AND INSTALL FLOORCOVERING S \$ 12/Q4/2019 EF064422 JUCNTA CANTATORE GLC MEMERSENT PERUND \$ 12/Q4/2019 EF064422 INCINUS FROOD BOND REFUND \$ 12/Q4/2019 EF064427 INCLUS VE EDUCATION WA BOND REFUND \$ 12/Q4/2019 EF064429 PELL LANGUAGE DEVELOPMENT SCHOOL BOND REFUND \$ 12/Q4/2019 EF064430 Is N CLARE BITP REFUND \$ 12/Q4/2019 EF064432 PEL LANGUAGE DEVEL	433.40 822.46 51.80 471.01 1,176.48 100.00 79,450.00 100.00 100.00 200.00 200.00 200.00 200.00 200.00 200.00 200.00 25.00 25.00 25.00 25.00 25.00 20.0
12/04/2019 EF06418 DEBIE MORGAN ART SALES \$ 12/04/2019 EF064419 CR. K HICK COUNCILLOR PAYMENT \$ 12/04/2019 EF064421 MOSS WOOD WINERY BOND REFUND \$ 12/04/2019 EF064421 MOSS WOOD WINERY BOND REFUND \$ 12/04/2019 EF064423 JACINTA CANTATORE GLC MEMBERSHIP REFUND \$ 12/04/2019 EF064424 CANERON NOBSON BOND REFUND \$ 12/04/2019 EF064424 CANERON NOBSON BOND REFUND \$ 12/04/2019 EF064427 INCCIUSY EDUCATION WA BOND REFUND \$ 12/04/2019 EF064428 WINSPRES FROM BEYOND BOND REFUND \$ 12/04/2019 EF064431 INCLUSY EDUCATION WA BOND REFUND \$ 12/04/2019 EF064431 INCLARE SROM BOND REFUND \$ 12/04/2019 EF064431 INCLARE NEEVES ARTGEO REFUND \$ 12/04/2019 EF064431 INCEN REFUS ARTEGO REFUND \$ 1	51.80 471.01 1.176.48 100.00 79,450.00 380.00 200.00 200.00 200.00 200.00 62.00 62.00 77.00 77.00 200.00 961.33 230.00 7.6.66 44,814.00 216,802.50 271.05 3,520.03 363.00
12/04/2019 EF064419 CR. K HICK COUNCILOR PAYNERT \$ 12/04/2019 EF064420 CAMPBELLS GLC KIOSK PURCHASES \$ 12/04/2019 EF064421 MOSS WOOD WINERY BOND REFUND \$ 12/04/2019 EF064422 JAPPS FLOORCOVERING BUNBURY SUPPLY AND INSTALL FLOORCOVERINGS \$ 12/04/2019 EF064422 JACINTA CANTATORE GLC MEMBERSHIP REFUND \$ 12/04/2019 EF064423 JACINTA CANTATORE GLC MEMBERSHIP REFUND \$ 12/04/2019 EF064426 KATIE TATUCR BITP REFUND \$ 12/04/2019 EF064427 INCLUSIVE EDUCATION WA BOND REFUND \$ 12/04/2019 EF064428 WHISFRES FROM BEYOND BOND REFUND \$ 12/04/2019 EF064432 NA CLARE BITP REFUND \$ 12/04/2019 EF064431 NORER NEEVES ARTGO REFUND \$ 12/04/2019 EF064432 R& P DO'NHT BITP REFUND \$ 12/04/2019 EF064433 NONCHEN NEVES ARTGO REFUND \$<	471.01 1,176.48 100.00 79,450.00 380.00 100.00 200.00 200.00 200.00 258.50 62.00 258.50 230.00 77.00 200.00 96.133 230.00 77.666 45.400 76.66 24.814.00 216.802.50 271.05 3,520.00 363.00
12/04/2019 EF064420 CAMPBELLS GLC KIOSZ PRICHARSES \$ 12/04/2019 EF064421 MOSS WOOD WINERY BOND REFUND \$ 12/04/2019 EF064422 JUPPS FLOORCOVERING BUNBURY SUPPLY AND INSTALL FLOORCOVERINGS \$ 12/04/2019 EF064423 JACINTA CANTATORE GLC MEMBERSHIP REFUND \$ 12/04/2019 EF064424 CAMERON HOBSON BOND REFUND \$ 12/04/2019 EF064425 NICHOLAS FROOD BOND REFUND \$ 12/04/2019 EF064426 KATIE TAYLOR BITP REFUND \$ 12/04/2019 EF064427 INICLUSVE EDUCATION WA BOND REFUND \$ 12/04/2019 EF064428 WHISPERS FROM BEYOND BOND REFUND \$ 12/04/2019 EF064431 IA CLARE BITP REFUND \$ 12/04/2019 EF064432 R & P DOHNT BITP REFUND \$ 12/04/2019 EF064433 MAX EMPLOYMENT BOND REFUND \$ 12/04/2019 EF064434 MAX EMPLOYMENT BOND REFUND \$ <td>1,176.48 100.00 79,450.00 100.00 62.00 200.00 585.00 62.00 585.00 62.00 77.00 20.00 961.33 230.00 1,220.85 454.00 76.66 454.00 76.66 24,814.00 216,802.50 271.05 3,520.00 363.00</td>	1,176.48 100.00 79,450.00 100.00 62.00 200.00 585.00 62.00 585.00 62.00 77.00 20.00 961.33 230.00 1,220.85 454.00 76.66 454.00 76.66 24,814.00 216,802.50 271.05 3,520.00 363.00
12/04/2019 EF064421 MOSS WOOD WINERY BOND REFUND \$ 12/04/2019 EF064422 JUPPS FLOORCOVERING BUNBURY SUPPLY AND INSTALL FLOORCOVERINGS \$ 12/04/2019 EF064422 JACINTA CANTATORE GLC MEMBERSHIP REFUND \$ 12/04/2019 EF064424 CAMERON HOBSON BOND REFUND \$ 12/04/2019 EF064425 INCHOLAS FROOD BOND REFUND \$ 12/04/2019 EF064425 INCHOLAS FROOD BOND REFUND \$ 12/04/2019 EF064426 KATIE TAYLOR BUTP REFUND \$ 12/04/2019 EF064428 WHISPER FROM BEYOND BOND REFUND \$ 12/04/2019 EF064431 INCLUSTY EDUCATION WA BOND REFUND \$ 12/04/2019 EF064431 IN ORE REEVES ARTGEO REFUND \$ 12/04/2019 EF064433 IN CARCHERSON DOG FEE REFUND \$ 12/04/2019 EF064433 VICKI MACPHERSON DOG FEE REFUND \$ 12/04/2019 EF064433 VICKI MACPHERSON DOG FEE REFUND <td< td=""><td>100.00 79,450.00 380.00 100.00 200.00 200.00 200.00 2585.00 62.00 77.00 200.00 961.33 230.00 77.66 44,814.00 76.66 44,814.00 216,802.50 271.05 3,520.00 363.00</td></td<>	100.00 79,450.00 380.00 100.00 200.00 200.00 200.00 2585.00 62.00 77.00 200.00 961.33 230.00 77.66 44,814.00 76.66 44,814.00 216,802.50 271.05 3,520.00 363.00
12/04/2019 EF064421 MOSS WOOD WINERY BOND REFUND \$ 12/04/2019 EF064422 JUPPS FLOORCOVERING BUNBURY SUPPLY AND INSTALL FLOORCOVERINGS \$ 12/04/2019 EF064423 JACINTA CANTATORE GLC MEMBERSHIP REFUND \$ 12/04/2019 EF064424 CAMERON HOBSON BOND REFUND \$ 12/04/2019 EF064425 NICHOLAS FROOD BOND REFUND \$ 12/04/2019 EF064427 INCLUSIVE EDUCATION WA BOND REFUND \$ 12/04/2019 EF064428 WHISPERS FROM BEYOND BOND REFUND \$ 12/04/2019 EF064429 PEEL LANGUAGE DEVELOPMENT SCHOOL BOND REFUND \$ 12/04/2019 EF064430 I & A DORE NE REVES ARTGEO REFUND \$ 12/04/2019 EF064433 NORE NERVEYS ARTGEO REFUND \$ 12/04/2019 EF064433 NICKI MACPHERSON DOG FEE NEFUND \$ 12/04/2019 EF064433 NICKI MACPHERSON DOG FEE NEFUND \$ 12/04/2019 EF064433 NICKI MACPHERSON	79,450,00 380,00 100,00 200,00 200,00 200,00 200,00 258,00 62,00 25,00 25,00 25,00 25,00 25,00 26,00 77,00 200,00 96,133 230,00 77,66 45,400 76,66 44,814,00 216,802,50 271,05 3,520,00 363,000 373,0000 373,0000 373,0000 373,0000000000
12/04/2019 EF064422 JACINTA CANTATORE GLC MEMBERSHIP REFUND \$ 12/04/2019 EF064423 JACINTA CANTATORE GLC MEMBERSHIP REFUND \$ 12/04/2019 EF064424 CAMERON HOSSON BOND REFUND \$ 12/04/2019 EF064426 KATE TAYLOR BOND REFUND \$ 12/04/2019 EF064427 INCHOLAS FROOD BOND REFUND \$ 12/04/2019 EF064427 INCLUSIVE EDUCATION WA BOND REFUND \$ 12/04/2019 EF064427 INCLUSIVE EDUCATION WA BOND REFUND \$ 12/04/2019 EF064432 WHISPERS FROM BEYOND BOND REFUND \$ 12/04/2019 EF064431 NOREEN REEVES ARTGEO REFUND \$ 12/04/2019 EF064432 R & P DO'NNT BITP REFUND \$ 12/04/2019 EF064434 MAX EMPLOYMENT BOND REFUND \$ 12/04/2019 EF064435 DAVID NICHOLSON STAFF REIMBURSEMENT \$ 12/04/2019 EF064435 DAVID NICHOLSON STAFF REIMBURSEMENT \$	79,450,00 380,00 100,00 200,00 200,00 200,00 200,00 258,00 62,00 25,00 25,00 25,00 25,00 25,00 26,00 77,00 200,00 96,133 230,00 77,66 45,400 76,66 44,814,00 216,802,50 271,05 3,520,00 363,000 373,0000 373,0000 373,0000 373,0000000000
12/04/2019 EF064423 JACINTA CANTATORE GLC MEMBERSHIP REFUND \$ 12/04/2019 EF064424 CAMERON HOBSON BOND REFUND \$ 12/04/2019 EF064425 NICHOLAS FROOD BOND REFUND \$ 12/04/2019 EF064426 KATTE TAYLOR BUTP REFUND \$ 12/04/2019 EF064427 INCLUSIVE EDUCATION WA BOND REFUND \$ 12/04/2019 EF064428 WHISPERS FROM BEYOND BOND REFUND \$ 12/04/2019 EF064428 WHISPERS FROM BEYOND BOND REFUND \$ 12/04/2019 EF064430 I& A CLARE BITP REFUND \$ 12/04/2019 EF064431 NOREEN REEVES ARTGEO REFUND \$ 12/04/2019 EF064434 MACK MACPHERSON DOG FEE REFUND \$ 12/04/2019 EF064435 DAVID NICHOLSON STAFF REIMBURSEMENT \$ 12/04/2019 EF064435 DAVID NICHOLSON STAFF REIMBURSEMENT \$ 12/04/2019 EF064436 THOMAS LOCOCK STAFF REIMBURSEMENT \$ <td>380.00 100.00 62.00 200.00 585.00 62.00 585.00 62.00 961.33 230.00 1,220.85 454.00 76.66 44,814.00 216,802.50 271.05 3,520.00 363.00</td>	380.00 100.00 62.00 200.00 585.00 62.00 585.00 62.00 961.33 230.00 1,220.85 454.00 76.66 44,814.00 216,802.50 271.05 3,520.00 363.00
12/04/2019 EF064424 CAMERON HOBSON BOND REFUND \$ 12/04/2019 EF064425 NICHOLAS FROOD BOND REFUND \$ 12/04/2019 EF064426 KATIE TAYLOR BJTP REFUND \$ 12/04/2019 EF064427 INCLUSIVE EDUCATION WA BOND REFUND \$ 12/04/2019 EF064427 INCLUSIVE EDUCATION WA BOND REFUND \$ 12/04/2019 EF064428 WHISPES FROM BEVOND BOND REFUND \$ 12/04/2019 EF064429 PEELLANGUARE DEVELOPMENT SCHOOL BOND REFUND \$ 12/04/2019 EF064431 NORER REEVES ARTGEO REFUND \$ 12/04/2019 EF064432 R & P DOHNT BITP REFUND \$ 12/04/2019 EF064433 DAVIE MENTON DOG FER REFUND \$ 12/04/2019 EF064434 MAX EMPLOYMENT BOND REFUND \$ 12/04/2019 EF064435 DAVID NICHOLSON STAFF REIMBURSEMENT \$ 12/04/2019 EF064434 MAX KHPLOYMENT RATES REFUND \$	100.00 100.00 62.00 200.00 585.00 62.00 77.00 200.00 961.33 230.00 76.66 44,814.00 216,802.50 271.05 3,520.00 363.00 363.00
12/04/2019 EF064425 NICHOLAS FROOD BOND REFUND \$ 12/04/2019 EF064426 KATIE TAYLOR BUTP REFUND \$ 12/04/2019 EF064427 INCLUSVE EDUCATION WA BOND REFUND \$ 12/04/2019 EF064428 WHISPERS FROM BEYOND BOND REFUND \$ 12/04/2019 EF064429 PEEL LANGUAGE DEVELOPMENT SCHOOL BOND REFUND \$ 12/04/2019 EF064430 I & N CLARE BITP REFUND \$ 12/04/2019 EF064431 NOREEN REEVES ARTGEO REFUND \$ 12/04/2019 EF064433 VICKI MACPHERSON DOG FEE REFUND \$ 12/04/2019 EF064433 VICKI MACPHERSON DOG FEE REFUND \$ 12/04/2019 EF064433 DAVIC NICHOLSON STAFF REIMBURSEMENT \$ 12/04/2019 EF064433 DAVICH NICHOLSON STAFF REIMBURSEMENT \$ 12/04/2019 EF064438 NINALLO PTV LTD RATES REFUND \$ 12/04/2019 EF064438 NICHOLSSANCHENERY PLATF REIMBURSEMENT \$ </td <td>100.00 62.00 200.00 585.00 62.00 77.00 200.00 961.33 20.00 961.33 20.00 961.33 20.00 961.33 20.00 961.33 20.00 961.32 20.00 77.00 20.00 961.33 20.00 77.00 20.00 961.33 20.00 77.00 20.00 961.33 20.00 77.00 20.00 961.33 20.00 77.00 77.000</td>	100.00 62.00 200.00 585.00 62.00 77.00 200.00 961.33 20.00 961.33 20.00 961.33 20.00 961.33 20.00 961.33 20.00 961.32 20.00 77.00 20.00 961.33 20.00 77.00 20.00 961.33 20.00 77.00 20.00 961.33 20.00 77.00 20.00 961.33 20.00 77.00 77.000
12/04/2019 EF064427 INCLUSIVE EDUCATION WA BOND REFUND \$ 12/04/2019 EF064427 INCLUSIVE EDUCATION WA BOND REFUND \$ 12/04/2019 EF064428 WHISPERS FROM BEYOND BOND REFUND \$ 12/04/2019 EF064432 WHISPERS FROM BEYOND BOND REFUND \$ 12/04/2019 EF064430 1& A CLARE BITP REFUND \$ 12/04/2019 EF064431 NOREEN REEVES ARTGO REFUND \$ 12/04/2019 EF064433 NOREEN REEVES ARTGO REFUND \$ 12/04/2019 EF064433 MAX EMPLOYMENT BOND REFUND \$ 12/04/2019 EF064433 MAX EMPLOYMENT BOND REFUND \$ 12/04/2019 EF064435 DAVID NICHOLSON STAFF REIMBURSEMENT \$ 12/04/2019 EF064438 NINALLO PTY LITD RATES REFUND \$ 12/04/2019 EF064438 NINALLO PTY LITD RATES REIMBURSEMENT \$ 12/04/2019 EF064438 NINALLO PTY LITD RATES REIMBURSEMENT \$	62.00 200.00 585.00 62.00 62.00 961.33 230.00 961.33 230.00 1,220.85 454.00 76.66 44,814.00 216,802.50 271.05 3,520.00 363.00
12/04/2019 EF064427 INCLUSIVE EDUCATION WA BOND REFUND \$ 12/04/2019 EF064428 WHISPERS FROM BEYOND BOND REFUND \$ 12/04/2019 EF064429 PEEL LANGUAGE DEVELOPMENT SCHOOL BOND REFUND \$ 12/04/2019 EF064430 1& N CLARE BJTP REFUND \$ 12/04/2019 EF064431 NOREEN REEVES ARTGEO REFUND \$ 12/04/2019 EF064432 R & P DOHNT BJTP REFUND \$ 12/04/2019 EF064433 VICKI MACPHERSON DOG FEE REFUND \$ 12/04/2019 EF064433 MAK EMPLOYMENT BOND REFUND \$ 12/04/2019 EF064435 DAVID NICHOLSON STAFF REIMBURSEMENT \$ 12/04/2019 EF064437 AM & KG HENRY RATES REFUND \$ 12/04/2019 EF064438 NINALLO PTY LTD RATES REFUND \$ 12/04/2019 EF064440 NICHOLS MACHINERY PLANT PURCHASES / SERVICES / PARTS \$ 12/04/2019 EF064442 DINSELTON TENNIS CLUB KIDSPORT VOUCHERS	200.00 200.00 585.00 62.00 225.00 200.00 961.33 230.00 1,220.85 454.00 77.66 44,814.00 216,802.50 271.05 3,520.00 363.00
12/04/2019 EF064428 WHISPERS FROM BEYOND BOND REFUND \$ 12/04/2019 EF064429 PEEL LANGUAGE DEVELOPMENT SCHOOL BOND REFUND \$ 12/04/2019 EF064430 It & N CLARE BITP REFUND \$ 12/04/2019 EF064431 I & N CLARE BITP REFUND \$ 12/04/2019 EF064432 R & P DOHNT BITP REFUND \$ 12/04/2019 EF064433 VICKI MACPHERSON DOG FEE REFUND \$ 12/04/2019 EF064434 MAX EMPLOYMENT BOND REFUND \$ 12/04/2019 EF064435 DAVID NICHOLSON STAFF REIMBURSEMENT \$ 12/04/2019 EF064435 DAVID NICHOLSON STAFF REIMBURSEMENT \$ 12/04/2019 EF064436 THOMAS LOCOCK STAFF REIMBURSEMENT \$ 12/04/2019 EF064438 NIKKI BRIGHTMAN STAFF REIMBURSEMENT \$ 12/04/2019 EF064439 NIKKI BRIGHTMAN STAFF REIMBURSEMENT \$ 12/04/2019 EF064443 TECHNOLOGY ONE LIMITED COLNCIL& STAFF REFIND	200.00 585.00 62.00 77.00 200.00 96.133 230.00 1,220.85 454.00 77.66 44,814.00 216,802.50 271.05 3,520.00 3,63.00
12/04/2019 EF064429 PEEL LANGUAGE DEVELOPMENT SCHOOL BOND REFUND \$ 12/04/2019 EF064430 I& N CLARE BITP REFUND \$ 12/04/2019 EF064431 NOREEN REEVES ARTGEO REFUND \$ 12/04/2019 EF064432 R & P DOHNT BITP REFUND \$ 12/04/2019 EF064432 R & P DOHNT BUTP REFUND \$ 12/04/2019 EF064432 NCKI MACPHERSON DOO FEE REFUND \$ 12/04/2019 EF064435 DAVID NICHOLSON STAFF REIMBURSEMENT \$ 12/04/2019 EF064437 AM & KG HENREY RATES REFUND \$ 12/04/2019 EF064438 NINALLO PTY LTD RATES REFUND \$ 12/04/2019 EF064438 NINALLO PTY LTD RATES REFUND \$ 12/04/2019 EF064438 NINALLO PTY LTD RATES REFUND \$ 12/04/2019 EF064441 BUSSELTON TENNIS CLUB KIDSPORT VOUCHERSES \$ 12/04/2019 EF064441 BUSSELTON TENNIS CLUB SOTTWARE SERVICES / PARTS \$	585.00 62.00 25.00 961.33 230.00 1,220.85 454.00 76.66 44,814.00 216,802.50 271.05 3,520.00 3,63.00
12/04/2019 EF064429 PEEL LANGUAGE DEVELOPMENT SCHOOL BOND REFUND \$ 12/04/2019 EF064430 I& N CLARE BITP REFUND \$ 12/04/2019 EF064431 NOREEN REEVES ARTGEO REFUND \$ 12/04/2019 EF064432 R & P DOHNT BITP REFUND \$ 12/04/2019 EF064432 R & P DOHNT BUTP REFUND \$ 12/04/2019 EF064432 NCKI MACPHERSON DOO FEE REFUND \$ 12/04/2019 EF064435 DAVID NICHOLSON STAFF REIMBURSEMENT \$ 12/04/2019 EF064437 AM & KG HENREY RATES REFUND \$ 12/04/2019 EF064438 NINALLO PTY LTD RATES REFUND \$ 12/04/2019 EF064438 NINALLO PTY LTD RATES REFUND \$ 12/04/2019 EF064438 NINALLO PTY LTD RATES REFUND \$ 12/04/2019 EF064441 BUSSELTON TENNIS CLUB KIDSPORT VOUCHERSES \$ 12/04/2019 EF064441 BUSSELTON TENNIS CLUB SOTTWARE SERVICES / PARTS \$	585.00 62.00 25.00 961.33 230.00 1,220.85 454.00 76.66 44,814.00 216,802.50 271.05 3,520.00 3,63.00
12/04/2019 EF064431 I& CLARE BITP REFUND \$ 12/04/2019 EF064431 NOREEN REEVES ARTGEO REFUND \$ 12/04/2019 EF064432 R & P DOHNT BITP REFUND \$ 12/04/2019 EF064432 R & P DOHNT BITP REFUND \$ 12/04/2019 EF064432 R & P DOHNT BOND REFUND \$ 12/04/2019 EF064434 MAX EMPLOYMENT BOND REFUND \$ 12/04/2019 EF064435 DAVID NICHOLSON STAFF REIMBURSEMENT \$ 12/04/2019 EF064437 AM & KG HENFRY RATES REFUND \$ 12/04/2019 EF064438 NINALLO PTY ITD RATES REFUND \$ 12/04/2019 EF064438 NICHOLIS MACHINERY PLANT PURCHASES / SERVICES / PARTS \$ 12/04/2019 EF064441 BUSSELTON TENNIS CLUB K IDSPORT VOUCHERS \$ 12/04/2019 EF064442 COLES COLINCIL & STAFF REIMBURSEMENT \$ 12/04/2019 EF064444 TENNIS CLUB K IDSPORT VOUCHERS \$	62.00 25.00 62.00 961.33 230.00 1,220.85 454.00 76.66 44,814.00 216,802.50 271.05 3,520.00 3,63.00
12/04/2019 EF064431 NOREEN REEVES ARTGEO REFUND \$ 12/04/2019 EF064432 R & P DOHNT BITP REFUND \$ 12/04/2019 EF064433 VICKI MACPHERSON DOG FEE REFUND \$ 12/04/2019 EF064433 VICKI MACPHERSON DOG FEE REFUND \$ 12/04/2019 EF064434 MAX EMPLOYMENT BOND REFUND \$ 12/04/2019 EF064435 DAVID NICHOLSON STAFF REIMBURSEMENT \$ 12/04/2019 EF064436 THOMAS LOCOCK STAFF REIMBURSEMENT \$ 12/04/2019 EF064438 NINALLO PTY LTD RATES REFUND \$ 12/04/2019 EF064439 NIKKI BRIGHTMAN STAFF REIMBURSEMENT \$ 12/04/2019 EF064439 NIKKI BRIGHTMAN STAFF REIMBURSEMENT \$ 12/04/2019 EF064443 TICHNOLOGY ONE LIMITED COUNCIL & STAFF REIMBURSEMENT \$ 12/04/2019 EF064443 TECHNOLOGY ONE LIMITED SOFTWARE SERVICES \$ 12/04/2019 EF064443 TECHNOLOGY ONE LIMITED SOFTWARE	25.00 62.00 77.00 961.33 230.00 1,220.85 454.00 76.66 44,814.00 216,802.50 271.05 3,520.00 3,63.00
12/04/2019 EF064432 R & P DOHNT BJTP REFUND \$ 12/04/2019 EF064432 R & P DOHNT BOOR FEE REFUND \$ 12/04/2019 EF064433 VICKI MACPHERSON DOOG FEE REFUND \$ 12/04/2019 EF064434 MAX EMPLOYMENT BOND REFUND \$ 12/04/2019 EF064435 DAVID NICHOLSON STAFF REIMBURSEMENT \$ 12/04/2019 EF064437 AM & K0 HENREY RATES REFUND \$ 12/04/2019 EF064438 NINALLO PTY LTD RATES REFUND \$ 12/04/2019 EF064438 NINALLO PTY LTD RATES REFUND \$ 12/04/2019 EF064441 BUSSELTON TENNIS CLUB KIDSPORT VOUCHERSS \$ 12/04/2019 EF064441 BUSSELTON TENNIS CLUB KIDSPORT VOUCHERS \$ 12/04/2019 EF064442 TEINNICY COLLEG AND CONFRENCE CENTRE TRAINING SERVICES \$ 12/04/2019 EF064444 TEINNICY COLLEG AND CONFRENCE CENTRE TRAINING SERVICES \$ 12/04/2019 EF064444 TRINITY COLLEGE AND CONFRENCE CE	62.00 77.00 200.00 961.33 230.00 1,220.85 454.00 76.66 44,814.00 216,802.50 271.05 3,520.00 363.00
12/04/2019 EF064433 VICKI MACPHERSON DOG FEE REFUND \$ 12/04/2019 EF064433 MAX EMPLOYMENT BOND REFUND \$ 12/04/2019 EF064435 DAVID NICHOLSON STAFF REIMBURSEMENT \$ 12/04/2019 EF064435 DAVID NICHOLSON STAFF REIMBURSEMENT \$ 12/04/2019 EF064436 THOMAS LOCOCK STAFF REIMBURSEMENT \$ 12/04/2019 EF064438 NINALLO PTY LTD RATES REFUND \$ 12/04/2019 EF064438 NINALLO PTY LTD RATES REFUND \$ 12/04/2019 EF064439 NIKKI BRIGHTMAN STAFF REIMBURSEMENT \$ 12/04/2019 EF064430 NICHOLLS MACHINERY PLANT PURCHASES / SERVICES / PARTS \$ 12/04/2019 EF064441 BUSSELTON TENNIS CLUB KIDSPORT VOUCHERS \$ 12/04/2019 EF064443 TECHNOLOGY ONE LIMITED SOFTWARE SERVICES \$ 12/04/2019 EF064443 TECHNOLOGY ONE LIMITED SOFTWARE SERVICES \$ 12/04/2019 EF064444 RINTY COLLEGE AND CONF	77.00 200.00 961.33 230.00 1,220.85 454.00 76.66 44,814.00 216,802.50 271.05 3,520.00 363.00
12/04/2019 EF064435 MAX EMPLOYMENT BOND REFUND \$ 12/04/2019 EF064435 DAVID NICHOLSON STAFF REIMBURSEMENT \$ 12/04/2019 EF064436 THOMAS LOCOCK STAFF REIMBURSEMENT \$ 12/04/2019 EF064436 THOMAS LOCOCK STAFF REIMBURSEMENT \$ 12/04/2019 EF064438 NINALLO PTY LTD RATES REFUND \$ 12/04/2019 EF064439 NIKKI BRIGHTMAN STAFF REIMBURSEMENT \$ 12/04/2019 EF064439 NIKKI BRIGHTMAN STAFF REIMBURSEMENT \$ 12/04/2019 EF064441 BUSSELTON TENNIS CLUB KIDSPORT VOUCHERS \$ 12/04/2019 EF064442 COLES COUNCIL & STAFF REFRESHMENTS \$ 12/04/2019 EF064443 TECHNOLOGY ONE LIMITED SOFTWARE SERVICES \$ 12/04/2019 EF064443 TECHNOLOGY ONE LIMITED SOFTWARE SERVICES \$ 12/04/2019 EF064443 OWEN G ISBEL ART SALES \$ 12/04/2019 EF064444 MAIA FINANCIAL LEASING PAYME	200.00 961.33 230.00 1,220.85 454.00 76.66 44,814.00 216,802.50 271.05 3,520.00 363.00
12/04/2019 EF064435 DAVID NICHOLSON STAFF REIMBURSEMENT \$ 12/04/2019 EF064436 THOMAS LOCOCK STAFF REIMBURSEMENT \$ 12/04/2019 EF064437 AM & KG HENREY RATES REFUND \$ 12/04/2019 EF064437 AM & KG HENREY RATES REFUND \$ 12/04/2019 EF064438 NINALLO PTY LTD RATES REFUND \$ 12/04/2019 EF064438 NIKKI BRIGHTMAN STAFF REIMBURSEMENT \$ 12/04/2019 EF064440 NICHOLIS MACHINERY PLANT PURCHASES / SERVICES / PARTS \$ 12/04/2019 EF064441 BUSSELTON TENNIS CLUB KIDSPORT VOUCHERS \$ 12/04/2019 EF064443 TECHNOLOGY ONE LIMITED SOFTWARE SERVICES \$ 12/04/2019 EF064443 TENNICYOUR GIBBEL ART SALES \$ 12/04/2019 EF064444 TRINITY COLLEGE AND CONFERENCE CENTRE TRAINING SERVICES \$ 12/04/2019 EF064445 MAIN FINANCIAL LEASING PAYMENTS IT AND PHOTOCOPY EQUIPMENT \$ 12/04/2019 EF064445	961.33 230.00 1,220.85 454.00 76.66 44,814.00 216,802.50 271.05 3,520.00 363.00
12/04/2019 EF064436 THOMAS LOCOCK STAFF REIMBURSEMENT \$ 12/04/2019 EF064437 AM & KG HENRRY RATES REFUND \$ 12/04/2019 EF064438 NINKI BRIGHTMAN STAFF REIMBURSEMENT \$ 12/04/2019 EF064438 NINKI BRIGHTMAN STAFF REIMBURSEMENT \$ 12/04/2019 EF064439 NIKKI BRIGHTMAN STAFF REIMBURSEMENT \$ 12/04/2019 EF064441 BUSSELTON TENNIS CLUB KLDSPORT VOUCHERS \$ 12/04/2019 EF064442 COLES COUNCL & STAFF REFRESHMENTS \$ 12/04/2019 EF064443 TECHNOLOGY ONE LIMITED SOFTWARE SERVICES \$ 12/04/2019 EF064444 TRINITY COLLEGE AND CONFERENCE CENTRE TRAINING SERVICES \$ 12/04/2019 EF064444 TRINITY COLLEGE AND CONFERENCE CENTRE TRAINING SERVICES \$ 12/04/2019 EF064444 TRINITY COLLEGE AND CONFERENCE CENTRE TRAINING SERVICES \$ 12/04/2019 EF064445 MAIA FINANCIAL LEASING PAYMENTS IT AND PHOTOCOPY EQUIPMENT \$ <td< td=""><td>230.00 1,220.85 454.00 76.66 44,814.00 216,802.50 271.05 3,520.00 363.00</td></td<>	230.00 1,220.85 454.00 76.66 44,814.00 216,802.50 271.05 3,520.00 363.00
12/04/2019 EF064436 THOMAS LOCOCK STAFF REIMBURSEMENT \$ 12/04/2019 EF064437 AM & KG HENRRY RATES REFUND \$ 12/04/2019 EF064438 NINKI BRIGHTMAN STAFF REIMBURSEMENT \$ 12/04/2019 EF064438 NINKI BRIGHTMAN STAFF REIMBURSEMENT \$ 12/04/2019 EF064439 NIKKI BRIGHTMAN STAFF REIMBURSEMENT \$ 12/04/2019 EF064441 BUSSELTON TENNIS CLUB KLDSPORT VOUCHERS \$ 12/04/2019 EF064442 COLES COUNCL & STAFF REFRESHMENTS \$ 12/04/2019 EF064443 TECHNOLOGY ONE LIMITED SOFTWARE SERVICES \$ 12/04/2019 EF064444 TRINITY COLLEGE AND CONFERENCE CENTRE TRAINING SERVICES \$ 12/04/2019 EF064444 TRINITY COLLEGE AND CONFERENCE CENTRE TRAINING SERVICES \$ 12/04/2019 EF064444 TRINITY COLLEGE AND CONFERENCE CENTRE TRAINING SERVICES \$ 12/04/2019 EF064445 MAIA FINANCIAL LEASING PAYMENTS IT AND PHOTOCOPY EQUIPMENT \$ <td< td=""><td>230.00 1,220.85 454.00 76.66 44,814.00 216,802.50 271.05 3,520.00 363.00</td></td<>	230.00 1,220.85 454.00 76.66 44,814.00 216,802.50 271.05 3,520.00 363.00
12/04/2019 EF064437 AM & KG HENFRY RATES REFUND \$ 12/04/2019 EF064438 NINALLO PTY LTD RATES REFUND \$ 12/04/2019 EF064439 NINALLO PTY LTD RATES REFUND \$ 12/04/2019 EF064439 NIKIK BRIGHTMAN STAFF REINBURSEMENT \$ 12/04/2019 EF064441 BUSSELTON TENNIS CLUB KIDSPORT VOUCHERS \$ 12/04/2019 EF064442 COLES COUNCIL & STAFF REFRESHMENTS \$ 12/04/2019 EF064443 TECHNOLOGY ONE LIMITED SOFTWARE SERVICES \$ 12/04/2019 EF064444 TRINITY COLLEGE AND CONFERENCE CENTRE TRAINING SERVICES \$ 12/04/2019 EF064445 OWEN G ISBEL ART SALES \$ 12/04/2019 EF064445 MAN F INANCIAL LEASING PAYMENTS IT AND PHOTOCOPY EQUIPMENT \$ 12/04/2019 EF064445 BUSSELTON CROQUET CLUB INC CAR PARK RETAINING WALL SO% \$ 12/04/2019 EF064449 STREEGEN ENVIRONMENTAL CONSULTANTS PTY LTD CONSULTANCY SERVICES \$ 12/04/2019	1,220.85 454.00 76.66 44,814.00 216,802.50 271.05 3,520.00 363.00
12/04/2019 EF064438 NINALLO PT LTD RATES REFUND \$ 12/04/2019 EF064438 NIKKI BRIGHTMAN STAFF REIMBURSEMENT \$ 12/04/2019 EF064440 NICHOLLS MACHINERY PLANT PURCHASES / SERVICES / PARTS \$ 12/04/2019 EF064440 BUSSELTON TENNIS CLUB KIDSPORT VOUCHERS \$ 12/04/2019 EF064441 BUSSELTON TENNIS CLUB KIDSPORT VOUCHERS \$ 12/04/2019 EF064443 TECHNOLOGY ONE LIMITED SOFTWARE SERVICES \$ 12/04/2019 EF064444 TRINITY COLLEGE AND CONFERENCE CENTRE TRAINING SERVICES \$ 12/04/2019 EF064443 TECHNOLOGY ONE LIMITED SOFTWARE SERVICES \$ 12/04/2019 EF064443 TRINITY COLLEGE AND CONFERENCE CENTRE TRAINING SERVICES \$ 12/04/2019 EF064445 MAIN FINANCIAL LEASING PAYMENTS IT AND PHOTOCOPY EQUIPMENT \$ 12/04/2019 EF064445 BUSSELTON CROQUET CLUB INC CAR PARK RETAINING WALL 50% \$ 12/04/2019 EF064449 STRATEGEN ENVIRONMENTAL CONSULTANTS PTY LTD CONSULTANCY SERV	454.00 76.66 44,814.00 216,802.50 271.05 3,520.00 363.00
12/04/2019 EF064439 NIKKI BRIGHTMAN STAFF REIMBURSEMENT \$ 12/04/2019 EF064440 NICHOLLS MACHINERY PLANT PURCHASES / SERVICES / PARTS \$ 12/04/2019 EF064441 BUSSELTON TENNIS CLUB KIDSPORT VOUCHERS \$ 12/04/2019 EF064442 COLES COUNCIL & STAFF REFRESHMENTS \$ 12/04/2019 EF064443 TECHNOLOGY ONE LIMITED SOFTWARE SERVICES \$ 12/04/2019 EF064443 TECHNOLOGY ONE LIMITED SOFTWARE SERVICES \$ 12/04/2019 EF064444 TRINITY COLLEGE AND CONFERENCE CENTRE TRAINING SERVICES \$ 12/04/2019 EF064445 OWEN G ISBEL ART SALES \$ 12/04/2019 EF064445 MAIA FINANCIAL LEASING PAYMENTS IT AND PHOTOCOPY EQUIPMENT \$ 12/04/2019 EF064447 ANDEW HUNT STAFF REIMBURSEMENT \$ \$ 12/04/2019 EF064448 BUSSELTON CROQUET CLUB INC CAR PARK RETAINING WALL 50% \$ \$ 12/04/2019 EF064449 STRATEGEN ENVIRONMENTAL CONSULTANTS PTVLTD CONSULTANCY SE	76.66 44,814.00 216,802.50 271.05 3,520.00 363.00
12/04/2019 EF064440 NICHOLLS MACHINERY PLANT PURCHASES / SERVICES / PARTS \$ 12/04/2019 EF064441 BUSSELTON TENNIS CLUB KIDSPORT VOUCHERS \$ 12/04/2019 EF064442 COLES COUNCIL & STAFF REFRESHMENTS \$ 12/04/2019 EF064443 TECHNOLOGY ONE LIMITED SOFTWARE SERVICES \$ 12/04/2019 EF064444 TRINITY COLLEGE AND CONFERENCE CENTRE TRAINING SERVICES \$ 12/04/2019 EF064445 OWEN G ISBEL ART SALES \$ 12/04/2019 EF064445 OWEN G ISBEL ART SALES \$ 12/04/2019 EF064445 MOREW HUNT STAFF REIMBURSEMENT \$ 12/04/2019 EF064448 BUSSELTON CROQUET CLUB INC CAR PARK RETAINING WALL 50% \$ 12/04/2019 EF064449 STRATEGEN ENVIRONMENTAL CONSULTANTS PTY LID CONSULTANCY SERVICES \$ 12/04/2019 EF0644450 CELIA CLARE ART SALES \$ \$ 12/04/2019 EF064450 CELIA CLARE ART SALES \$ \$ 12/04	44,814.00 216,802.50 271.05 3,520.00 363.00
12/04/2019 EF064441 BUSSELTON TENNIS CLUB KIDSPORT VOUCHERS \$ 12/04/2019 EF064442 COLES COUNCIL & STAFF REFRESHMENTS \$ 12/04/2019 EF064443 TECHNOLOGY ONE LIMITED SOFTWARE SERVICES \$ 12/04/2019 EF064443 TECHNOLOGY ONE LIMITED SOFTWARE SERVICES \$ 12/04/2019 EF064444 TRINITY COLLEGE AND CONFERENCE CENTRE TRAINING SERVICES \$ 12/04/2019 EF064445 MAIN FINANCIAL LEASING PAYMENTS IT AND PHOTOCOPY EQUIPMENT \$ 12/04/2019 EF064445 MAIN FINANCIAL LEASING PAYMENTS IT AND PHOTOCOPY EQUIPMENT \$ 12/04/2019 EF064445 BUSSELTON CROQUET CLUB INC CAR PARK RETAINING WALL 50% \$ 12/04/2019 EF064449 STRATEGEN ENVIRONMENTAL CONSULTANTS PTY LTD CONSULTANCY SERVICES \$ 12/04/2019 EF064450 CELIA CLARE ART SALES \$ 12/04/2019 EF064450 CELIA CLARE ART SALES \$ 12/04/2019 EF064451 TRAFFIC COLUTERS \$ \$ <	216,802.50 271.05 3,520.00 363.00
12/04/2019 EF064442 COLES COLINCIL & STAFF REFRESHMENTS \$ 12/04/2019 EF064443 TECHNOLOGY ONE LIMITED SOFTWARE SERVICES \$ 12/04/2019 EF064444 TRINITY COLLEGE AND CONFERENCE CENTRE TRAINING SERVICES \$ 12/04/2019 EF064444 TRINITY COLLEGE AND CONFERENCE CENTRE TRAINING SERVICES \$ 12/04/2019 EF064445 OWEN G ISBEL ART SALES \$ 12/04/2019 EF064445 MAIA FINANCIAL LEASING PAYMENTS IT AND PHOTOCOPY EQUIPMENT \$ 12/04/2019 EF064447 ANDREW HUNT STAFF REIMBURSEMENT \$ 12/04/2019 EF064448 BUSSELTON CROQUET CLUB INC CAR PARK RETAINING WALL 50% \$ 12/04/2019 EF064449 STRATEGEN ENVIRONMENTAL CONSULTANTS PTVLTD CONSULTANCY SERVICES \$ 12/04/2019 EF064450 CELIA CLARE ART SALES \$ 12/04/2019 EF064451 TRAFFIC COLUTERS \$ \$ 18/04/2019 EF064452 CELIA CLARE ART SALES \$ 18/04/2019 <t< td=""><td>271.05 3,520.00 363.00</td></t<>	271.05 3,520.00 363.00
12/04/2019 EF064442 COLES COLINCIL & STAFF REFRESHMENTS \$ 12/04/2019 EF064443 TECHNOLOGY ONE LIMITED SOFTWARE SERVICES \$ 12/04/2019 EF064444 TRINITY COLLEGE AND CONFERENCE CENTRE TRAINING SERVICES \$ 12/04/2019 EF064444 TRINITY COLLEGE AND CONFERENCE CENTRE TRAINING SERVICES \$ 12/04/2019 EF064445 OWEN G ISBEL ART SALES \$ 12/04/2019 EF064445 MAIA FINANCIAL LEASING PAYMENTS IT AND PHOTOCOPY EQUIPMENT \$ 12/04/2019 EF064447 ANDREW HUNT STAFF REIMBURSEMENT \$ 12/04/2019 EF064448 BUSSELTON CROQUET CLUB INC CAR PARK RETAINING WALL 50% \$ 12/04/2019 EF064449 STRATEGEN ENVIRONMENTAL CONSULTANTS PTVLTD CONSULTANCY SERVICES \$ 12/04/2019 EF064450 CELIA CLARE ART SALES \$ 12/04/2019 EF064451 TRAFFIC COLUTERS \$ \$ 18/04/2019 EF064452 CELIA CLARE ART SALES \$ 18/04/2019 <t< td=""><td>271.05 3,520.00 363.00</td></t<>	271.05 3,520.00 363.00
12/04/2019 EF064443 TECHNOLOGY ONE LIMITED SOFTWARE SERVICES \$ 12/04/2019 EF064444 TRINITY COLLEGE AND CONFERENCE CENTRE TRAINING SERVICES \$ 12/04/2019 EF064445 OWEN G ISBEL ART SALES \$ 12/04/2019 EF064445 OWEN G ISBEL ART SALES \$ 12/04/2019 EF064445 MAIA FINANCIAL LEASING PAYMENTS IT AND PHOTOCOPY EQUIPMENT \$ 12/04/2019 EF064447 ANDREW HUNT STAFF REIMBURSEMENT \$ 12/04/2019 EF064448 BUSSELTON CROQUET CLUB INC CAR PARK RETAINING WALL 50% \$ 12/04/2019 EF064449 STRATEGEN ENVIRONMENTAL CONSULTANTS PTY LTD CONSULTANCY SERVICES \$ 12/04/2019 EF064450 CELIA CLARE ART SALES \$ 12/04/2019 EF064450 CELIA CLARE ART SALES \$ 18/04/2019 EF064451 TRAFFIC COISTICS AUSTRALIA TRAFFIC COUNTERS \$ 18/04/2019 EF064452 ELLIOTS IRRIGATION PTY LTD IRRIGATION SERVICES \$ 18/04/2019	3,520.00 363.00
12/04/2019 EF064444 TRINITY COLLEGE AND CONFERENCE CENTRE TRAINING SERVICES \$ 12/04/2019 EF064445 OWEN G ISBEL ART SALES \$ 12/04/2019 EF064445 MAIA FINANCIAL LEASING PAYMENTS IT AND PHOTOCOPY EQUIPMENT \$ 12/04/2019 EF064445 MAIA FINANCIAL LEASING PAYMENTS IT AND PHOTOCOPY EQUIPMENT \$ 12/04/2019 EF064445 MAIN FINANCIAL LEASING PAYMENTS IT AND PHOTOCOPY EQUIPMENT \$ 12/04/2019 EF064445 BUSSELTON CROQUET CLUB INC CAR PARK RETAINING WALL 50% \$ 12/04/2019 EF064449 STRATEGEN ENVIRONMENTAL CONSULTANTS PTY LTD CONSULTANCY SERVICES \$ 12/04/2019 EF064450 CELIA CLARE ART SALES \$ 18/04/2019 EF064451 TRAFFIC COJSTICS AUSTRALIA TRAFFIC COUNTERS \$ 18/04/2019 EF064452 ELLIOTS IRRIGATION PTY LTD IRRIGATION SERVICES \$ 18/04/2019 EF064453 WALGA WALGA TRAINING SERVICES \$	363.00
12/04/2019 EF064445 OWEN G ISBEL ART SALES \$ 12/04/2019 EF064446 MAIA FINANCIAL LEASING PAYMENTS IT AND PHOTOCOPY EQUIPMENT \$ 12/04/2019 EF064447 ANDREW HUNT STAFF REIMBURSEMENT \$ 12/04/2019 EF064447 ANDREW HUNT STAFF REIMBURSEMENT \$ 12/04/2019 EF064449 STRATEGEN ENVIRONMENTAL CONSULTANTS PT/LTD CONSULTANCY SERVICES \$ 12/04/2019 EF064450 CELIA CLARE ART SALES \$ 12/04/2019 EF064450 CELIA CLARE ART SALES \$ 12/04/2019 EF064450 CELIA CLARE ART SALES \$ 18/04/2019 EF064451 TRAFFIC COUNTERS \$ 18/04/2019 EF064452 ELLIOTS IRRIGATION PTY LTD IRRIGATION SERVICES \$ 18/04/2019 EF064453 WALGA WALGA TRAINING SERVICES \$	
12/04/2019 EF064446 MAIA FINANCIAL LEASING PAYMENTS IT AND PHOTOCOPY EQUIPMENT \$ 12/04/2019 EF064447 ANDREW HUNT STAFF REIMBURSEMENT \$ 12/04/2019 EF064448 BUSSEITON CROQUET CLUB INC CAR PARK RETAINING WALL 50% \$ 12/04/2019 EF064449 STRATEGEN ENVIRONMENTAL CONSULTANTS PTY LTD CONSULTANCY SERVICES \$ 12/04/2019 EF064450 CELIA CLARE ART SALES \$ 18/04/2019 EF064451 TRAFFIC COLISTICS AUSTRALIA TRAFFIC COUNTERS \$ 18/04/2019 EF064452 ELILOTS IRRIGATION PTY LTD IRRIGATION SERVICES \$ 18/04/2019 EF064453 WALGA WALGA TRAINING SERVICES \$	364.80
12/04/2019 EF064447 ANDREW HUNT STAFF REIMBURSEMENT \$ 12/04/2019 EF064448 BUSSELTON CROQUET CLUB INC CAR PARK RETAINIOS WALL 50% \$ 12/04/2019 EF064449 STRATEGEN ENVIRONMENTAL CONSULTANTS PTY LID CONSULTANCY SERVICES \$ 12/04/2019 EF064450 CELIA CLARE ART SALES \$ 12/04/2019 EF064451 TRAFFIC COUNTERS \$ 18/04/2019 EF064452 ELLIOTS IRRIGATION PTY LTD IRRIGATION SERVICES \$ 18/04/2019 EF064452 KLIGAT WALGA WALGA TRAINING SERVICES \$	
12/04/2019 EF064448 BUSSELTON CRQUET CLIB INC CAR PARK RETAINING WALL 50% \$ 12/04/2019 EF064449 STRATEGEN ENVIRONMENTAL CONSULTANTS PTY LTD CONSULTANCY SERVICES \$ 12/04/2019 EF064450 CELLA CLARE ART SALES \$ 12/04/2019 EF0644510 CELLA CLARE ART SALES \$ 18/04/2019 EF064451 TRAFFIC COUNTERS \$ 18/04/2019 EF064452 ELLIOTS IRRIGATION PTY LTD IRRIGATION SERVICES \$ 18/04/2019 EF064452 WALGA WALGA TRAINING SERVICES \$	194,907.07
12/04/2019 EF064448 BUSSELTON CRQUET CLIB INC CAR PARK RETAINING WALL 50% \$ 12/04/2019 EF064449 STRATEGEN ENVIRONMENTAL CONSULTANTS PTY LTD CONSULTANCY SERVICES \$ 12/04/2019 EF064450 CELLA CLARE ART SALES \$ 12/04/2019 EF0644510 CELLA CLARE ART SALES \$ 18/04/2019 EF064451 TRAFFIC COUNTERS \$ 18/04/2019 EF064452 ELLIOTS IRRIGATION PTY LTD IRRIGATION SERVICES \$ 18/04/2019 EF064452 WALGA WALGA TRAINING SERVICES \$	140.15
12/04/2019 EF064449 STRATEGEN ENVIRONMENTAL CONSULTANTS PTY LTD CONSULTANCY SERVICES \$ 12/04/2019 EF064450 CELIA CLARE ART SALES \$ 18/04/2019 EF064451 TRAFFIC LOGISTICS AUSTRALIA TRAFFIC COUNTERS \$ 18/04/2019 EF064452 ELLIOTS IRRIGATION PTY LTD IRRIGATION SERVICES \$ 18/04/2019 EF064453 WALGA WALGA TRAINING SERVICES \$	1,485.00
12/04/2019 EF064450 CELIA CLARE ART SALES \$ 18/04/2019 EF064451 TRAFFIC COUNTERS \$ 18/04/2019 EF064452 ELLIOTS IRRIGATION PTY LTD IRRIGATION SERVICES \$ 18/04/2019 EF064453 WALGA WALGA TRAINING SERVICES \$	8,296.86
18/04/2019 EF064451 TRAFFIC LOGISTICS AUSTRALIA TRAFFIC COUNTERS \$ 18/04/2019 EF064452 ELLIOTS IRRIGATION PTY LTD IRRIGATION SERVICES \$ 18/04/2019 EF064453 WALGA WALGA TRAINING SERVICES \$	
18/04/2019 EF064452 ELLIOTS IRRIGATION PTY LTD IRRIGATION SERVICES \$ 18/04/2019 EF064453 WALGA WALGA TRAINING SERVICES \$	68.00
18/04/2019 EF064453 WALGA WALGA TRAINING SERVICES \$	2,125.00
	838.20
18/04/2019 EF064454 TRAFFIC FORCE TRAFFIC MANAGEMENT SERVICES \$	1,721.50
	19,787.35
18/04/2019 EF064455 QUEST SOFTWARE INTERNATIONAL LIMITED COMPUTER SOFTWARE SUPPLIER \$	3,755.10
18/04/2019 EF064456 BEYOND SAFETY PROTECTIVE CLOTHING SUPPLIER \$	147.15
18/04/2019 EF064457 CLEVERPATCH VACATION CARE SUPPLIES \$	793.75
18/04/2019 EF064458 BUSSELTON HYDRAULIC SERVICES INC CANCELLED FUNDS TRANSFER \$	-
18/04/2019 EF064459 XPANSE COMPUTER SOFTWARE SUPPLIER \$	1,573.00
18/04/2019 EF064460 ADELPHI TAILORING COMPANY PROTECTIVE CLOTHING SUPPLIER \$	310.20
18/04/2019 EF064461 METTLER TOLEDO LIMITED WASTE FACILITY WEIGHBRIDGE SERVICE \$	2,673.00
18/04/2019 EF064462 JIGSAW SIGNS & PRINT SIGNAGE SERVICES \$	2,185.00
18/04/2019 EF064463 BUNBURY TRUCKS PLANT PURCHASES / SERVICES / PARTS \$	4,966.18
18/04/2019 EF064464 COMBINED TEAM SERVICES TRAINING SERVICES \$	3,960.00
18/04/2019 EF064465 AR PLUMBING & GAS SERVICE PLUMBING SERVICES \$	5,517.60
18/04/2019 EF064466 ALLMARK & ASSOCIATES PTY LTD ENGRAVING PLAQUE \$	352.00
18/04/2019 EF064467 ARBOR GUY TREE MAINTENANCE SERVICES \$	1,914.00
18/04/2019 EF064468 NAOMI SEARLE STAFF REIMBURSEMENT \$	90.00
18/04/2019 EF064469 BUNBURY SUBARU VEHICLE PURCHASES / SERVICES / PARTS \$	275.19
18/04/2019 EF064470 LANDSAVE ORGANICS LANDSCAPING SERVICE \$	6,336.00
18/04/2019 EF064471 HOLCIM (AUSTRALIA) PTY LTD CONCRETE SERVICES \$	6,476.18
18/04/2019 EF064472 PRIME SUPPLIES SAFETY EQUIPMENT \$	2,303.73
18/04/2019 EF064473 ST JOHN AMBULANCE TRAINING SERVICES \$	28.00
18/04/2019 EF064474 HEATLEYS SAFETY & INDUSTRIAL SAFETY EQUIPMENT \$	622.04
18/04/2019 EF064475 DATABASE CONSULTANTS AUSTRALIA DATABASE SERVICES \$	4,232.80
18/04/2019 EF064476 ARTISAN PAVING PAVING SERVICES \$	3,000.00
18/04/2019 EF0047/0 ANDRE FAIL 3 18/04/2019 EF00477 VORGEE PTY LTD GYM GOODS \$	1,191.30
18/04/2019 EF064478 PAY-PLAN PTY LTD \$SALARY PACKAGING \$	540.45
18/04/2019 EF064479 ENVIRONEX INTERNATIONAL PTY LTD POOL CHEMICALS FOR GLC \$	2,709.75
18/04/2019 EF064480 SCOPE BUSINESS IMAGING ELECTRONIC EQUIPMENT \$	577.50
18/04/2019 EF064481 PHASE 3 LANDSCAPE CONSTRUCTION PTY LTD LANDSCAPING SERVICES \$	3,501.64
18/04/2019 EF064482 CRANEFORD PLUMBING PTY LTD PLUMBING SERVICES \$	3,899.14
18/04/2019 EF064483 CIVIL/STRUCTURAL CONSULTING PTY LTD STRUCTURAL INSPECTIONS \$	1,420.65
18/04/2019 EF064484 JS ROADSIDE PRODUCTS ROADSIDE PRODUCTS \$	6,633.00
	495.00
18/04/2019 EF064486 WEST AUSTRALIAN MECHANICAL SERVICES AIR CONDITIONING SRVICES \$	662.71
18/04/2019 EF064487 GRACE RECORDS MANAGEMENT (AUSTRALIA) PTY LTD STORAGE SERVICES \$	394.04
18/04/2019 EF064488 CAREERSPOT PTY LTD ADVERTISING SERVICES \$	376.20
18/04/2019 EF064489 OCEANIC MARINE MARINE SERVICES \$	202.50
18/04/2019 EF064490 ESPLANADE HOTEL FREMANTLE BY RYDGES ACCOMMODATION \$	2,176.50
	3,568.40
18/04/2019 EF064492 SOUTH WEST WINDSCREEN & GLASS PLANT WINDSCREEN REPAIRS \$	
18/04/2019 EF064493 PROTECTOR FIRE SERVICES TRAINING SERVICES \$	375.00
	7,962.90
18/04/2019 EF064494 RST WELDING & FABRICATIONS TRAILER MANUFACTURE \$	
	7,962.90
18/04/2019 EF064494 RST WELDING & FABRICATIONS TRAILER MANUFACTURE \$ 18/04/2019 EF064495 PLANET FOOTPRINT PTY LTD IT SOFTWARE \$	7,962.90 4,000.00 988.90
18/04/2019 EF064494 RST WELDING & FABRICATIONS TRAILER MANUFACTURE \$ 18/04/2019 EF064495 PLANET FOOTPRINT PTY LTD IT SOFTWARE \$ 18/04/2019 EF064496 WESTSIDE TILT TRAY SERVICE ABANDONED CAR REMOVAL \$	7,962.90 4,000.00 988.90 165.00
18/04/2019 EF064494 RST WELDING & FABRICATIONS TRAILER MANUFACTURE \$ 18/04/2019 EF064495 PLANET FOOTPRINT PTY LTD IT SOFTWARE \$	7,962.90 4,000.00 988.90

IMPO200 PERSOND CONT CARAFTHEE CARAFT NEEL S 64.00 IMPO2005 INCOMENT CONTRACTAL INCOMENT CONTRACTAL INCOMENT INCOMENT INCOMENT IMPO2005 INCOMENT CONTRACTAL INCOMENT INTERNATIONAL INCOMENT INTERNATIONAL INCOMENT INTERNATIONAL						
IMPACT EXERCISE 5 7400 IMPACTS FERSIONAL SOLUTIONS LOTTONIC SUBJECTS 5 1.61.00 IMPACTS FERSIONAL SOLUTIONS LOTTONIC SUBJECTS 5 1.61.00 IMPACTS FERSIONAL SOLUTIONS LOTTONIC SUBJECTS 5 5.55.00 IMPACTS FERSIONAL SOLUTIONS LOTTONIC SUBJECTS 5 5.55.00 IMPACTS FERSIONAL SOLUTIONS LOTTONIC SUBJECTS 5 5.55.00 IMPACTS FERSIONAL SOLUTIONS LOTTONIC SUBJECTS 5 1.62.00	18/04/2019	EF064499	OFFICEMAX AUSTRALIA LTD	STATIONERY SUPPLIES	\$	713.87
IAM/2003 FERSON DEFESSIONAL SOLUTIONS JUSTIMUS 5 1.1000.00 IAM/2003 FERSON DEFESSIONAL SOLUTIONS ADMITTINIC 5 1.1000.00 IAM/2003 FERSON DEFESSIONAL SOLUTIONS ADMITTINIC 5 1.1000.00 IAM/2003 FERSON DEFESSIONAL SOLUTIONS ADMITTINIC 5 1.1200.00 IAM/2003 FERSON DEFESSIONAL SOLUTIONS CALALANCESSIONAL SOLUTIONS 5 1.4200.00 IAM/2003 FERSON DEFESSIONAL SOLUTIONS CALALANCESSIONAL SOLUTIONS 5 1.200.00 IAM/2003 FERSON DEFESSIONAL SOLUTIONS ADMITTINIC ALLANCESSIONAL SOLUTIONS 5 1.200.00 IAM/2003 FERSON DEFESSIONAL AND ADMITTINIC ALLANCESSIONAL SOLUTIONS 5 1.200.00 IAM/2003 FERSON DEFESSIONAL AND ADMITTINIC ALLANCESSIONAL SOLUTIONS 5 <td>18/04/2019</td> <td>EF064500</td> <td>CAPE CRANE HIRE</td> <td>CRANE HIRE</td> <td>\$</td> <td>643.50</td>	18/04/2019	EF064500	CAPE CRANE HIRE	CRANE HIRE	\$	643.50
IAM/2003 FERSON DEFESSIONAL SOLUTIONS JUSTIMUS 5 1.1000.00 IAM/2003 FERSON DEFESSIONAL SOLUTIONS ADMITTINIC 5 1.1000.00 IAM/2003 FERSON DEFESSIONAL SOLUTIONS ADMITTINIC 5 1.1000.00 IAM/2003 FERSON DEFESSIONAL SOLUTIONS ADMITTINIC 5 1.1200.00 IAM/2003 FERSON DEFESSIONAL SOLUTIONS CALALANCESSIONAL SOLUTIONS 5 1.4200.00 IAM/2003 FERSON DEFESSIONAL SOLUTIONS CALALANCESSIONAL SOLUTIONS 5 1.200.00 IAM/2003 FERSON DEFESSIONAL SOLUTIONS ADMITTINIC ALLANCESSIONAL SOLUTIONS 5 1.200.00 IAM/2003 FERSON DEFESSIONAL AND ADMITTINIC ALLANCESSIONAL SOLUTIONS 5 1.200.00 IAM/2003 FERSON DEFESSIONAL AND ADMITTINIC ALLANCESSIONAL SOLUTIONS 5 <td>18/04/2019</td> <td>EF064501</td> <td>ELECTRONIC SCOREBOARDS AUSTRALIA</td> <td>ELECTRONIC SCOREBOARDS</td> <td>\$</td> <td>748.00</td>	18/04/2019	EF064501	ELECTRONIC SCOREBOARDS AUSTRALIA	ELECTRONIC SCOREBOARDS	\$	748.00
IMM/2019 FE64600 IMM/CER ADMENTION IMM/DEC 5 11.000 IMM/2019 FE64600 PMOSCO EMOSCO 5 1.95 / 4.95 /					\$	
1340/2019 F06666 FORUCE ADDATES 5 1975 1340/2019 F06665 FORUCE ADDATES 5 5660 1340/2019 F06665 FORUCE ADDATES 5 11260 1340/2019 F06665 FORUE ADDATES COUNTING FUNCTION			VISAGE PRODUCTIONS			
1940/001 FORUS AMERICANO PARTS \$ 5.888. 1940/2010 FORUS COULS RANT COULS RANT COULS RANT 1.440.00 1940/2010 FORUS COULS RANT COULS RANT 1.440.00 1.440.00 1940/2010 FORUS COULS RANT COULS RANT 1.440.00 1940/2010 FORUS COULS RANT AUTO TO COMMANCE FALL 1.440.00 1940/2010 FORUS COULS RANT AUTO TO COMMANCE ROWER 1.440.00 1940/2010 FORUS RANTERSON RANT AUTO TO COMMANCE ROWER 1.440.00 1940/2010 FORUS RANTERSON RANT S 1.400.00 1940/2010 FORUS RANTERSON RANT S 1.400.00 1940/2010 FORUS RANTERSON RANTE S 1.400.00 1940/2010 FORUS RANTERSON R			DYMOCKS - BUSSELTON			
IMPORTOR FF64658 RC (VILL & RAMT ICX/AUTOR & RAMTHER: VARIOUS () 1.122 IMPORTOR IM						
IMPUT019 FORMULT KULDID WATE KUDID WATE SERVICE S JABBOR IMPUT019 FORMULT KUDID WATE SERVICE S 21.462.25 IMPUT019 FORMULT KUDID WATE SERVICE S 21.462.25 IMPUT01 FORMULT KUDID WATE SERVICE S 21.462.25 IMPUT01 FORMULT KUDID WATE SERVICE S 21.462.25 IMPUT01 FORMULT KUDID WATE SERVICE S 7.460.45 IMPUT01 FORMULT WATE SERVICE S 7.460.45 7.460.45 IMPUT01 FORMULT WATE SERVICE S 7.460.45 7.460.45 IMPUT01 FORMULT WATE SERVICES S 7.460.45 7.460.45 7.460.45 7.460.45 7.460.45 7.460.45 7.460.45 7.460.45 7.460.45 7.460.45						
1300/2019 FORKER 10 12						
IMMOV103 FIGA6300 PYRERT ECHAGLOGES PY UD CCT VPEOUCS AND SERVICES \$ 23.44.0000 \$ 7.66.0000 \$ 7.66.00000000000000000000000						
1380/2019 IF066320 CONSULTM WAST CONSULTING AUDIT & CONTAINCE REPORT \$ 4.0000 1380/2019 IF066131 RUINDER SUMPLISS OUT WAST BUILDER PODIC SUMPLISS \$ 1000 1380/2019 IF066131 RUINDER SUMPLISS OUT WAST BUILDER PODIC SUMPLISS \$ 1000 1380/2019 IF066131 WAST MERT TWY BUSS INTO UNDERN ASSOCIATION RETOLATION SUPPLISS \$ 2.367 1380/2019 IF066131 CHERT STORM AND YADA MARTENANCE MARTENANCE WAST WAST SUST AND UNDERN MARTENANCE WAST WAST SUST AND UNDERN WAST AND UNDERN WAST AND UNDERN WAST AND UNDERN WAST SUST AND UNDERN WAST AND UNDERN WAST AND UNDERN WAST SUST AND UNDERN WAST SUST AND UNDERN WAST AND UND						
ISBN/2019 EF064511 BUILDING SUPPLIES DUTL WEST BUILDING PRODUCT SUPPLIER \$ TP000 1200/2019 EF064512 VORK WEITIGS CALTAL NAS MERTIGS \$ 1.00/17 1200/2019 EF064512 VORK WEITIGS CALTAL NAS MERTIGS \$ 1.00/17 1200/2019 EF064512 VORK WEITIGS CALTAL NAS MERTIGS \$ 0.00/17 1200/2019 EF064515 VORK WEITIGS MARTINANCE SERVICES \$ 0.40/2019 1200/2019 EF064516 VORK WEITIGS ADVARTINANCE SERVICES \$ 0.40/2019 1200/2019 EF064512 MARTING SERVICES \$ 0.40/2019 \$ 0.40/2019 \$ 0.40/2019 \$ 0.40/2019 \$ 0.40/2019 \$ 0.40/2019 \$ 0.40/2019 \$ 0.20/2019 \$ 0.40/2019 \$ 0.20/2019 \$ 0.20/2019 \$ 0.20/2019 \$ 0.20/2019 \$ 0.20/2019 \$ 0.20/2019 \$ 0.20/2019 \$ 0.20/2019 \$ 0.20/2019	18/04/2019	EF064509	SPYKER TECHNOLOGIES PTY LTD	CCTV PRODUCTS AND SERVICES		25,241.62
130/2019 FR64512 WORK METRICS MAILTANE SAFETY SOTTWARE 5 1.000 120/2019 FR64513 COLSCOMAL COLKICA SAFETY REPRESENTING 5 1.017, 701 120/2019 FR64513 COLSCOMAL COLKICA SAFETY REPRESENTING 5 5 3.012 120/2019 FR64513 COLSCOMAL COLKICA SAFETY REPRESENTING 5 5 3.012 120/2019 FR64513 COLSCOMAL COLKICA SAFETY REPRESENTING 5 3 3.012 120/2019 FR64513 CALLER SAFETY TD PAUELTSAFETY TD PAUELTSAFETY TA 3 3.012 120/2019 FR64513 KLLLY SAUDO SMULL SAFETY TD PAUELTSAFETY TD TD PAUELTSAFETY TA 3 3.012<	18/04/2019	EF064510	CONSILIUM WASTE CONSULTING	AUDIT OF COMPLIANCE REPORT	\$	4,400.00
18/07/09 FF064513 COLS.COM AU COUNCL STATE FIRERISMENTS \$ 1.091.75 18/07/09 FF06451 MAGAZER TIVER BUSICINOUNDISM ASCOLUME RETICUATION SUPPLIES \$ 2.337.20 18/07/09 FF06451 MAGAZER TIVER BUSICINOUNDISM ASCOLUME RETICUATION SUPPLIES \$ 1.237.20 18/07/09 FF06451 MARTICOME TIVE AUX MONANTENANCE RETICUATION SUPPLIES \$ 1.237.20 18/07/09 FF064518 MARTICOME TIVE TIVE ADVERTISM SUPPLIES \$ 1.255.20 18/07/09 FF064518 MARTICOME SUPPLIES RELECTIONIC SUPPLIES \$ 1.255.20 18/07/09 FF064518 MARTICOMEST PT/ ID ADVERTISM SUPPLIES \$ 1.255.20 18/07/09 FF064518 MARTICOMEST PT/ ID PMARTICAMERTS \$ 1.255.20 18/07/09 FF064518 MARTICOMEST PT/ ID PMARTICAMERTS \$ 1.255.20 18/07/09 FF064528 MARTICAMERTS \$ 1.255.20 \$ 1.255.20 18/07/09 FF064528 MARTICAMERTS \$ 1.255.20 \$ 1.255.20 <td>18/04/2019</td> <td>EF064511</td> <td>BUILDING SUPPLIES SOUTH WEST</td> <td>BUILDING PRODUCT SUPPLIER</td> <td>\$</td> <td>760.00</td>	18/04/2019	EF064511	BUILDING SUPPLIES SOUTH WEST	BUILDING PRODUCT SUPPLIER	\$	760.00
18/07/09 FF064513 COLS.COM AU COUNCL STATE FIRERISMENTS \$ 1.091.75 18/07/09 FF06451 MAGAZER TIVER BUSICINOUNDISM ASCOLUME RETICUATION SUPPLIES \$ 2.337.20 18/07/09 FF06451 MAGAZER TIVER BUSICINOUNDISM ASCOLUME RETICUATION SUPPLIES \$ 1.237.20 18/07/09 FF06451 MARTICOME TIVE AUX MONANTENANCE RETICUATION SUPPLIES \$ 1.237.20 18/07/09 FF064518 MARTICOME TIVE TIVE ADVERTISM SUPPLIES \$ 1.255.20 18/07/09 FF064518 MARTICOME SUPPLIES RELECTIONIC SUPPLIES \$ 1.255.20 18/07/09 FF064518 MARTICOMEST PT/ ID ADVERTISM SUPPLIES \$ 1.255.20 18/07/09 FF064518 MARTICOMEST PT/ ID PMARTICAMERTS \$ 1.255.20 18/07/09 FF064518 MARTICOMEST PT/ ID PMARTICAMERTS \$ 1.255.20 18/07/09 FF064528 MARTICAMERTS \$ 1.255.20 \$ 1.255.20 18/07/09 FF064528 MARTICAMERTS \$ 1.255.20 \$ 1.255.20 <td>18/04/2019</td> <td>EF064512</td> <td>WORK METRICS</td> <td>HEALTH AND SAFETY SOFTWARE</td> <td>\$</td> <td>110.00</td>	18/04/2019	EF064512	WORK METRICS	HEALTH AND SAFETY SOFTWARE	\$	110.00
1300/2003 EF064514 MARGAET INVER BUSSICION FOURISM ASSOCIATION GAAT INCOME THE INSTANCE SERVICES 5 2,13,42 1300/2003 EF064516 IVERTTS HOME AND YARD MAINTENANCE MERCUANT TO SUPPLIES 5 5,40,10 1300/2003 EF064516 IVERTTS HOME AND YARD MAINTENANCE SERVICES 5 5,40,10 1300/2003 EF064516 IVERTTS HOME AND YARD MAINTENANCE SERVICES 5 2,23,27 1300/2003 EF064510 IVERTTS HOME AND YARD MAINTENANCE SERVICES 5 2,23,570 1300/2003 EF064520 CALIRES SERVICES 5 2,23,570 1300/2003 EF064520 CALIRES SERVICES 5 2,23,570 1300/2003 EF064527 CALIRES SERVICES 5 2,23,570 1300/2003 EF064527 CALIRES SERVICES 5 2,20,570 1300/2003 EF064527 CALIRES CALIRES SERVICES 5 7,864,50 1300/2003 EF064527 CALIRES CALIRES SERVICES 4 2,20,00 1300/2003 EF064528 ANDEL CALIRES CALIRES CALIRES CALIRES SERVICES 5 7,864,50 <td></td> <td>EF064513</td> <td>COLES.COM.AU</td> <td>COUNCIL & STAFF REFRESHMENTS</td> <td>Ś</td> <td>1.091.76</td>		EF064513	COLES.COM.AU	COUNCIL & STAFF REFRESHMENTS	Ś	1.091.76
IBM/2019 EF664515 POLYLINK IETE/LATON SJPPLIS \$ 2.387.20 \$ 3.487.20 \$ 5.487.20 \$ 5.487.20 \$ 5.487.20 \$ 5.487.20 \$ 5.487.20 \$ 5.487.20 \$ 5.487.20 \$ 5.487.20 \$ 5.487.20 \$ 5.487.20 \$ 5.487.20 \$ 5.487.20 \$ 5.487.20 \$ 5.487.20 \$ 5.47.20 \$ 5.47.20 \$ 5.47.20 \$ 5.47.20 \$ 5.27.250 \$ 7.27.86 \$ 7.27.86 \$ 7.27.86 \$ 7.27.86 \$ 7.27.86 \$ 7.27.86 \$ 7.27.86 \$ 7.27.86 \$ 7.27.86 \$ 7.27.86 \$ 7.27.86 \$ 7.27.86 \$ 7.27.86 \$ 7.27.86 \$ 7.27.86 \$ 7.27.85 \$ 7.27.86 \$ 7.27.86 \$ 7.27.86 \$ 7.27.85 \$ 7.27.85 \$ 7.27.85 \$ 7.27.85 \$ 7.27.85 \$ 7.27.85 \$ 7.27.85 \$ 7.27.85 \$ 7.27.8						
1500/2019 FP64516 VILETTS HORE AND YARD MANTENANCE MAINTENANCE SERVICES \$ 6,46,200 1500/2019 FP64518 MAINTENANCE SERVICES \$ 6,46,200 \$ 5,46,200 \$ 1,40,4200 \$ 7,46,400 \$						
1804/2019 EFG6521 DA GANNES PP 1/10 PUNIC FARMINE \$ 9.44/20 1804/2019 EFG6521 MARKITSKI ENVICES \$ 3.561.91 1804/2019 EFG6521 MARKITSKI ENVICES \$ 2.531.00 1804/2019 EFG6521 MARKITSKI ENVICES \$ 2.531.00 1804/2019 EFG6522 REVECS \$ 7.035.00 1804/2019 EFG6522 REVECS \$ 7.035.00 1804/2019 EFG6522 REVECS \$ 7.035.00 1804/2019 EFG6522 REVECS PTORE \$ 7.035.00 1804/2019 EFG6522 REVECS PTORE \$ 7.035.00 1804/2019 EFG6525 REVE						
1309/2019 EFG6528 MARETTORIC PTVTD ADVERTING SERVICES \$ 3.96.9 1309/2019 EFG6528 CLUBE PROFESSIONAL SERVICES \$ 2255.00 1309/2019 EFG6528 CLUBE PROFESSIONAL SERVICES \$ 7.728.60 1309/2019 EFG6528 CLUBE PROFESSIONAL SERVICES \$ 7.728.60 1309/2019 EFG6528 CONDUCTION TO CONTRUS TELE PROFESSIONAL SERVICES \$ 6.730.00 1309/2019 EFG6528 CONDUCTION TO CONTRUS TELE PROFESSIONAL SERVICES \$ 6.730.00 1309/2019 EFG6528 CONDUCTION TO CONTRUS PROFESSIONESCOURDANDERSIONES \$ 1.360.00 1309/2019 EFG6528 CONTRUE PROFESSIONESCOURDANDERSIONES \$ 4.290.00 1309/2019 EFG6528 CONTRUE PROFESSIONESCOURDANDERSIONESCOURDANDERSIONESCOURDANDERSIONES \$ 4.290.00 1309/2019 EFG6528 CONTRUE PROFESSIONESCOURDANDERSIONESCOU						
180/2009 EFG6520 KLLYS AUDO VOSUAL SERVICES \$ 1350.00 180/2009 EFG6520 CLUBE ROPCISSONAL SERVICES Y \$ 100.00 180/2019 EFG6520 CLUBE ROPCISSONAL SERVICES Y \$ 100.00 180/2019 EFG6521 APP CORPORATION PTY LTD PROJECT SUPPLIE \$ 100.00 180/2019 EFG6520 CAMERING METAL INDUSTRIS \$ 111.00 TYPE RECYCLIM \$ 100.00 180/2019 EFG6520 CAMERING METAL INDUSTRIS \$ 111.00 TYPE RECYCLIM \$ 100.00 180/2019 EFG6520 RECYCLIM PTY LD TYPE RECYCLIM PTY LD \$ 728.65 180/2019 EFG65250 RECYCLIM PTY LD DORK AMARTANCKES \$ 4.200.00 180/2019 EFG6520 RECKLING SERVICES PTY LD DORK AMARTANCKES \$ 4.200.00 180/2019 EFG6520 RECKLING SERVICES PTY LD DORK AMARTANCKES \$ 4.200.00 180/2019 EFG6520 RECKLING SERVICES PTY LD DORK AMARTANCKES \$ 4.200.00 180/2019 EFG6520 RECKLING SERVICES PTY LD DORK AMARTANCKES \$ 4.200.00 180/2019<						
13/07/030 EF664520 CALIBER PROFESSIONAL SERVICES YTUD PROMERTIMA CY AND DEGIGIA SERVICES \$ 7.728-66 <td></td> <td></td> <td></td> <td></td> <td></td> <td></td>						
180/02039 EF664521 CONSTRUCT PROJECT MANAGEMENT SERVICES \$ 7738-00 \$ 7448-00 \$ 7448-00		EF064519	KELLY'S AUDIO VISUAL SERVICES	ELECTRONIC SERVICES	\$	
18/07/039 EF06432 TVERUNE NOLTS JUPULER \$ 1.00.8	18/04/2019	EF064520	CALIBRE PROFESSIONAL SERVICES PTY LTD	ENGINEERING CONSULTANCY AND DESIGN SERVICES	\$	22,957.00
180/02039 EG66523 NTRECYCLE PP 10 PTRE RECYCLING \$ 7426.0 180/02039 EG66525 IONES MARINE DUWNE MANTERANCE \$ 1.550.0 180/02039 EG66525 IONES MARINE DUWNE MANTERANCE \$ 1.550.0 180/02039 EG66525 FORMES MARINE EMARGINE VESPOSE \$ 7.569.0 180/02039 EG66526 MONTER IRRA RESCUE EQUIPMENT EMARGINE VESPOSE \$ 7.569.0 180/02039 EG66528 MONTER IRRA RESCUE EQUIPMENT EMARGINE VESPOSE \$ 7.669.0 180/02039 EF66523 MURICINA LECTROL SERVICES PTVID ELICO LECTROLAS MONCES PT \$ 3.78.00 180/02039 EF66533 MURICINA LECTROL SERVICES PTVID ELICO LECTROLAS MONCES PT \$ 3.78.00 180/02039 EF665353 MURICINA LECTROL SERVICES PT \$ 3.78.00 \$ 3.78.00 180/02039 EF665353 MURICINA LECTROL SERVICES PT \$ 3.78.00 \$ 3.78.00 180/02039 EF665353 MURICINA LECTROL SERVICES PE \$ 3.78.00 \$ 3.78.00 180/02039 EF665553 MURICINA LECTROL SERVICES PE \$ 3.78.00	18/04/2019	EF064521	APP CORPORATION PTY LTD	PROJECT MANAGEMENT SERVICES	\$	7,739.60
180/02039 EG66523 NTRECYCLE PP 10 PTRE RECYCLING \$ 7426.0 180/02039 EG66525 IONES MARINE DUWNE MANTERANCE \$ 1.550.0 180/02039 EG66525 IONES MARINE DUWNE MANTERANCE \$ 1.550.0 180/02039 EG66525 FORMES MARINE EMARGINE VESPOSE \$ 7.569.0 180/02039 EG66526 MONTER IRRA RESCUE EQUIPMENT EMARGINE VESPOSE \$ 7.569.0 180/02039 EG66528 MONTER IRRA RESCUE EQUIPMENT EMARGINE VESPOSE \$ 7.669.0 180/02039 EF66523 MURICINA LECTROL SERVICES PTVID ELICO LECTROLAS MONCES PT \$ 3.78.00 180/02039 EF66533 MURICINA LECTROL SERVICES PTVID ELICO LECTROLAS MONCES PT \$ 3.78.00 180/02039 EF665353 MURICINA LECTROL SERVICES PT \$ 3.78.00 \$ 3.78.00 180/02039 EF665353 MURICINA LECTROL SERVICES PT \$ 3.78.00 \$ 3.78.00 180/02039 EF665353 MURICINA LECTROL SERVICES PE \$ 3.78.00 \$ 3.78.00 180/02039 EF665553 MURICINA LECTROL SERVICES PE \$ 3.78.00						1,036.35
130/07039 EF064521 MATURALISE TWOIRE SERVICES IF OFFICE \$ 6.020.00 \$ 6.020						743.06
18/07/039 F664525 IONES MARINE DVING MANTENANCE \$ 1.3000						
18/07/039 EF064527 STINL SOP DISOUGUER EMRRENCY BESONGE EQUIPMENT \$ 200.70 18/07/031 EF064527 STINL SOP DISOUGUER PAAT PRICASES / SEVICES / ATS \$ 4,290.00 18/07/031 EF064523 SMART LUSP DIEGTORUS SEVICES \$ 4,290.00 18/07/031 EF064531 SMART LUSP DIEGTORUS SEVICTO ELECTRICAL SERVICES \$ 1,349.65 18/07/031 EF064532 SMART LUSP LICETORUS ASPRUCES / VERSION SEVICES \$ 1,349.65 18/07/031 EF064533 SMART LUSP LICETORUS ASPRUCES \$ 2,320.00 18/07/031 EF064533 SMATTERY MORD NUNURY ATTENES \$ 3,321.00 18/07/031 EF064533 SMATTERY MORD NUNURY ATTENES \$ 3,321.00 18/07/031 EF064533 SMATTERY MORD NUNURY ATTENES \$ 3,321.00 18/07/031 EF064533 SMATTERY MORD NUNURY ATTENES \$ 3,322.00 18/07/031 EF064530 SMATTERY MORD NUNURY ATTENES \$ 1,325.00 18/07/031						
18/07/039 EF064527 STIHL SHOP DURSBOROUGH PLANT PRICHASES (JENUCES / PATS) \$ 759.85 18/07/2019 EF064528 WESTERN RINGLATON PTY LTD BORE AND RINGLATON SERVICES \$ 4,280.00 18/07/2019 EF064538 WESSLITON AUTO LETCRICS STY LTD ELECTRICAL SERVICES \$ 7,385.54 18/07/2019 EF064531 SIREDABULTY EVENT SONOCOMPHI GRANT AUGO CONCRETE \$ 3,302.00 18/07/2019 EF064531 SIREDABULTY EVENT SONOCOMPHI GRANT AUGO CONCRETE \$ 3,378.10 18/07/2019 EF064531 SIREDABULTY EVENT SONOCOMPHI GRANT AUGO CONCRETE \$ 3,378.10 18/07/2019 EF064535 AUGGLB AUGO AUGO AUGO AUGO AUGO AUGO AUGO AUGO						
13/04/2019 EF064528 MSTERN RINGATION PTY LTD DORE AND RINGATION SERVICES \$ 4.2900.00 13/04/2019 EF064528 MART LLEN LECTRICAL SERVICES \$ 7.488-55 13/04/2019 EF064531 SHRADAUTO ELECTRICAL SERVICES \$ 1.349-55 13/04/2019 EF064531 SHRADAUTO ELECTRICAL SERVICES \$ 3.781.00 13/04/2019 EF064531 SHRADAUTO ELECTRICAL SERVICES \$ 2.782.00 13/04/2019 EF064533 GALARA CIELANING SERVICES \$ 3.781.00 13/04/2019 EF064533 GALARA CIELANING SERVICES \$ 3.032.74 13/04/2019 EF064531 GALARA CIELANING SERVICES \$ 3.032.74 13/04/2019 EF064531 GALARA PINITED MATERIALS \$ 3.042.74 13/04/2019 EF064531 GALARAY PINITED MATERIALS \$ 4.366.35 13/04/2019 EF064541 DUNING ANT SERVICES \$ 4.366.35 13/04/2019 EF064541 DUNING AND ANT SERVICES \$						
18/07/039 EF064539 BARRY ALLER BLICTRICAL SERVICES PTV LTD ELECTRICAL SERVICES \$ 7.488-54 18/07/0319 EF064530 BUSKITON AUTO ELECTRICS AUTO ELECTRICAL SERVICES \$ 1.303/000 18/07/0319 EF064532 SINEDABUTY EVVENT SPONSOFHING GANT-HING OF CONCRETE \$ 3.3781.000 18/07/0319 EF064532 PAREDABUTY EVENT SPONSOFHING GANT \$ 3.3781.000 18/07/0319 EF064533 MARGLAB ADVERTISING \$ 6.60.00 18/07/0319 EF064533 MARGLAB ADVERTISING \$ 6.60.00 18/07/0319 EF064535 DATTRIV OF PEROMING ANTS PAINTER SUPPLIES \$ 6.13.20 18/07/0319 EF064531 DATTRIV OF PEROMING ANTS PAINTER SUPPLIES \$ 6.12.20 18/07/0319 EF0645431 DUENATIS PAINT PAINTER SUPPLIES \$ 1.12.50 18/07/0319 EF064543 DUENATIS PAINT PAINTER SUPPLIES \$ 1.21.50 18/07/0319 EF064543 DUENATIS PAINT PAINTER SUPPLIES \$ 1.21.50						
13/04/2019 EF064530 BUSSELTON AUTO ELECTRICS AUTO ELECTRICA SERVICES \$ 1.2049 \$ 1.2019 \$ 1.2049 \$ 1.2049 \$ 1.2019 \$ 1.2019 \$ 1.2019 \$ 1.2019 \$ 1.2019 \$ 1.2019 \$ 1.2019 \$ 1.2019 \$ 1.2019 \$ 1.2019 <td></td> <td></td> <td></td> <td></td> <td></td> <td></td>						
13/07/2019 EF064532 PHREDABILITY EVENT SPONSORSHIP GAMT-KNOG PCONCRETE \$ 13,202.00 13/07/2019 EF064532 CAPE CO. CLEAN CLEANING SERVICES \$ 220.00 13/07/2019 EF064533 CAPE CO. CLEAN CLEANING SERVICES \$ 452.00 13/07/2019 EF064535 MATERIN CONDE DUBUBUR BATTERING SUPPLIES \$ 304.74 13/07/2019 EF064535 MATERING OF PERFORMING ARTS PRINTING SUPPLIES \$ 304.74 13/07/2019 EF064538 BULWATER PRINT PRINTICE MATERIAL 2019 \$ 4.555.00 13/07/2019 EF064538 DULWATSR PRINT PRINTICE MATERIAL 2019 \$ 1.171.50 13/07/2019 EF0645430 DULWATSR PRINT PRINTICE MATERIAL 2019 \$ 1.420.00 13/07/2019 EF064541 DOUTH-CONTRACTING PROPERTY & CARDEN MAINTENANCE \$ 1.420.00 13/07/2019 EF064541 DOUTH-CONTRACTING PROPERTY & CARDEN MAINTENANCE \$ 4.266.53 13/07/2019 EF064541 DOUTH-CONTRACTING PROPERTY & CARDEN MAINTENANCE \$ 4.266.54 13/07/2019 EF064542 DUSSECHON TOWING SERVICES <td></td> <td></td> <td></td> <td></td> <td></td> <td>7,498.54</td>						7,498.54
13/04/2019 EF064532 PPR INDUSTRIAL PTY ITD INDUSTRIAL PTY INP REPAIRS \$ 3,721.00 13/04/2019 EF064533 CAPE ECO CLEAN CLEANNO SERVICES \$ 202.00 13/04/2019 EF064533 ENAFERY CORE DURBURY BATTERIES \$ 431.20 13/04/2019 EF064535 ENATERY WORE DURBURY BATTERIES \$ 304.7 13/04/2019 EF064537 ALTINE UP ACADEMY OF PERFORMING ARTS FRINGE FESTIVAL 2019 \$ 5.665.00 13/04/2019 EF064538 BLUEWATER PRINT PRINTED MATERIALS \$ 1.075.50 13/04/2019 EF0645430 DAINTA DIRRGY ELECTICITY \$ 4.266.33 13/04/2019 EF064541 DURING VERVES PTY ITD SURVEYING SERVICES \$ 1.427.50 13/04/2019 EF064542 BUSSETION ARGICUTURAL SERVICES \$ 1.428.50 \$ 1.426.33 13/04/2019 EF064543 BUSSETION ARGICUTURAL SERVICES \$ 0.426.33 \$ 1.428.50 13/04/2019 EF064545 BUSSETION ARGICUTURAL SERVICES MURBLY PTY ITD BURBLY SUPPLY SERVICES \$ 0.426.35 13/04/2019 EF0645450 SUSTICIN ARGICUTURAL SERVICES MURB	18/04/2019	EF064530	BUSSELTON AUTO ELECTRICS	AUTO ELECTRICAL SERVICES	\$	1,349.95
18/04/2019 EF664534 CAPE ECO CLEAN CLEANING SERVICES \$ 220.00 18/04/2019 EF664534 MAGELAB ADVERTISING \$ 6431.00 18/04/2019 EF664535 MATTERY WORD BUINBURY BATTERNES \$ 431.20 18/04/2019 EF664536 VALSPAR PAINT PAINTING SUPPLIES \$ 306.74 18/04/2019 EF664538 BUEWATTER PRIVT PRINGE FESTVAL 2019 \$ 5.655.00 18/04/2019 EF664530 BUEWATTER PRIVT PRINGE FESTVAL 2019 \$ 4.565 18/04/2019 EF664541 DOUTH CONTRACTING PROPERTY & GANDEN MANTENANCE \$ 4.266.35 18/04/2019 EF664541 DOUTH CONTRACTING PROPERTY & GANDEN MANTENANCE \$ 4.266.35 18/04/2019 EF664541 DOUTH CONTRACTING PROPERTY & GANDEN MANTENANCE \$ 4.266.35 18/04/2019 EF664541 DOUTH CONTRACTING PROPERTY & GANDEN MANTENANCE \$ 4.266.35 18/04/2019 EF664541 DOUTH CONTRACTING PROPERTY & GANDEN MANTENANCE \$ 4.266.35 18/04/2019 EF664542 CORSTRA MANTENALIA CHEKANASTANDENANCE <t< td=""><td>18/04/2019</td><td>EF064531</td><td>SHREDABILITY</td><td>EVENT SPONSORSHIP GRANT-KING OF CONCRETE</td><td>\$</td><td>13,200.00</td></t<>	18/04/2019	EF064531	SHREDABILITY	EVENT SPONSORSHIP GRANT-KING OF CONCRETE	\$	13,200.00
18/04/2019 EF664534 CAPE ECO CLEAN CLEANING SERVICES \$ 220.00 18/04/2019 EF664534 MAGELAB ADVERTISING \$ 6431.00 18/04/2019 EF664535 MATTERY WORD BUINBURY BATTERNES \$ 431.20 18/04/2019 EF664536 VALSPAR PAINT PAINTING SUPPLIES \$ 306.74 18/04/2019 EF664538 BUEWATTER PRIVT PRINGE FESTVAL 2019 \$ 5.655.00 18/04/2019 EF664530 BUEWATTER PRIVT PRINGE FESTVAL 2019 \$ 4.565 18/04/2019 EF664541 DOUTH CONTRACTING PROPERTY & GANDEN MANTENANCE \$ 4.266.35 18/04/2019 EF664541 DOUTH CONTRACTING PROPERTY & GANDEN MANTENANCE \$ 4.266.35 18/04/2019 EF664541 DOUTH CONTRACTING PROPERTY & GANDEN MANTENANCE \$ 4.266.35 18/04/2019 EF664541 DOUTH CONTRACTING PROPERTY & GANDEN MANTENANCE \$ 4.266.35 18/04/2019 EF664541 DOUTH CONTRACTING PROPERTY & GANDEN MANTENANCE \$ 4.266.35 18/04/2019 EF664542 CORSTRA MANTENALIA CHEKANASTANDENANCE <t< td=""><td>18/04/2019</td><td>EF064532</td><td>PVR INDUSTRIAL PTY LTD</td><td>INDUSTRIAL PUMP REPAIRS</td><td>\$</td><td>3,781.00</td></t<>	18/04/2019	EF064532	PVR INDUSTRIAL PTY LTD	INDUSTRIAL PUMP REPAIRS	\$	3,781.00
13/04/2019 EF664535 ANTERY WORD BUNBURY ANTERNS \$ 660.00 13/04/2019 EF664535 ANTERY WORD BUNBURY PATTENES \$ 304.7 13/04/2019 EF664535 ANTERN WORD BUNBURY PATTENES \$ 304.7 13/04/2019 EF664537 AUNTA ENERGY ELECTIGUTY \$ 1,555.0 13/04/2019 EF664539 AUNTA ENERGY ELECTIGUTY \$ 4,565.3 13/04/2019 EF664540 DENAGO SUNVEYS PTY ITD SUNVEYING SERVICES \$ 1,171.55 13/04/2019 EF664541 DISSECTION TOWING SERVICE TOWING SERVICES \$ 1,426.35 13/04/2019 EF664541 DISSECTION TOWING SERVICE TOWING SERVICES \$ 4,360.35 13/04/2019 EF664541 COSISIS WA PTY ITD SUNGERS SERVICES \$ 4,365.35 13/04/2019 EF664546 COSISIS WA PTY ITD SUNGERS WINGERS \$ 1,315.35 13/04/2019 EF664546 COSISIS WA PTY ITD SUNGERS WINGERS \$ 6,751.00 13/04/2019 EF664547 COSISIS WA PTY ITD SUNGERS WINGERS \$ 6,751.00 13/04/2019 </td <td></td> <td></td> <td></td> <td></td> <td></td> <td></td>						
13/04/2019 EF064555 MATTERN WORD BUNBURY BATTERN SPPLIS \$ 431,20 13/04/2019 EF064556 VALSARA PANT PANTING SUPPLIS \$ 5,005,00 13/04/2019 EF064538 ACTING UP ACOEMY OF EFFORMING ARTS FININGE FESTIVAL 2019 \$ 5,005,00 13/04/2019 EF064538 ALINTA DERGY \$ 1,056,00 \$ 4,059,00 13/04/2019 EF064540 DOUTH CONTRACTING PROPERTY & GADEN MANTENANCE \$ 4,266,33 13/04/2019 EF064541 DOUTH CONTRACTING PROPERTY & GADEN MANTENANCE \$ 1,380,42019 13/04/2019 EF064543 BUSSETIOT ONWING SERVICE \$ 1,380,42019 \$ 1,380,42019 \$ 1,380,42019 \$ 1,380,42019 \$ 1,380,42019 13/04/2019 EF064541 DOUTH CONTRACTING SERVICE \$ 1,380,42019 \$ 1,380,42019 \$ 1,380,42019 \$ 1,380,42019 \$ 1,380,4201 13/04/2019 EF064545 CORSE						
13/04/2019 EF064536 VALSPAR PAINT PAINTING SUPPLIES \$ 306.74 13/04/2019 EF064537 ACTING UP ACADEMY OF PERFORMING ARTS PRINGE FESTIVA 2019 \$ 5.505.00 13/04/2019 EF064538 BLUEWATER PRINT PRINGE FESTIVA 2019 \$ 4.555 13/04/2019 EF064540 DENADA SURVEYS PTY LTD SURVEYTING SERVICES \$ 4.965 13/04/2019 EF064541 BUSELTON TOWING SERVICES \$ 4.966 \$ 4.966 13/04/2019 EF064544 BUSELTON TOWING SERVICES \$ 4.966 \$ 4.966 13/04/2019 EF064544 TOX FREE ASTRALA CHEMICAL DISPOSAL SERVICES \$ 4.965 \$ 1.385 13/04/2019 EF064544 TOX FREE ASTRALA CHEMICAL DISPOSAL SERVICES \$ 6.759.00 \$ 1.935.00 13/04/2019 EF064545 CORSIGN WA PTY LTD SINGAGE AND TRAFTIG ACCESSORIES \$ 5.679.00 13/04/2019 EF064545 CORSIGN WA PTY LTD WASTE DIPRSAL SERVICES \$ 5.679.00 13/04/2019 EF064545 CORSIGN WA PTY LTD WASTE DIPRSAL SERVICES \$ 5.79.00 13/04/2019 EF064554						
18/04/2019 EF064537 ACTING UP ACADEMY OF PERFORMING ARTS FRINCE FESTIVAL 2019 \$ 5.05600 18/04/2019 EF064538 ALUMATA ENRERY ELECTRICITY \$ 4.595 18/04/2019 EF064540 DOLAND SURVEYS PTY ITD SURVEYING SERVICES \$ 1.1275 18/04/2019 EF064540 DOLAND SURVEYS PTY ITD SURVEYING SERVICES \$ 1.236 18/04/2019 EF064541 DOLAND SURVEYS RY SERVICES \$ 1.386.00 18/04/2019 EF064542 BUSSELTOT NOWS SERVICE TOWING SERVICES \$ 1.386.00 18/04/2019 EF064545 CORSION WA FYL ITD SURAGE AND TRAFFIC ACTORSON SERVICES \$ 4.085.7 18/04/2019 EF064545 CORSION WA FYL ITD SURAGE AND TRAFFIC ACTORSON SERVICES \$ 6.759.00 18/04/2019 EF064545 CORSION WA FYL ITD SURAGE AND TRAFFIC ACTORSON SERVICES \$ 6.759.00 18/04/2019 EF064545 DUVERSE FUNMBING AND GAS FULMBING AND GAS/FITTURING \$ 312.65 18/04/2019 EF064555 SURVEYN SERVICES						
13/04/2019 EF064538 BLUEWATER PRINT PRINTED MATERIALS \$ 1.056.00 13/04/2019 EF064530 DENADA SURVEYS PTY LTD SLECTINICITY \$ 4.59 13/04/2019 EF064541 DOUTH CONTRACTING PROPERTY & GAREN MAINTENANCE \$ 4.266.35 13/04/2019 EF064541 BUSSELTON TOWING SERVICES \$ 4.360.35 13/04/2019 EF064541 BUSSELTON ACOULTURAL SERVICES (WA) PTY LTD RURAL SUPPLIES \$ 1.386.00 13/04/2019 EF064545 CORSIGN WA PTY LTD SINGAGE AND TRAFTIC ACCESSORIES \$ 4.065.57 13/04/2019 EF064546 EF064546 EF064545 CORSIGN WA PTY LTD WASTE DPROSAL SERVICES \$ 6.759.00 13/04/2019 EF064546 EF064545 CORSIGN WA PTY LTD WASTE DPROSAL SERVICES \$ 6.759.00 13/04/2019 EF064545 DVERSE PLUNABING AND GAS \$ 1.055.00 \$ 1.055.00 13/04/2019 EF064550 SUTHERN CROSAL SERVICES \$ 6.759.00 \$ 1.057.00 13/04/2019 EF064550 SUTHERN CROSAL SERVICES \$ 6.759.00 \$ 1.057.50 13/04/2019 EF064551 <td></td> <td></td> <td></td> <td></td> <td></td> <td></td>						
13/04/2019 EF064530 ALINTA ENERGY ELECTRICITY \$ 4595 \$ 41,7155 \$ 1,71555 \$ 1,71555 \$ 1,71555 \$ 1,71555 \$ 1,71550 \$ 1,71550 \$ 1,71550 \$ 1,71550 \$ 1,71550 \$ 1,71550 \$ 1,71550 \$ 1,7150 \$ 1,7150 <td< td=""><td></td><td></td><td></td><td></td><td></td><td></td></td<>						
18/04/2019 EF064540 DOUTH CONTRACTING SUPVEYING SERVICES \$ 1,17,150 \$ 4,266.35 1,27,150 \$ 4,266.35 1,37,150 \$ 4,266.35 1,38,000 \$ 4,266.35 1,38,000 \$ 5 1,38,000 \$ 5 1,38,000 \$ 5 1,38,000 \$ 5 1,38,000 \$ 5 1,38,000 \$ 5 1,38,000 \$ 5 1,38,000 \$ 5 1,38,000 \$ 5 1,38,000 \$ 5 1,38,000 \$ 5 1,38,000 \$ 5 1,38,000 \$ 5 1,38,000 \$ 5 1,58,000 \$ 5 1,58,000 \$ 5 1,58,000 \$ 5 1,58,000 \$ 5 1,58,000 \$ 1,59,000 \$ 5 1,58,000 \$ 5 1,58,000 \$ 5 1,58,000 \$ 1,59,000 \$ 1,59,000 \$ 1,59,000 \$ 1,59,000 \$ 1,59,000 \$ 1,59,000 \$ 1,59,000 \$ 1,59,000						
13/04/2019 EF06452 0 4 4 4 5 4 4 5 4 4 5 1 3 1 3 1 3 1 3 1 3 1 3 1 3 1 3						
18/04/2019 EP664542 BUSSELTON TOWING SERVICE TOWING SERVICES \$ 14300 18/04/2019 EF064544 TOX FREE AUSTRALIA CHEMICAL DISPOSAL SERVICES \$ 4,905 18/04/2019 EF064544 TOX FREE AUSTRALIA CHEMICAL DISPOSAL SERVICES \$ 4,905 18/04/2019 EF064544 CORSIGN WA PTY LTD SINGAGE AND TRAFFIC ACCESORIES \$ 1,135 18/04/2019 EF064544 EZYZC GORSTARACKING SOLUTIONS \$ 3,155 18/04/2019 EF064544 ECLANAWAY SOLUD WASTE TYN LTD WASTE DISPOSAL SERVICES \$ 6,759 18/04/2019 EF064549 DIVERSE PLUMBING AND GAS PLUMBING AND GASTITING \$ 3,226 18/04/2019 EF064551 SUPHTERN COSS AUSTEREO ADVERTISING \$ 1,415 18/04/2019 EF064552 AMS SEURITY SYSTEMS SECURTY SYSTEMS SUPPLY AND MONITERING \$ 4,481 18/04/2019 EF064554 SHAFY FOOD & PACKAGING CLANING CHEMICALS \$ 4,932 18/04/2019 EF064557 SHE FTY LTD C	18/04/2019	EF064540	DENADA SURVEYS PTY LTD	SURVEYING SERVICES	\$	1,171.50
13/04/2019 EF064543 BUSSELTON AGRICUTURAL SERVICES (WA) PTY LTD RURAL SUPPLIES \$ 1,368/2019 EF064545 CORSIGN WA PTY LTD SINGAGE AND TRAFFIC ACCESSORIES \$ 1,393.50 316.56 \$ 4,005.57 38/04/2019 EF064545 CORSIGN WA PTY LTD SINGAGE AND TRAFFIC ACCESSORIES \$ 1,133.50 316.56 \$ 4,005.57 316.56 \$ 4,133.50 316.56 \$ 5,135.50 \$ 5,135.50 \$ 5,135.50 \$ 5,135.50 \$ 5,150 \$ 6,759.00 \$ 7,55.00 \$ 1,075.80 \$ 1,075.80 \$ 1,075.80 \$	18/04/2019	EF064541	DOUTH CONTRACTING	PROPERTY & GARDEN MAINTENANCE	\$	4,266.35
13/04/2019 EF064544 TOX FREE AUSTRALIA CHEMICAL DISPOSAL SERVICES \$ 4.805 57 13/04/2019 EF064546 EZY2C GPS TRACKING SOLUTIONS \$ 1.193 50 13/04/2019 EF064546 EZY2C GPS TRACKING SOLUTIONS \$ 3.165 58 13/04/2019 EF064547 GE0GRAHE COMMUNITY LANDCARE NURSERY MURSERY SUPPLIES \$ 6.779 00 13/04/2019 EF064548 CLEANAWAY SOLID WASTE PTY ITD WASTE DISPOSAL SERVICES \$ 6.781 41 13/04/2019 EF064551 DIVERSE PLUMBING AND GAS PLUMBING AND CASA PLUMBING AND CASA 1.075 80 13/04/2019 EF064551 SWE INFORMENTAL ENVIRONMENTAL ENVIRONMENTAL \$ 4.812 52 13/04/2019 EF064553 WELL DONE INTERNATIONAL PTY LTD AFTEHOLIKS CALL CENTRE SERVICE \$ 4.930 20 13/04/2019 EF064553 WELL DONE INTERNATIONAL PTY LTD CONTAMINATED LAND AUDITON SERVICES \$ 9.850 53 13/04/2019 EF064555 STALEY FODO & PACKAGING CLEANING CHEMICALS \$ 9.850 50 <td< td=""><td>18/04/2019</td><td>EF064542</td><td>BUSSELTON TOWING SERVICE</td><td>TOWING SERVICES</td><td>\$</td><td>143.00</td></td<>	18/04/2019	EF064542	BUSSELTON TOWING SERVICE	TOWING SERVICES	\$	143.00
13/04/2019 EF064544 TOX FREE AUSTRALIA CHEMICAL DISPOSAL SERVICES \$ 4.805 57 13/04/2019 EF064546 EZY2C GPS TRACKING SOLUTIONS \$ 1.193 50 13/04/2019 EF064546 EZY2C GPS TRACKING SOLUTIONS \$ 3.165 58 13/04/2019 EF064547 GE0GRAHE COMMUNITY LANDCARE NURSERY MURSERY SUPPLIES \$ 6.779 00 13/04/2019 EF064548 CLEANAWAY SOLID WASTE PTY ITD WASTE DISPOSAL SERVICES \$ 6.781 41 13/04/2019 EF064551 DIVERSE PLUMBING AND GAS PLUMBING AND CASA PLUMBING AND CASA 1.075 80 13/04/2019 EF064551 SWE INFORMENTAL ENVIRONMENTAL ENVIRONMENTAL \$ 4.812 52 13/04/2019 EF064553 WELL DONE INTERNATIONAL PTY LTD AFTEHOLIKS CALL CENTRE SERVICE \$ 4.930 20 13/04/2019 EF064553 WELL DONE INTERNATIONAL PTY LTD CONTAMINATED LAND AUDITON SERVICES \$ 9.850 53 13/04/2019 EF064555 STALEY FODO & PACKAGING CLEANING CHEMICALS \$ 9.850 50 <td< td=""><td>18/04/2019</td><td>EF064543</td><td>BUSSELTON AGRICULTURAL SERVICES (WA) PTY LTD</td><td>RURAL SUPPLIES</td><td>\$</td><td>1,386.00</td></td<>	18/04/2019	EF064543	BUSSELTON AGRICULTURAL SERVICES (WA) PTY LTD	RURAL SUPPLIES	\$	1,386.00
13/04/2019 EF064545 CORSIGN WA PTY LTD INIGAGE AND TRAFT ACCESSORIES \$ 1,193.50 31(94/2019) EF064547 GEOGRAPHE COMMUNITY LANDCARE NURSERY NURSERY SUPPLIES \$ 6,759.00 31(94/2019) EF064547 GEOGRAPHE COMMUNITY LANDCARE NURSERY NURSERY SUPPLIES \$ 6,759.00 31(94/2019) EF064548 CLEANAWAY SOLID WASTE PTY LTD WASTE DISPOSAL SERVICES \$ 6,759.00 312(94/2019) EF064549 DIVERSE FUNDINGING AND CASS PLUMISING AND CASS 312(65 312(94/2019) EF064550 SOUTHEIN CROSS AUSTEREO ADVERTISING \$ 1,075.80 312(94/2019) EF064551 SW ENVIRONMENTAL ENVIRONMENTAL SERVICES \$ 4,881.12 \$ 31,075.80 13/04/2019 EF064553 AW SCURITY SYSTEMS SECURITY SYSTEMS UPPLY AND MONTREING \$ 1,415.70 31,042/2019 EF064553 \$ 4,881.27 13/04/2019 EF064553 STALEY FOOD & PACKAGING CLEANING CHEMICALS \$ 8,782.72 13/04/2019 EF064555 FIFE FTY LTD CONTAMINATE LUAD AUDITOR SERVICES \$ 1,77.75 13/04/2019 EF064556		EF064544	TOX FREE AUSTRALIA	CHEMICAL DISPOSAL SERVICES	Ś	
13/04/2019 EF064546 EZY2C GPS TRACKING SOLUTIONS \$ 31638 18/04/2019 EF064547 GEOGRAPHE COMMUNITY LANDCARE NURSERY NURSERY SUPPLIES \$ 6,759.00 18/04/2019 EF064548 CLEANAWAY SOLID WASTE PTY LTD WASTE DISPOSAL SERVICES \$ 678.14 18/04/2019 EF064549 CLEANAWAY SOLID WASTE PTY LTD WASTE DISPOSAL SERVICES \$ 678.14 18/04/2019 EF064550 SOUTHERN ROGSA JUSTEREO ADVERTISING \$ 1.075.80 18/04/2019 EF064551 SW ENVIRONMENTAL ENVIRONMENTAL SERVICES \$ 4.881.25 18/04/2019 EF064552 ABM SECURTY SYSTEMS SECURTY SYSTEMS SUPPLY AND MONTERING \$ 1.415.70 18/04/2019 EF064553 WELL DONE INTERNATIONAL PTY LTD CONTAMINATED LAND AUDITOR SERVICES \$ 9,850.50 18/04/2019 EF064555 FIFE PTY LTD CONTAMINATED LAND AUDITOR SERVICES \$ 9,850.50 18/04/2019 EF064555 FIFE PTY LTD LIBRARY RESORDSCES \$ 177.75 18/04/2019 EF064555 TENDERLINK COM TENDERLINK COM \$ 495.00 18/04/2019 EF064550					· ·	
13/04/2019 EF064547 GECORAPHE COMMUNITY LANDCARE NURSERY NURSERY SUPPLIES \$ 6,759.00 18/04/2019 EF064548 CLEANAWAY SOLID WASTE PTY LTD WASTE DISPOSAL SERVICES \$ 678.00 18/04/2019 EF064550 SOUTHERN CROSS AUSTEREO ADVERTISING \$ 332.65 18/04/2019 EF064551 SW ENVIRONMENTAL ENVIRONMENTAL SERVICES \$ 4.881.25 18/04/2019 EF064552 ADM SECURITY SYSTEMS SECURITY SYSTEMS SUPPLY AND MONITERING \$ 4.781.77 18/04/2019 EF064553 WELL DONE INTERNATIONAL PTY LTD AFTERHOURS CALL CENTRE SERVICE \$ 4,930.20 18/04/2019 EF064553 WELL DONE INTERNATIONAL PTY LTD CONTAMINATE SERVICES \$ 9,782.72 18/04/2019 EF064553 STALEY POOD & PACKAGING CLEANING CHEMICAS SERVICES \$ 9,782.72 18/04/2019 EF064553 EVER ETV TUTD UBRARY RESOURCES \$ 9,785.00 18/04/2019 EF064555 EVER ETV TUTD UBRARY RESOURCES \$ 9,725.00 18/04/2019 EF0645						
13/04/2019 EF064548 CLEANAWAY SOLD WASTE PTY LTD WASTE DISPOSAL SERVICES \$ 678.14 13/04/2019 EF064550 DVICREE PLUMBING AND GAS PLUMBING AND GASTITING \$ 332.65 13/04/2019 EF064550 SOUTHERN CROSS AUSTEREO ADVERTISING \$ 1,075.80 13/04/2019 EF064551 SW ENVIRONMENTAL ENVIRONMENTAL SERVICES \$ 4,881.25 13/04/2019 EF064553 WELL DONE INTERNATIONAL PTY LTD AFTENDURS CALL CENTRE SERVICE \$ 4,930.20 13/04/2019 EF064555 SENTIN TOD & PACKAGING CLEANING CHEMICLS \$ 8,782.72 13/04/2019 EF064555 FYE PTY LTD CONTAMINATED LAND AUDITOR SERVICES \$ 9,850.50 13/04/2019 EF064555 FYE PTY LTD LIBRARY RESURCES \$ 9,850.50 13/04/2019 EF064556 CHEM-SARE AUSTRALL (WA) PTY LTD LIBRARY RESURCES \$ 9,850.50 13/04/2019 EF064550 IAZE BY THE BAY FESTVAL SPONSORSHIP \$ 47,750.00 13/04/2019 EF064550 TONELMARCAGINON INC						
13/04/2019 EF064549 DVERSE PLUMBING AND GAS PLUMBING AND GAS ITTING \$ 332.65 18/04/2019 EF064550 SOUTHERN CROSS AUSTEREO ADVERTISING \$ 1,075.80 18/04/2019 EF064551 SW ENVIRONMENTAL ENVIRONMENTAL SERVICES \$ 4,881.25 18/04/2019 EF064552 ARM SECURITY SYSTEMS SECURITY SYSTEMS SUPPLY AND MONITERING \$ 1,415.70 18/04/2019 EF064554 STALEY FOOD & PACKAGING CLEANING CHEMICAS \$ 4,930.20 18/04/2019 EF064555 FYEP FY LID CONTAMINATED LAND AUDITOR SERVICES \$ 9,850.50 18/04/2019 EF064555 FYEP FY LID LIBRARY RESOURCES \$ 9,850.50 18/04/2019 EF064555 FYEP ASSO ESSENTIAL (WA) PTY LTD LIBRARY RESOURCES \$ 9,850.50 18/04/2019 EF064555 THE BAY ASSOCIATION INC JA22 BY THE BAY ASSOCIATION INC JA204/						
13/04/2019 EF064550 SOUTHERN CR0SS AUSTEREO ADVERTISING \$ 1,075.80 18/04/2019 EF064551 SW ENVIRONMENTAL ENVIRONMENTAL SERVICES \$ 4,881.25 18/04/2019 EF064553 WELL DONE INTERNATIONAL PTY ITD AFTERHOURS CALL CENTRE SERVICE \$ 4,930.20 18/04/2019 EF064553 WELL DONE INTERNATIONAL PTY ITD AFTERHOURS CALL CENTRE SERVICE \$ 4,930.20 18/04/2019 EF064555 FYFE PTY LTD CONTAMINATED LAND AUDITOR SERVICES \$ 9,850.50 18/04/2019 EF064556 ESPRESSO ESSENTIAL (WA) PTY LTD LIBRARY RESOURCES \$ 9,850.50 18/04/2019 EF064558 CHEM-SAFE AUSTRALIA PTY LTD DANGEROUS GODOS TRAINING \$ 247,750.00 18/04/2019 EF064551 MERCURE HOTEL PERTH ACCOMMODATION \$ 220.00 18/04/2019 EF0645561 DIANELL ELECTRICS ELECTRICAL SERVICES \$ 889.00 18/04/2019 EF0645561 MERCURE HOTEL PERTH ACCOMMODATION \$ 2257.00 18/04/2019 EF064562						
18/04/2019 EF064551 SW ENVIRONMENTAL ENVIRONMENTAL SERVICES \$ 4,881.25 18/04/2019 EF064552 ARM SECURITY SYSTEMS SECURITY SYSTEMS SUPPLY AND MONITERING \$ 1,415.70 18/04/2019 EF064553 WELL DONE INTERNATIONAL PTV LTD AFTERHOURS CALL CENTRE SERVICE \$ 4,930.20 18/04/2019 EF064554 STALEY FOOD & PACKAGING CLEANING CHEMICALS \$ 8,782.27 18/04/2019 EF064555 EVEPTY ITD CONTAMINARTO LAND ADDTOR SERVICES \$ 9,850.50 18/04/2019 EF064556 ESPRESSO ESSENTIAL (WA) PTY LTD LIBRARY RESOURCES \$ 171.75 18/04/2019 EF064555 CHEM-SAFE AUSTRALIA PTY LTD DANGEROUS GODOS TRAINING \$ 495.00 18/04/2019 EF064550 CHMEM-SAFE AUSTRALIA PTY LTD DANGEROUS GODOS TRAINING \$ 220.00 18/04/2019 EF064561 MERCURE HOTEL PERTH ACCOMMODATION \$ 227.00 18/04/2019 EF064562 SOUTH WEST COMPRESSORS COMPRESSOR SALES AND SERVICE \$ 643.70 18/04/2019					<u> </u>	
18/04/2019 EF064552 ARM SECURITY SYSTEMS Security Systems <thsecurity systems<="" th=""></thsecurity>						
18/04/2019 EF064553 WELL DONE INTERNATIONAL PTY LTD AFTERHOURS CALL CENTRE SERVICE \$ 4,930.20 18/04/2019 EF064554 STALEY FOD & PACKAGING CLEANING CHEMICALS \$ 8,782.72 18/04/2019 EF064556 FYFE PTV ITD CONTAMINATED LAND AUDITOR SERVICES \$ 9,850.50 18/04/2019 EF064556 ESPRESSO ESSENTIAL (WA) PTY LTD LIBRARY RESOURCES \$ 171.75 18/04/2019 EF064557 JAZZ BY THE BAY ASSOCIATION INC JAZZ BY ASSOCIATION INC CHORDENDENCONDENT COMPRESSOR	18/04/2019	EF064551	SW ENVIRONMENTAL	ENVIRONMENTAL SERVICES	\$	4,881.25
18/04/2019 EF064554 STALEY FOOD & PACKAGING CLEANING CHEMICALS \$ 8,782.72 18/04/2019 EF064555 FYFE PTY LTD CONTAMINATED LADA DUDITOR SERVICES \$ 9,850.50 18/04/2019 EF064556 ESPRESSO ESSENTIAL (WA) PTY LTD LIBRARY RESOURCES \$ 171.75 18/04/2019 EF064557 JAZZ BY THE BAY ASSOCIATION INC JAZZ BY THE BAY ASSOCIATION INC JAZZ BY THE BAY ASSOCIATION INC JAZZ BY THE BAY ESTIVAL SPONSORSHIP \$ 47,750.00 18/04/2019 EF064558 CHEM-SAFE AUSTRALIA PTY LTD DANGEROUS GOODS TRAINING \$ 220.00 18/04/2019 EF064550 TONDERLIA ELECTRICS ELECTRICAL SERVICES \$ 889.00 18/04/2019 EF064561 MERCURE HOTEL PERTH ACCOMMODATION \$ 257.00 18/04/2019 EF064562 SOUTH WEST COMPRESSORS COMPRESSOR SALES AND SERVICE \$ 643.70 18/04/2019 EF064564 WDEBAND NETWORKS PTY LTD NNB BROADBAND \$ 2,676.70 18/04/2019 EF064565 BAYTHE LINEN AND LAUNDRY SUPPLY OF CLEAN LINEN \$ 2,2670.00 18/04/2019 EF064565 BAYTHE LINEN AND LAUNDRY S UPPLY OF CL	18/04/2019	EF064552	ARM SECURITY SYSTEMS	SECURITY SYSTEMS SUPPLY AND MONITERING	\$	1,415.70
18/04/2019 EF064554 STALEY FOOD & PACKAGING CLEANING CHEMICALS \$ 8,782.72 18/04/2019 EF064555 FYFE PTY LTD CONTAMINATED LADA DUDITOR SERVICES \$ 9,850.50 18/04/2019 EF064556 ESPRESSO ESSENTIAL (WA) PTY LTD LIBRARY RESOURCES \$ 171.75 18/04/2019 EF064557 JAZZ BY THE BAY ASSOCIATION INC JAZZ BY THE BAY ASSOCIATION INC JAZZ BY THE BAY ASSOCIATION INC JAZZ BY THE BAY ESTIVAL SPONSORSHIP \$ 47,750.00 18/04/2019 EF064558 CHEM-SAFE AUSTRALIA PTY LTD DANGEROUS GOODS TRAINING \$ 220.00 18/04/2019 EF064550 TONDERLIA ELECTRICS ELECTRICAL SERVICES \$ 889.00 18/04/2019 EF064561 MERCURE HOTEL PERTH ACCOMMODATION \$ 257.00 18/04/2019 EF064562 SOUTH WEST COMPRESSORS COMPRESSOR SALES AND SERVICE \$ 643.70 18/04/2019 EF064564 WDEBAND NETWORKS PTY LTD NNB BROADBAND \$ 2,676.70 18/04/2019 EF064565 BAYTHE LINEN AND LAUNDRY SUPPLY OF CLEAN LINEN \$ 2,2670.00 18/04/2019 EF064565 BAYTHE LINEN AND LAUNDRY S UPPLY OF CL	18/04/2019	EF064553	WELL DONE INTERNATIONAL PTY LTD	AFTERHOURS CALL CENTRE SERVICE	\$	4,930.20
18/04/2019 EF064555 FYFE PTY LTD CONTAMINATED LAND AUDITOR SERVICES \$ 9,850.50 18/04/2019 EF064557 JAZZ BY THE BAY ASSOCIATION INC JAZZ BY THE BAY RESTVAL SPONSORSHIP \$ 47,750.00 18/04/2019 EF064558 CHEM-SAFE AUSTRALIA PTY LTD DANGEROUS GOODS TRAINING \$ 495.00 18/04/2019 EF064558 CHEM-SAFE AUSTRALIA PTY LTD DANGEROUS GOODS TRAINING \$ 495.00 18/04/2019 EF064550 DIANELLA ELECTRICS ELECTRICAL SERVICES \$ 869.00 18/04/2019 EF064561 MERCURE HOTEL PERTH ACCOMMODATION \$ 257.00 18/04/2019 EF064563 IRESTATION FOOD AND BEVRAGES \$ 400.00 18/04/2019 EF064564 WIDEBAND NETWORKS PTY LTD NBN BROADBAND \$ 2,676.70 18/04/2019 EF064566 RESTATION FOOD AND BEVRAGES \$ 200.00 18/04/2019 EF064566 RESTATION REFRESHMENTS \$ 225.90 18/04/2019 EF064567 ADVANCED DRIVEWAY SEALING MAIN						8,782.72
18/04/2019 EF064556 ESPRESSO ESSENTIAL (WA) PTY LTD LIBRARY RESOURCES \$ 171.75 18/04/2019 EF064557 JAZZ BY THE BAY ASSOCIATION INC JAZZ BY THE BAY ASSOCIATION INC ASSOCIATION INC ASSOCIATION INC						
18/04/2019 EF064557 IAZZ BY THE BAY ASSOCIATION INC IAZZ BY THE BAY ESONS IAZZ BY THE BAY ESONS IAZZ BY THE BAY ESONS ALLES AND SERVICES IAZESONS ALLES AND SERVICES IAZESONS ALLES AND SERV			A CARLES AND A CARLES			
18/04/2019 EF064558 CHEM-SAFE AUSTRALIA PTY LTD DANGEROUS GOODS TRAINING \$ 495.00 18/04/2019 EF064559 TENDERLINK.COM TENDERA DVERTISING \$ 220.00 18/04/2019 EF064550 DIANLLA ELECTRICS ELECTRICAL SERVICES \$ 869.00 18/04/2019 EF064561 MERCURE HOTEL PERTH ACCOMMODATION \$ 257.00 18/04/2019 EF064563 FIRESTATION FOOD AND BEVERAGES \$ 400.00 18/04/2019 EF064564 WIDEBAND NETWORKS PTY LTD NBN BROADBAND \$ 2,676.70 18/04/2019 EF064566 REST HA S REFRESHMENTS \$ 225.90 18/04/2019 EF064566 REST HA S REFRESHMENTS \$ 225.90 18/04/2019 EF064567 ADVANCED DRIVEWAY SEALING MAINTENANCE SERVICES \$ 126.02 18/04/2019 EF064570 ADVANCED DRIVEWAY SEALING MAINTENANCE SERVICES \$ 1570.90 18/04/2019 EF064570 ADVANCED DRIVEWAY SEALING MAINTENANCE SERVICES \$						
18/04/2019 EF064559 TENDERLINK.COM TENDER ADVERTISING \$ 220.00 18/04/2019 EF064560 DIANELLA ELECTRICS ELECTRICAL SERVICES \$ 869.00 18/04/2019 EF064561 MERCURE HOTEL PERTH ACCOMMODATION \$ \$ 5.37.00 18/04/2019 EF064562 SOUTH WEST COMPRESSORS COMPRESSOR SALES AND SERVICE \$ 634.70 18/04/2019 EF064563 FIRESTATION FOOD AND BEVERAGES \$ 400.00 18/04/2019 EF064564 WIDEBAND NETWORKS PTY LTD NBN BROADBARND \$ 2,676.70 18/04/2019 EF064556 BARTHE LINEN AND LAUNDRY SUPPLY OF CLEAN LINEN \$ 126.02 18/04/2019 EF064556 FRESH AS REFESHMENTS \$ 220.00 18/04/2019 EF064556 MCINTOSH & SON PLANT PURCHASES/SERVICES/PARTS \$ 1,591.90 18/04/2019 EF064550 PRIME MEDIA GROUP LTD ADVERTISING SERVICES \$ 5.070.90 18/04/2019 EF064570 PCAUSTRALASIA PTY LTD HERTISING FORVEC					- · ·	
18/04/2019 EF064560 DIANELLA ELECTRICS ELECTRICAL SERVICES \$ 869,00 18/04/2019 EF064561 MERCURE HOTEL PERTH ACCOMMODATION \$ 257,00 18/04/2019 EF064562 SOUTH WEST COMPRESSORS COMPRESSOR SALES AND SERVICE \$ 634,70 18/04/2019 EF064556 BIRESTATION FOOD AND BEVERAGES \$ 400,00 18/04/2019 EF064556 BATTHE LINEN AND LAUNDRY FOOD AND BEVERAGES \$ 400,00 18/04/2019 EF064556 BATTHE LINEN AND LAUNDRY SUPPLY OF CLEAN LINEN \$ 126,02 18/04/2019 EF064556 BATTHE LINEN AND LAUNDRY SUPPLY OF CLEAN LINEN \$ 126,02 18/04/2019 EF0645567 ADVANCED DRIVEWAY SEALING MAINTENANCE SERVICES \$ 225,00 18/04/2019 EF064568 MCINTOSH & SON PLANT FURCHASES/SERVICES/PARTS \$ 1,951,90 18/04/2019 EF064570 PCALUSTRALASIA PTV LTD FIREFIGHTING FOAM \$ 5,456,78 18/04/2019 EF064571 TAGS173 PTV LTD FIR						
18/04/2019 EF064561 MERCURE HOTEL PERTH ACCOMMODATION \$ 257.00 18/04/2019 EF064562 SOUTH WEST COMPRESSORS COMPRESSOR SALES AND SERVICE \$ 654.70 18/04/2019 EF064562 SOUTH WEST COMPRESSORS COMPRESSOR SALES AND SERVICE \$ 664.70 18/04/2019 EF064564 WIDEBAND NETWORKS PTY LTD NBN BROADBAND \$ 2,676.70 18/04/2019 EF064564 WIDEBAND NETWORKS PTY LTD NBN BROADBAND \$ 2,676.70 18/04/2019 EF064566 FRESH AS REFRESHMENTS \$ 225.90 18/04/2019 EF064566 FRESH AS REFRESHMENTS \$ 225.90 18/04/2019 EF064567 ADVANCED DRIVEWAY SEALING MAINTENANCE SERVICES \$ 1,591.20 18/04/2019 EF064569 RIME MEDIA GROUP LTD ADVERTINGS SERVICES \$ 5.70.90 18/04/2019 EF064570 PC AUSTRALASIA PTY LTD FIRE FIGHTING FOAM \$ 5.456.78 18/04/2019 EF064571 TAGSLT3 PTY LTD INSTRUMENT FLIGHT PROCEDURE DESIGN<						
18/04/2019 EF064562 SOUTH WEST COMPRESSORS COMPRESSOR SALES AND SERVICE \$ 634.70 18/04/2019 EF064563 FIRESTATION FOOD AND BEVERAGES \$ 400.00 18/04/2019 EF064564 WIDEBAND NETWORKS PTY LTD NBN BROADBAND \$ 2,676.70 18/04/2019 EF064556 BAYTHE LINEN AND LAUNDRY SUPPLY OF CLEAN LINEN \$ 126.02 18/04/2019 EF064556 FRESH AS REFESHMENTS \$ 225.00 18/04/2019 EF064556 MCINTOSH & SON PLANT PURCHASES/SERVICES/PARTS \$ 20.00 18/04/2019 EF064556 MCINTOSH & SON PLANT PURCHASES/SERVICES/PARTS \$ 1,591.90 18/04/2019 EF064550 PRIME MEDIA GROUP LTD ADVERTISING SERVICES \$ 5.70.90 18/04/2019 EF064570 PC AUSTRALASIA PTY LTD IFIRE FIGHTING FOAM \$ 5.456.78 18/04/2019 EF064571 TAGSTRALASIA PTY LTD INSTRUMENT FLIGHT PROCEDURE DESIGN \$ 1.925.00 18/04/2019 EF064571 WATERMAN PLUMBING & GAS PLUMBING SERVICES \$ 5.93.00 18/04/2019 EF064573 WATERMAN PLUMBING & GAS						
18/04/2019 EF064563 FIRESTATION FOOD AND BEVERAGES \$ 400.00 18/04/2019 EF064564 WIDEBAND NETWORKS PTY LTD NBN BROADBAND \$ 2,2,676.70 18/04/2019 EF064555 BATTHE LINEN AND LAUNDRY SUPPLY OF CLEAN LINEN \$ 126.02 18/04/2019 EF064556 BATTHE LINEN AND LAUNDRY SUPPLY OF CLEAN LINEN \$ 225.00 18/04/2019 EF064567 ADVANCED DRIVEWAY SEALING MAINTENANCE SERVICES \$ 220.00 18/04/2019 EF064568 MCINTOSH & SON PLANT FURCHASES/SERVICES/PARTS \$ 1,591.90 18/04/2019 EF064569 PRIME MEDIA GROUP LTD ADVERTISING SERVICES \$ 570.90 18/04/2019 EF064570 PC AUSTRALASIA PTV LTD FIRE FIGHTING FOAM \$ 5,456.78 18/04/2019 EF064571 TAGS173 PTV LTD INSTRUMENT FLIGHT PROCEDURE DESIGN \$ 1,925.00 18/04/2019 EF064572 WATERMAR PULMBING & GAS PULMBING SERVICES \$ \$ 593.00 18/04/2019 EF064574 DORS						257.00
18/04/2019 EF064564 WIDEBAND NETWORKS PTY LTD NBN BROADBAND \$ 2,676.70 18/04/2019 EF064565 BAYTHE LINEN AND LAUNDRY SUPPLY OF CLEAN LINEN \$ 126.02 18/04/2019 EF064566 FRESH AS REFRESHMENTS \$ 225.90 18/04/2019 EF064566 FRESH AS REFRESHMENTS \$ 220.00 18/04/2019 EF064566 RESH \$ 1,591.30 \$ 220.00 18/04/2019 EF064566 RESH \$ 1,591.30 \$ 200.00 18/04/2019 EF064569 RIME MEDIA GROUP LTD ADVERTISNO SERVICES \$ 570.90 18/04/2019 EF064570 PC AUSTRALASIA PTY LTD FIRE FIGHTING FOAM \$ 5,456.78 18/04/2019 EF064571 TAGS.173 PTY LTD INSTRUMENT FLIGHT PROCEDURE DESIGN \$ 1,925.00 18/04/2019 EF064572 WASTECH ENGINEERING PTY LTD WASTE COMPACTION SYSTEM \$ 928.96 18/04/2019 EF064573 WASTECH ENGINEERING PTY LTD WASTE COMPACTION SYSTEM \$ 928.96 18/04/2019 EF064575 BELLBOCK CLEANING SERVICES PTY LTD CLEANING SERVICES \$ 51,289.01						634.70
18/04/2019 EF064555 BAYTHE LINEN AND LAUNDRY SUPPLY OF CLEAN LINEN \$ 126.02 18/04/2019 EF064566 FRESH AS REFRESHMENTS \$ 225.90 18/04/2019 EF064566 FRESH AS REFRESHMENTS \$ 220.00 18/04/2019 EF064567 ADVANCED DRIVEWAY SEALING MAINTENANCES SERVICES \$ 220.00 18/04/2019 EF064568 MCINTOSH & SON PLANT PURCHASES/SERVICES/PARTS \$ 1,591.90 18/04/2019 EF064570 PCAUSTRALASIA PTV LTD ADVERTISING SERVICES \$ 5,70.90 18/04/2019 EF064570 PC AUSTRALASIA PTV LTD IFIRE FIGHTING FOAM \$ 5,456.78 18/04/2019 EF064571 TAGSI73 PTV LTD INSTRUMENT FLIGHT PROCEDURE DESIGN \$ 1,925.00 18/04/2019 EF064571 WATERMAN PLUMBING & GAS PLUMBING SERVICES \$ 593.00 18/04/2019 EF064574 WATERMAN PLUMBING & GAS PLUMBING SERVICES \$ 593.00 18/04/2019 EF064575 BELIROCK CLEANING SERVICES PTY LTD WASTE COMPACTION SYSTEM \$ 928.96 18/04/2019 EF064575 BELIROCK CLEANING SERVICES PTY LTD	18/04/2019	EF064563	FIRESTATION	FOOD AND BEVERAGES	\$	400.00
18/04/2019 EF064555 BAYTHE LINEN AND LAUNDRY SUPPLY OF CLEAN LINEN \$ 126.02 18/04/2019 EF064566 FRESH AS REFRESHMENTS \$ 225.90 18/04/2019 EF064566 FRESH AS REFRESHMENTS \$ 220.00 18/04/2019 EF064567 ADVANCED DRIVEWAY SEALING MAINTENANCES SERVICES \$ 220.00 18/04/2019 EF064568 MCINTOSH & SON PLANT PURCHASES/SERVICES/PARTS \$ 1,591.90 18/04/2019 EF064570 PCAUSTRALASIA PTV LTD ADVERTISING SERVICES \$ 5,70.90 18/04/2019 EF064570 PC AUSTRALASIA PTV LTD IFIRE FIGHTING FOAM \$ 5,456.78 18/04/2019 EF064571 TAGSI73 PTV LTD INSTRUMENT FLIGHT PROCEDURE DESIGN \$ 1,925.00 18/04/2019 EF064571 WATERMAN PLUMBING & GAS PLUMBING SERVICES \$ 593.00 18/04/2019 EF064574 WATERMAN PLUMBING & GAS PLUMBING SERVICES \$ 593.00 18/04/2019 EF064575 BELIROCK CLEANING SERVICES PTY LTD WASTE COMPACTION SYSTEM \$ 928.96 18/04/2019 EF064575 BELIROCK CLEANING SERVICES PTY LTD	18/04/2019	EF064564	WIDEBAND NETWORKS PTY LTD	NBN BROADBAND	\$	2,676.70
18/04/2019 EF064556 FRESH AS REFRESHMENTS \$ 225.90 18/04/2019 EF064566 FRESH AS MAINTENANCE SERVICES \$ 220.00 18/04/2019 EF064567 ADVANCED DRIVEWAY SEALING MAINTENANCE SERVICES \$ 220.00 18/04/2019 EF064568 MCINTOSH & SON PLANT PURCHASES/SERVICES/PARTS \$ 1,591.90 18/04/2019 EF064569 PRIME MEDIA GROUP LTD ADVERTISING SERVICES \$ 570.90 18/04/2019 EF064570 PC AUSTRALASIA PTY LTD FIRE FIGHTING FOAM \$ 5,456.73 18/04/2019 EF064571 TAGS173 PTY LTD INSTRUMENT FLIGHT PROCEDURE DESIGN \$ 1,925.00 18/04/2019 EF064572 WATERMAN PLUMBING & GAS PLUMBING SERVICES \$ 593.00 18/04/2019 EF064573 WASTECH ENGINEERING PTY LTD WASTEC COMPACTION SYSTEM \$ 928.96 18/04/2019 EF064574 DORSOGNA LIMITED ICE CRAM AND SMALL GOODS \$ 1,716.29 18/04/2019 EF064576 ELIROCK CLEANING SERVICES PTY LTD						126.02
18/04/2019 EF064567 ADVANCED DRIVEWAY SEALING MAINTENANCE SERVICES \$ 220.00 18/04/2019 EF064568 MCINTOSH & SON PLANT PURCHASES/SERVICES/PARTS \$ 1,591.90 18/04/2019 EF064569 PRIME MEDIA GROUP LTD ADVERTISNO SERVICES \$ 570.90 18/04/2019 EF064570 PC AUSTRALASIA PTY LTD FIRE FIGHTING FOAM \$ 5,456.78 18/04/2019 EF064571 TAGS.173 PTY LTD INSTRUMENT FLIGHT PROCEDURE DESIGN \$ 1,925.00 18/04/2019 EF064571 WASTECH ENGINE & GAS PLUMBING SERVICES \$ 593.00 18/04/2019 EF064573 WASTECH ENGINEERING PTY LTD WASTE COMPACTION SYSTEM \$ 928.96 18/04/2019 EF064573 WASTECH ENGINEERING PTY LTD WASTE COMPACTION SYSTEM \$ 928.96 18/04/2019 EF064575 BELLBOCK CLEANING SERVICES PTY LTD CLEANING SERVICES \$ 1,716.29 18/04/2019 EF064576 E-STATION MAINTENANCE ON DC CHARGING STATION \$ 4,233.00 18/04/2019 EF064577 ECOMPUTER WEST INFORMATION TECHNOLOGY SUPPLIER \$ 365.00 18/04/2019 EF064						
18/04/2019 EF064568 MCINTOSH & SON PLANT PURCHASES/SERVICES/PARTS \$ 1,591.00 18/04/2019 EF064569 PRIME MEDIA GROUP LTD ADVERTISING SERVICES \$ 570.90 18/04/2019 EF064570 PC AUSTRALASIA PTV LTD ADVERTISING SERVICES \$ 5,456.78 18/04/2019 EF064570 PC AUSTRALASIA PTV LTD INSTRUMENT FLIGHT PROCEDURE DESIGN \$ 1,925.00 18/04/2019 EF064571 TAGS173 PTV LTD INSTRUMENT FLIGHT PROCEDURE DESIGN \$ 1,925.00 18/04/2019 EF064572 WATERMAN PLUMBING & GAS PLUMBING SERVICES \$ 593.00 18/04/2019 EF064573 WATECH ENGINEERING PTV LTD WASTE COMPACTION SYSTEM \$ 928.96 18/04/2019 EF064574 DORSOGNA LIMITED VASTE COMPACTION SYSTEM \$ 928.96 18/04/2019 EF064575 BELIROCK CLEANING SERVICES PTY LTD CLEANING SERVICES \$ 1,716.29 18/04/2019 EF064576 E-STATION MAINTENANCE ON DC CHARGING STATION \$ 4,233.00 18/04/2019 EF064577 COMPUTER WEST INFORMATION TECHNOLOGY SUPPLIER \$ 3650.00 18/04/2019 <td< td=""><td></td><td></td><td></td><td></td><td></td><td></td></td<>						
18/04/2019 EF064569 PRIME MEDIA GROUP LTD ADVERTISING SERVICES \$						
18/04/2019 EF064570 PC AUSTRALASIA PTY LTD FIRE FIGHTING FOAM \$ 5,456,78 18/04/2019 EF064571 TAGS.173 PTY LTD INSTRUMENT FLIGHT PROCEDURE DESIGN \$ 1,925.00 18/04/2019 EF064571 TAGS.173 PTY LTD INSTRUMENT FLIGHT PROCEDURE DESIGN \$ 1,925.00 18/04/2019 EF064571 WASTECH ENGINEERING PTY LTD WASTE COMPACTION SYSTEM \$ 928.96 18/04/2019 EF064574 WASTECH ENGINEERING PTY LTD WASTE COMPACTION SYSTEM \$ 928.96 18/04/2019 EF064574 DORSOGNA LIMITED LCE RAING SERVICES \$ 1,716.29 18/04/2019 EF064575 BELLROCK CLEANING SERVICES PTY LTD CLEANING SERVICES \$ 51,289.01 18/04/2019 EF064576 E-STATION MAINTENANCE ON DC CHARGING STATION \$ 4,323.00 18/04/2019 EF064577 COMPUTER WEST INFORMATION TECHNOLOGY SUPPLIER \$ 365.00 18/04/2019 EF064578 COMPUTER WEST TRAIL BUILDERS \$ 31.390.00 18/04/2019 EF064578 CANDIN GROUND TRAILS TRAIL BUILDERS \$ 31.390.00 18/04/2019 EF064579						
18/04/2019 EF064571 TAGS173 PTY LTD INSTRUMENT FLIGHT PROCEDURE DESIGN \$ 1,925.00 18/04/2019 EF064572 WATERMAN PLUMBING & GAS PLUMBING SERVICES \$ 593.00 18/04/2019 EF064573 WASTECH ENGINEERING PTY LTD WASTE COMPACTION SYSTEM \$ 928.96 18/04/2019 EF064574 WASTECH ENGINEERING PTY LTD WASTE COMPACTION SYSTEM \$ 928.96 18/04/2019 EF064574 DORSOGNA LIMITED ICC EREAM AND SMALL GOODS \$ 1,716.29 18/04/2019 EF064575 BELLROCK CLEANING SERVICES PTY LTD CLEANING SERVICES \$ 5 5,1289.01 18/04/2019 EF064576 E-STATION MAINTENANCE ON DC CHARGING STATION \$ 4,232.00 18/04/2019 EF064577 COMPUTER WEST INFORMATION TECHNOLOGY SUPPLIER \$ 3650.00 18/04/2019 EF064578 COMMON GROUND TRAILS TRAIL BUILDERS \$ 13,390.00 18/04/2019 EF064579 ALPINE LAUNDRY PTY LTD COMMERCIAL LAUNDRY \$ 443.38						
18/04/2019 EF064572 WATERMAN PLUMBING & GAS PLUMBING SERVICES \$ 593.00 18/04/2019 EF064573 WASTECH ENGINE FRING PTV LTD WASTE COMPACTION SYSTEM \$ 928.86 18/04/2019 EF064574 DORSOGNA LIMITED ICE CREAM AND SMALL GOODS \$ 1,716.29 18/04/2019 EF064575 BELIROCK CLEANING SERVICES PTY LTD CLEANING SERVICES \$ 51,289.01 18/04/2019 EF064576 E-STATION MAINTENANCE ON DC CHARGING STATION \$ 4,323.00 18/04/2019 EF064577 COMPUTER WEST INFORMATION TECHNOLOGY SUPPLIER \$ 365.00 18/04/2019 EF064578 COMMON GROUND TRAILS TRAILBUILDERS \$ 13,390.00 18/04/2019 EF064578 ALPINE LAUNDRY PTY LTD COMMERCIAL LAUNDRY \$ 443.38						
18/04/2019 EF064573 WASTECH ENGINEERING PTY LTD WASTE COMPACTION SYSTEM \$ 928.99 18/04/2019 EF064574 DORSOGNA LIMITED ICE CREAM AND SMALL GODDS \$ 1,716.29 18/04/2019 EF064575 BELLROCK CLEANING SERVICES PTY LTD CLEANING SERVICES \$ 5,1,289.01 18/04/2019 EF064576 E-STATION MAINTENANCE ON DC CHARGING STATION \$ 4,323.00 18/04/2019 EF064577 COMPUTER WEST INFORMATION TECHNOLOGY SUPPLIER \$ 365.00 18/04/2019 EF064578 COMMON GROUND TRAILS TRAIL BUILDERS \$ 13,390.00 18/04/2019 EF064579 ALPINE LAUNDRY PTY LTD COMMERCIAL LAUNDRY \$ 443.38	18/04/2019					1,925.00
18/04/2019 EF064574 DORSOGNA LIMITED ICE REAM AND SMALL GOODS \$ 1.716.29 18/04/2019 EF064575 BELLROCK CLEANING SERVICES PTY LTD CLEANING SERVICES \$ 51,289.01 18/04/2019 EF064576 E-STATION MAINTENANCE ON DC CHARGING STATION \$ 4,233.00 18/04/2019 EF064577 COMPUTER WEST INFORMATION TECHNOLOGY SUPPLIER \$ 3650.00 18/04/2019 EF064578 COMMON GROUND TRAILS TRAIL BUILDERS \$ 13,390.00 18/04/2019 EF064579 ALININE LAUNDRY PTY LTD COMMERCIAL LAUNDRY \$ 443.38						593.00
18/04/2019 EF064574 DORSOGNA LIMITED ICE REAM AND SMALL GOODS \$ 1.716.29 18/04/2019 EF064575 BELLROCK CLEANING SERVICES PTY LTD CLEANING SERVICES \$ 51,289.01 18/04/2019 EF064576 E-STATION MAINTENANCE ON DC CHARGING STATION \$ 4,233.00 18/04/2019 EF064577 COMPUTER WEST INFORMATION TECHNOLOGY SUPPLIER \$ 3650.00 18/04/2019 EF064578 COMMON GROUND TRAILS TRAIL BUILDERS \$ 13,390.00 18/04/2019 EF064579 ALININE LAUNDRY PTY LTD COMMERCIAL LAUNDRY \$ 443.38	18/04/2019		WASTECH ENGINEERING PTY LTD	WASTE COMPACTION SYSTEM	\$	928.96
18/04/2019 EF064575 BELLROCK CLEANING SERVICES PTY LTD CLEANING SERVICES \$		EF064573				1,716.29
18/04/2019 EF064576 E-STATION MAINTENANCE ON DC CHARGING STATION \$ 4,323.00 18/04/2019 EF064577 COMPUTER WEST INFORMATION TECHNOLOGY SUPPLIER \$ 365.00 18/04/2019 EF064578 COMMON GROUND TRAILS TRAIL BUILDERS \$ 13,390.00 18/04/2019 EF064579 ALPINE LAUNDRY PTY LTD COMMERCIAL LAUNDRY \$ 443.38	18/04/2019			ICE CREAM AND SMALL GOODS	1 >	
18/04/2019 EF064577 COMPUTER WEST INFORMATION TECHNOLOGY SUPPLIER \$ 365.00 18/04/2019 EF064578 COMMON GROUND TRAILS TRAIL BUILDERS \$ 13,390.00 18/04/2019 EF064579 ALPINE LAUNDRY PTY LTD COMMERCIAL LAUNDRY \$ 443.38	18/04/2019 18/04/2019	EF064574	DORSOGNA LIMITED		- ·	51,289.01
18/04/2019 EF064578 COMMON GROUND TRAILS TRAIL BUILDERS \$ 13,390.00 18/04/2019 EF064579 ALPINE LAUNDRY PTY LTD COMMERCIAL LAUNDRY \$ 443.38	18/04/2019 18/04/2019 18/04/2019	EF064574 EF064575	DORSOGNA LIMITED BELLROCK CLEANING SERVICES PTY LTD	CLEANING SERVICES	\$	
18/04/2019 EF064579 ALPINE LAUNDRY PTY LTD COMMERCIAL LAUNDRY \$ 443.38	18/04/2019 18/04/2019 18/04/2019 18/04/2019	EF064574 EF064575 EF064576	DORSOGNA LIMITED BELLROCK CLEANING SERVICES PTY LTD E-STATION	CLEANING SERVICES MAINTENANCE ON DC CHARGING STATION	\$	4,323.00
	18/04/2019 18/04/2019 18/04/2019 18/04/2019 18/04/2019	EF064574 EF064575 EF064576 EF064577	DORSOGNA LIMITED BELIROCK CLEANING SERVICES PTY LTD E-STATION COMPUTER WEST	CLEANING SERVICES MAINTENANCE ON DC CHARGING STATION INFORMATION TECHNOLOGY SUPPLIER	\$ \$ \$	4,323.00 365.00
	18/04/2019 18/04/2019 18/04/2019 18/04/2019 18/04/2019 18/04/2019	EF064574 EF064575 EF064576 EF064577 EF064578	DORSOGNA LIMITED BELIROCK CLEANING SERVICES PTY LTD E-STATION COMPUTER WEST COMMON GROUND TRAILS	CLEANING SERVICES MAINTERNANCE ON DC CHARGING STATION INFORMATION TECHNOLOGY SUPPLIER TRAIL BUILDERS	\$ \$ \$ \$	4,323.00 365.00 13,390.00
	18/04/2019 18/04/2019 18/04/2019 18/04/2019 18/04/2019 18/04/2019 18/04/2019	EF064574 EF064575 EF064576 EF064577 EF064578 EF064579	DORSOGNA LIMITED BELLROCK CLEANING SERVICES PTY LTD E-STATION COMPUTER WEST COMMON GROUND TRAILS ALPINE LAUNDRY PTY LTD	CLEANING SERVICES MAINTERNANCE ON DC CHARGING STATION INFORMATION TECHNOLOGY SUPPLIER TRAIL BUILDERS COMMERCIAL LAUNDRY	\$ \$ \$ \$ \$	4,323.00 365.00 13,390.00 443.38
18/04/2019 EF064581 WORKSAFE GUARDIAN AUSTRALIA WORKSAFE FOR RANGERS WELFARE \$ 891.00	18/04/2019 18/04/2019 18/04/2019 18/04/2019 18/04/2019 18/04/2019 18/04/2019 18/04/2019	EF064574 EF064575 EF064576 EF064577 EF064578 EF064579 EF064580	DORSOGNA LIMITED BELENCK CLEANING SERVICES PTY LTD E-STATION COMPUTER WEST COMMON GROUND TRAILS ALPINE LAUNDRY PTY LTD ABBEY ASSET AND ENVIRONMENTAL MANAGEMENT (AAI	CLEANING SERVICES MAINTENANCE ON DC CHARGING STATION INFORMATION TECHNOLOGY SUPPLIER TRAIL BUILDERS COMMERCIAL LAUNDRY ASSET MANAGEMENT DATA MIGRATION SUPPORT	\$ \$ \$ \$ \$ \$	4,323.00 365.00 13,390.00 443.38 5,593.50

18/04/2019 EF064582 18/04/2019 EF064583	BARLEE FOOD SPOT	CATERING	\$	185.20
	BIOGASS RENEWABLES PTY LTD	WORKSHOP SCOPING OF LEACHATE EVAPORATION	\$	9,460.00
18/04/2019 EF064584	PAINT INDUSTRIES PTY LTD	PAINT REQUIREMENTS	\$	260.18
18/04/2019 EF064585	BP AUSTRALIA PTY LTD	AIRPORT FUEL SALES	\$	288.53
18/04/2019 EF064586	POS PLAZA	CASH DRAWER	\$	355.00
18/04/2019 EF064587	GALAXY 42 PTY LTD	SOFTWARE CONSULTANCY	\$	7,975.00
18/04/2019 EF064588	THE DRUG DETECTION AGENCY - SOUTH WA	DRUG AND ALCOHOL MANAGEMENT SERVICES	\$	3,451.80
18/04/2019 EF064589	BLUE HORIZON PLUMBING & GAS	PLUMBING AND GAS SERVICES	\$	203.36
18/04/2019 EF064590	BUSSELTON MELAMINE PRODUCTS	CABINETRY SUPPLIER	Ś	44.00
18/04/2019 EF064591	EIS CONTROL PTYLTD	ELECTRICAL SERVICES	s	140.25
18/04/2019 EF064592	SOUTH WEST GRAFFITI REMOVAL	MAINTENANCE SERVICES	\$	5,821.75
18/04/2019 EF064593	PLE COMPUTERS PTY LTD	IT GOODS	\$	236.42
18/04/2019 EF064594	KMART BUSSELTON	ARRT SMOCKS AND BASKETBALLS S.W. YOUTH FESTIVAL	\$	398.00
18/04/2019 EF064595	NATURALISTE TURF	TURF MAINTENANCE SERVICES	\$	21,263.92
18/04/2019 EF064596	CONTRAFLOW PTY LTD	TRAFFIC MANAGEMENT	Ś	9,922.33
18/04/2019 EF064597	AMD AUDIT & ASSURANCE PTY LTD	ACCOUNTANCY SERVICES	\$	440.00
18/04/2019 EF064598	NIGHTLIFE MUSIC PTY LTD	MUSIC AND VIDEO SUBSCRIPTION SERVICES	\$	407.00
18/04/2019 EF064599	LANDSCAPE AND MAINTENANCE SOLUTIONS PTY LTD	LANDSCAPING SERVICES	\$	6,903.60
18/04/2019 EF064600	CAMPBELLS	GLC KIOSK PURCHASES	Ś	511.10
18/04/2019 EF064601	ADAM DAVEY CONSULTING	TURF CONSULTANT	Ś	1,397.00
18/04/2019 EF064602	ADVAM PTY LTD	AIRPORT CARPARK CREDIT CARD TRANSACTIONS	\$	228.80
18/04/2019 EF064603	JPS RIGGING SERVICES	RIGGING & MAINTENANCE SERVICES	\$	2,563.00
18/04/2019 EF064604	NEW AUTHORS COLLECTIVE	LITERARY AGENCY	\$	110.00
18/04/2019 EF064605	INNOVIV PTY LTD	CARAVAN PARK CONSULTANT	\$	10,898.80
18/04/2019 EF064606	EARTH 2 OCEAN COMMUNICATIONS	COMMUNICATION SERVICES - RADIO REPAIRS	s	354.20
18/04/2019 EF064607	NEW IMAGE LANDSCAPING AND MAINTENANCE	LANDSCAPE MAINTENANCE	\$	1,007.60
18/04/2019 EF064608	LIFE READY PHYSIO & PILATES BUSSELTON	MUSCULOKELETAL FUNCTIONAL CAPACITY	\$	792.00
18/04/2019 EF064609	POWER MEDICAL CENTRE	PRE EMPLOYMENT MEDICAL	\$	797.50
18/04/2019 EF064610	HAULMORE TRAILER RENTALS PTY LTD	TRAILER RENTAL	ŝ	2,323.20
18/04/2019 EF064611	ANTHEM PTY LTD	LIBRARY TALKS	\$	485.00
18/04/2019 EF064612	CONSUME CATERING	CATERING SERVICES	\$	1,000.00
18/04/2019 EF064613	DHI WATER AND ENVIRONMENT PTY LTD	MIKE FLOOD SOFTWARE PACKAGE	\$	19,580.00
18/04/2019 EF064614	VERAISON	LEADERSHIP COACHING	\$	12,507.00
18/04/2019 EF064615	SOUTH WEST OFFICE NATIONAL	STATIONERY	Ś	89.25
	BUNBURY COFFEE MACHINES			
18/04/2019 EF064616		COFFEE MACHINE SUPPLIES - GLC	\$	1,671.30
18/04/2019 EF064617	MAGIQ SOFTWARE LTD	SOFTWARE	\$	17,600.00
18/04/2019 EF064618	KERFAB INDUSTRIES	MATERIALS HANDLING EQUIPMENT	\$	21,367.50
18/04/2019 EF064619	QMW (WA) PTY LTD	MANUFACTUING EARTHMOVING EQUIPMENT	\$	2,002.00
18/04/2019 EF064620	STINSON AIR SOUTH WEST	AIRCONDITIONING WORK	\$	715.00
	CS LEGAL - CLOISTERS SQUARE			
18/04/2019 EF064621		LEGAL RECOVERY ON RATING DEBTS	\$	3,680.96
18/04/2019 EF064622	ALLEN HADLEY	WATER CARTAGE	\$	833.00
18/04/2019 EF064623	DAVISON ADVISORY SERVICES	PROFESSIONAL SERVICES ADVICE	\$	1,573.00
18/04/2019 EF064624	DARRELL FORREST ADVISORY SERVICES	PROFESSIONAL ADVISORY SERVICES	\$	95.00
18/04/2019 EF064625	REBECCA KING	STAFF REIMBURSEMENT	\$	23.00
18/04/2019 EF064626	J D'AGOSTINO & S LUFF ARCHITECTS	ARCHITECTURAL SERVICES	\$	508.20
18/04/2019 EF064627	PK COURIERS	COURIER SERVICES	\$	300.30
18/04/2019 EF064628	DOTS POTS & OFFICE FURNITURE	OFFICE FURNITURE SUPPLIER	\$	944.00
18/04/2019 EF064629	SPOTLIGHT	VACATION CARE SUPPLIES	\$	98.50
18/04/2019 EF064630	BUSSELTON TOYOTA	VEHICLE SERVICES & PARTS	Ś	734.10
18/04/2019 EF064631	ECOSYSTEMS SOLUTIONS	CONSULTANCY SERVICES	\$	3,506.25
18/04/2019 EF064632	BOC GASES AUSTRALIA LTD	GAS SERVICES	\$	2,353.11
18/04/2019 EF064633	CJD EQUIPMENT PTY LTD	PLANT PURCHASES / SERVICES / PARTS	\$	5,514.85
18/04/2019 EF064634	DAVID GRAY & CO	GARBAGE BINS & PARTS SUPPLIER	\$	3,203.20
18/04/2019 EF064635	AC FORSTER & SON	PLUMBING SERVICES	\$	3,683.95
18/04/2019 EF064636	FENNESSY'S	VEHICLE SERVICES & PARTS	\$	508.57
18/04/2019 EF064637	FTE ENGINEERING	STEEL MANUFACTURE & MAINTENANCE SERVICES	\$	6,809.00
18/04/2019 EF064638	CHADSON ENGINEERING	ENGINEERING SERVICES	\$	1,238.05
18/04/2019 EF064639	GEOGRAPHE TIMBER & HARDWARE	HARDWARE SUPPLIES	ŝ	273.76
	SOUTHERN LOCK & SECURITY			
18/04/2019 EF064640		SECURITY SERVICES	\$	613.22
18/04/2019 EF064641	JASON SIGNMAKERS	SIGNAGE SUPPLIES	\$	211.20
18/04/2019 EF064642	T J DEPIAZZI & SONS	LAWN SUPPLIES	\$	3,311.88
18/04/2019 EF064643	B & J CATALANO PTY LTD	GRAVEL CRUSHING	\$	4,243.95
18/04/2019 EF064644	MALATESTA ROAD PAVING & HOTMIX	ROAD HOTMIX / PAVING SERVICES	\$	65,685.55
18/04/2019 EF064645	BUCHER MUNICIPAL PTY LTD	ENGINEERING - PLANT SPARES & SERVICING	\$	
				8,761.83
18/04/2019 EF064646	NICHOLLS MACHINERY	PLANT PURCHASES / SERVICES / PARTS	\$	75.70
18/04/2019 EF064647	ROYAL LIFE SAVING SOCIETY - WESTERN AUSTRALIA	TRAINING SERVICES	\$	396.00
18/04/2019 EF064648	LANDGATE CUSTOMER ACCOUNT	LAND INFORMATION AND TITLE SEARCHES	\$	5,590.30
18/04/2019 EF064649	HANSON CONST. MATERIALS PTY LTD	CONCRETE SERVICES	\$	10,681.26
18/04/2019 EF064650	RAECO INTERNATIONAL PTY LTD	LIBRARY RESOURCES	ŝ	1,154.84
18/04/2019 EF064651	ADVANCED CLEANING SOUTHWEST	BBQ CLEANING	\$	816.32
18/04/2019 EF064652	SOUTH WEST STEEL PRODUCTS	STEEL PRODUCTS SUPPLIER	\$	191.96
18/04/2019 EF064653	WESTERN POWER CORPORATION	ELECTRICAL SERVICES	\$	4,681.00
18/04/2019 EF064654	GEOGRAPHE PETROLEUM	FUEL SERVICES	\$	10,180.36
18/04/2019 EF064655	CLEANAWAY EQUIPMENT SERVICES	MAINTENANCE PARTS WASHER	\$	947.10
18/04/2019 EF064656	LANDGATE (VALUER GENERAL'S OFFICE)	LAND VALUATIONS	\$	2,575.61
18/04/2019 EF064657	STATE LIBRARY OF WESTERN AUSTRALIA	LIBRARY RESOURCES	\$	3,691.05
19/04/2010	PENDREY AGENCIES P/L	CHEMICAL / RURAL SUPPLIES	\$	2,946.37
18/04/2019 EF064658	KALAMAZOO	CHEQUE PRINTING SERVICES	\$	864.00
		STATIONERY SUPPLIER	s	280.30
18/04/2019 EF064659				
18/04/2019 EF064659 18/04/2019 EF064660	WINC AUSTRALIA PTY LTD			
18/04/2019 EF064659 18/04/2019 EF064660 18/04/2019 EF064661 18/04/2019 EF064661	GALVINS PLUMBING PLUS	PLUMBING SUPPLIES	\$	393.44
18/04/2019 EF064659 18/04/2019 EF064660				
18/04/2019 EF064659 18/04/2019 EF064660 18/04/2019 EF064661 18/04/2019 EF064661	GALVINS PLUMBING PLUS	PLUMBING SUPPLIES	\$	393.44

18/04/2019	EF064665	DUNSBOROUGH BOBCAT SERVICE	EARTHMOVING - BOBCAT HIRE	\$	4,653
				\$	
18/04/2019	EF064666 EF064667	OTIS ELEVATOR COMPANY PTY LTD	ELEVATOR SERVICES		7,260
18/04/2019		BUSSELTON SENIOR CITIZENS CENTRE	QUARTERLY DONATION PAYMENT #4	\$	23,562
18/04/2019	EF064668	SW PRECISION PRINT	PRINTING SERVICES	\$	2,937
18/04/2019	EF064669	PRESTIGE PRODUCTS	HOSPITALITY EQUIPMENT SUPPLIER	\$	531
18/04/2019	EF064670	SOUTH WEST ISUZU	PLANT PURCHASES / SERVICES / PARTS	\$	168,011
18/04/2019	EF064671	BUSSELTON UPHOLSTERERS	UPHOLSTERY SERVICES	\$	61
18/04/2019	EF064672	BLACKWOODS	FLEET CONSUMABLES & MAINTENANCE PARTS	\$	607
18/04/2019	EF064673	ANIMAL PEST MANAGEMENT SERVICES	PEST CONTROL SERVICES	\$	2,505
18/04/2019	EF064674	REPCO AUTO PARTS	PLANT PURCHASES / SERVICES / PARTS	\$	36
8/04/2019	EF064675	BAY SIGNS	SIGNAGE SERVICES	\$	361
8/04/2019	EF064676	ACTIV FOUNDATION INC	HORTICULTURAL MAINTENANCE SERVICES	\$	42,559
8/04/2019	EF064677	BUSSELTON PEST & WEED CONTROL	PEST CONTROL SERVICES	Ś	11,868
8/04/2019	EF064678	WESTRAC EQUIPMENT P/L	PLANT PURCHASES / SERVICES / PARTS	Ś	1,051
8/04/2019	EF064679	BUSSELTON BUILDING PRODUCTS	BUILDING PRODUCT SUPPLIER	Ś	2,774
			STREET SWEEPING SERVICE		
8/04/2019	EF064680	B & B STREET SWEEPING		\$	46,064
8/04/2019	EF064681	WORK CLOBBER	PROTECTIVE CLOTHING SUPPLIER	\$	2,000
8/04/2019	EF064682	AMITY SIGNS	SIGNAGE SERVICES	\$	91
8/04/2019	EF064683	DEPT. FIRE AND EMERGENCY SERVICES	FIRE AND EMERGENCY SERVICES	\$	920
8/04/2019	EF064684	TOTAL EDEN PTY LTD	RETICULATION SUPPLIES	\$	4
8/04/2019	EF064685	BSEWA	ELECTRICAL SERVICES	\$	2,141
8/04/2019	EF064686	PENFOLDS TRANSPORT PTY LTD	CARTAGE SERVICES	\$	3,498
8/04/2019	EF064687	KLEENHEAT GAS	GAS SERVICES	Ś	1,098
8/04/2019	EF064688	BUNNINGS BUILDING SUPPLIES	HARDWARE SUPPLIES	\$	3,607
8/04/2019					3,007
	EF064689	EQUINOX CAFE	CATERING	\$	
8/04/2019	EF064690	RUBEK AUTOMATIC DOORS	AUTOMATIC DOOR SERVICES	\$	346
8/04/2019	EF064691	WESTCARE INDUSTRIES	LIBRARY RESOURCES	\$	217
8/04/2019	EF064692	W A TREASURY CORPORATION	LOAN REPAYMENTS	\$	520,340
8/04/2019	EF064693	CHEM CENTRE	LABORATORY SERVICES	\$	3,784
8/04/2019	EF064694	GEOFABRICS AUSTRALASIA PTY LTD	BIDDAM & SAND BAG SUPPLIER	\$	3,762
8/04/2019	EF064695	SOUTHWEST TYRE SERVICE	PLANT TYRE SUPPLIER / REPAIRER	\$	9,764
8/04/2019	EF064696	COATES HIRE	HIRE EQUIPMENT SERVICES	\$	860
8/04/2019	EF064697	DAVID MILDWATERS ELECTRICAL	MAINTENANCE SERVICES	\$	3.12
8/04/2019	EF064698	CHUBB FIRE & SECURITY PTY LTD	FIRE EQUIPMENT SERVICES	Ś	2,069
8/04/2019	EF064699	SIGMA COMPANIES GROUP PTY LTD	CHEMICAL SUPPLIER	Ś	2,00
	EF064700	COLES	COUNCIL & STAFF REFRESHMENTS		
8/04/2019				\$	530
8/04/2019	EF064701	ACROMAT	SPORT EQUIPMENT SUPPLIER	\$	176
8/04/2019	EF064702	TECHNOLOGY ONE LIMITED	SOFTWARE SERVICES	\$	1,804
8/04/2019	EF064703	SOILS AINT SOILS	NURSERY SUPPLIES	\$	422
8/04/2019	EF064704	CARBONE BROS PTY LTD	LIMESTONE SUPPLIES / CARTAGE SERVICES	\$	47,668
8/04/2019	EF064705	TRUCKLINE	PLANT PURCHASES / SERVICES / PARTS	\$	285
8/04/2019	EF064706	VMS CONTRACTORS & MANAGEMENT	MAINTENANCE SERVICES	\$	3,201
8/04/2019	EF064707	HITACHI CONSTRUCTION MACHINERY	PLANT PURCHASES / SERVICES / PARTS	Ś	342
8/04/2019	EF064708	CAPE TO CAPE EXCAVATIONS	EARTHMOVING SERVICES	\$	3,638
8/04/2019	EF064709	EDUCATIONAL ART SUPPLIES	ART EQUIPMENT SUPPLIES	Ś	483
8/04/2019				Ś	
	EF064710	GAS-IT PIPE CONTRACTING	DRAINAGE WORKS LOCATION SERVICE		13,914
8/04/2019	EF064711	CLEANAWAY	WASTE MANAGEMENT SERVICES	\$	88,465
8/04/2019	EF064712	SOUTH WEST CYCLES	CYCLE SUPPLIER	\$	120
8/04/2019	EF064713	AUTO ONE	PLANT PURCHASES / SERVICES / PARTS	\$	3,098
8/04/2019	EF064714	DUXTON HOTEL	ACCOMMODATION	\$	60
8/04/2019	EF064715	RICOH BUSINESS CENTRE	OFFICE EQUIPMENT SERVICES - PHOTOCOPYING	\$	41
8/04/2019	EF064716	CAPE CELLARS BUSSELTON	REFRESHMENTS	\$	764
8/04/2019	EF064717	CROSS SECURITY SERVICES	SECURITY SERVICES	\$	3,788
8/04/2019	EF064718	BURKE AIR	AIR CONDITIONING SERVICES	\$	3,796
	EF064719				
8/04/2019		COCA COLA - AMATIL PTY LTD	GLC KIOSK PURCHASES	\$	1,418
8/04/2019	EF064720	LOCK AROUND THE CLOCK	SECURITY SERVICES	\$	804
8/04/2019	EF064721	SURVCON PTY LTD	SURVEY SERVICES	\$	1,155
8/04/2019	EF064722	HERBERT SMITH FREEHILLS	LEGAL SERVICES	\$	15,115
8/04/2019	EF064723	GEOGRAPHE SAWS AND MOWERS	PLANT PURCHASES / SERVICES / PARTS	\$	3,202
8/04/2019	EF064724	SAFE & SURE SECURITY PTY LTD	SECURITY SERVICES - ALARM OCCURANCE	\$	2,431
8/04/2019	EF064725	PARKS AND LEISURE AUST (NATIONAL)	PLAYGROUND EQUIPMENT SERVICES	\$	242
8/04/2019	EF064726	LD TOTAL	LANDSCAPING SERVICES	\$	6,319
8/04/2019	EF064727	TOTAL HORTICULTURAL SERVICES	LANDSCAPING SERVICES	\$	3,96
8/04/2019	EF064728	REFACE INDUSTRIES PTY LTD	LIBRARY RESOURCES	Ś	322
8/04/2019	EF064729	BDA TREE LOPPING	TREE LOPPING SERVICES	\$	57,87
0 10 1 10 0 1 0	EE064800			4	0.05
8/04/2019	EF064730	TRADE HIRE	PLANT HIRE & EQUIPMENT SERVICES	\$	8,96
8/04/2019	EF064731	DOOR HARDWARE SOLUTIONS	HARDWARE SUPPLIES	\$	15
8/04/2019	EF064732	CAPE RURAL CONTRACTING	FIRE CONTROL SERVICES	\$	1,98
8/04/2019	EF064733	JUICE PRINT	PRINTING SERVICES	\$	285
8/04/2019	EF064734	SOUTH WEST COUNSELLING	EAP SERVICES	\$	2,216
8/04/2019	EF064735	KATANDRA INTERIORS	CURTAINS AND BLINDS	\$	580
8/04/2019	EF064736	ST JOHN AMBULANCE SUB CENTRE DUNSBOROUGH	FIRST AID TRAINING	\$	637
8/04/2019	EF064737	MJB INDUSTRIES PTY LTD	DRAINAGE SUPPLIES	\$	10,970
8/04/2019	EF064738	TRIATHLON WESTERN AUSTRALIA	IRONMAN TRIATHLON VOLUNTEER PROGRAM FUNDING	Ś	10,450
			MAINTENANCE SERVICES		
0/04/2010	EF064739	BEACHSIDE BUILDING & MAINTENANCE		\$	2,87
	EF064740	SHORE COASTAL PTY LTD	COASTAL CONSULTANCY SERVICES	\$	16,434
8/04/2019		STRATEGEN ENVIRONMENTAL CONSULTANTS PTY LTD	CONSULTANCY SERVICES	\$	14,107
8/04/2019 8/04/2019	EF064741		IL INFALCE FAMILIES CEDUICES	\$	111
8/04/2019 8/04/2019 8/04/2019	EF064742	CAPE DRYCLEANERS	LINEN CLEANING SERVICES		
8/04/2019 8/04/2019 8/04/2019		CAPE DRYCLEANERS APRA LIMITED	LICENCE RENEWALS	\$	
8/04/2019 8/04/2019 8/04/2019 8/04/2019	EF064742	APRA LIMITED		\$	130
8/04/2019 8/04/2019 8/04/2019 8/04/2019 8/04/2019	EF064742 EF064743 EF064744		LICENCE RENEWALS UNIFORMS & PROTECTIVE CLOTHING	\$ \$	130 3,307
8/04/2019 8/04/2019 8/04/2019 8/04/2019 8/04/2019 8/04/2019 8/04/2019 8/04/2019 8/04/2019 8/04/2019 8/04/2019	EF064742 EF064743	APRA LIMITED HIP POCKET WORK WEAR AND SAFETY	LICENCE RENEWALS	\$	130 3,307 26 50

18/04/2019	EF064748	LOCAL GOV. PROFESSIONALS AUSTRALIA (WA DIV)	TRAINING SERVICES	\$ 80.0
18/04/2019	EF064749	BEACHLANDS LAWNMOWING SERVICE	LAWN MOWING SERVICE	\$ 260.0
18/04/2019	EF064750	OLIVER DARBY	STAFF REIMBURSEMENT	\$ 41.1
18/04/2019	EF064751	BUSSELTON HYDRAULIC SERVICES INC	HYDRAULIC SERVICES	\$ 437.8
18/04/2019	EF064752	LINDA KUSAL	STAFF REIMBURSEMENT	\$ 63.1
18/04/2019	EF064753	BUSSELTON BEARING SERVICES	BEARING SUPPLIES	\$ 99.2
18/04/2019	EF064754	ADVANCED DRIVEWAY SEALING	MAINTENANCE SERVICES	\$ 17,273.1
18/04/2019	EF064755	SOUTH WEST GRAFFITI REMOVAL	MAINTENANCE SERVICES	\$ 2,200.0
18/04/2019	EF064756	HEATHER STARR	KIDS YOGA AT NCC	\$ 87.3
29/04/2019	EF064757	KAREN CAMPBELL	CANCELLED FUNDS TRANSFER	\$ -
18/04/2019	EF064758	BARBARA TIMMINS	NCC REFUND-VACATION CARE	\$ 150.
18/04/2019	EF064759	JOEL CUCEL	ANIMAL TRAP BOND REFUND	\$ 100.
18/04/2019	EF064760	KELLY MCGORLICK	WATER CHARGES REIMBURSEMENT	\$ 203.4
18/04/2019	EF064761	CLEANAWAY	WASTE MANAGEMENT SERVICES	\$ 1,684.
18/04/2019	EF064762	TOTAL HORTICULTURAL SERVICES	LANDSCAPING SERVICES	\$ 35,785.2
18/04/2019	EF064763	SUPERCHOICE	SUPERANNUATION	\$ 160,939.8
24/04/2019	EF064764	HIF	HEALTH INSURANCE	\$ 247.8
24/04/2019	EF064765	PAY-PLAN PTY LTD	SALARY PACKAGING	\$ 21,399.
24/04/2019	EF064766	GR & LC CHRISTIAN	RENTAL LEASE AGREEMENT	\$ 1,200.
24/04/2019	EF064767	ACTON SOUTH WEST	STAFF REIMBURSEMENT	\$ 1,100.
24/04/2019	EF064768	AUSTRALIAN TAXATION OFFICE	PAYG TAXATION	\$ 228,355.
24/04/2019	EF064769	AUSTRALIAN SERVICES UNION	UNION FEES	\$ 49.
24/04/2019	EF064770	HBF HEALTH LIMITED	MEDICAL INSURANCE	\$ 458.
24/04/2019	EF064771	LOCAL GOV'T RACE COURSE & CEMETERY EMPLOYEES	UNION FEES	\$ 399.
24/04/2019	EF064772	DEPUTY CHILD SUPPORT REGISTRAR	SALARY DEDUCTIONS	\$ 570.
24/04/2019	EF064773	CITY OF BUSSELTON-SOCIAL CLUB	SOCIAL CLUB REIMBURSEMENT	\$ 218.
24/04/2019	EF064774	STAFF CHRISTMAS CLUB	PAYROLL DEDUCTIONS	\$ 3,517.
30/04/2019	EF064775	BEYOND SAFETY	PROTECTIVE CLOTHING SUPPLIER	\$ 144.
30/04/2019	EF064776	ANDIMAPS	ADVERTISING SERVICES	\$ 657.
30/04/2019	EF064777	SOUTH WEST SHADE CO	SHADE SAILS	\$ 866.
30/04/2019	EF064778	NATURALISTE TRAVEL	TRAVEL SERVICES	\$ 759.
30/04/2019	EF064779	MAYA SPILSBURY-SLEE	ENTERTAINER	\$ 100.
30/04/2019	EF064780	THE GOOD EGG CAFE	VENUE HIRE AND CATERING	\$ 1,660.
30/04/2019	EF064781	KURTS CREATIVE DESIGN AND LANDSCAPING	DESIGN AND PAINT MURAL	\$ 350.
30/04/2019	EF064782	SPOILT PHOTO BOOTHS	PHOTO BOOTHS AND PHOTOGRAPHY	\$ 460.
30/04/2019	EF064783	MUSEUMS AND GALLERIES OF NSW LIMITED	LOAN OF EXHIBITION FEE	\$ 3,850.
30/04/2019	EF064784	DAVISON ADVISORY SERVICES	PROFESSIONAL SERVICES ADVICE	\$ 1,573.
30/04/2019	EF064785	KAREN CAMPBELL	BJTP REFUND	\$ 110.
30/04/2019	EF064786	DOTS POTS & OFFICE FURNITURE	OFFICE FURNITURE SUPPLIER	\$ 1,646.
30/04/2019	EF064787	BUSSELTON TOYOTA	VEHICLE PURCHASES / SERVICES / PARTS	\$ 40,466.
30/04/2019	EF064788	ADVANCED CLEANING SOUTHWEST	BBQ CLEANING	\$ 31,300.
30/04/2019	EF064789	AUSTRALIA POST	POSTAL SERVICE	\$ 3,395.
30/04/2019	EF064790	SOUTH WEST ISUZU	PLANT PURCHASES / SERVICES / PARTS	\$ 863.
30/04/2019	EF064791	BUSSELTON PEST & WEED CONTROL	PEST CONTROL SERVICES	\$ 4,677.
30/04/2019	EF064792	COLES	COUNCIL & STAFF REFRESHMENTS	\$ 965.
30/04/2019	EF064793	BAREFOOT BOOKS	LIBRARY RESOURCES	\$ 1,448.
30/04/2019	EF064794	BEACHSIDE BUILDING & MAINTENANCE	MAINTENANCE SERVICES	\$ 4,974.
		•		\$ 4,902,940.

TRUST ACCOUNT - APRIL 2019

TRUST ACCOUNT -APRIL 2019						
DATE	PAYMENT #	NAME	DESCRIPTION		AMOUNT	
43564	007441	BUILDING COMMISSION	REGISTRATIONS / LEVY PAYMENTS	\$	35,503.38	
43564	007442	CONSTRUCTION TRAINING FUND	BCITF CONSTRUCTION TRAINING LEVY	\$	15,018.35	
43564	007443	CITY OF BUSSELTON	BCITF LEVY VARIOUS REIMBURSEMENTS	\$	698.75	
				\$	51,220.48	
		INTERNAL PAY	MENT VOUCHERS APRIL 2019			
DATE	PAYMENT #	NAME	DESCRIPTION		AMOUNT	
29/03/2019	DD003748	FINES ENFORCEMENT REGISTRY	TRAFFIC INFRINGEMENTS	\$	5,524.50	
18/04/2019	DD003749	ANZ BANK - VISA CARD	CREDIT CARD PAYMENT	\$	18,313.41	
9/04/2019	DD003750	CITY OF BUSSELTON	PAYROLL	\$	752,205.91	
15/04/2019	DD003751	CITY OF BUSSELTON	OUTSIDE EMPLOYEES PAYROLL	\$	421.76	
1/04/2019	DD003752	ANZ BANK	BPAY TRANSACTION BANK FEES	\$	5,935.90	
1/04/2019	DD003753	ANZ BANK	BPAY TRANSACTION BANK FEES	\$	166.75	
1/04/2019	DD003754	LES MILLS ASIA PACIFIC	CONTRACT FEES - NCC PROGRAM EXPENSES	\$	573.71	
1/04/2019	DD003755	LES MILLS ASIA PACIFIC	CONTRACT FEES - GLC PROGRAM EXPENSES	\$	764.95	
1/04/2019	DD003756	ANZ BANK	MERCHANT FEES -BANK FEES	\$	6,678.82	
1/04/2019	DD003757	V. BARRETT	REFUND OF RATE OVERPAYMENT	\$	444.13	
1/04/2019	DD003758	COMMONWEALTH BANK	BANK FEES	\$	4,492.73	
1/04/2019	DD003759	DUNCOMBE SUPERANNUATION FUND	REFUND OF RATE OVERPAYMENT	\$	491.00	
1/04/2019	DD003760	C.J. DUNCOMBE	REFUND OF RATE OVERPAYMENT	\$	391.00	
1/04/2019	DD003761	F.H. & G.W. BLAKE	REFUND OF RATE OVERPAYMENT	\$	131.50	
5/04/2019	DD003762	FLETCHCORP PTY LTD	REFUND OF RATE OVERPAYMENT	\$	2,037.00	
5/04/2019	DD003763	P.A. MILLER	REFUND OF RATE OVERPAYMENT	\$	246.00	
5/04/2019	DD003764	M.T. DOHENY	REFUND OF RATE OVERPAYMENT	\$	855.86	
8/04/2019	DD003765	A.M. GUARD & D.C. O'CONNOR	REFUND OF RATE OVERPAYMENT	\$	465.00	
9/04/2019	DD003766	CAMERON MAHER	CANCELLED BOOKING REFUND	\$	82.00	
11/04/2019	DD003767	OWNER OF 42 DUNN BAY ROAD	REFUND INCORRECT BUILDING FEE CHARGE	\$	272.40	
12/04/2019	DD003768	JAMES & ANNETTE LAWTY	DEVELOPMENT APPLICATION CANCELLED REFUND	\$	147.00	
12/04/2019	DD003769	SCOUT ASSC AUSTALIA	REFUND OVERPAYMENT OF INVOICE	\$	978.93	
8/04/2019	DD003770	OWNER OF 124 SONNING LOOP	REFUND CANCELLED BUILDING APPLICATION FEE	\$	548.40	
15/04/2019	DD003771	OWNER OF 42 DUNN BAY ROAD	REFUND INCORRECT BUILDING FEE CHARGE	\$	272.40	
4/04/2019	DD003772	ANZ BANK	B-PAY FILE FEE BANK FEES	\$	297.41	
15/04/2019	DD003773	COMMONWEALTH BANK	TRANSACTION BANK FEES	Ś	508.83	

4/04/2019	DD003774	ANZ BANK	TRANSACTION BANK FEES	Ś	371.72
					371.72
23/04/2019	DD003775		PAYROLL	\$	/58,625.20
7/04/2019	DD003776	CALTEX	FUEL SUPPLIES	\$	73,010.51
				\$	1,635,254.73

13. PLANNING AND DEVELOPMENT SERVICES REPORT

Nil

14. ENGINEERING AND WORK SERVICES REPORT

Nil

15. COMMUNITY AND COMMERCIAL SERVICES REPORT

15.1 MARKETING AND EVENTS REFERENCE GROUP MEETING OUTCOMES

SUBJECT INDEX:	Events
	Regional Economic Development
	Tourism Development
	Sponorship & Grant Applications
STRATEGIC OBJECTIVE:	Events and unique tourism experiences that attract visitors and
	investment.
BUSINESS UNIT:	Commercial Services
ACTIVITY UNIT:	Events
REPORTING OFFICER:	Events Coordinator - Peta Tuck
AUTHORISING OFFICER:	Director, Community and Commercial Services - Naomi Searle
VOTING REQUIREMENT:	Absolute Majority
ATTACHMENTS:	

PRÉCIS

A meeting of the Marketing and Events Reference Group (MERG) was held on Monday 20 May 2019. This report presents the recommendations from this meeting.

BACKGROUND

At the ordinary meeting of 13 April 2011, Council resolved (C1104/114) to endorse the implementation of a differential rating system whereby properties rated industrial and commercial across the City would directly contribute toward the City's continued support of tourism, marketing and event activities. The City also established a key stakeholders reference group, now known as the 'Marketing and Events Reference Group' (MERG), to make recommendations to Council with respect to the marketing and events budget allocations.

At its meeting of 22 June 2011, Council resolved (C1106/201) to introduce a 3% Differential Rate on industrial and ccommercial rated properties which increased over time to 10% in 2016/2017. The proceeds from the differential rate are allocated towards events and marketing.

The proposed 2019/20 budget for marketing and events totals \$993,270. This excludes budget allocations for Leavers Week, administration, and events staffing.

A MERG meeting was held on Monday 20 May 2019, with the following key matters presented;

- update on events held since the last meeting on 21 February 2019 and upcoming major events;
- single year and multi-year event funding applications for consideration for 2019/20;
- proposals for funding through the 2018/19 marketing budget;
- allocations from the 2018/19 and proposed 2019/20 marketing budgets towards the Airport marketing reserve.

This report provides recommendations on the proposed funding allocations.

STATUTORY ENVIRONMENT

There are no statutory considerations associated with the officer recommendation.

RELEVANT PLANS AND POLICIES

The officer recommendation is in line with the City's Events Policy which provides event organisers with information on the event application and approval process and event sponsorship guidelines.

FINANCIAL IMPLICATIONS

At the 25 July 2018 Council meeting, Council resolved (C1807/138) to include an allocation of \$964,221 in the 2018/19 marketing and events budgets, with a split of \$664,221 for events and \$300,000 for marketing. At the end of 2017/18 an allocation of \$13,461 was unspent from the events budget, and Council resolved to allocate the funds to the 2018/19 events budget, bringing the total to \$677,682. Funds committed from the 2018/19 Events Sponsorship Program Rounds 1 and 2 totalled \$677,675.

Of the \$300,000 allocated to the marketing budget, \$97,245 was allocated to the airport marketing reserve as part of the City's commitment towards the airline incentive program as part the Airport Development Project, leaving a balance of \$202,755 to be applied to marketing initiatives in the 2018/19 financial year. After previous allocations (Busselton Jetty video project \$25k, MRBTA video/photo project \$13k, Our Towns production \$20k), \$144,755 remains in the 2018/19 marketing budget.

The 2019/20 draft budget includes an allocation of \$993,270 in the marketing and events budgets, with a proposed split of \$744,952 for events (75%) and \$248,318 for marketing (25%). Of the marketing budget, \$180,000 is proposed to be allocated to the airport marketing reserve, leaving a balance of \$68,318 to be made available for marketing initiatives in the 2019/20 financial year. Funds already committed in the draft 2019/20 events budget through multi-year agreements totals \$554,875, leaving \$190,077 to be allocated to rounds 1 and 2 of the 2019/20 events sponsorship program. These amounts are indicative, subject to final confirmation of the 2019/20 budget.

As in previous years, this amount excludes budgetary allocations for 'local' events such as Leavers Week, administration, and events staffing. The revenue raised from the additional rates collected from holiday home compliance will assist with offsetting these expenses.

LONG-TERM FINANCIAL PLAN IMPLICATIONS

The marketing and events budget utilises funds generated through the industrial and commercial differential rate, in line with the City's Long Term Financial Plan.

STRATEGIC COMMUNITY OBJECTIVES

The officer recommendation primarily aligns with the following Key Goal Area/s and Community Objective/s of the City of Busselton's Strategic Community Plan 2017:

Key Goal Area 4 – Economy: Diverse, Robust, Prosperous Community Objective: 4.3 Events and unique tourism experiences that aid in attracting visitors and investment

It specifically aligns to the following Council strategy: Continue to promote the City as the destination of choice for regional events.

RISK ASSESSMENT

The officer recommendation does not introduce any risks identified as being of a high or medium level.

CONSULTATION

Consultation has been undertaken with MERG members with representatives comprising the Busselton and Dunsborough Yallingup Chambers of Commerce and Industry, Margaret River Busselton Tourism Association (MRBTA), Busselton Jetty Inc. and the City of Busselton.

OFFICER COMMENT

Supporting the development and attraction of new events throughout the year, the City's events sponsorship program promotes the City of Busselton as an attractive event tourism destination for a range of events.

Round 1 of the 2019/20 events sponsorship program opened on 1 March 2019 and closed 28 March 2019. Thirteen (13) requests for funding from the 2019/20 events budget were received, for a total of \$180,600. At a MERG meeting held 20 May 2019 a range of applications for events and marketing funding were considered as outlined below:

Requests for Funding – Events Budget

In line with the City's Events Policy, the City's events team evaluated applications applying the strategic funding guidelines of economic impact, strategic alliance to off-peak and cultural events, destination tourism, social benefits and environmental impact. Funding recommendations were made based on this.

MERG members discussed each application and recommend a total of \$80,500 be allocated from the draft 2019/20 events budget for single year events:

Event	Event Dates	Proposed Use of	Requested	MERG
		Funding		Recommendation
Tour of Margaret River 'Gran Fondo'	7 Nov 2019	Secure pro riders, promotion, accommodation, photographer, videographer, printing, course signage, support crew costs	\$10,000	\$2,500
Geographe Bay Race Week	15-21 Feb 2020	Event marketing and promotion	\$15,000	\$10,000
Busselton Fringe Festival	15-23 Feb 2020	Venue hire, marketing, promotion, provision of audio visual infrastructure, free family activities	\$20,000	*\$20,000

Applications for funding through 2019/20 Events Budget

South West Yoga Fest	20-22 Mar 2020	Hire/purchase event infrastructure (shade, lighting etc)	\$5,000	\$2,000
Aerofest 2020	1 Mar 2020	Advertising, sponsorship special interest air show participants, mobilization aircraft, infrastructure (barriers, signage, ablution, waste control), event coordination	\$20,000	**\$16,000
WSL Cape Naturaliste Pro	24-27 Oct 2020	Event marketing, advertising, promotion and event infrastructure	\$25,000	\$15,000
BCCI Business Excellence Awards	26 Oct 2019	Marketing, media and sound	\$8,000	\$5,000
BCCI CBD Activation – Calendar of Events	Jul 2019 – Jun 2020	Ongoing marketing, street closures, materials	\$12,000	\$10,000
TOTALS				\$80,500

*Includes in-kind support through waiver of ground hire/event application fees and traffic management up to the value of \$500.

**Includes in-kind support through ground preparation, use of City equipment, staff hours up to the value of \$6k.

MERG recommend a total of \$37,500 be allocated from the draft events budget for multi-year funding agreements commencing 2019/20:

Event	Event Dates	Proposed Use of	Requested	Officer
		Funding		Recommendation
King of	13-15 Mar	Graphic design,	\$16,500 2019/20	\$10,000 2019/20
Concrete	2020	printing, insurance,	\$16,500 2020/21	\$9,500 2020/21
		travel costs, event staff,	\$16,500 2021/22	\$9,000 2021/22
		trophies,		
		accommodation, PR,		
		advertising		
South West	29 Sept	Event marketing and	\$15,000 2019/20	\$5,000 2019/20
Mud Fest	2019	media	\$15,000 2020/21	\$4,500 2020/21
			\$15,000 2021/22	\$4,000 2021/22
South West	15 Feb	Destination promotion,	\$15,000 2019/20	**\$5,000 2019/20
Craft Beer	2020	brewers rebate	\$15,000 2020/21	**\$4,500 2020/21
Festival			\$15,000 2021/22	**\$4,000 2021/22

Applications for funding for multi-year events commencing in 2019/20 Events Budget

Dunsborough	27 Feb – 2	Infrastructure incl.	\$21,000 2019/20	\$15,000 2019/20
Arts Festival	Mar 2020	sound, light, stage,	\$21,000 2020/21	\$14,500 2020/21
		security, ablutions;	\$21,000 2021/22	\$14,000 2021/22
		entertainment and		
		fireworks (Sun night)		
Hannay Lane	1 Nov 2019	Lighting, security,	\$3,100 2019/20	\$2,500 2019/20
Street Party	Street Party		\$3,250 2020/21	\$2,250 2020/21
			\$3,400 2021/22	\$2,000 2021/22
TOTAL			\$70,600 2019/20	\$37,500 2019/20
(2019/20)			·	· · · ·

**Includes in-kind support through waiver of ground hire/event application fees up to the value of \$500.

Proposals for the 2018/19 Marketing Budget

There was one (1) marketing proposal received for funding from the 2018/19 marketing budget: update of Busselton entry billboard backing.

Update of Busselton entry billboard backing

The backing board of the large billboard situated on Bussell Highway adjacent to the Bovell Sporting Complex is visible between event billboard bookings and has not been updated since it was first erected in 2013. A new backing board provides an opportunity to promote the City to passing motorists, using updated and inviting images of the district. Quotations have been received for the replacement of the backing panels totalling \$6,170. Artwork is an additional cost of \$1,500 which MRBTA will fund.

MERG recommends the allocation of \$6,170 towards the update of the events billboard, to be funded from the 2018/19 marketing budget. If approved, a balance of \$138,585 will remain in the budget.

Airport Marketing

Following the consideration of proposals for the marketing budget, it is recommended that the balance of funds be transferred to the City's Airport Marketing Reserve as part of the City's allocation towards the airline incentive program as part of the Busselton Margaret River Airport Development Project. It is also recommended that \$180,000 be allocated from the draft 2019/20 marketing budget.

CONCLUSION

MERG has been assigned by Council to make recommendations on the way in which funds raised through the industrial and commercial differential rate for the purposes of events and marketing are allocated. This report contains the recommendations made at the 20 May 2019 MERG meeting, which if endorsed by Council, will result in the continuation of high quality events being held within the region, supported by successful marketing promotions. All recommendations support Council's vision of being recognised as the 'Events Capital WA.'

OPTIONS

Council may choose not to support the recommendations and resolve not to endorse part or all of the recommendations.

TIMELINE FOR IMPLEMENTATION OF OFFICER RECOMMENDATION

Following Council's decision, the outcomes will be communicated to MERG members and relevant event/marketing bodies for their information and implemented where required.

OFFICER RECOMMENDATION

That Council;

1. As part of the 2019/20 events sponsorship program endorses the funding allocation towards the following events, to be funded from the draft 2019/20 events budget:

Event	Funding
Tour of Margaret River 'Gran Fondo'	\$2,500
Geographe Bay Race Week	\$10,000
Busselton Fringe Festival	\$20,000
South West Yoga Fest	\$2,000
Aerofest 2020	\$16,000
WSL Cape Naturaliste Pro	\$15,000
BCCI Business Excellence Awards	\$5,000
BCCI CBD Activation – Calendar of events	\$10,000
TOTALS	\$80,500

2. As part of the City of Busselton's Events Sponsorship Program, endorses multi-year funding allocations towards the following events, to be funded from the events budget commencing 2019/20:

Event	Funding
King of Concrete	\$10,000 2019/20
	\$9,500 2020/21
	\$9,000 2021/22
South West Mud Fest	\$5,000 2019/20
	\$4,500 2020/21
	\$4,000 2021/22
South West Craft Beer	\$5,000 2019/20
Festival	\$4,500 2020/21
	\$4,000 2021/22
Dunsborough Arts Festival	\$15,000 2019/20
	\$14,500 2020/21
	\$14,000 2021/22
Hannay Lane Street Party	\$2,500 2019/20
	\$2,250 2020/21
	\$2,000 2021/22
TOTAL (2019/20)	\$37,500 2019/20

- 3. Endorses the allocation of \$6,170 towards the update of the events billboard backing to be funded from the 2018/19 marketing budget.
- 4. Endorses that the balance of the 2018/19 marketing budget be transferred to the Airport Marketing Reserve and \$180,000 be allocated from the draft 2019/20 marketing budget.

71

16. FINANCE AND CORPORATE SERVICES REPORT

Nil

17. CHIEF EXECUTIVE OFFICERS REPORT

17.1 COUNCILLORS' INFORMATION BULLETIN

SUBJECT INDEX:	Councillors' Information Bulletin
STRATEGIC OBJECTIVE:	Governance systems, process and practices are responsible, ethical
	and transparent.
BUSINESS UNIT:	Governance Services
ACTIVITY UNIT:	Governance Services
REPORTING OFFICER:	Executive Assistant to Council - Katie Banks
AUTHORISING OFFICER:	Chief Executive Officer - Mike Archer
VOTING REQUIREMENT:	Simple Majority
ATTACHMENTS:	Attachment A 🛛 State Administrative Tribunal Reviews 🕂

PRÉCIS

This report provides an overview of a range of information that is considered appropriate to be formally presented to the Council for its receipt and noting. The information is provided in order to ensure that each Councillor, and the Council, is being kept fully informed, while also acknowledging that these are matters that will also be of interest to the community.

Any matter that is raised in this report as a result of incoming correspondence is to be dealt with as normal business correspondence, but is presented in this bulletin for the information of the Council and the community.

INFORMATION BULLETIN

17.1.1 State Administrative Tribunal Reviews

Attachment A is a list showing the current status of State Administrative Tribunal Reviews involving the City of Busselton.

17.1.2 Recent Correspondence

16 April 2019 – Public Sector Commission

The Public Sector Commissioner is keen to build and consolidate the Commission's relationship and engagement with the local government sector. A range of online resources are available from the Commission in relation to meeting requirements of the *Corruption, Crime and Misconduct Act 2003, Part IX of the Equal Opportunity Act 1984 and the Public Interest Disclosure Act 2003.*

16 April 2019 – WALGA Employee Relations Alert: State Industrial Relations System

The final report of the Ministerial Review of the State Industrial Relations System has been released. The State Government's view is that Local Government should be regulated by the State industrial relations system and not the industrial relations system. The WALGA Employee Relations alert details the proposed reforms.

26 April 2019 – Local Government Professionals Australia

In the lead up to the Federal election, LG Professionals Australia were advocating for an increase in funding for the local government sector with a focus on disappointment in the allocation of Financial Assistance Grants.

06 May 2019 - Department of Communities

Has provided confirmation that the City's Disability Access and Inclusion Plan for 2018-2022 meets the requirements of the Disability Services Act 1993.

<u>07 May 2019 – Department of the Premier and Cabinet - South West Native Title Settlement: Creation</u> of the Noongar Land Estate

The Western Australian Government has reached an agreement with the Noongar People to settle native claims across the South West of the State.

<u>13 May 2019 – Capecare Dunsborough Aged Care Project</u>

Capecare has been successful in securing \$9.6m of State and Federal grant funding to support the development of the Dunsborough Capecare Project.

22 May 2019 – Approval of Leave of Absence

Hon David Templeman MLA Minister for Local Government; Heritage; Culture & the Arts has approved the leave of absence request for Cr Rob Bennett from 22 May 2019 until 26 June 2019 inclusive.

Hard copies of the abovementioned correspondence are available to view upon request.

OFFICER RECOMMENDATION

That the items from the Councillors' Information Bulletin be noted:

- 17.1.1 State Administrative Tribunal Reviews
- 17.1.2 Recent Correspondence

As at 24 May 2019

APPLICATION (Name, No. and City File Reference)	PROPERTY	DATE COMMENCED	DECISION BEING REVIEWED	RESPONSIBLE OFFICER	STAGE COMPLETED	NEXT ACTION AND DATE OF ACTION AS PER SAT ORDERS	DATE COMPLETED / CLOSED
CITY OF BUSSELTON							
Busselton Clay Target Club and Bunbury Clay Target Club Inc v City of Busselton	Lots 500 and 501 Plantation Road	April 2019	Appeal against refusal of Development Application for Club Premises (Clay Target Shooting)	Paul Needham	 Directions hearing on 26 April 2019 against the decision of Council to refuse the application; Relevant officers of the Department of Water, Environmental Regulation have been invited to attend and the City is to convey the invitation by 3 May 2019; Mediation scheduled for 28 May 2019. 	Mediation on 28 May 2019	
Westcrest Pty Ltd v City of Busselton	50 Treemartin Road	April 2019	Appeal against a 5.214 Notice to stop using the site for a Reception Centre	Lee Reddell	 Directions hearing on 5 April 2019 against the decision of the City to issue a S.214 Notice to stop the using the property for a Reception Centre without development approval; A stay was issued until the 28 April 2019 and the matter adjourned to a further directions hearing on 3 May 2019. Directions hearing listed for 3 May 2019 was vacated and the applicant has withdrawn the proceeding. 	Withdrawn 1 May 2019	
JOINT DEVELOPMEN Realview Holdings v Presiding Member of the SJDAP	ASSESSMENT 86 West Street, Busselton	February 2019	Appeal against refusal of Development application for Markets	State Solicitors Office / Lee Reddell	 Directions hearing on the 8 March 2019 against the decision of the Southern Joint Development Assessment Panel to refuse the application. Mediation scheduled for 3 April 2019. Further mediation listed for 28 May 2019. 	Mediation on 28 May 2019	
WESTERN AUSTRALI	AN PLANNING	COMMISSION					
Harmanis v Western Australian Planning Commission	Lot 2 Woodlands Road		Appeal against refusal of subdivision application for 3 lots.	State Solicitors Office / Joanna Wilson	 Hearings scheduled on 22 – 27 March 2019 against the decision of the WAPC to refuse the application – awaiting outcome 	Hearings on 22-27 March 2019 – Awaiting Outcome	

18. MOTIONS OF WHICH PREVIOUS NOTICE HAS BEEN GIVEN

- 19. URGENT BUSINESS
- 20. <u>CONFIDENTIAL MATTERS</u>
- 21. <u>CLOSURE</u>