Please note: These minutes are yet to be confirmed as a true record of proceedings

CITY OF BUSSELTON

MINUTES OF THE FINANCE COMMITTEE MEETING HELD ON 3 AUGUST 2022

TABLE OF CONTENTS

ITEM N	NO.	SUBJECT	PAGE NO.			
1.		ATION OF OPENING, ACKNOWLEDGEMENT OF COUNTRY AND ANNOUNCEMENTORS				
2.	ATTEND	ANCE	2			
3.	PUBLIC (QUESTION TIME	2			
4.	DISCLOS	SURE OF INTERESTS	2			
5.	CONFIRMATION OF MINUTES					
	5.1	Minutes of the Finance Committee Meeting held 20 July 2022	3			
6.	REPORT	s	4			
	6.1	FINANCIAL ACTIVITY STATEMENTS – YEAR TO DATE AS AT 30 JUNE 2022	4			
	6.2	LIST OF PAYMENTS MADE – JUNE 2022	45			
7.	GENERA	L DISCUSSION ITEMS	59			
8.	NEXT M	EETING DATE	59			
9.	CLOSUR	E	59			

MINUTES

MINUTES OF THE FINANCE COMMITTEE HELD IN THE COMMITTEE ROOM, ADMINISTRATION BUILDING, SOUTHERN DRIVE, BUSSELTON, ON 3 AUGUST 2022 AT 3.30PM.

1. <u>DECLARATION OF OPENING, ACKNOWLEDGEMENT OF COUNTRY AND ANNOUNCEMENT</u> OF VISITORS

The Presiding Member opened the meeting at 3:30pm.

The Presiding Member noted this meeting is held on the lands of the Wadandi people and acknowledged them as Traditional Owners, paying respect to their Elders, past and present, and Aboriginal Elders of other communities who may be present.

2. ATTENDANCE

<u>Presiding Member:</u> <u>Members:</u>

Cr Anne Ryan Cr Paul Carter

Cr Sue Riccelli Cr Mikayla Love

Cr Ross Paine (Deputy)

Officers:

Mr Tony Nottle, Director, Finance and Corporate Services Mr Paul Sheridan, Manager, Financial Services Ms Jo Barrett-Lennard, Governance Officer

Apologies:

Cr Grant Henley

Public:

Cr Jodie Richards (Observer only)

3. PUBLIC QUESTION TIME

Nil

4. <u>DISCLOSURE OF INTERESTS</u>

Nil

5. <u>CONFIRMATION OF MINUTES</u>

5.1 <u>Minutes of the Finance Committee Meeting held 20 July 2022</u>

COMMITTEE DECISION

F2208/035 Moved Councillor P Carter, seconded Councillor S Riccelli

That the Minutes of the Finance Committee Meeting held 20 July 2022 be confirmed as a true and correct record.

CARRIED 5/0

6. REPORTS

6.1 FINANCIAL ACTIVITY STATEMENTS – YEAR TO DATE AS AT 30 JUNE 2022

STRATEGIC THEME LEADERSHIP - A Council that connects with the community and is

accountable in its decision making.

STRATEGIC PRIORITY 4.2 Deliver governance systems that facilitate open, ethical and

transparent decision making.

SUBJECT INDEX Financial Services **BUSINESS UNIT** Financial Services

REPORTING OFFICER Manager Financial Services - Paul Sheridan

AUTHORISING OFFICER Director Finance and Corporate Services - Tony Nottle

strategies, plans and policies (excluding local planning policies); funding, donations and sponsorships; reviewing committee

recommendations

VOTING REQUIREMENT Simple Majority

ATTACHMENTS Attachment A Loan Schedule - June 2022, L

Attachment B Financial Activity Statements - June 2022

Attachment C Investment Report - June 2022 U

COMMITTEE RECOMMENDATION

F2208/036 Moved Councillor P Carter, seconded Councillor R Paine

That the Council receives the statutory financial activity statement reports for the period ending 30 June 2022, pursuant to Regulation 34(4) of the *Local Government (Financial Management)* Regulations 1996.

CARRIED 5/0

OFFICER RECOMMENDATION

That the Council receives the statutory financial activity statement reports for the period ending 30 June 2022, pursuant to Regulation 34(4) of the *Local Government (Financial Management)* Regulations 1996.

EXECUTIVE SUMMARY

Pursuant to Section 6.4 of the Local Government Act 1995 (the Act) and Regulation 34(4) of the Local Government (Financial Management) Regulations 1996 (the Regulations), a local government is to prepare, on a monthly basis, a statement of financial activity that reports on the City's financial performance in relation to its adopted / amended budget.

This report has been compiled to fulfil the statutory reporting requirements of the Act and associated Regulations, whilst also providing the Council with an overview of the City's financial performance on a year to date basis, for the period ending 30 June 2022.

BACKGROUND

The Regulations detail the form and manner in which financial activity statements are to be presented to the Council on a monthly basis, and are to include the following:

- Annual budget estimates
- Budget estimates to the end of the month in which the statement relates
- Actual amounts of revenue and expenditure to the end of the month in which the statement relates

- Material variances between budget estimates and actual revenue/expenditure (including an explanation of any material variances)
- The net current assets at the end of the month to which the statement relates (including an explanation of the composition of the net current position)

Additionally, and pursuant to Regulation 34(5) of the Regulations, a local government is required to adopt a material variance reporting threshold in each financial year. At its meeting on 26 July 2021, the Council adopted (C2107/140) the following material variance reporting threshold for the 2021/22 financial year:

That pursuant to Regulation 34(5) of the Local Government (Financial Management) Regulations, the Council adopts a material variance reporting threshold with respect to financial activity statement reporting for the 2020/21 financial year as follows:

- Variances equal to or greater than 10% of the year to date budget amount as
 detailed in the Income Statement by Nature and Type/Statement of Financial
 Activity report, however variances due to timing differences and/or seasonal
 adjustments are to be reported only if not to do so would present an incomplete
 picture of the financial performance for a particular period; and
- Reporting of variances only applies for amounts greater than \$25,000.

OFFICER COMMENT

In order to fulfil statutory reporting requirements and to provide the Council with a synopsis of the City's overall financial performance on a year to date basis, the following financial reports are attached hereto:

Statement of Financial Activity

This report provides details of the City's operating revenues and expenditures on a year to date basis, by nature and type (i.e. description). The report has been further extrapolated to include details of non-cash adjustments and capital revenues and expenditures, to identify the City's net current position; which reconciles with that reflected in the associated Net Current Position report.

Net Current Position

This report provides details of the composition of the net current asset position on a full year basis, and reconciles with the net current position as per the Statement of Financial Activity.

Capital Acquisition Report

This report provides full year budget performance (by line item) in respect of the following capital expenditure activities:

- Land and Buildings
- Plant and Equipment
- Furniture and Equipment
- Infrastructure

Reserve Movements Report

This report provides summary details of transfers to and from reserve funds, and associated interest earnings on reserve funds, on a full year basis.

Additional reports and/or charts can be provided as required to further supplement the information comprised within the statutory financial reports.

Comments on Financial Activity to 30 June 2022

The Statement of Financial Activity (FAS) for the year to date (YTD) shows an overall Net Current Position of \$507K as opposed to the budget of \$98K. This represents a positive variance of \$409K YTD.

The following table summarises the major YTD variances that appear on the face of the FAS, which, in accordance with Council's adopted material variance reporting threshold, collectively make up the above difference. Each numbered item in this lead table is explained further in the report.

	Description	2021/22 Actual YTD \$	2021/22 Amended Budget YTD \$	2021/22 Amended Budget \$	2021/22 YTD Bud Variance %	2021/22 YTD Bud Variance \$	Change in Variance Current Month \$
_	venue from Ordinar	y Activities	1		5.04%	3,979,582	(704,339)
1.	Operating Grants, Subsidies and Contributions	6,166,651	4,891,906	4,891,906	26.06%	1,274,745	(867,097)
2.	Other Revenue	771,797	414,950	414,950	86.00%	356,847	(33,065)
3.	Interest Earnings	754,276	609,250	609,250	23.80%	145,026	56,780
4.	Gain on Sale of Non Current Assets Held for Resale	462,502	0	0	100.00%	462,502	(1,990)
5.	Fair Value Adjustment to Assets	461,893	0	0	100.00%	461,893	(609)
Exp	enses from Ordina	ry Activities			8.25%	7,578,731	146,675
6.	Other Expenditure	(4,335,025)	(9,685,100)	(9,685,100)	55.24%	5,350,075	(403,440)
7.	Non-Operating Grants, Subsidies and Contributions	24,387,664	34,959,346	34,959,346	(30.24%)	(10,571,682)	(12,811,397)
Cap	oital Revenue & (Ex	penditure)	1		7.20%	2,835,890	(20,911,882)
8.	Land & Buildings	(7,078,870)	(22,922,632)	(22,922,632)	69.12%	15,843,762	133,463
	Plant & Equipment	(1,126,898)	(2,890,000)	(2,890,000)	61.01%	1,763,102	(118,365)
	Furniture & Equipment	(405,559)	(854,368)	(854,368)	52.53%	448,809	216,911
	Infrastructure	(22,623,149)	(38,449,114)	(38,449,114)	41.16%	15,825,965	2,269,044
9.	Proceeds from Sale of Assets	257,564	776,071	776,071	(66.81%)	(518,507)	178,337
10.	Proceeds from Sale of Assets Held for Resale	2,500,000	0	0	100.00%	2,500,000	0
11.	Proceeds from New Loans	21,325,000	25,450,000	25,450,000	(16.21%)	(4,125,000)	0
12.	Self Supporting Loans - Repayment of Principal	91,238	267,033	267,033	(65.83%)	(175,795)	(74,663)

13. Total Loan Repayments – Principal	(3,417,758)	(3,839,418)	(3,839,418)	10.98%	421,660	80,917
14. Advances to Community Groups	(1,325,000)	(5,450,000)	(5,450,000)	75.69%	4,125,000	0
15. Transfer to Restricted Assets	(38,082,534)	(10,021,740)	(10,021,740)	(280.00%)	(28,060,794)	(4,694,891)
16. Transfer from Restricted Assets	21,914,275	1,735,682	1,735,682	1162.57%	20,178,593	6,423,534
17. Transfer to Reserves	(30,016,913)	(23,109,232)	(23,109,232)	(29.89%)	(6,907,681)	(2,562,887)
18. Transfer from Reserves	21,918,677	40,401,901	40,401,901	(45.75%)	(18,483,224)	(22,739,767)

Revenue from Ordinary Activities

In total, revenue from Ordinary Activities is close to budget, being 6.1% ahead YTD. There are however material variance items contained within this category, on the face of the Financial Activity Statement, that require comment.

1. Operating Grants, Subsidies & Contributions

Ahe	Ahead of YTD budget by \$1.3M, or 26%, mainly due to the items listed in the table below:						
Revenue Code	Revenue Code Description	Actual YTD \$	Amended Budget YTD \$	Variance YTD \$	Variance YTD %	Change in Variance Current Month \$	
Finance and	d Corporate Services	3,460,952	1,917,067	1,543,885	80.53%	(442,819)	
10250	Information & Communication Technology Services – Other Grants & Subsidies	20,363	-	20,363	(100.00%)	-	
YTD amoun	t recognised represents the subs	idies receive	d for the trai	nee being ut	ilised in the I	nformation	
Services bu	siness unit. This was not include	ed in budget	at the time of	of developme	ent as it was	not known	
whether a t	rainee would be placed in this fin	ancial year.					
10152	Other General Purpose Funding - Grants Commission	3,139,482	1,544,696	1,594,786	103.24%	(408,500)	
transferred	e is due to a prepayment of the 2 into the Prepaid Grants Reserve, restricted and transferred back o	so will have	a nil impact o	on the net cu			
10151	Rates Administration – Legal Fees Reimbursement	63,865	31,450	32,415	103.07%	12,996	
The higher	than expected legal fees reimb	ursement is	due to the l	higher than o	expected del	ot recovery	
proceeding	s. All legal costs are recoverable f	from the pro	perties involv	ved.			
10200	Financial Services – Insurance Recoveries	36,679	104,950	(68,271)	(65.05%)	(9,890)	
	how much insurance claims will ver the year based on the monthly	•	•		ll year budge	et has been	
10227	Finance & Borrowing – Repayment of Interest on Self Supporting Loans	23,741	85,788	(62,048)	(72.33%)	(27,398)	
This is lowe expenses.	er than expected due to the SSL	not proceed	ling for the	AUDC. It is	offset by low	ver interest	

B1517	Goose Café – Utilities	_	10,000	(10,000)	(100.00%)	_
	Reimbursements		•		Ť	
café burnin	ceived, as there were no costs inc ng down. The budget was set pri ling offset in utility costs.					
Community	y and Commercial Services	216,756	543,039	(326,283)	(60.08%)	(157,710)
10542	Club Development – State Government Grants	(402)	30,000	(30,402)	(101.34%)	(7,902)
	elated to this grant (which has be				_	
grant rever	nue will be carried over and re-list	ed in the 22/	23 budget, a	long with the	e associated e	expenditure
TOT LITOSE at	Community Development –					
10543	State Government Grants	6,397	120,000	(113,603)	(94.67%)	-
gradually b	y West grant of \$53K for the Streening expended. Following the yestet as the work is not yet complete	ar end recor	ciliation this	income will		-
10630	Economic and Business Development Administration – State Government Grants	2,000	100,000	(98,000)	(98.00%)	(98,000)
The project their own r	T .	ertaken by S\	WDC themse	lves, so they	applied for t	the grant in
B1361	YCAB (Youth Precinct Foreshore) – State Government Grants	30,839	17,500	13,339	76.22%	-
The \$30k is	made up of the following donation	ns and grant	:s:			
•	Eagle Bay hall association \$3,750					
•	Crime prevention grant from WA				4	
•	Multiply grants from department plan, \$2,475- South West Youth		ities: \$4,510-	Leadership (camp, \$11k –	Youth
	Cultural Planning –	restivai.				
10900	Contributions	-	11,818	(11,818)	(100.00%)	-
_	ted item, which as to be funded sign and delivery is now happenin		_		as not exper	nded as the
11151	Airport Operations – Contributions	-	100,000	(100,000)	(100.00%)	(50,000)
The \$50K R	ADS grant has been delayed by D	ent of Transi	nort As such	so has the S	550K contribu	itions to he
	om surrounding participating LG's					
B1361	YCAB (Youth Precinct Foreshore) – Contributions	50,287	40,000	10,287	25.72%	(936)
\$40K of the	e actuals relate to the sponsorsh	ip cash from	Rio Tinto fo	r the continu	uation of you	ıth services
	n Busselton and Dunsborough.				-	-
•	activities, such as Crime Prevent			eadership Ca	imp, that we	re not fully
catered for	at the time of creating the budge Busselton Library – Parenting	t in early 202	<u>'1.</u>			
10380	Payment Reimbursements	14,827	1,400	13,427	959.10%	(117)
It was not k	known at time of setting the budge	et that these	payments w	ould be forth	coming.	
Planning a	nd Development Services	1,054,495	1,236,850	(182,355)	(14.74%)	(231,832)
10801	Sustainability – State Government Grants	20,000	-	20,000	(100.00%)	20,000
This is reco	gnition of part of the Living Strear	ns funding, v	vhich was bu	dgeted incor	rectly as a ca	pital grant.

	·					
10820	Strategic Planning – State Government Grants	-	37,500	(37,500)	(100.00%)	(18,750)
This grant	funding, provided by DPLH, rel	ates to the	CHRMAP pr	oject which	was anticip	ated to be
· -	earlier in the financial year but ha				-	
	and Marybrook. The CHRMAP w	ill be taken t	to Council in	July and, if a	ipproved, the	e final grant
payment w	ill be actioned.					
40000	Environmental Management	425.000		425.000	(400,000()	425.000
10830	Administration – State	125,000	-	125,000	(100.00%)	125,000
This is rose	Government Grants	ding which v	uas budgatas	l incorroctly	as a sanital s	rant Alca
	gnition of the Living Streams fun- have appeared under the new Su	_	_	-	-	
	was established.	Staillability S	ection that w	as set up pa	it tillough th	e year arter
the badget	Preventative Services – CLAG –					
10925	Health Dept Grant	45,916	33,250	12,666	38.09%	-
The CLAG	funding received from Dept of	Health is m	ore than bu	dgeted due	to an antici	pated long
	preeding season in 2021-22 and v			-		
	juiring an increase in the larvicide	•	•			
	Protective Burning &					
10931	Firebreaks-Reserves – State	209,409	500,000	(290,591)	(58.12%)	(290,591)
	Government Grants					
The City ap	proved mitigation activity fundin	g grant was	for \$500,000	, however th	nere was an u	underspend
of \$291K di	ue to contractor availability, staff	resourcing, a	nd extended	fire season.		
10940	Fire Prevention DFES –	349,566	370,900	(21,334)	(5.75%)	(30,871)
10310	Reimbursements	313,300	370,300	(21,551)	(3.7370)	(30,071)
The budget	for 21/22 was set well before it	was known v	what the DFE	S operationa	al grant was g	going to be,
and before the reconciliation of 20/21 was completed.						
and before	the reconciliation of 20/21 was to	ompietea.				
	g and Works Services	1,434,448	1,194,950	239,498	20.04%	65,264
	•	· I	1,194,950	239,498	20.04%	65,264
	g and Works Services	· I	1,194,950 11,100	239,498 (11,100)	20.04% (100.00%)	65,264
Engineerin	g and Works Services Environmental Management	· I				65,264
10830 This money	Environmental Management Administration – State Government Grants vis the Western Ringtail Possum F	1,434,448	11,100 getation Proje	(11,100) ect. This proj	(100.00%) ect has been	running for
10830 This money four years	Environmental Management Administration – State Government Grants	1,434,448	11,100 getation Proje	(11,100) ect. This proj	(100.00%) ect has been	running for
10830 This money four years 2022.	Environmental Management Administration – State Government Grants is the Western Ringtail Possum Fand we are now into the final sea	1,434,448 Habitat Revegason. The Gra	11,100 getation Proje ant has to be	(11,100) ect. This proje acquitted b	(100.00%) ect has been y the end of	running for September
10830 This money four years 2022. The money	Environmental Management Administration – State Government Grants is the Western Ringtail Possum Fand we are now into the final sea	1,434,448 Habitat Revegason. The Gra	11,100 getation Proje ant has to be	(11,100) ect. This proje acquitted b	(100.00%) ect has been y the end of	running for September
10830 This money four years 2022. The money undertake	Environmental Management Administration – State Government Grants is the Western Ringtail Possum F and we are now into the final sea	1,434,448 Habitat Revegason. The Grane Program b	11,100 getation Proje ant has to be ut South We	(11,100) ect. This project acquitted because the control of the co	(100.00%) ect has been y the end of ts Council co	running for September ntract us to
This money four years 2022. The money undertake The City sp	Environmental Management Administration – State Government Grants Is the Western Ringtail Possum Fand we are now into the final seateness from the national Landcasthe works. We invoice SWCC.	1,434,448 Habitat Revegason. The Grane Program b	11,100 getation Proje ant has to be ut South We	(11,100) ect. This project acquitted because the control of the co	(100.00%) ect has been y the end of ts Council co	running for September ntract us to
This money four years 2022. The money undertake The City sp	Environmental Management Administration – State Government Grants r is the Western Ringtail Possum F and we are now into the final sea to comes from the national Landcat the works. We invoice SWCC. ends the money first to implement to recoup the costs.	1,434,448 Habitat Revegason. The Grane Program b	11,100 getation Proje ant has to be ut South We	(11,100) ect. This project acquitted because the control of the co	(100.00%) ect has been y the end of ts Council co	running for September ntract us to
This money four years 2022. The money undertake The City sp an invoice to	Environmental Management Administration – State Government Grants r is the Western Ringtail Possum F and we are now into the final sea comes from the national Landcar the works. We invoice SWCC. ends the money first to implement to recoup the costs. Engineering Services	1,434,448 Habitat Revegason. The Grare Program boot the project	11,100 getation Proje ant has to be ut South We	(11,100) ect. This project acquitted be st Catchmen	(100.00%) ect has been y the end of ts Council co	running for September ntract us to stem sends
This money four years 2022. The money undertake The City sp	Environmental Management Administration – State Government Grants Is the Western Ringtail Possum Frand we are now into the final seatthe works. We invoice SWCC. ends the money first to implement to recoup the costs. Engineering Services Administration – State	1,434,448 Habitat Revegason. The Grane Program b	11,100 getation Proje ant has to be ut South We	(11,100) ect. This project acquitted because the control of the co	(100.00%) ect has been y the end of ts Council co	running for September ntract us to
This money four years 2022. The money undertake The City sp an invoice to 11101	Environmental Management Administration – State Government Grants is the Western Ringtail Possum Fand we are now into the final seateness from the national Landcasthe works. We invoice SWCC. ends the money first to implement or recoup the costs. Engineering Services Administration – State Government Grants	1,434,448 Habitat Revegason. The Grame Program but the project	11,100 getation Project ant has to be ut South We then throug	(11,100) ect. This project acquitted be st Catchmen the annual 28,230	(100.00%) ect has been y the end of ts Council co reporting sy	running for September ntract us to stem sends 28,230
Ingineering 10830 This money four years 2022. The money undertake The City sp an invoice to 11101 This is part	Environmental Management Administration – State Government Grants r is the Western Ringtail Possum Frand we are now into the final searche works. We invoice SWCC. ends the money first to implement to recoup the costs. Engineering Services Administration – State Government Grants t of the Coastal Monitoring grant	1,434,448 Habitat Revegasion. The Grame Program but the project	11,100 getation Project ant has to be ut South We then throug	(11,100) ect. This project acquitted be st Catchmen the annual 28,230	(100.00%) ect has been y the end of ts Council co reporting sy	running for September ntract us to stem sends 28,230
This money four years 2022. The money undertake The City sp an invoice to 11101	Environmental Management Administration – State Government Grants Is the Western Ringtail Possum Frand we are now into the final seatthe works. We invoice SWCC. The works we invoice SWCC. The money first to implement to recoup the costs. Engineering Services Administration – State Government Grants To the Coastal Monitoring grandor.	1,434,448 Habitat Revegasion. The Grame Program but the project	11,100 getation Project ant has to be ut South We then throug	(11,100) ect. This project acquitted be st Catchmen the annual 28,230	(100.00%) ect has been y the end of ts Council co reporting sy	running for September ntract us to stem sends 28,230
Ingineering 10830 This money four years 2022. The money undertake The City sp an invoice to 11101 This is part	Environmental Management Administration – State Government Grants is the Western Ringtail Possum Fand we are now into the final seateness. comes from the national Landcasthe works. We invoice SWCC. ends the money first to implement to recoup the costs. Engineering Services Administration – State Government Grants t of the Coastal Monitoring grantor. Coastal Adaptation: Mitigation	1,434,448 Habitat Revegasion. The Grame Program but the project 28,230 at received f	11,100 getation Project ant has to be ut South We then throug	(11,100) ect. This project acquitted be st Catchmen the annual 28,230 partment of	(100.00%) ect has been y the end of ts Council co reporting sy (100.00%)	running for September ntract us to stem sends 28,230 at was not
Engineering 10830 This money four years 2022. The money undertake 17 The City span invoice 19 11101 This is part budgeted for	Environmental Management Administration – State Government Grants Is the Western Ringtail Possum Frand we are now into the final seatthe works. We invoice SWCC. The works we invoice SWCC. The money first to implement to recoup the costs. Engineering Services Administration – State Government Grants To the Coastal Monitoring grandor.	1,434,448 Habitat Revegasion. The Grame Program but the project	11,100 getation Project ant has to be ut South We then throug	(11,100) ect. This project acquitted be st Catchmen the annual 28,230	(100.00%) ect has been y the end of ts Council co reporting sy	running for September ntract us to stem sends 28,230
Engineering 10830 This money four years 2022. The money undertake 11101 This is part budgeted for C2532	Environmental Management Administration – State Government Grants ris the Western Ringtail Possum Frand we are now into the final searche works. We invoice SWCC. ends the money first to implement or recoup the costs. Engineering Services Administration – State Government Grants t of the Coastal Monitoring grandor. Coastal Adaptation: Mitigation of Coastal Flooding (Drain M)	1,434,448 Habitat Revegasion. The Grant Program but the project 28,230 at received for 22,300	11,100 getation Projection has to be ut South We then through room the Dep	(11,100) ect. This project acquitted be st Catchment the annual partment of	(100.00%) ect has been y the end of ts Council co reporting sy (100.00%) Transport th	running for September ntract us to stem sends 28,230 at was not 22,300
Engineering 10830 This money four years 2022. The money undertake 11101 This is part budgeted for C2532	Environmental Management Administration – State Government Grants Is the Western Ringtail Possum Frand we are now into the final search works. We invoice SWCC. In the works. We invoice SWCC. In the money first to implement to recoup the costs. Engineering Services Administration – State Government Grants It of the Coastal Monitoring grandor. Coastal Adaptation: Mitigation of Coastal Flooding (Drain M) – State Government Grants of the Coastal Flooding Mitigation	1,434,448 Habitat Revegasion. The Grant Program but the project 28,230 at received for 22,300	11,100 getation Projection has to be ut South We then through room the Dep	(11,100) ect. This project acquitted be st Catchment the annual partment of	(100.00%) ect has been y the end of ts Council co reporting sy (100.00%) Transport th	running for September ntract us to stem sends 28,230 at was not 22,300
Engineering 10830 This money four years 2022. The money undertake 17 The City span invoice 17 11101 This is part budgeted for C2532 This is part not budget	Environmental Management Administration – State Government Grants Is the Western Ringtail Possum Frand we are now into the final search works. We invoice SWCC. In the works. We invoice SWCC. In the money first to implement to recoup the costs. Engineering Services Administration – State Government Grants It of the Coastal Monitoring grandor. Coastal Adaptation: Mitigation of Coastal Flooding (Drain M) – State Government Grants of the Coastal Flooding Mitigation	1,434,448 Habitat Revegason. The Grant Program but the project 28,230 at received for 22,300 and grant received for 22,300	11,100 getation Project ant has to be ut South We then through the Department of the	(11,100) ect. This project acquitted be acquitted be st Catchmen the annual 28,230 partment of 22,300 e Department	(100.00%) ect has been y the end of ts Council co reporting sy (100.00%) Transport th (100.00%)	running for September ntract us to stem sends 28,230 at was not 22,300
Engineering 10830 This money four years 2022. The money undertake 17 The City span invoice 17 11101 This is part budgeted for C2532 This is part not budget 11160	Environmental Management Administration – State Government Grants Is the Western Ringtail Possum Fand we are now into the final seate the works. We invoice SWCC. In the money first to implement to recoup the costs. Engineering Services Administration – State Government Grants To the Coastal Monitoring grantor. Coastal Adaptation: Mitigation of Coastal Flooding (Drain M) – State Government Grants of the Coastal Flooding Mitigaticed for. Busselton Jetty – Contributions	1,434,448 Habitat Revegason. The Grant Program but the project 28,230 at received for 22,300 and grant received for 27,173	11,100 getation Project ant has to be ut South We then through the Deprint of the Deprint of the B76,600	(11,100) ect. This project acquitted be acquitted be st Catchmen the annual 28,230 partment of 22,300 e Department (149,427)	(100.00%) ect has been y the end of ts Council co reporting sy (100.00%) Transport th (100.00%) at of Transport (17.05%)	running for September ntract us to stem sends 28,230 at was not 22,300 ort that was
Engineering 10830 This money four years 2022. The money undertake 17 The City span invoice 18 11101 This is part budgeted for C2532 This is part not budget 11160 Full year c	Environmental Management Administration – State Government Grants Is the Western Ringtail Possum Fand we are now into the final seathe works. We invoice SWCC. In the money first to implement or recoup the costs. Engineering Services Administration – State Government Grants To the Coastal Monitoring grantor. Coastal Adaptation: Mitigation of Coastal Flooding (Drain M) – State Government Grants of the Coastal Flooding Mitigaticed for. Busselton Jetty – Contributions ontributions are \$149K less than	1,434,448 Habitat Revegasion. The Grame Program but the project 28,230 at received for 22,300 an grant received for 227,173 an budget, as	11,100 getation Project ant has to be ut South We then through the Depth of the Bross manner of the Bross	(11,100) ect. This project acquitted be st Catchment the annual 28,230 partment of 22,300 e Department (149,427) pargin at the	(100.00%) ect has been y the end of ts Council co reporting sy (100.00%) Transport th (100.00%) at of Transport (17.05%) er Jetty (upon	running for September ntract us to stem sends 28,230 at was not 22,300 at that was which the
Engineering 10830 This money four years 2022. The money undertake 11101 This is part budgeted for C2532 This is part not budget 11160 Full year contribution	Environmental Management Administration – State Government Grants Is the Western Ringtail Possum Fand we are now into the final seate the works. We invoice SWCC. In the money first to implement to recoup the costs. Engineering Services Administration – State Government Grants To the Coastal Monitoring grantor. Coastal Adaptation: Mitigation of Coastal Flooding (Drain M) – State Government Grants of the Coastal Flooding Mitigaticed for. Busselton Jetty – Contributions	1,434,448 I abitat Revegasion. The Grant the project 28,230 at received for 22,300 an grant received for 227,173 a budget, as affected by Conference of	11,100 getation Project ant has to be ut South We then through the Deprivation of the gross materials and the gross materials	(11,100) ect. This project acquitted be st Catchment the annual 28,230 partment of 22,300 partment (149,427) pargin at the budget for the state of the budget for the state of	(100.00%) ect has been y the end of ts Council co reporting sy (100.00%) Transport th (100.00%) at of Transport (17.05%) e Jetty (upon r 21/22 was seed to seed the seed th	running for September ntract us to stem sends 28,230 at was not 22,300 at that was which the

11301	Regional Waste Management Administration	45,659	22,450	23,209	103.38%	(7,146)		
Other Councils have contributed more than was originally forecast in the budget.								
11400	Transport - Fleet Management – Insurance Recoveries	94,472	115,000	(20,528)	(17.85%)	(18,119)		
Not something that can be predicted or budgeted for. Has nil impact on the net result as anything								
received fo	rms part of what is transferred to	the Plant Re	serve at year	end.				
11501	Operations Services Works – Workers compensation Reimbursements	309,157	63,650	245,507	385.71%	51,018		
•	Not possible to predict when or how much in workers compensation claims are going to be received. Budget was set based on prior years trends.							
C8500	Cycleways Maintenance Busselton – Sundry Reimbursements	12,472	-	12,472	(100.00%)	-		
	This amount represents a reimbursement from Main Roads for costs incurred pruning along the bypass cycleway, for which no budget was included.							

2. Other Revenue

Ahead of YTD budget by \$357K, or 86%, mainly due to the items listed in the table below:

Ah	Ahead of YTD budget by \$357K, or 86%, mainly due to the items listed in the table below:						
Revenue Code	Revenue Code Description	Actual YTD \$	Amended Budget YTD \$	Variance YTD \$	Variance YTD %	Change in Variance Current Month \$	
Finance & C	Corporate Services	46,151	60,350	(14,199)	(23.53%)	(7,575)	
10200	Financial Services – Sundry Income	(13,797)	1,800	(15,597)	(866.49%)	(2,075)	
_	ve amount represents a timing isso ar that was not on paid to DAP unti		the receipt o	of a large DA	AP Fee late ir	the 20/21	
Community	v & Commercial Services	27,214	6,450	20,764	321.93%	13,420	
10380	Busselton Library – Sundry Income	7,500	1	7,500	(100.00%)	-	
1	grant given to the City to assist witl on of the Service WA App.	n a program i	run at the lib	rary to assist	our senior c	itizens with	
10580	Events & Casual Hire – Sundry Income	14,907	2,150	12,757	593.34%	12,529	
	nt represents contributions returne t contributed exceeded what was re		for events ei	ther that did	I not occur, c	or for which	
Planning &	Development Services	99,440	140,600	(41,160)	(29.27%)	(25,774)	
10950, 10960, 10970	Animal, Litter & Parking Control – Fines & Prosecutions	51,815	76,450	(24,635)	(32.22%)	(2,571)	
Result impa education.	acted by improved public compliand	ce coupled w	ith a shift in i	focus away f	rom prosecu	tion toward	
Engineering	g & Works Services	598,992	207,550	391,442	188.60%	(13,136)	
11107	Engineering Services Design – LSL Contribution from Other LGA	10,897	-	10,897	(100.00%)	-	
	of Budget development a staff mo ow received the contribution of the		•	o take LSL, w	hich has sind	ce changed.	

12642	NCC Standpipe – Sale of Water	47,102	34,000	13,102	38.54%	2,215	
Sales are based on meter readings for water taken from the standpipe. Over summer there was considerably more volume taken than was originally budgeted.							
G0030 & G0031	Busselton & Dunsborough Transfer Station – Sale of Scrap Materials	497,943	173,400	324,543	187.16%	(37,146)	

Prices received for scrap metal have been favourable affecting the positive result. Due to the more favourable prices, a higher volume of scrap metal was sold from stockpiles.

3. Interest Earnings

Ahead of YTD budget by \$145K, or 23.8%, due to an increase in interest rates being offered on investments over the last half of the financial year.

4. Gain on Sale of Non Current Assets Held for Resale

This line represents the gain on sale of land that was reclassified in the previous financial year as being held for resale. The amount of \$464K is the difference between the value we had the land recorded at in the books and what we actually received.

The land in question is the Ambergate land, which the auditors determined should be reclassified from Non Current Assets to Held for Resale, due to the published intention of Council to sell prior to year end.

5. Fair Value Adjustments to Assets

This line represents re-recognition of capital work in progress costs for the geothermal works at the GLC that dues to a system error were incorrectly written off as P&A assets due to the individual cost amounts being under \$5K.

As part of the 5 year asset revaluation process, whilst examining the costs associated with the GLC building, this discrepancy was uncovered, and the \$462K revenue item is effectively the reversal of the previous incorrect expense write-off.

Expenses from Ordinary Activities

Expenditure from ordinary activities is \$7.6M, or 8.25%, less than expected when compared to the budget YTD. The expense line items on the face of the financial statement that have a YTD variance that meet the material reporting threshold are outlined below.

6. Other Expenditure

\$5.4M, or 55.2%, under the budget YTD. The main contributing items are listed below:

Cost Code	Cost Code Description	Actual YTD \$	Amended Budget YTD \$	Variance YTD \$	Variance YTD %	Change in Variance Current Month \$
Executive Services		103,871	83,000	(20,871)	(25.1%)	4,983
10001	Office of the CEO	46,217	83,000	36,783	44.3%	4,983
The underspend	relates to the inter-council initia	tives budget	line item. wl	hich has not	been spent to	date.

10011	Emergency Contingency Costs (Other)	57,655	-	(57,655)	(100.0%)	-
There is no budget for this particular area, as it is used purely to capture specific unforeseen emergency related costs. YTD actuals represent the costs associated with the forgone rental opportunities at the YCAB, whilst it is being used as a COVID vaccination clinic i.e. effectively tracking this part of the City's contribution to the vaccination effort. This a non-cash "book entry", with an offsetting revenue amount shown in Venue Hire income for the YCAB facility.						
Finance and Cor	porate Services	1,774,956	1,560,876	(214,080)	(13.7%)	(350,295)
10000	Members of Council	668,381	682,131	13,750	2.0%	(39,574)
Timing related voice of council members	variances with underspends primpers.	arily in reim	bursements	and training	expenses due	e to change
10151	Rates Administration	429,064	390,000	(39,064)	(10.0%)	(390,924)
_	r rating valuations in relation to rly GRV Revaluation by LVS. The n June.		_			
10200	Financial Services	47,829	-	(47,829)	(100.0%)	-
The budget for t	the 5 yearly valuation of the City	's Land & Bu	ildings was r	emoved, as a	at the time of	developing
_	s believed that a qualified in-hou	se valuer wo	uld be able t	o conduct th	is service.	
10221, 10227, 10228, 10229 & 10230	Finance & Borrowing Programs 4, 11, 12, 13 & 14	332,267	206,140	(126,127)	(61.2%)	(32,155)
accrual, howeve	y to 30 June 2021 was levied in J r it was not completed and inste led in 2021/2022's reports.	-			-	
10370	Busselton Cemetery	71,710	400	(71,310)	(17827.4%)	(1)
as Crown Reser	bouring land purchased by CoB ive for the cemetery expansion, art of the 5 yearly asset reval	was incorred	ctly allocated	d as a capita	ıl expenditure	. This was
10511	Community Assistance Program (Governance)	76,304	100,000	23,696	23.7%	83,334
YTD represents be allocated in N	partial allocation of the funds for May / June.	r the You Ch	oose Progran	m. The full y	ear budget of	f \$100K will
10700	Public Relations	99,547	127,350	27,803	21.8%	18,685
The variance is l	argely attributable to catering for	civic events	being under	budget due	to less events	being run.
Community and	Commercial Services	2,111,988	7,538,909	5,426,921	72.0%	(252,743)
10532	BPACC Operations	5,015	50,000	44,985	90.0%	10,345
BPACC operation	nal activity will not commence un	I				
10543	Community Development	120,059	225,900	105,841	46.9%	(176)
invoice for from	The variance to budget relates to the grants that we have approved/allocated, but haven't yet received an invoice for from the applicants. Some are pending confirmation of other funding before they can invoice us (or before we'll pay out) and some are waiting for acquittal (projects to be completed).					

10558	Events	856,169	1,297,200	441,031	34.0%	40,522	
The YTD unders	pend to budget can be explained	as follows:					
• \$1	65k was unspent for events spons	orships, eith	er due to ca	ncelled even	ts or less even	ts applying	
for	sponsorship due to ongoing COV	ID issues					
• \$1	3k was unspent due to milestones	s not yet hav	ing been me	t for 3 spons	ored events (d	arried to	
	22/23, pending receipt of post ev	•					
	Ok was unspent for the review of		• • • •				
	7k remained unspent for City led						
	\$112k was unspent in the marketing budget due to no further identified initiatives						
• \$1	10K for Winter Wonderland, and	approximate	ly \$14K in ge	neral unallo	cated funds.		
10630	Economic and Business Development Administration	168,137	190,400	22,263	11.7%	49,763	
This is due to M	RBTA invoicing for visitor servicing	g which we	pay at the be	eginning of t	he quarter as	opposed to	
the end of the q	uarter.				.		
10634	Business Support Program	10,000	23,850	13,850	58.1%	(10,000)	
This budget wa	s carried over from the 20/21 fir	nancial year,	funded fron	n the MERG	Reserve, how	vever it has	
	tained that only approximately \$				•		
year is offset by	a lower transfer from the reserve	2.					
11151	Airport Operations	618,438	2,358,200	1,739,762	73.8%	(371,189)	
Marketing activ	ities were delayed during the yea	ar due to the	nostnonem	ent of letsta	r RPT services	as a result	
of COVID restric			розгропен	circ or seesta	ii iii i services	, as a result	
11160	Busselton Jetty	-	3,000,000	3,000,000	100.0%	-	
The budget YTD	represents the City's contribution	n to the AU	DC project, v	vhich has be	en deferred.	This was to	
be funded from	the Jetty Reserve, so it remains in	the reserve	at year end.				
11156	Airport Development Operations	115,139	148,550	33,411	22.5%	-	
At the time of s	setting the budget the timing for	the final car	rried over pa	yments rela	ted to a noise	mitigation	
project were no	ot known. \$148K was estimated	to be remair	ning in total,	split over t	hree payment	s, however	
practical comple	etion on the works has not eventu	ated, and th	ere are still s	ome outstar	nding works in	progress.	
Planning and D	evelopment Services	112,766	125,154	12,388	9.9%	17,142	
10805	Planning Administration	-	30,000	30,000	100.0%	15,000	
This budget ite	m relates to the Façade Refurbi	shment Prog	ram which	the City nor	mally runs on	an annual	
basis. Due to st	aff shortages and other priorities	this year, thi	s budget wa	s not spent.			
10931	Protective Burning &	2,387	17,850	15,463	86.6%	2,019	
10551	Firebreaks-Reserves	2,367	17,830	13,403	80.070	2,013	
_	e was for reimbursement of the b	rigades for a	ny catering e	tc costs duri	ng mitigation	works. As	
nothing was do	ne, no costs were incurred.				.		
10942	Bushfire Risk Management Planning – DFES	27,145	-	(27,145)	(100.0%)	-	
This unbudgeted	d spend represents the return of i	unspent gran	it funds to DI	FES for the 2	0/21 BRP prog	gram.	
Engineering and	d Works Services	231,210	377,161	145,951	38.7%	177,473	
10830	Environmental Management Administration	41,037	19,211	(21,826)	(113.6%)	(6,726)	
There is oversp		ceiving a gra	ant from the	Departmen	t of Primary II	ndustries of	
There is overspend to budget this area due to receiving a grant from the Department of Primary Industries of \$25K, as part of the State Natural Resource Management program, that was not known about at the time of							

There is overspend to budget this area due to receiving a grant from the Department of Primary Industries of \$25K, as part of the State Natural Resource Management program, that was not known about at the time of setting the 21/22 budget. This grant was then on-paid to Geo Catch to perform the project work on behalf of the City.

1								
B1205	Centennial Park-Toilets	91	200,100	200,009	100.0%	200,000		
The contribution	n by the City to the ablution blo	ck at Centen	nial Park, as	part of the	proposed for	eshore café		
initiative, did no	ot go ahead in the 21/22 year. [Discussion ar	nd planning i	s still ongoir	ng as to wheth	ner this will		
proceed in the 2	proceed in the 22/23 year, so at this stage will not be re-listed in the 22/23 budget, but may be brought via a							
budget amendment at a later stage.								
B1223	Micro Brewery - Public Ablution	1	60,000	60,000	100.0%	1		
The full contrib	ution of \$120K to the ablutions	, in two ins	talments, wa	as made in t	the 20/21 fina	ancial year,		
however due to	the lateness of the second \$601	instalment	, it was inad	vertently inc	luded again ir	n the 21/22		
year budget unr	necessarily.							
G0042	BTS External Restoration	135,702	50,000	(85,702)	(171.4%)	(16,319)		
G0042	Works	133,702	30,000	(03,702)	(171.470)	(10,313)		
Rendezvous Roa	nd Refuse site remedial works.							

7. Non-Operating Grants, Subsidies & Contributions

The negative variance of \$10.6M is mainly due to the items in the table below. It should be noted that any negative variance in this area will approximately correlate to an offsetting positive underspend variance in a capital project tied to these funding sources. This can be seen in the section below that outlines the capital expenditure variances.

Revenue Code	Revenue Code Description	Actual YTD \$	Amended Budget YTD \$	Variance YTD \$	Variance YTD %	Change in Variance Current Month \$
Finance an	nd Corporate Services	178,370	65,000	113,370	174.4%	-
10250	Information & Communication Technology Services – Prepaid Grant Funds Utilised	117,370	-	117,370	100.0%	-
Communit	y and Commercial Services	17,426	424,708	(407,282)	(95.9%)	(229,181)
10540	Recreation Administration	-	102,500	(102,500)	(100.0%)	(25,625)
10542	Club Development	-	11,550	(11,550)	(100.0%)	(11,550)
10590	Naturaliste Community Centre	-	93,400	(93,400)	(100.0%)	(23,350)
10900	Cultural Planning – Prepaid Grant Funds Utilised	-	13,750	(13,750)	(100.0%)	-
B1361	YCAB (Youth Precinct Foreshore)	1	11,125	(11,125)	(100.0%)	(11,125)
B9717	Airport Construction, Existing Terminal Upgrade	-	46,485	(46,485)	(100.0%)	(46,485)
C6087	Airport Construction Stage 2, Landside Civils & Services Inf	-	27,372	(27,372)	(100.0%)	(27,372)
C6099	Airport Development - Project Expenses	-	101,100	(101,100)	(100.0%)	(101,100)

Planning o	and Development Services	1,690,566	886,000	804,566	90.8%	366,604
10801	Sustainability	330,000	370,000	(40,000)	(10.8%)	(60,000)
B1015	Hithergreen District Bushfire Brigade (donated assets)	463,413	-	463,413	100.0%	463,413
B1024	Wilyabrup Bushfire Brigade (donated assets)	235,977	-	235,977	100.0%	-
B1029	Busselton Branch SES (donated assets)	181,984	-	181,984	100.0%	-
C3223	Dunsborough Non-Potable Water Network	479,191	516,000	(36,809)	(7.1%)	(36,809)
Engineerir	ng and Works Services	22,501,302	33,583,638	(11,082,336)	(33.0%)	(12,948,821)
A0001	Kaloorup Road Bridge 3380 – Main Roads Grant	-	39,000	(39,000)	(100.0%)	-
A0006	Roy Road - Bridge Construction - Bridge 3373A – Main Roads Grant	1	87,000	(87,000)	(100.0%)	(87,000)
A0008	Layman Road Bridge - 3438 – Main Roads Grant	-	234,000	(234,000)	(100.0%)	(234,000)
A0022	Yallingup Beach Road Bridge - 3347 – Federal Capital Grant	-	700,000	(700,000)	(100.0%)	-
A0023	Kaloorup Road Bridge – 3381 – Federal Capital Grant	-	936,000	(936,000)	(100.0%)	(273,000)
A0024	Boallia Road Bridge – 4854 – Federal Capital Grant	-	575,000	(575,000)	(100.0%)	(143,750)
A0025	Tuart Drive Bridge 0238 – Developer Cont. Utilised	510,989	3,010,989	(2,500,001)	(83.0%)	(1,008,241)
A0026	Gale Road Bridge 3408A – Main Roads Grant	-	90,000	(90,000)	(100.0%)	(90,000)
A0200	Donated Bridges	3,929,239	-	3,929,239	100.0%	-
B9591	Performing Arts Convention Centre – Federal Capital Grant	1	7,551,000	(7,551,000)	(100.0%)	(1,858,500)
B9612	Churchill Park Renew Sports Lights – State Capital Grant	36,429	72,850	(36,422)	(50.0%)	36,429
B9614	Dunsborough Lakes Sporting Precinct- Pavilion/Changeroom Fac Developer Cont. Utilised	16,172	1,300,000	(1,283,828)	(98.8%)	(1,300,000)
B9621	Bovell Construction of Changerooms – State Capital Grant	-	90,000	(90,000)	(100.0%)	(90,000)
B9622	Dunsborough Youth Centre Building Construction – State Capital Grant	-	80,000	(80,000)	(100.0%)	(80,000)
B9999	Donated Buildings	30,000	-	30,000	100.0%	-

	5 11 51 1 6					
C0050	Forth Street Groyne Carpark - Formalise and Seal - Developer Cont. Utilised	-	11,350	(11,350)	(100.0%)	(11,350)
C0064	Dunsborough Lakes Sporting Precinct (Stage 1) – Carparking - Developer Cont. Utilised	532,369	800,000	(267,631)	(33.5%)	(800,000)
C1511	RBFS Various Grant Applications - Developer Cont. Utilised	1	15,900	(15,900)	(100.0%)	(15,900)
C1753	Eagle Bay Viewing Platform - Developer Cont. Utilised	82,743	95,450	(12,707)	(13.3%)	(12,707)
C3116	Dawson Park (Mcintyre St Pos) – Developer Cont. Utilised	116,742	154,200	(37,458)	(24.3%)	(108,575)
C3214	Kingsford Road - POS Upgrade – Developer Cont. Utilised	143,263	181,450	(38,187)	(21.0%)	(109,624)
C3215	Monash Way - POS Upgrade – Developer Cont. Utilised	148,138	161,850	(13,712)	(8.5%)	(85,651)
C3216	Wagon Road - POS Upgrade – Developer Cont. Utilised	190,721	161,650	29,071	18.0%	(52,269)
C3217	Limestone Quarry - POS Upgrade – Developer Cont. Utilised	140,457	161,650	(21,193)	(13.1%)	(140,880)
C3218	Dolphin Road - POS Upgrade – Developer Cont. Utilised	142,758	86,100	56,658	65.8%	(33,976)
C3219	Kingfish/ Costello - POS Upgrade – Developer Cont. Utilised	38,628	86,300	(47,672)	(55.2%)	(81,223)
C3225	Dunsborough Lakes Sporting Precinct (Stage 1) – Developer Cont. Utilised	1,196,504	1,338,000	(141,496)	(10.6%)	(1,192,502)
C3238	Vasse River - General Upgrade – Developer Cont. Utilised	-	28,500	(28,500)	(100.0%)	(28,500)
C3241	Outdoor Spaces (Gen cap alloc for courts, flood lights etc.) – State Capital Grant	-	100,000	(100,000)	(100.0%)	(100,000)
C3244	Dunsborough Lakes Sporting Precinct - Outdoor Courts – Developer Cont. Utilised	397,091	650,000	(252,909)	(38.9%)	(371,412)
C3246	Bovell - Connection of Services – State Capital Grant	-	210,000	(210,000)	(100.0%)	(210,000)

D0009	Busselton LIA - Geocatch Drain Partnership WSUD Improvements – Developer Cont. Utilised	-	30,000	(30,000)	(100.0%)	(30,000)
D2000	Donated Assets Drainage	2,470,181	1,200,000	1,270,181	105.8%	(714,234)
F0084	Thompson Way - New Path – Contributions	36,818	-	36,818	100.0%	-
F0112	Causeway Road Shared Path – State Capital Grant	-	98,500	(98,500)	(100.0%)	-
F1003	Donated Assets Footpaths & Cycleways	958,983	400,000	558,983	139.7%	(40,760)
F1022	Buayanyup Drain Shared Path – Developer Cont. Utilised	183,251	200,800	(17,549)	(8.7%)	(200,800)
S0048	Bussell Highway – Developer Cont. Utilised	450,920	837,600	(386,680)	(46.2%)	(124,364)
S0076	Kaloorup Road (Stage 1) – Main Roads Direct Grant	346,029	653,050	(307,021)	(47.0%)	141,779
S0078	Sugarloaf Road – State Capital Grant	302,993	804,000	(501,007)	(62.3%)	-
S0321	Yoongarillup Road - Second Coat Seal – MR Capital Grant	52,459	100,000	(47,541)	(47.5%)	52,459
S0331	Barracks Drive Spray Seal – MR Capital Grant	67,256	130,980	(63,724)	(48.7%)	67,256
S0332	Inlet Drive Spray Seal – MR Capital Grant	16,274	47,000	(30,726)	(65.4%)	16,274
S0333	Chapman Crescent Spray Seal – MR Capital Grant	26,583	78,000	(51,417)	(65.9%)	26,583
S0334	Chapman Hill Road – MR Capital Grant	1,114,346	1,496,000	(381,654)	(25.5%)	502,727
S0335	Kaloorup Road – MR Capital Grant	420,400	481,900	(61,500)	(12.8%)	299,925
S0336	Wildwood Road – MR Capital Grant	1,801,423	1,875,500	(74,077)	(3.9%)	(468,875)
W0030	Donated Roads	2,747,979	2,500,000	247,979	9.9%	(3,626,801)
W0274	Rendezvous Road Spray Seals – Developer Cont. Utilised	262,661	47,916	214,745	448.2%	166,829

8. Capital Expenditure

YTD there is an underspend variance of 52%, or \$33.9M, in total capital expenditure, with YTD actual at \$31.2M against the YTD budget of \$65M. A large portion of this positive underspend variance is offset by the negative variance in Non-Operating Grants, Contributions & Subsidies discussed above, with the remainder offset by the negative variances in Transfers From Reserves and Restricted Assets related to funds held aside for these projects. The attachments to this report include detailed listings of all capital expenditure (project) items, however the main areas of YTD variance are summarised as follows:

Cost Code	Cost Code Description	Actual YTD \$	Amended Budget YTD \$	Variance YTD \$	Variance YTD %	Change in Variance Current Month \$		
<u>Land</u>		-	50,000	50,000	100.0%	6,762		
10610	Property Services Administration	-	50,000	50,000	100.0%	6,762		
This is a contingency fund for costs associated with land acquisition or disposal under the LTFP, such as advertising costs in relation to the proposed disposition of freehold land holdings at Ambergate.								
<u>Buildings</u>		7,078,870	22,872,632	15,793,762	69.1%	126,701		
B9614	Dunsborough Lakes Sporting Precinct-Pavilion /Changeroom Facilities	15,225	1,300,000	1,284,775	98.8%	205,112		
There has been minimal expenditure to date as works have not yet commenced. The design is currently under review to achieve budget alignment in consultation with user groups.								
B9012	Civic and Administration Building Replacement of Cladding	432,531	500,000	67,469	13.5%	400,000		
There was a savings to budget on this project of approximately \$68K, which will remain in the admin building								
reserve. Various	Busselton Performing Arts Convention Centre	5,682,964	18,550,297	12,867,333	69.4%	(974,110)		
	on commenced in February, a eserve and restricted assets to				_	June 30 will		
B9200	Mosquito Control Storage Shed	1,210	95,000	93,790	98.7%	95,000		
the project	some initial planning design, to be carried over and relist Mozzie Control Shed was to be	ed in combina						
•	Aged Housing Capital Improvements	58,018	235,800	177,782	75.4%	46,567		
Winderlup 'Refurbishm	works were proposed to sep Villas. Western Power have no sent of two units have been confrible or two carport works.	ow confirmed t	that separatior	of power is n	ot required.			
B9596	GLC Building Improvements	95,846	285,150	189,304	66.4%	66,497		
and mechan	rage (internal store rooms) im nical switchboards. Projects to rage improvements (approx. upgrade works to the café, an	be completed 20m x 6m s	d FY 22-23 (car shed to rear o	rried over and of stadium), i	re-listed), in	clude Stage 2		
B9605	Energy Efficiency Initiatives (Various Buildings	161,818	187,100	25,282	13.5%	16,354		
	tractor availability it was not	possible to ex	pend this bud	get in its entir	ety. Unsper	t funds have		
B9610	d over and remain in reserve. Old Butter Factory	17,991	6,000	(11,991)	(199.8%)	-		
The YTD ov	verspend is due to the retenti e not factored in at the time of	on monies ow	ving to the co			on of project.		

					_		
B9611	Smiths Beach New Public Toilet	1,755	250,000	248,245	99.3%	(1,755)	
	n has been received by the enter for City toilets.	tity that currer	ntly supplies th	ne water that t	hey are no lo	onger able to	
costs for w	MOU is being reviewed by twater supply. A clearing permodeen put on hold until these is	it application	is also under	•			
•	hat this project will need to be until then as well.	e re-listed in ne	ext financial ye	ar's budget, w	ith the fundi	ng remaining	
B9612	Churchill Park Renew Sports Lights	144,597	332,850	188,253	56.6%	119,520	
The installation of both the new oval lighting and renewed lighting at the trotting track has commenced. There is a budget amendment pending as the costs will exceed budget. The project was anticipated to be completed by June 30, however lack of consistent contractor availability has caused this project to be carried over into the next financial year.							
B9613	CCTV Installation	29,921	50,000	20,079	40.2%	-	
correspond expansion. from the ar	The CCTV installation at the GLC is complete, with the intention of using the remaining funds to upgrade corresponding components in the CCTV infrastructure to improve the overall system and allow for future expansion. This however, did not occur by year end, but may happen some time in the 22/23 year, funded from the annual municipal allocation for this area. Naturaliste Community						
B9615	Centre AMP	(495)	72,000	72,495	100.7%	-	
	ks for the new storage facilitie nancial year at a later date.	s were delayed	d due to contra	actor availabili	ty. They ma	y be re listed	
B9616	Buildings Asset Management Plan High Use Allocation	61,236	150,000	88,764	59.2%	65,479	
budget. Th	e spend in this area was purel ne resulting underspend agains re-allocation of actual mainten	t budget at ye			_		
B9617	Buildings AMP Renewal Allocation - Meelup Ablution	70,297	200,000	129,703	64.9%	(37,591)	
This project	t was delivered significantly un	der budget.	T		T		
B9621	Bovell Construction of Changerooms	17,606	90,000	72,394	80.4%	90,000	
•	esent deposits for the initial de ant funded project has been re	•			•	ete portion of	
B9720	BMRA Hangars	-	210,000	210,000	100.0%	-	
to be rolle	will not be awarded this FY d d over into next FY. This piec ition, funding endorsed by Cou	ce of work wil	l be picked up	by the Airpo	-		
B9808	Busselton Jetty Tourist Park Upgrade	4,314	50,000	45,686	91.4%	25,000	

Timing Issue - capital works upgrades that cannot be done until after Easter (the tourist season). The Facilities team are expecting to raise purchase orders and confirm works before the end of this financial year.

Upgrade

Plant & Equ	<u>uipment</u>	1,126,898	2,890,000	1,763,102	61.0%	(118,365)
10250	Information & Communication Technology Services	-	40,000	40,000	100.0%	-
	w due to be delivered July. Topenditure in the 22/23 budget	_	this will be ca	irried over in	the Plant Res	serve and re-
10372	Dunsborough Cemetery	2,727	20,000	17,273	86.4%	-
equipment trailers hav	t is for maintenance trailers for the delay in procurement of the delay in procurement of the delay in fact been ordered, however in the Cemetery Reserve and	these items is o er delivery is r	due to current oot expected u	material and s	supply relate The budget fo	d issues. The
10630	Economic and Business Development Administration	-	75,000	75,000	100.0%	-
_	relates to the replacement of r and re-listed in the 22/23 but		Due to supply (chain issues, th	nese purchas	es have been
10920	Environmental Health Services Administration	-	40,000	40,000	100.0%	-
Vehicle wil budget.	I be ordered when new offic	er appointed.	This will be	carried over a	and relisted	in the 22/23
10950	Animal Control	-	50,000	50,000	100.0%	-
	g by year end cut-off and the c Reserve, and be used to pay f Engineering Services			21/22 financi 35,000	al year. Fund	ds will remain
Vehicle due	Administration in November 2022. The budge in the 22/23 budget year.	get for this wil	·	·	Reserve and	d re-listed for
11107	Engineering Services Design	69,015	185,000	115,986	62.7%	-
& Office Eddelivered a budget.	ipment worth \$73K incorrectly quipment. 2 x cars delivered. nd paid for until October, so	A new survey	ute was orde for this will be	ered in May, be carried over	out is not ex and relisted	pected to be
11151	Airport Operations	-	15,000	15,000	100.0%	-
· ·	ctor mounted) not yet ordered n solution re-budgeted in 22/2	•	ments have be	en re-assesseo	d, with a new	,
11401	Depot Workshop	-	10,000	10,000	100.0%	-
_	t is for a replacement hydraul n issues, with the replacement		•		-	ed in light of
11402	Plant Purchases (P10)	420,639	896,000	475,361	53.1%	-
be held and	g trailer not yet ordered and w d not replaced at this time. No				_	
re-listed.	Plant Purchases (P11)	141,086	579,000	437,914	75.6%	(600)
	3 x light trucks is in progress.	•	•			
	n requirements from P&Gs tea	_				
11404	Plant Purchases (P12)	88,453	515,000	426,547	82.8%	-
Specification	n development for 2 x light t	•	•	•	grader is stil	in progress.

	P&E - P&G Smart						
11407	Technologies	88,141	100,000	11,859	11.9%	(63,141)	
	used for smart technologies inc	•	•				
•	\$28k was used to replace the				•	ınd \$25k was	
outlaid to ι	upgrade 3G to 4G irrigation tec	hnologies. Un	spent funds wi	Il remain in re	serve.		
11500	Operations Services Administration	39,931	75,000	35,069	46.8%	-	
Vehicle ord	dered, delivery now expected i	n July. The bເ	idget for this v	will be carried	over in the f	Plant Reserve	
and re-liste	ed for expenditure in the 22/23	budget year.					
G0013	Domestic Organics Collections (FOGO)	30,083	-	(30,083)	(100.0%)	(10,737)	
At the time	e of setting the budget of \$75k	for investigat	ivo works and	EOGO trials i	t was unkno	un what cort	
	s would be undertaken. As such	_					
	s line, where in fact we need	-	_			-	
	underspend against budget in	•					
				•	<u> </u>		
Furniture &	& Office Equipment	405,559	854,368	448,809	52.5%	216,911	
	Information &						
10250	Communication	221,955	441,800	219,845	49.8%	186,411	
	Technology Services						
Underspend is due to not yet ordering ICT asset replacement items. This is due to be ordered in the coming							
	ough actual delivery may not				ly chain issu	es. Unspent	
budget will	l remain in reserve, to be carrie	ed over and re-	listed in the 22	2/23 budget.			
10558	Events	-	200,000	200,000	100.0%	-	
The hudget	t YTD represents the carry-ove	r from the 20	21 year for th	e electronic hi	illhoard The	initial tender	
_	sed with three responses over						
-	ember MERG meeting to restri		_			_	
	L4 April 2022, and received 9 si		-				
	gs are currently being sought b		-				
	23, with the tender expected to					•	
	Naturaliste Community		,				
10590	Centre	26,654	60,000	33,346	55.6%	(1,978)	
Overallune	1	essetul CCCE s	anital grant an	nlication FO/F	O contributio	n of ¢22 4k	
Overall und	derspend is as a result of unsuc			piication 50/5		11 01 \$33.4K.	
10591	Geographe Leisure Centre	11,840	30,000	18,160	60.5%	30,000	
-	K was expensed for indoor p	•		•	•	get \$18K for	
•	nt of fitness equipment to be c	arried over and	d re-listed in th				
10900	Cultural Planning	11,722	50,968	39,246	77.0%	2,477	
The unders	spent budget in this area is du	e to the carryc	ver of the Scu	Ipture by the	Bay acquisiti	ve art award,	
due to the	cancellation of the event this y	ear, as well as	the latest Vass	se Village artw	ork which is	in design and	
will be inst	talled next financial year. The	e Vasse Village	e artwork is fu	unded from th	ne public art	reserve and	
contributio	ns from the developer and bus	iness owners.					
11107	Engineering Services	73,211	_	(73,211)	(100.0%)	_	
11107	Design	75,211		(73,211)	(100.070)		
	ew survey equipment that wa	•	_		& Equipmen	t, instead of	
Furniture 8	Coffice Equipment. There is a	n offsetting un	derspend in th	at area.			
B1350	Churchill Park-	_	26,450	26,450	100.0%		
	Other Buildings			·			
_	t relates to the storage facili	ty project. Dis	cussions are s	still progressin	ng with the S	Stakeholders,	
delaying co	enstruction until a later date.						

B1450	Depot Building-Busselton	19,844	-	(19,844)	(100.0%)	-

Expenditure was for 8 sit-to-stand workstations at the depot administration building. There was no budget for this particular line, however it was believed at the time of procurement that it would be offset by considerable savings in other areas (note the \$449K savings against budget for total Furniture & Equipment).

Infrastructi	<u>ure</u>	22,623,149	38,449,114	15,825,965	41.2%	2,269,044
Various	Roads	9,462,386	12,746,794	3,284,408	25.8%	570,328

Impacting this variance are the outcomes from discussions with Council in September/October 2021 where it was decided that the current capital works program would be spread over 18 months extending into the 2022/23 financial year; some projects that were put on hold given the heated state of the economy impacting on the availability of contractors and overall increased costs.

- 44% of the variance values at \$1.522m is attributable to both Bussell Highway and Sugarloaf Road Regional Road Group projects that are being carried forward;
- 13% values at \$455k is attributable to the final works on the Road Safety Program projects on Wildwood and Chapman Hill road.

Various Bridges 1,258,487 6,849,989 5,591,502 81.6% 1,687,37	Various	Bridges	1,258,487	6,849,989	5,591,502	81.6%	1,687,372
--	---------	---------	-----------	-----------	-----------	-------	-----------

Major bridge works are completed by Main Roads.

At June 30 works had been completed on the Bussell Highway bridge #241, Yallingup Beach Road bridge #3347 and the Tuart Drive bridge #0238.

The City has limited control over Main Roads scheduling and it is often the case some Bridge projects have been carried over. The City was previously notified that bridge works on Layman Road, Kaloorup Road, Boallia Road & Gale Road values at \$2.308m would not commence until the 2022/23 financial year.

Various	Car Parks	1,185,864	1,960,600	774,736	39.5%	(50,639)

\$183k of the Dunsborough Lakes Sporting Precinct car parking budget totalling \$800k where unexpended, this project is still in progress.

The following two projects were not completed in the year and thus represent under expenditures as at June 30:

- Dunsborough Chieftain Crescent Carpark Extension with an annual budget \$240k.
- Hotel Site 2 Carpark \$230k.

Various	Footpaths & Cycleways	996.171	1.944.200	948.029	48.8%	12.296

Only \$74k of the \$500k budget for the stage 2 Busselton CBD Footpath Renewal project was outlaid in the year; the project was temporarily put on-hold pending further review as a potential re list.

\$194K of the variance is associated with the Causeway Road Shared Path project where tendered prices came in higher than anticipated and thus the project will be relisted at a greater amount in 2022/23. Both the Arnup Drive Footpath project \$70k) and the Dunsborough Centennial Park Project (\$99k) did not proceed and have been re-budgeted into the 2022/23 financial year.

Park	ks, Gardens & Reserves	9,277,590	14,270,842	4,993,252	35.0%	(76,157)
Various	Busselton Jetty - Capital Expenditure	99,930	817,550	717,620	87.8%	513,949

A significant amount of the costs incurred in the year were maintenance in nature and not capital and as such those costs were reassigned to Operations as the costs cannot be capitalised. This has created this large capital variance.

Various	Coastal & Boating	673,160	1,116,800	443,640	39.7%	(533,310)

\$224k of the variance is attributable to both the stage 2 West Busselton & Forth Street seawall works. A report to Council in late January resulted in a decision to only proceed with the West Busselton works at this time with some of these costs to be offset by the Fourth Street Seawall project that has been put on hold. This project represents a carry over.

\$155k of the variance is associated with a Coastal Adaptation project re the Mitigation of Coastal Flooding. Planning for this project has been completed with works to be carried out in the 2022/23 financial year.

Various	Waste Services	1,020,616	2,292,500	1,271,884	55.5%	482,520					
The Bussel	lton Landfill Post-Closure Ca	pping, Rehab	& Remediati	on works bu	dgeted at \$	S1M did not					
commence	as works were paused while	awaiting DWE	R's instruction	around remed	diation optio	ns associated					
with prope	with property classifications. Focus for the financial year thus shifted to stage 1 earthworks for the										
construction of Dunsborough Landfill Cell 2.											
Various	Townscape & Vasse River	67,577	1,114,067	1,046,490	93.9%	(393,182)					
No townsca	ape works of any significance a	associated witl	h projects in th	nis category we	ere commen	ced, however					
	planning is well advanced.										
The townscape works in Dunsborough valued at \$1.057m will be carried over and re-listed in the 22/23											
financial ye						, ,					
Various	Other P&G Infrastructure	7,416,307	8,929,925	1,513,618	16.9%	(146,134)					
			, ,								
	45 individual Parks & Gardens		_	· ·							
	mere \$1.8K to \$2.1M. \$703k	•				_					
Sporting Pr	ecinct project that is well unde	er way and will	now extend in	to the 2022/2	23 financial y	ear.					
Various	Drainage	343,693	311,605	(32,088)	(10.3%)	46,565					
The City's o	drainage project on Carey stre	et finished up	\$39k over bud	dget this was o	offset by the	Carey Street					
footpath coming in \$50k under budget.											
	Regional Airport &										
Various	Industrial Park	98,958	365,084	266,126	72.9%	79,279					

9. Proceeds From Sale of Assets

Infrastructure

YTD there has only been \$258K worth of sale of assets recorded against the YTD budget of \$776K. This is due to the continuing delays in delivery of acquisitions, and the associated transfer to auction of the vehicles being replaced. Some vehicles that were planned to be traded/auctioned have also been retained and redeployed instead.

YTD actual is made up of four separate account strings all part of the Airport development project. Some are

completed (underspent) and others will be carried over for completion in the next financial year.

10. Proceeds from From Sale of Assets Held for Resale

The amount of \$2.5M represents the sale of the Ambergate Land which was not included in the original budget. It is classified separate to the Proceeds From Sale of Assets above due to its reclassification as being "Held for Resale" by the auditors at the end of last financial year.

11. Proceeds from New Loans

YTD it was forecast that the self-supporting loan to BJINC of \$4M for the AUDC project would have been drawn. This will no longer be proceeding. A further \$125K of self-supporting loans to community groups was also forecasted to have been drawn and on-lent by this stage of the financial year. The combination of these items accounts for the \$4.125M negative variance YTD.

This is offset by a corresponding positive timing variance of \$4.125M in Advances to Community Groups.

12. Self Supporting Loans – Repayments of Principal

This line is \$178K under budget mainly due to the AUDC loan not proceeding, but is offset by part of the positive variance in Total Loan Repayments, where the City is not required to repay those budgeted amounts associated with the un-drawn self-supporting loans.

13. Total Loan Repayments - Principal

Repayments of the principal on loans is \$422K under budget YTD, mainly due to the loan for the BPACC not proceeding in the timeframe as budgeted, as well as the cancellation of the AUDC project and hence the non-draw down of the associated self-supporting loan to BJINC (offset per above).

14. Advances to Community Groups

Although it is not possible to predict when these loans will be applied for, the negative variance is 100% offset by the positive variance in Proceeds from New Loans outlined above. YTD the variance is \$4.125M mainly due to the AUDC being cancelled.

15. Transfer to Restricted Assets

There is a YTD variance in transfers to Restricted Assets of \$28.1M because there is usually no budget for this item during the year. The transfers are usually not possible to predict, and are fully reconciled only at year end.

At the time of budgeting it is not possible to predict what grants will be received, and in what timeframe, nor when they will be spent and hence potentially transferred to Restricted Assets (or unspent portions thereof).

YTD, loans of \$20M were received for BPACC that were transferred to restricted assets (\$10M of which was budgeted for per a budget amendment for an additional \$10M borrowing), until utilized, as well as \$14M in various government grants, plus \$1.8M in Roadwork Bonds, and \$2.2M in various developer contributions, deposits and bonds.

16. Transfer from Restricted Assets

YTD, there has been \$21.9M transferred from Restricted Assets into the Municipal Account. The transfers are usually not possible to predict, and are fully reconciled only at year end.

This was attributable to \$12.3M of grant money for works completed and reconciled, \$1.1M of Roadwork Bonds, \$484K of caravan park deposit refunds, utilization of \$5.7M of restricted loan money (BPACC), and \$2.3M of various other bonds and deposits returned or utilised.

17. Transfer to Reserves

YTD, there has been \$6.9M more transferred to reserves than budgeted due to:

- receiving the \$2M of Financial Assistance Grants for the 2022/23 year in advance. This was put aside in the Prepaid Grants Reserve to be utilised next financial year;
- the \$2.5M proceeds from sale of the Ambergate land was also set aside in the Strategic Projects Reserve, which was not forecast in the original budget;
- \$100K more interest than expected due to increasing rates;
- \$661K more to the Airport Reserve due to a much higher than expected net profit position;
- \$413K more to the Jetty Reserve due to a much higher than expected net profit position;
- \$71K more to the Aged Housing Reserves due to a much higher than expected net profit positions;
- \$465K more to the Long Service Leave Reserve;
- Approximately \$84K less received in various developer contributions than budgeted, transferred to the various precinct reserves;

- \$59K less transferred to the plant reserve due to deferral of the trade in of vehicles as expected due to supply chain issues for the replacements;
- \$97K more to the Cemetery Reserve;
- \$770K more to the Waste Reserve due a high net surplus position against budget.

18. Transfer from Reserves

YTD, there has been \$18.5M less transferred from reserves than budgeted YTD. This is due to significantly less reserve funded jobs being completed than was originally forecast.

Investment Report

Pursuant to the Council's Investment Policy, a report is to be provided to the Council on a monthly basis, detailing the investment portfolio in terms of performance and counterparty percentage exposure of total portfolio. The report is also to provide details of investment income earned against budget, whilst confirming compliance of the portfolio with legislative and policy limits.

As at 30th June 2022 the value of the City's invested funds decreased from \$104.5M as at 31st May 2022 to \$95.5M.

As at 30th June 2022 the 11AM (an intermediary account which offers immediate access to the funds compared to the term deposits) account balance is \$11.5M, down from \$20.5 M as at 31st May 2022.

The decrease of \$9.0M in 11am account is due to:

• Deduction of \$9M from the 11am account, with the funds being transferred to the cheque account to meet normal operating expenses.

During the month of June 2022 seven term deposits totalling the amount of \$20.5M matured. These were renewed for a further 186 days at 2.5% on average.

The official cash rate increased during the month of June by 0.5% from 0.35% to 0.85%. Further increases are expected in the coming months further increasing the cash rate. This will result in higher interest earnings for the City, although future borrowings will incur higher rates also.

Borrowings Update

During the month no new loans were drawn, with \$698K principal and \$269K in interest repaid on existing loans. The attached Loan Schedule outlines the status of all existing loans YTD.

Chief Executive Officer – Corporate Credit Card

Details of transactions made on the Chief Executive Officer's corporate credit card during June 2022 are provided below to ensure there is appropriate oversight and awareness.

Date	Payee	Description	\$ Amount
23/06/22	Telstra	Monthly Telstra Home Internet – M. Archer	\$95.00
		TOTAL	\$95.00

Donations & Contributions Received

During the month no non-infrastructure asset (bridges, roads, POS etc), donations or contributions were received.

Statutory Environment

Section 6.4 of the Act and Regulation 34 of the Regulations detail the form and manner in which a local government is to prepare financial activity statements.

Relevant Plans and Policies

There are no relevant plans or policies to consider in relation to this matter.

Financial Implications

Any financial implications are detailed within the context of this report.

Stakeholder Consultation

No external stakeholder consultation was required or undertaken in relation to this matter.

Risk Assessment

An assessment of the potential implications of implementing the officer recommendation has been undertaken using the City's risk management framework, with risks assessed taking into account any controls already in place. No risks of a medium or greater level have been identified.

Options

The Statements of Financial Activity are presented in accordance with Section 6.4 of the Act and Regulation 34 of the Regulations and are to be received by Council. Council may wish to make additional resolutions as a result of having received these reports.

CONCLUSION

As at 30th June 2022, the City's net current position stands at \$507K. The City's financial performance is considered satisfactory, and cash reserves remain strong.

TIMELINE FOR IMPLEMENTATION OF OFFICER RECOMMENDATION

Not applicable.

City of Busselton Loan Schedule - as at 30 June 2022

Purpose Purp	Loan Schedule - as at 30 June 2022													Lucianio v	Budget	and the second
Part				Budgeted	_		Actual	2021/22	2021/22 Actual	2021/22	2021/22 Actual	Budget	2024/22 0 1	2021/22 Budget	Principal	2021/22 Budget
Control Loans	B					F										
Content Cont	Purpose	Number	Institut-ion		(Years)	Expiry										
Contine and Amministration Centre 1,0	Councillorne			%			%	\$	\$	\$	\$	\$	\$	\$	\$	\$
Content																
Column C		207	WATC	4.51	20	lun-34	4.51		774 864	12 595 043	590,000	13 369 907		(774 864)	12 595 043	(590,000)
Secretime Secr		207	WATC	4.51	20	Juli-34	4.51		774,004	12,333,043	330,000	13,303,307		(774,804)	12,333,043	(330,000)
Recetement Hearing CLC		210	WATC	3.61	10	Dec-25	3.61			850 000	30 685	850 000			850 000	(30.685)
Geophic malitesting GLC MATC 3.98 10 Mar-23 3.98 50,988 60,988 63,421 4,048 124,379 - (60,958) 63,421 (4,048) 50,0056 (4,048) 50,005		220		5.01	20	Dec 25	5.01			050,000	30,003	030,000			050,000	(30,003)
Busselfon Foreshore 204 WATC 4.56 15 Jun-29 4.56 72,352 604,663 26,346 72,055 - (72,352) 604,663 (26,346) (26,346		202	WATC	3 98	10	lun-23	3 98		60.958	63 421	4 048	124 379		(60.958)	63 421	(4.048)
Selectemions 205											,					1.7
Busselfon Foreshore 209																
Busselfon Foreshore Bussel																
Buselino Fore-lately Precinct 215 WATC 3.25 10 Apr-28 3.25 237,180 1,595,480 77,560 1,832,659 . (237,180) 1,759,480 (37,750) 1,750,170 1,750													-			
Femional Club Facility									,	,	,		_			
Lot Commonage Road																
Buselton Tennis Club 218 WATC 2.21 10 Jun-29 2.21 Jun-29	,											, ,	_		71.	
Performing Arts													2			
Performing Arts / Convention Centre 226 WATC 222 15 Dec-36 2.39 \$0,000,000 139,529 4,860,472 50,940 - 5,000,000 (14,468) 4,865,532 (50,139) Performing Arts / Convention Centre 229 WATC 17 Jun-39 3,77 5,000,000 5,000,000 - 5,000,000 - 5,000,000 - 5,000,000 - 7,000,000			WATC					5.000.000					5.000.000			
Performing Arts / Convention Centre 228 WATC 20																
Performing Arts / Convention Centre 2-9 WATC 17 Jun-39 3.77 5,000,000 5,000,000 -											,-					
Part								, ,		,			, ,	2		- L
Land Acquisition for Parking 203 WATC 4.19 8 Sep-21 4.19								,								
Alroport Jet Al Installation 206 WATC 3.92 10 Jun-24 3.92 38,483 81,620 4,147 120,103 - (38,483) 81,620 (4,147) 120,103 - (38,483) 81,620 (4,147) 120,103 - (38,483) 81,620 (4,147) 120,103 - (10,103) - (10,103) 120,103,105 (25,67) 120,103,105 (25,		203	WATC	4.19	8	Sep-21	4.19		40,142		420	40,142		(40,142)	4	(420)
Airport Freight Hub Stage 1 219 WATC 2.1 10 Jun-29 2.1 140,225 1,033,076 25,657 1,213,301 - (140,225 1,073,076 25,657 1,213,001 - (140,225 1,073,076 25,657 1,213,001 - (140,225 1,073,076 25,657 1,213,001 - (140,225 1,073,076 1,25,749 - (1,15,740 1,5,740 1,5,740 - (1,15,740 1,5,740 1,5,740 - (1,15,740 1,5,740 1,5,740 - (1,15,740 1,5,740 1,5,740 - (1,15,740 1,5,740 1,5,740 - (1,15,740 1,5,740 1,5,740 - (1,15,740 1,5,740 1,5,740 - (1,15,740 1,5,740 1,5,740 - (1,15,740 1,5,740 1,5,740 - (1,15,740 1,5,740 1,5,740 1,5,740 - (1,15,740 1,5,740 1,5,740 1,5,740 1,5,740 1,5,740 - (1,15,740 1,5,740		206	WATC	3.92	10	Jun-24	3.92		38,483	81,620	4,147	120,103		(38,483)	81,620	(4,147)
Self-Supporting Loans Recreation and Culture Busselton Football and Sportman's Club 212 WATC 3.04 10 May-27 3.04 11,187 61,291 2,119 72,479 - (11,187) 61,291 (2,119) Geographe Bay Yacht Club 212 WATC 3.04 10 May-27 3.04 9,814 53,764 1,859 63,578 - (9,813) 53,764 (1,859) Dunsbrorough and Districts Country Club 212 WATC 3.04 10 May-27 3.04 9,814 53,764 1,859 63,578 - (9,813) 53,764 (1,859) Dunsbrorough and Districts Country Club 214 WATC 3.19 10 Sep-27 3.19 10 10,613 64,777 2,321 75,300 - (10,613) 64,777 (2,321) Busselton Football and Load Club 220 WATC 1.37 7 Sep-26 1.37 7,011 30,889 483 37,900 - (7,011) 30,889 (483) Busselton Hockey Club Stadium 221 WATC 1.31 10 Jun-30 1.31 4,302 36,517 514 40,819 - (4,302) 36,517 (514) Busselton Gelf Club 222 WATC 1.45 10 Jun-31 1.45 10,297 99,703 1,666 110,000 - (10,297) 99,703 1,666 Dunsbrorough Bay Yacht Club (part of Community Group 21/22 budget) Geographe Bay Yacht Club (part of Community Group 21/22 budget) Community Groups 21/22 budget) Community Groups 21/22 Stook (remaining portion of budget) Exonomic Stervices Geographe Bay Tourism Association 201 WATC 4.76 10 Sep-21 4.76 3,000 27,227 1,222,773 9,978 - 1,250,000 (25,763) 5,98,988 (83,048) RBISTA - Ancient Lands Discovery Park 227 WATC 2.77 10 Mar-32 2.77 1,250,000 27,227 1,222,773 9,978 - 1,250,000 (26,763) 5,98,988 (83,048) Geographe Bay Tourism Association 201 WATC 4.76 10 Sep-21 4.76 1,250,000 27,227 1,222,773 9,978 - 4,000,000 (174,668) 3,825,132 (54,797)		219	WATC	2.21	10	Jun-29	2.21		140,225	1,073,076	25,657		2		1,073,076	
Recreation and Culture Busselton Football and Sportsman's Club 208 WATC 2.93 10.25 Apr-25 2.93 3.05 9,705 340 12,756 - (3,051) 9,705 (340)	,							20,000,000	3,326,520	44,525,155	1,125,690		20,000,000			
Busselton Football and Sportsman's Club 208 WATC 2.93 10.25 Apr.25 2.93 3.051 9,705 340 12,756 - (3,051) 9,705 (340) Dursborough and Districts Country Club 212 WATC 3.04 10 May-27 3.04 11,187 61,291 2,119 72,479 - (11,187) 61,291 (2,119) 72,479 - (11,187) 61,291 (2,119) 72,479 - (11,187) 61,291 (2,119) 72,479 - (11,187) 61,291 (2,119) 72,479 - (11,187) 61,291 (2,119) 72,479 - (11,187) 61,291 (2,119) 72,479 - (11,187) 61,291 (2,119) 72,479 - (11,187) 61,291 (2,119) 72,479 - (11,187) 61,291 (2,119) 72,479 - (11,187) 61,291 (2,119) 72,479 - (11,187) 61,291 (2,119) 72,479 - (11,187) 61,291 (2,119) 72,479 - (11,187) 61,291 (2,119) 72,479 (2,118) 72	Self-Supporting Loans															
Dunsborough and Districts Country Club 212 WATC 3.04 10 May-27 3.04 11,187 61,291 2,119 72,479 - (11,187) 61,291 (2,119) Geographe Bay Yacht Club 213 WATC 3.04 10 May-27 3.04 9,814 53,764 1,859 63,578 - (9,813) 53,764 (1,859) 09,703 - (10,613) 64,777 (2,321) 75,390 - (10,613) 64,777 (2,321) 75,390 - (10,613) 64,777 (2,321) 75,390 - (10,613) 64,777 (2,321) 75,390 - (10,613) 64,777 (2,321) 75,390 - (10,613) 64,777 (2,321) 75,390 - (10,613) 64,777 (2,321) 75,390 - (10,613) 64,777 (2,321) 75,390 - (10,613) 64,777 (1,321) 75,390 - (10,613) 64,777 (1,321) 75,390 - (10,613) 64,777 (1,321) 75,390 - (10,613) 64,777 (1,321) 75,390 - (10,613) 75,700 7,011 75,700 75,700 75,700 75,700 75,700 75,700 75,700 75,700 75,700 75,7	Recreation and Culture															
Geographe Bay Yacht Club 213 WATC 3.04 10 May-27 3.04 9,814 53,764 1,859 63,578 - (9,813) 53,764 (1,859) Dursborough and Districts Country Club 214 WATC 3.19 10 Sep-27 3.19 10,613 64,777 2,321 75,390 - (10,613) 64,777 (2,321) Busselton Tennis Club 220 WATC 1.37 7 5 Sep-26 1.37 7,011 30,889 483 37,900 - (7,011) 30,889 (483) Busselton Hockey Club Stadium 211 WATC 1.31 10 Jun-30 1.31 4,302 36,517 514 40,819 - (4,302) 36,517 (514) Busselton Gloff Club 222 WATC 1.45 10 Jun-31 1.45 10,297 99,703 1,666 110,000 - (10,297) 99,703 (1,666) Dursborough Bay Yacht Club (part of Community Georgraphe Bay Tacht Club (part of Community Georgraphe Bay Yacht Club	Busselton Football and Sportsman's Club	208	WATC	2.93	10.25	Apr-25	2.93		3,051	9,705	340	12,756	5.	(3,051)	9,705	(340)
Dursborough and Districts Country Club 214 WATC 3.19 10 Sep-27 3.19 10,613 64,777 2,321 75,390 - (10,613) 64,777 (2,321) Busselton Tennis Club 220 WATC 1.37 7 Sep-26 1.37 7,011 30,889 483 37,900 - (7,011) 30,889 (483) Busselton Hockey Club Stadium 221 WATC 1.31 10 Jun-30 1.31 4,302 36,517 514 40,819 - (4,302) 36,517 (5134) Busselton Golf Club 222 WATC 1.45 10 Jun-31 1.45 10,297 99,703 1,666 110,000 - (10,297) 99,703 (1,666) Dursborough Bay Yacht Club (part of Community Group 21/22 budget) 223 WATC 2.77 5 Dec-26 1.57 25,000 2,413 22,587 239 - 25,000 (2,413) 22,587 (239) Geographe Bay Yacht Club (part of Community Group 21/22 budget) 224 WATC 2.77 10 Dec-31 2.42 50,000 2,224 47,776 440 - 50,000 (2,224) 47,776 (440) Group 21/22 budget) 30,000 3	Dunsborough and Districts Country Club	212	WATC	3.04	10	May-27	3.04		11,187	61,291	2,119	72,479	2	(11,187)	61,291	(2,119)
Busselton Tennis Club 220 WATC 1.37 7 Sep-26 1.37 7,011 30,889 483 37,900 - (7,011) 30,889 (483) Busselton Hockey Club Stadium 221 WATC 1.31 10 Jun-30 1.31 4,302 36,517 514 40,819 - (4,302) 36,517 (514) Busselton Golf Club 222 WATC 1.45 10 Jun-30 1.45 10,297 99,703 1,666 110,000 - (10,297) 99,703 (1,666) Dunsborough Bay Yacht Club (part of Community Group 21/22 budget) 223 WATC 2.77 5 Dec-26 1.57 25,000 2,413 22,587 239 - 25,000 (2,413) 22,587 (239) Group 21/22 budget) 224 WATC 2.77 10 Dec-31 2.42 50,000 2,224 47,776 440 - 50,000 (2,224) 47,776 (440) Group 21/22 budget) 227 WATC 2.77 10 Dec-31 2.42 50,000 2,224 47,776 440 - 50,000 (4,578) 120,422 (1,002) Dec-31 54 (2,002) Dec-31 54 (2,00	Geographe Bay Yacht Club	213	WATC	3.04	10	May-27	3.04		9,814	53,764	1,859	63,578		(9,813)	53,764	(1,859)
Busselton Hockey Club Stadium 221 WATC 1.31 10 Jun-30 1.45 10 Jun-30 1.45 10 Jun-31 1.45 10 Jun-	Dunsborough and Districts Country Club	214	WATC	3.19	10	Sep-27	3.19		10,613	64,777	2,321	75,390	-	(10,613)	64,777	(2,321)
Busselton Golf Club Dunsborough Bay Yacht Club (part of Community Group 21/22 budget) 223 WATC 2.77 5 Dec-26 1.57 25,000 2,413 22,587 239 - 25,000 2,413 22,587 239 - 25,000 2,413 22,587 239 - 25,000 2,413 22,587 239 - 25,000 2,413 22,587 239 - 25,000 2,413 22,587 239 - 25,000 2,413 22,587 239 - 25,000 2,413 22,587 239 - 25,000 2,224 47,776 440 - 27,776 440 - 27,776 440 - 27,776 440 - 27,776 440 - 31,000 -	Busselton Tennis Club	220	WATC	1.37	7	Sep-26	1.37		7,011	30,889	483	37,900	*	(7,011)	30,889	(483)
Dunsborough Bay Yacht Club (part of Community 223 WATC 2.77 5 Dec-26 1.57 25,000 2,413 22,587 239 - 25,000 (2,413) 22,587 (239) Group 21/22 budget)	Busselton Hockey Club Stadium	221	WATC	1.31	10	Jun-30	1.31		4,302	36,517	514	40,819		(4,302)	36,517	(514)
Group 21/22 budget)	Busselton Golf Club	222	WATC	1.45	10	Jun-31	1.45		10,297	99,703	1,666	110,000		(10,297)	99,703	(1,666)
Geographe Bay Tacht Club (part of Community Groups 21/22 budget) Community Groups 21/22 spaget) Community Groups 21/22 \$200K (remaining portion of budget) Economic Services Geographe Bay Tourism Association 201 WATC 4.76 10 Sep-21 4.76 Geographe Bay Tourism Association 201 WATC 4.76 10 Sep-21 4.76 Geographe Bay Tourism Association 201 WATC 2.77 10 Mar-32 2.77 1,250,000 27,227 1,250,000 27,227 1,222,773 1,29,783 1,649,782 19,998 1,649,782 19,998 1,649,782 19,998 1,649,000 1,74,868 1,226,424 1,775 1,226,424 1,776 1,240 1,251 1,325,000 1,325,000 1,345,	Dunsborough Bay Yacht Club (part of Community	222	WATC	2 77	5	Doc. 26	1 57	25,000	2.412	22 507	220		25 000	(2.412)	22 507	(220)
Group 21/22 budget) Community Groups 21/22 \$200K (remaining portion of budget) Rew WATC 2.77 Solution Sol	Group 21/22 budget)	223	WAIC	2.77	3	Dec-20	1.57	25,000	2,413	22,307	239		25,000	(2,413)	22,307	(239)
Group 21/22 budget) Community Groups 21/22 \$200K (remaining portion of budget) Economic Services Geographe Bay Tourism Association MRBTA - Ancient Lands Discovery Park New WATC 2.77 10 Mar-32 2.77 1,250,000 27,227 1,222,773 9,978 - 1,250,000 (23,576) 1,226,424 (17,231) Jetty AUDC MRSTA - Ancient Lands Discovery Park New WATC 2.77 10 Mar-32 2.77 1,250,000 27,227 1,222,773 9,978 - 1,250,000 (23,576) 1,226,424 (17,231) Latty AUDC Mar-32 2.77 1,250,000 91,239 1,649,782 19,996 416,021 5,450,000 (267,033) 5,598,988 (83,048)	Geographe Bay Yacht Club (part of Community	224	WATC	2 77	10	Dec. 31	2.42	50,000	2 224	47 776	440		50,000	(2.224)	47 776	(440)
portion of budget) Economic Services Geographe Bay Tourism Association New WATC 2.77 WATC 4.76 10 Sep-21 4.76 Jethy AUDC New WATC 2.77 Mar-32	Group 21/22 budget)	224	WATC	2.77	10	Dec-31	2.42	30,000	2,224	47,770	440	-	30,000	(2,224)	47,770	(440)
Fection of Discovery Park September	Community Groups 21/22 \$200K (remaining	New	WATC	2 77									125 000	(4.578)	120 422	(1.002)
Geographe Bay Tourism Association 201 WATC 4.76 10 Sep-21 4.76 3,100 - 37 3,100 - (3,100) - (3,7	portion of budget)	IVEW	WAIC	2.77									123,000	(4,376)	120,422	(1,002)
MRBTA - Ancient Lands Discovery Park 227 WATC 2.77 10 Mar-32 2.77 1,250,000 27,227 1,222,773 9,978 - 1,250,000 (23,576) 1,226,424 (17,231) Jetty AUDC New WATC 2.77 10 Mar-32 2.77 1,250,000 27,227 1,222,773 9,978 - 1,250,000 (23,576) 1,226,424 (17,231) 1,325,000 91,239 1,649,782 19,966 416,021 5,450,000 (267,033) 5,598,988 (83,048)	Economic Services															
Jetty AUDC New WATC 2.77 - 4,000,000 (174,868) 3,825,132 (54,797) 1,325,000 91,239 1,649,782 19,996 416,021 5,450,000 (267,033) 5,598,988 (83,048)									,	-		3,100			-	
1,325,000 91,239 1,649,782 19,996 416,021 5,450,000 (267,033) 5,598,988 (83,048)					10	Mar-32	2.77	1,250,000	27,227	1,222,773	9,978	-				
	Jetty AUDC	New	WATC	2.77												
Total - Council and Self-supporting Loans 21,325,000 3,417,759 46,174,937 1,145,687 28,267,696 25,450,000 (3,839,421) 49,878,275 (1,233,787)								1,325,000	91,239	1,649,782	19,996	416,021	5,450,000	(267,033)	5,598,988	(83,048)
	Total - Council and Self-supporting Loans							21,325,000	3,417,759	46,174,937	1,145,687	28,267,696	25,450,000	(3,839,421)	49,878,275	(1,233,787)

City of Busselton

Statement of Financial Activity

Year to Date As At 30 June 2022

	2021/2022	2021/2022	2021/2022	2021/2022	2021/2022	2021/22
	Actual YTD	Amended	Original	Amended	Original	YTD Bud (A)
	\$	Budget YTD \$	Budget YTD \$	Budget \$	Budget \$	Variance %
Revenue from Ordinary Activities						
Rates	54,785,774	54,933,780	54,933,780	54,933,780	54,933,780	-0.27%
Operating Grants, Subsidies and Contributions	6,166,651	4,891,906	4,730,088	4,891,906	4,730,088	26.06%
Fees & Charges	19,528,793	18,102,218	18,102,218	18,102,218	18,102,218	7.88%
Other Revenue Interest Earnings	771,797 754,276	414,950 609,250	414,950 609,250	414,950 609,250	414,950 609,250	86.00% 23.80%
Gain on Sale of Non-Current Asset	462,502	009,230	009,230	009,230	009,230	100.00%
Fair Value Adjustment to Assets	461,893	0	0	0	0	100.00%
		70.053.104	78,790,286	70.053.104	78,790,286	5.04%
	82,931,686	78,952,104	/8,790,286	78,952,104	78,790,286	5.04%
Expenses from Ordinary Activities						
Employee Costs	(33,845,687)	(34,562,209)	(34,562,209)	(34,562,209)	(34,562,209)	2.07%
Materials & Contracts	(19,308,656)	(21,316,296)	(20,245,296)	(21,316,296)	(20,245,296)	9.42%
Utilities (Gas, Electricity, Water etc)	(2,750,011)	(2,774,773)	(2,774,773)	(2,774,773)	(2,774,773)	0.89%
Depreciation on non current assets	(24,553,323)	(24,957,238)	(24,957,238)	(24,957,238)	(24,957,238)	1.62%
Insurance Expenses Other Expenditure	(783,825) (4,335,025)	(777,707) (9,685,100)	(777,707) (9,685,100)	(777,707) (9,685,100)	(777,707) (9,685,100)	-0.79% 55.24%
Allocations	1,249,155	2,167,220	2,167,220	2,167,220	2,167,220	42.36%
Allocations	1,243,133	2,107,220	2,107,220	2,107,220	2,107,220	42.30%
	(84,327,372)	(91,906,103)	(90,835,103)	(91,906,103)	(90,835,103)	8.25%
Borrowings Cost Expense						
Interest Expenses	(1,235,227)	(1,262,247)	(1,262,247)	(1,262,247)	(1,262,247)	2.14%
	(1,235,227)	(1,262,247)	(1,262,247)	(1,262,247)	(1,262,247)	2.14%
Non-Operating Grants, Subsidies and Contributions	24,387,664	34,959,346	34,846,780	34,959,346	34,846,780	-30.24%
Profit on Asset Disposals	68,489	46,714	46,714	46,714	46,714	46.61%
Loss on Asset Disposals	(748,170)	(65,149)	(65,149)	(65,149)	(65,149)	-1048.40%
	23,707,983	34,940,911	34,828,345	34,940,911	34,828,345	-32.15%
Net Result	21,077,070	20,724,665	21,521,281	20,724,665	21,521,281	1.70%
Adjustments for Non-cash Revenue & Expenditure						
Depreciation	24,553,323	24,957,238	24,957,238	24,957,238	24,957,238	
Donated Assets (Profit)/Loss on Sale of Assets	(12,055,549) 679,681	(5,600,000) 18,435	(5,600,000) 18,435	(5,600,000) 18,435	(5,600,000) 18,435	
Allocations & Other Adjustments	(299,435)	10,433	10,433	10,433	10,433	
Deferred Pensioner Movements (Non-current)	(16,835)	0	0	0	0	
Recording of Employee Benefit and Other Provisions (NC)	(115,299)	0	0	0	0	
Deposit & Bonds Movements (cash backed NC)	644,956	0	0	0	0	
Future Obligations Net Movements (NC)	1,041,349	(3,055,520)	(3,008,812)	(3,055,520)	(3,008,812)	
Fair value and Gain on Sale Adjustment	(891,161)	0	0	0	0	
Capital Revenue & (Expenditure)						
Land & Buildings	(7,078,870)	(22,922,632)	(22,838,597)	(22,922,632)	(22,838,597)	69.12%
Plant & Equipment	(1,126,898)	(2,890,000)	(2,870,000)	(2,890,000)	(2,870,000)	61.01%
Furniture & Equipment	(405,559)	(854,368)	(828,800)	(854,368)	(828,800)	52.53%
Infrastructure	(22,623,149)	(38,449,114)	(38,334,501)	(38,449,114)	(38,334,501)	41.16%
Proceeds from Sale of Assets Proceeds from Sale of Non-Current Asset Held for Resale	257,564 2,500,000	776,071 0	776,071 0	776,071 0	776,071 0	-66.81% 100.00%
Proceeds from Sale of Non-Current Asset Held for Resale	2,500,000	Ü	U	0	U	100.00%
Proceeds from New Loans	21,325,000	25,450,000	15,450,000	25,450,000	15,450,000	-16.21%
Self Supporting Loans - Repayment of Principal	91,238	267,033	267,033	267,033	267,033	-65.83%
Total Loan Repayments - Principal	(3,417,758)	(3,839,418)	(3,839,418)	(3,839,418)	(3,839,418)	10.98%
Repayment Capital Lease Advances to Community Groups	(489,200) (1,325,000)	(489,199) (5,450,000)	(489,199) (5,450,000)	(489,199) (5,450,000)	(489,199) (5,450,000)	0.00% 75.69%
Transfer to Restricted Assets	(38,082,534)	(10,021,740)	(21,740)	(10,021,740)	(21,740)	-280.00%
Transfer for Restricted Assets	21,914,275	1,735,682	1,688,974	1,735,682	1,688,974	1162.57%
Transfer from Restricted Assets Transfer to Reserves	(30.016.913)	(23,109,232)	(22,109,232)	(23,109,232)	(22,109,232)	-29.89%
Transfer from Reserves	21,918,677	40,401,901	39,381,069	40,401,901	39,381,069	-45.75%
Opening Funds Surplus/ (Deficit)						
	2,448,380	2,448,380	2,448,380	2,448,380	2,448,380	
Net Current Position - Surplus / (Deficit)	2,448,380	98,182	2,448,380	98,182	1,118,182	

City of Busselton

Net Current Position

Year to Date As At 30 June 2022

	2021/22 Actual	2021/22 Amended Budget	2021/22 Original Budget	2020/21 Actual
	\$	\$	\$	\$
NET CURRENT ASSETS				
CURRENT ASSETS				
Cash - Unrestricted	0	3,147,819	4,167,819	5,498,01
Cash - Restricted	97,960,213	64,627,260	54,720,367	73,659,438
Sundry Debtors	3,327,834	2,263,362	2,263,362	2,229,605
Rates Outstanding - General	120,738	586,388	586,388	586,38
Stock on Hand	935,800	900,000	900,000	936,90
	102,344,585	71,524,829	62,637,936	82,910,351
LESS: CURRENT LIABILITIES				
Bank Overdraft	304,759	0	0	
Sundry Creditors	3,572,260	6,799,387	6,799,387	6,802,533
Obligations Liability (C)	0	4,000,000	4,000,000	3,736,544
Performance Bonds	4,069,438	3,424,482	3,424,482	3,424,482
	7,946,457	14,223,869	14,223,869	13,963,559
Current Position (inclusive of Restricted Funds)	94,398,128	57,300,960	48,414,067	68,946,792
Add: Cash Backed Obligations Liability (C)	0	4,000,000	4,000,000	3,736,544
Add: Cash Backed Liabilities (Deposits & Bonds)	4,069,438	3,424,482	3,424,482	3,424,482
Less: Cash - Restricted Funds	(97,960,213)	(64,627,260)	(54,720,367)	(73,659,438
NET CURRENT ASSET POSITION	507,353	98,182	1,118,182	2,448,380

Attachment B

City of Busselton Capital Construction & Acquisition Report Property, Plant & Equipment, Infrastructure Year to date as at 30 June 2022

30

	Description	2020/ 21 Actual	2020/21 Amended Budget YTD	2020/21 Original Budget YTD	2020/21 Amended Budget	2020/21 Original Budget	2020/21 Budget YTD Variance
>> Prope	rty, Plant & Equipment	\$	\$	\$	\$	\$	%
10610	Land Property Services Administration	0	50,000 50,000	50,000 50,000	50,000 50,000	50,000 50,000	-100.00% -100.00%
	Buildings						
	Major Projects						
B9614	Major Project - Dunsborough Lakes Dunsborough Lakes Sporting Precinct-Pavilion/Changeroom Fac.	15,225	1,300,000	1,300,000	1,300,000	1,300,000	98.83%
	_	15,225	1,300,000	1,300,000	1,300,000	1,300,000	98.83%
	Major Project - Administration Building		_	_	_	_	
B9010 B9012	Civic and Administration Centre Minor Upgrades Civic and Administration Building Replacement of Cladding	760 431,771	0 500,000	500,000	500,000	500,000	0.00% 13.65%
03012		432,531	500,000	500,000	500,000	500,000	13.49%
	Major Project - BPACC						
B9538	Weld Theatre	0	130,000	130,000	130,000	130,000	100.00%
B9591 B9623	Performing Arts Convention Centre BPACC - Construction	0 5,212,810	18,420,297 0	18,420,297 0	18,420,297 0	18,420,297 0	100.00%
B9624	BPACC - Contingency	7,899	0	0	0	0	0.00%
B9626	BPACC - Design of Structure / Professional Fees	461,253	0	0	0	0	0.00%
B9628	BPACC - Utility Costs	1,003	18,550,297	18,550,297	18,550,297	18,550,297	0.00% 69.36%
	Buildings (Other)	5,682,964	18,550,297	18,550,297	18,550,297	18,550,297	09.30%
B9200	Mosquito Control Storage Shed	1,210	95,000	95,000	95,000	95,000	98.73%
B9300	Aged Housing Capital Improvements - Winderlup	47,006	81,200	81,200	81,200	81,200	42.11%
B9301 B9302	Aged Housing Capital Improvements - Harris Road Aged Housing Capital Improvements - Winderlup Court (City)	2,662 8,351	73,000 81,600	73,000 81,600	73,000 81,600	73,000 81,600	96.35% 89.77%
B9302	Aged Housing Capital Improvements - Windertup Court (City)	0,331	81,600	81,600	81,600	81,600	09.77%
B9407	Busselton Senior Citizens	114,966	111,750	111,750	111,750	111,750	-2.88%
B9596	GLC Building Improvements	95,846	285,150	285,150	285,150	285,150	66.39%
B9605 B9608	Energy Efficiency Initiatives (Various Buildings Demolition Allocation (Various Buildings)	161,818 24,109	187,100 25,000	187,100 25,000	187,100 25,000	187,100 25,000	13.51% 3.56%
B9610	Old Butter Factory	17,991	6,000	6,000	6,000	6,000	-199.85%
B9611	Smiths Beach New Public Toilet	1,755	250,000	250,000	250,000	250,000	99.30%
B9612	Churchill Park Renew Sports Lights	144,597	332,850	212,850	332,850	212,850	56.56%
B9613 B9615	CCTV Installation Naturaliste Community Centre AMP	29,921 (495)	50,000 72,000	50,000 72,000	50,000 72,000	50,000 72,000	40.16% 100.69%
B9616	Buildings Asset Management Plan High Use Allocation	61,236	150,000	150,000	150,000	150,000	59.18%
B9617	Buildings AMP Renewal Allocation - Meelup Ablution	70,297	200,000	200,000	200,000	200,000	64.85%
B9619	Railway House Public Ablution Improvements	15,822	14,000	14,000	14,000	14,000	-13.01%
B9620 B9621	YCAB/ SLSC Improvements Bovell Construction of Changerooms	12,914 17,606	19,000 90,000	19,000 90,000	19,000 90,000	19,000 90,000	32.03% 80.44%
B9622	Dunsborough Youth Centre Building Construction	70,927	80,000	80,000	80,000	80,000	11.34%
B9711	Busselton Airport - Building	5,629	12,200	12,200	12,200	12,200	53.86%
B9717	Airport Construction, Existing Terminal Upgrade	39,670 0	46,485	82,450	46,485	82,450	14.66%
B9720 B9808	BMRA Hangars Busselton Jetty Tourist Park Upgrade	4,314	210,000 50,000	210,000 50,000	210,000 50,000	210,000 50,000	100.00% 91.37%
		948,150	2,522,335	2,438,300	2,522,335	2,438,300	62.41%
	Total Buildings	7,078,870	22,872,632	22,788,597	22,872,632	22,788,597	69.05%
	Plant & Equipment						
10250	Information & Communication Technology Services	0	40,000	40,000	40,000	40,000	100.00%
10372 10380	Dunsborough Cemetery Busselton Library	2,727 31,805	20,000 40,000	20,000 40,000	20,000 40,000	20,000 40,000	86.36% 20.49%
10540	Recreation Administration	39,931	40,000	40,000	40,000	40,000	0.17%
10610	Property Services Administration	36,082	35,000	35,000	35,000	35,000	-3.09%
10630	Economic and Business Development Administration	0	75,000	75,000	75,000	75,000	100.00%
10810 10830	Statutory Planning Environmental Management Administration	34,807 34,507	35,000 35,000	35,000 35,000	35,000 35,000	35,000 35,000	0.55% 1.41%
10920	Environmental Health Services Administration	0	40,000	40,000	40,000	40,000	100.00%
10950	Animal Control	0	50,000	50,000	50,000	50,000	100.00%
11000	Engineering & Works Services Support	50,332	50,000	50,000	50,000	50,000	-0.66%
11101 11107	Engineering Services Administration Engineering Services Design	0 69,015	35,000 185,000	35,000 185,000	35,000 185,000	35,000 185,000	100.00% 62.69%
11151	Airport Operations	09,015	15,000	15,000	15,000	15,000	100.00%
11202	Building Facilities - Weather Station Installations	10,280	20,000	0	20,000	0	48.60%
11401	Depot Workshop	0	10,000	10,000	10,000	10,000	100.00%
11402 11403	Plant Purchases (P10) Plant Purchases (P11)	420,639 141,086	896,000 579,000	896,000 579,000	896,000 579,000	896,000 579,000	53.05% 75.63%
11403	Plant Purchases (P11) Plant Purchases (P12)	88,453	515,000	515,000	515,000	515,000	75.63% 82.82%
11407	P&E - P&G Smart Technologies	88,141	100,000	100,000	100,000	100,000	11.86%
11500	Operations Services Administration	39,931	75,000	75,000	75,000	75,000	46.76%
12602	Busselton CBD Maintenance	9,079	0	0	0	0	0.00%

Financial Activity Statements - June 2022

3 August 2022

City of Busselton Capital Construction & Acquisition Report Property, Plant & Equipment, Infrastructure Year to date as at 30 June 2022

	Description	2020/ 21 Actual	2020/21 Amended Budget YTD	2020/21 Original Budget YTD	2020/21 Amended Budget	2020/21 Original Budget	2020/21 Budget YTD Variance
G0013	Domestic Organics Collections (FOGO)	30,083 1,126,898	2,890,000	2,870,000	2,890,000	2,870,000	0.00% 61.01%
	Furniture & Office Equipment						
10250	Information & Communication Technology Services	221,955	441,800	441,800	441,800	441,800	49.76%
10380 10558	Busselton Library Events	24,228	21,150 200,000	21,150 200,000	21,150 200,000	21,150 200,000	-14.55% 100.00%
10590	Naturaliste Community Centre	26,654	60,000	60,000	60,000	60,000	55.58%
10591	Geographe Leisure Centre	11,840	30,000	30,000	30,000	30,000	60.53%
10625	Art Geo Administration	10,000	10,000	10,000	10,000	10,000	0.00%
10900	Cultural Planning	11,722	50,968	25,400	50,968	25,400	77.00%
11107 B1000	Engineering Services Design Administration Building- 2-16 Southern Drive	73,211 6,104	14,000	0 14,000	0 14,000	0 14,000	0.00% 56.40%
B1350	Churchill Park- Other Buildings	0,104	26,450	26,450	26,450	26,450	100.00%
B1450	Depot Building-Busselton	19,844	0	0	0	0	0.00%
G0031	Dunsborough Waste Facility	405,559	0 854,368	828,800	<u>0</u> 854,368	828,800	0.00% 52.53%
	Sub-Total Property, Plant & Equipment	8,611,326	26,667,000	26,537,397	26,667,000	26,537,397	67.71%
>> Infrast	ructure						
	Roads						
S0026	Payne Road	22,350	30,000	30,000	30,000	30,000	25.50%
S0048 S0070	Bussell Highway Peel & Queen Street Roundabout Service Relocation	616,954 995,137	1,197,100 990,500	1,197,100 610,500	1,197,100 990,500	1,197,100 610,500	48.46% -0.47%
50070	Kaloorup Road - Reconstruct and Seal Shoulders	104,491	130,300	130,300	130,300	130,300	19.81%
S0076	Kaloorup Road (Stage 1)	585,682	979,550	979,550	979,550	979,550	40.21%
S0077	Ludlow-Hithergreen Stage 2 Reconstruct & Widen	204,963	203,364	360,000	203,364	360,000	-0.79%
S0078	Sugarloaf Road	454,490	1,206,000	1,206,000	1,206,000	1,206,000	62.31%
S0321	Yoongarillup Road - Second Coat Seal	52,459	100,000	100,000	100,000	100,000	47.54%
S0328 S0329	Wonnerup South Road Second Coat Seal Georgette Street Reconstruction	153 (3,641)	0	0	0	0	-100.00% -100.00%
S0330	Hakea Way Asphalt Overlay	(1,313)	0	0	0	0	-100.00%
S0331	Barracks Drive Spray Seal	67,256	130,980	130,980	130,980	130,980	48.65%
S0332	Inlet Drive Spray Seal	16,274	47,000	47,000	47,000	47,000	65.38%
S0333	Chapman Crescent Spray Seal	26,583	78,000	78,000	78,000	78,000	65.92%
S0334 S0335	Chapman Hill Road Kaloorup Road	1,114,346 420,400	1,496,000 481,900	1,496,000 481,900	1,496,000 481,900	1,496,000 481,900	25.51% 12.76%
S0336	Wildwood Road	1,801,617	1,875,500	1,875,500	1,875,500	1,875,500	3.94%
T0020	Capel Tutunup Road	16,205	0	0	0	0	-100.00%
V0007	Causeway Road - Molloy Street Intersection	5,416	375,000	375,000	375,000	375,000	98.56%
W0006	Nuttman Road	17,450	0	0	0	0	-100.00%
W0067	Ford Road Reconstruct and Asphalt Overlay	38,087	0	0	0 57,000	0	-100.00%
W0075 W0114	Ludlow Hithergreen Road Wonnerup South Road	68,183 35,486	57,000 70,000	57,000 70,000	57,000 70,000	57,000 70,000	-19.62% 49.31%
W0121	Geographe Bay Road Quindalup	(8,284)	0,000	0,000	0	0	-100.00%
W0231	Carey Street - Asphalt Overlay & Kerb	10,586	0	0	0	0	-100.00%
W0246	Barnard Park East Foreshore Stage 2 Capital Works	402,988	403,000	403,000	403,000	403,000	0.00%
W0247	· · · · ·	2,445	0	0	0	0	-100.00%
W0254	·	(9,402)	0	0	0	0	-100.00%
W0258 W0264		(22,661) 2,390	20,350	20,350	20,350	20,350	-100.00% 88.25%
W0265		406,460	236,000	236,000	236,000	236,000	-72.23%
W0266	Layman Road Pull Over Bay	(6,318)	0	0	0	0	-100.00%
W0267		69,191	30,250	30,250	30,250	30,250	-128.73%
W0268 W0269		459,323 147,662	804,000	804,000	804,000	804,000	42.87% -13.59%
W0269 W0270	Dunsborough Lakes Drive Asphalt Overlay Geographe Bay Road (Mann Street End) Asphalt Overlay	216,343	130,000 259,000	130,000 259,000	130,000 259,000	130,000 259,000	-13.59% 16.47%
W0271	Gifford Road Reconstruction	222,947	334,000	334,000	334,000	334,000	33.25%
W0273	Monaghans Way Asphalt Overlay	125,453	124,500	124,500	124,500	124,500	-0.77%
	Rendezvous Road Spray Seals	374,396	565,000	565,000	565,000	565,000	33.74%
	Sayers Street Asphalt Overlay	48,269	43,500	43,500	43,500	43,500	-10.96%
	Cape Naturaliste Road - School Warden Crossing Upgrade Commonage & Hayes Road instersection Safety works	52,230 2,049	60,000 41,000	60,000 41,000	60,000 41,000	60,000 41,000	12.95% 95.00%
	Florence Road Resheet	6,941	10,000	10,000	10,000	10,000	30.59%
	Hanaby Road Resheet	43,098	26,200	26,200	26,200	26,200	-64.49%
	Jacka Road Resheet	21,337	20,000	20,000	20,000	20,000	-6.68%
	Williamson Road Resheet	34,785	33,000	33,000	33,000	33,000	-5.41%
	Wilyabrup Road Resheet	99,236	79,000	79,000	79,000	79,000	-25.62%
	Haag Road Resheet Peel Terrace Butter Factory Pedestrian Refuge Construction	74,871 27,026	79,800 0	79,800 0	79,800 0	79,800 0	6.18% -100.00%
		9,462,386	12,746,794	12,523,430	12,746,794	12,523,430	25.77%
A0001	Bridges Kaloorup Road Bridge 3380	0	39,000	0	39,000		100.00%
A0001	reacon of magnetical actions and actions of the second of	U	39,000	U	39,000	0	100.00%

City of Busselton Capital Construction & Acquisition Report Property, Plant & Equipment, Infrastructure Year to date as at 30 June 2022

			2020/24	2020/24	2020/24	2020/24	2020/24
	Description	2020/21	2020/21 Amended	2020/21 Original	2020/21 Amended	2020/21 Original	2020/21 Budget YTD
		Actual	Budget YTD	Budget YTD	Budget	Budget	Variance
A0006	Roy Road - Bridge Construction - Bridge 3373A	0	87,000	87,000	87,000	87,000	100.00%
A0008	Layman Road Bridge - 3438	0	234,000	234,000	234,000	234,000	100.00%
A0014	Bussell Highway - 0241	744,000	744,000	744,000	744,000	744,000	0.00%
A0022	Yallingup Beach Road Bridge - 3347	700	700,000	700,000	700,000	700,000	99.90%
A0023	Kaloorup Road Bridge - 3381	1,940	936,000	975,000	936,000	975,000	99.79%
A0024 A0025	Boallia Road Bridge - 4854 Tuart Drive Bridge 0238	0 511,847	1,009,000 3,010,989	1,009,000 3,010,989	1,009,000 3,010,989	1,009,000 3,010,989	100.00% 83.00%
A0025	Gale Road Bridge 3408A	0	90,000	90,000	90,000	90,000	100.00%
AUUZU	oute floud bridge 3-1004	1,258,487	6,849,989	6,849,989	6,849,989	6,849,989	81.63%
	<u>Car Parks</u>						
C0043	Administration Building Carpark	50,737	33,000	33,000	33,000	33,000	-53.75%
C0044	Meelup Coastal Nodes - Carpark upgrade	(2,752)	0	0	0	0	0.00%
C0047 C0050	Dunsborough Town Centre Carparking Forth Street Groyne Carpark - Formalise and Seal	33,289 0	240,000 53,450	240,000 53,450	240,000 53,450	240,000 53,450	86.13% 100.00%
C0053	Car Parking - Rear of Hotel Site 1	16,536	33,850	33,850	33,850	33,850	51.15%
C0054	Barnard East Car Parking	104,950	104,950	104,950	104,950	104,950	0.00%
C0055	Barnard Park East Foreshore Car Parking	292,350	292,350	292,350	292,350	292,350	0.00%
C0056	Hotel Site 2 Carpark	720	230,000	230,000	230,000	230,000	99.69%
C0064	Dunsborough Lakes Sporting Precinct (Stage 1) - Carparking,	616,628	800,000	800,000	800,000	800,000	22.92%
C0065	Meelup Coastal Parking & Landscaping	73,406	173,000	173,000	173,000	173,000	57.57%
	Footpath and Cycloways	1,185,864	1,960,600	1,960,600	1,960,600	1,960,600	39.52%
F0067	Footpath and Cycleways Beach Road Dunsborough Footpath	10,395	0	0	0	0	0.00%
F0089	Barnard East Footpaths	89,050	89,050	89,050	89,050	89,050	0.00%
F0090	DAIP - Disability Access	15,941	17,000	17,000	17,000	17,000	6.23%
F0094	Georgette Street	(7,792)	12,950	12,950	12,950	12,950	160.17%
F0096	Stanley Place	(20,710)	0	0	0	0	0.00%
F0098	Dunsborough Centennial Park Project	616	100,000	100,000	100,000	100,000	99.38%
F0100	Busselton Foreshore Improvements	38,851	39,650	39,650	39,650	39,650	2.02% 85.20%
F0102 F0103	Busselton CBD Footpath Renewal Carey Street Footpath Construction	74,001 169,785	500,000 220,000	500,000 220,000	500,000 220,000	500,000 220,000	22.82%
F0104	Ridgeway Drive Footpath Construction	2,400	0	0	0	0	0.00%
F0105	End of Trip Footpath Construction	11,211	10,000	10,000	10,000	10,000	-12.11%
F0106	Wayfinding Signage - Footpath & Cycleways	15,042	12,000	12,000	12,000	12,000	-25.35%
F0107	Arnup Drive Footpath Construction	328	70,000	70,000	70,000	70,000	99.53%
F0108	Backhouse / Falkingham Footpath Construction	10,303	8,000	8,000	8,000	8,000	-28.79%
F0109	Joseph Drive Footpath Construction	15,495	20,000	20,000	20,000	20,000	22.52%
F0110 F0111	Sloan Drive Footpath Cook Street Footpath	81,704 15,651	94,500 33,250	94,500 33,250	94,500 33,250	94,500 33,250	13.54% 52.93%
F0112	Causeway Road Shared Path	2,545	197,000	197,000	197,000	197,000	98.71%
F1022	Buayanyup Drain Shared Path	471,354	520,800	520,800	520,800	520,800	9.49%
	Padra Candana and Passana	996,171	1,944,200	1,944,200	1,944,200	1,944,200	48.76%
	Parks, Gardens and Reserves Bussleton Jetty						
C3497	Busselton Jetty - Capital Expenditure	99,930	817,550	817,550	817,550	817,550	87.78%
		99,930	817,550	817,550	817,550	817,550	87.78%
	Coastal & Boating						
C0311	Stinger Control	12,616	45,000	45,000	45,000	45,000	71.96%
C2512	Sand Re-Nourishment	0	0	100,000	0	100,000	0.00%
C1511	RBFS Various Grant Applications	0	31,800	31,800	31,800	31,800	100.00%
C2530 C2532	Coastal Structures (West Busselton Seawall - Stage 2) Coastal Adaptation: Mitigation of Coastal Flooding (Drain M)	609,183 44,600	410,000 200,000	410,000 200,000	410,000 200,000	410,000 200,000	-48.58% 77.70%
C2533	Coastal Adaptation: Forth St (Stage 2)	6,761	430,000	430,000	430,000	430,000	98.43%
	,	673,160	1,116,800	1,216,800	1,116,800	1,216,800	39.72%
	Waste Services						
C2006	Depot Washdown Facility Upgrades	5,800	82,500	82,500	82,500	82,500	92.97%
C3474	Regional Waste Hub Development	0	50,000	50,000	50,000	50,000	100.00%
C3479	Vidler Road Waste Site Capital Improvements	21,045	50,000	50,000	50,000	50,000	57.91%
	Transfer Station Development Liquid Waste Pond Renewal Works	41,625 409.599	200,000 410,000	200,000 410,000	200,000 410,000	200,000 410,000	79.19%
C3491		403,339	1,000,000	1,000,000	1,000,000	1,000,000	100.00%
C3492	City Lined Landfill Stage 2 - Preliminary Works	542,547	500,000	500,000	500,000	500,000	-8.51%
		1,020,616	2,292,500	2,292,500	2,292,500	2,292,500	55.48%
	Townscape & Vasse River						
C1006	Townscape Street Furniture Replacement - Dunsborough	0	0	15,000	0	15,000	0.00%
C1012	Townscape Street Furniture Replacement - Busselton	61.003	1.057.567	10,000	1.057.567	10,000	0.00%
C1026 C3130	Townscape Works Dunsborough Vasse Birchfields Bore	61,003 3,025	1,057,567	1,057,567	1,057,567 0	1,057,567	94.23%
C3166	Vasse River Foreshore - Bridge to Bridge	3,548	28,000	28,000	28,000	28,000	87.33%
C3238	Vasse River - General Upgrade	0	28,500	28,500	28,500	28,500	100.00%
C3243	Vasse River - Ongoing Restoration of River Habitat	0	0	640,000	0	640,000	0.00%
		67,577	1,114,067	1,779,067	1,114,067	1,779,067	93.93%
	Other P&G Infrastructure						
C1605	Busselton Cemetery Infrastructure Upgrades	24,574	40,000	40,000	40,000	40,000	38.56%
C1609	Pioneer Cemetery - Implement Conservation Plan	5,411	20,000	20,000	20,000	20,000	72.94%

City of Busselton Capital Construction & Acquisition Report Property, Plant & Equipment, Infrastructure Year to date as at 30 June 2022

Color Colo		Description	2020/ 21 Actual	2020/21 Amended Budget YTD	2020/21 Original Budget YTD	2020/21 Amended Budget	2020/21 Original Budget	2020/21 Budget YTD Variance
Care								100.00%
Section Part Part			_					0.00%
Section Processing Proces								
Common C			,					0.00%
1312 20 1822 20 1822				-		-		4.55%
Alsa to Trails - Continuation of implementation Plan 11,756 100,000 100,000 100,000 100,000 0.00	C3048		9,586	10,000	10,000	10,000	10,000	4.14%
Color Colo			,					14.72%
Nades Sall Program								88.24%
California Cal				-	-	-		
Carlos Circles Wickest Renewal 7,346 15,000 15,000 15,000 50,								
Same SAR Area General Improvements to the Area 78,388 56,000 56,000 65,000								2011011
Carpoon Provemes SAA Paras General Improvements to the Area 22,013 21,550								-20.60%
Carpon Port Geographe General Improvements Forebroe 20,483 50,875								68.39%
Landscaping - Old Bussehort Femis Club Ste 1,352) 0								-2.15%
Samara Esst Underground Power 15,792 158,300 158,300 158,300 158,300 158,000 150 0.00 0	C3203	Port Geographe General Improvements/ Foreshore	20,483	50,875	50,875	50,875	50,875	59.74%
Samara S								0.00%
MeBride Park - POS Upgrade 1,864 1,850 1,850 1,850 0.70 0.								1.58%
1211 Tulloh St. (Geographe Bay Road) - POS Upgrade 2.11 0								0.00%
Seista Park - Beach Acesss - POS Upgrade 2,111		1,0			_,			
Ca2131 Cabarita Road - POS Upgrade 18,150 28,150 7,00 C3214 Kingsford Road - POS Upgrade 184,250 181,450			,					
Mingsford Road - POS Upgrade 143,263 181,450 181,450 181,450 181,450 181,450 181,450 181,450 181,250 181								7.02%
Mansh Way - POS Upgrade 148,138 161,850				,			,	21.05%
1907 1916 1907 1916			,			,		8.47%
Ca218 Dolphin Road - POS Upgrade 142.997 86,100 86,100 86,100 86,100 50,00 55,00 5	C3216		190,721			161,650		-17.98%
Singfish Costello - POS Upgrade 38,628 86,300 86,300 86,300 86,300 55,24	C3217	Limestone Quarry - POS Upgrade	140,457	161,650	161,650	161,650	161,650	13.11%
Carpo Cuindalup Old Tennis Courts Site - POS Upgrade 56,880 48,700 1,486,900 1				,	,	,	,	-66.08%
Sub-Total Infrastructure 1,474,979 1,486,900 1,486,900 1,486,900 1,486,900 1,486,900 1,486,900 1,000				,	,	,	,	55.24%
Ca225								-16.80%
Ca225								
Mitchell Park Upgrade 798,830 836,300			_				,	
Samana Park East Foreshore Landscaping 1,016,887 1,005,100 351,100 1,005,100 150,000								4.48%
Hotel Site 2 Landscaping 0 150,000 150,000 150,000 150,000 150,000 150,000 150,000 150,000 150,000 100,000 -0.82 17/19310 10,000 10,000 10,000 -0.82 17/19310 10,000 10,000 10,000 -0.82 10,000 10,000 10,000 -0.82 10,000 10,000 10,000 10,000 -0.82 10,000 10,000 10,000 10,000 -0.82 10,000								-1.17%
Sample S	C3229							100.00%
C3235 Eastern Link Landscaping 221,142 224,750 224,750 224,750 224,750 1.61 C3236 Dunsborough Foreshore Lighting 14,565 14,750 20,750 14,750 20,750 1.26 C3237 King Street Landscaping Stage 2 6,900 6,900 6,900 6,900 6,900 6,900 6,900 C3239 Foreshore Busselton - High Street to Carey Street 0 0 0 20,000 0 20,000 C3240 Foreshore Pallingup Capital 0 0 0 0,000 0 0,000 C3240 Dunsborough Lakes Sporting Precinct - Outdoor Courts 541,613 650,000 650,000 650,000 650,000 650,000 10,000 C3240 Dunsborough Lakes Sporting Precinct - Outdoor Courts 139,932 210,000 210,000 210,000 210,000 33.37 C3246 Bovell - Connection of Services 139,932 210,000 210,000 210,000 210,000 30,000 C3248 Beach Shower Morgan Street, Geographe 6,029 7,500 7,500 7,500 7,500 7,500 C3246 Beach Shower Morgan Street, Geographe 6,029 7,500 15,000 15,000 15,000 C3246 Aged Housing Infrastructure (Upgrade) 0 15,000 15,000 15,000 15,000 C3246 Beach Shower Morgan Street, Geographe 6,029 7,500 7,500 7,500 7,500 7,500 C3247 King Street POS Shower (inc Dog Shower) 7,416,307 8,929,925 8,476,925 8,929,925 8,476,925 16.95	C3232	Irrigation Renewal	20,164	20,000	20,000	20,000	20,000	-0.82%
C3236 Dunsborough Foreshore Lighting 14,565 14,750 20,750 14,750 20,750 1.26	C3233	Allan Street Cycleway Lighting	19,730	10,000	10,000	10,000	10,000	-97.30%
Signature Casa Ca								1.61%
Foreshore Busselton - High Street to Carey Street						,		1.26%
Foreshore Yallingup Capital 0 0 10,000 200,000 10,000 200,000 100,000 200,000 100,000 200,000 100,000 200,000 100,000 200,000 100,000 200,000 100,000 200,000 100,000 200,000 100,000 200,000 100,000 200,000 100,000 200,000 100,000 200,000 100,000 200,000 100,000 200,000 100,000 200,000 100,000 200,000 100,000 200,000 100,000 200,000 100,000 200,000 100,000 200,								
C3241 Outdoor Spaces (Gen cap alloc for courts, flood lights etc.) 0 100,000 200,000 100,000 200,000 100,000 200,000 100,000 200,000 100,000 200,000 100,000 200,000 100,000 200,000 100,000 200,000 106,67 20246 80edle Connection of Services 139,932 210,000 210,000 210,000 210,000 210,000 230,000 33,737 23247 King Street POS Shower (Inc Dog Shower) 0 5,000 5,000 5,000 5,000 5,000 100,000 232,000			-	-		-		
C3244 Dunsborough Lakes Sporting Precinct - Outdoor Courts S41,613 650,000 650,000 650,000 650,000 16.67 C3246 Bovell - Connection of Services 139,932 210,000 210,000 210,000 210,000 33.37 C3247 King Street POS Shower (Inc Dog Shower) 0 5,000 5,000 5,000 5,000 5,000 5,000 C3248 Beach Shower Morgan Street, Geographe 6,029 7,500 7,500 7,500 7,500 C3246 Beach Shower Morgan Street, Geographe 0 15,000 15,000 15,000 15,000 C3247 Aged Housing Infrastructure (Upgrade) 0 15,000 15,000 15,000 15,000 C3248 Beach Shower Morgan Street, Geographe 0 15,000 15,000 15,000 15,000 C3249 Aged Housing Infrastructure (Upgrade) 0 15,000 15,000 15,000 C3240 Aged Housing Infrastructure (Upgrade) 0 15,000 15,000 C3241 Aged Housing Infrastructure (Upgrade) 0 15,000 15,000 C3242 Aged Housing Infrastructure (Upgrade) 0 15,000 15,000 C3243 Aged Housing Infrastructure (Upgrade) 0 15,000 C3244 Aged Housing Infrastructure (Upgrade) 0 15,000 C3245 Aged Housing Infrastructure (Upgrade) 0 14,270,842 C3246 Aged Housing Infrastructure (Upgrade) 0 14,270,842 C3247 Aged Housing Infrastructure (Upgrade) 0 14,270,842 C3248 Aged Housing Infrastructure (Upgrade) 0 14,582,842 C3249 Aged Housing Infrastructure (Upgrade) 0 14,582,842 C3240 Aged Housing Infrastructure (Upgrade) 0 14,582,842 C3241 Aged Housing Infrastructure (Upgrade) 0 14,582,842 C3240 Aged Housing Infrastructure (Upgrade) 0 14,582,842 C3240 Aged Housing Infrastructure (Upgrade) 0 14,582,842 C3240 0 14,582,842						-		
Sub-Total Parks Sub-Total Infrastructure S								16.67%
C3247 King Street POS Shower (inc Dog Shower) 0 5,000 5,000 5,000 5,000 5,000 100.00 C3248 Beach Shower Morgan Street, Geographe 6,029 7,500 7,500 7,500 7,500 19.61 C3451 Aged Housing Infrastructure (Upgrade) 0 15,000 15,000 15,000 15,000 100.00 Sub-Total Parks, Gardens & Reserves 9,277,590 14,270,842 14,582,842 14,270,842 14,582,842 34.99 Drainage Doors Busselton LIA - Geocatch Drain Partnership WSUD Improvements 22,923 30,000 30,000 30,000 30,000 30,000 23.59 Carey Street Drainage Upgrade 320,770 281,605<			0.12,020	,		,	,	33.37%
C3248 Beach Shower Morgan Street, Geographe 6,029 7,500 7,500 7,500 7,500 7,500 19.61	C3247							100.00%
Name	C3248		6,029		7,500		7,500	19.61%
Sub-Total Parks, Gardens & Reserves 9,277,590 14,270,842 14,582,842 14,270,842 14,582,842 34.99	C3451	Aged Housing Infrastructure (Upgrade)	0	15,000	15,000	15,000	15,000	100.00%
Drainage Drainage			7,416,307	8,929,925	8,476,925	8,929,925	8,476,925	16.95%
D009 Busselton LIA - Geocatch Drain Partnership WSUD Improvements 22,923 30,000 30,000 30,000 30,000 23.59		·	9,277,590	14,270,842	14,582,842	14,270,842	14,582,842	34.99%
DD02 Carey Street Drainage Upgrade 320,770 281,605 281,605 281,605 281,605 -13.91 Airport Industrial Parks C6010 Airport Fencing Works 26,115 23,235	D0009	_	22,923	30,000	30,000	30,000	30,000	23.59%
Airport Industrial Parks	D0025	Carey Street Drainage Upgrade	320,770	281,605	281,605	281,605	281,605	-13.91%
C6010 Alrport Fencing Works 26,115 23,235 23,235 23,235 23,235 -12.40 C6087 Alrport Construction Stage 2, Landside Civils & Services Inf 26,857 27,372 88,600 27,372 88,600 1.88 C6091 Airport Construction Stage 2, Noise Management Plan 0 213,377 50,000 213,377 50,000 100,00 C6099 Airport Development - Project Expenses 45,985 101,100 0 101,100 0 54,51 98,958 365,084 161,835 365,084 161,835 365,084 161,835 72.89		Airnort Industrial Parks	343,693	311,605	311,605	311,605	311,605	-10.30%
C6087 Airport Construction Stage 2, Landside Civils & Services Inf 26,857 27,372 88,600 27,372 88,600 1.88 C6091 Airport Construction Stage 2, Noise Management Plan 0 213,377 50,000 213,377 50,000 101,000 0 0 101,100 0 0 101,100 0 0 101,100 0 0 54,51 36,984 161,835 365,084 161,835 72,89 Sub-Total Infrastructure 22,623,149 38,449,114 38,334,501 38,449,114 38,334,501 38,449,114 38,334,501 41.16	C6010		26.115	23.235	23.235	23.235	23,235	-12.40%
C6091 Alrjoort Construction Stage 2, Noise Management Plan 0 213,377 50,000 213,377 50,000 100,000 C6099 Airjoort Development - Project Expenses 45,985 101,100 0 101,100 0 54,51 98,958 365,084 161,835 365,084 161,835 72.89 Sub-Total Infrastructure 22,623,149 38,449,114 38,334,501 38,449,114 38,334,501 41.16			,		,	,	,	1.88%
C6099 Airport Development - Project Expenses 45,985 101,100 0 101,100 0 54.51 98,958 365,084 161,835 365,084 161,835 72.89 Sub-Total Infrastructure 22,623,149 38,449,114 38,334,501 38,449,114 38,334,501 41.16							,	100.00%
98,958 365,084 161,835 365,084 161,835 72.89 Sub-Total Infrastructure 22,623,149 38,449,114 38,334,501 38,449,114 38,334,501 38,3449,114	C6099		45,985					54.51%
			98,958		161,835		161,835	72.89%
Grand Total - Capital Acquisitions 31,234,475 65,116,114 64,871,898 65,116,114 64,871,898 52.03		Sub-Total Infrastructure	22,623,149	38,449,114	38,334,501	38,449,114	38,334,501	41.16%
		Grand Total - Capital Acquisitions	31,234,475	65,116,114	64,871,898	65,116,114	64,871,898	52.03%

Financial Activity Statements - June 2022

3 August 2022

City of Busselton

Reserves Movement Report

For The Period Ending 30 June 2022

		2021/2022 Actual	2021/2022 Amended Budget	2021/2022 Original Budget	2021/2022	2021/2022 Original	2020/2021 Actual		
		Actual	Amended Budget YTD	YTD	Amended Budget	Budget	Actual		
		\$	\$	\$	\$	\$	\$		
100	Airport Infrastructure Renewal and Replacement Reserve								
	Accumulated Reserves at Start of Year	1,471,766.45	1,471,766,45	1,471,766.45	1,471,766.45	1.471.766.45	1.712.272.40		
	Interest transfer to Reserves	5,249.25	2,928.00	2,928.00	2,928.00	2,928.00	10,393.54		
	Transfer from Muni	0.00	0.00	0.00	0.00	0.00	1,377.6		
	Transfer to Muni	(217,201.04)	(435,150.00)	(435,150.00)	(435,150.00)	(435,150.00)	(252,277.17		
		1,259,814.66	1,039,544.45	1,039,544.45	1,039,544.45	1,039,544.45	1,471,766.4		
136	Airport Marketing and Incentive Reserve								
	Accumulated Reserves at Start of Year	5,287,407.24	5,287,407.24	5,287,407.24	5,287,407.24	5,287,407.24	4,073,790.6		
	Interest transfer to Reserves	22,547.76	10,519.00	10,519.00	10,519.00	10,519.00	26,202.80		
	Transfer from Muni Transfer to Muni	1,621,456.02 (545,512.83)	960,649.00 (2,350,000.00)	960,649.00 (2,350,000.00)	960,649.00 (2,350,000.00)	960,649.00 (2,350,000.00)	1,187,413.8		
	transfer to Muni								
		6,385,898.19	3,908,575.24	3,908,575.24	3,908,575.24	3,908,575.24	5,287,407.2		
143	Airport Noise Mitigation Reserve								
	Accumulated Reserves at Start of Year	796,147.75	796,147.75	796,147.75	796,147.75	796,147.75	904,896.43		
	Interest transfer to Reserves	2,684.92	1,585.00	1,585.00	1,585.00	1,585.00	5,553.88		
	Transfer to Muni	(115,139.08)	(361,927.00)	(198,550.00)	(361,927.00)	(198,550.00)	(114,302.56		
		683,693.59	435,805.75	599,182.75	435,805.75	599,182.75	796,147.75		
147	Airport Development Reserve								
	Accumulated Reserves at Start of Year	0.00	0.00	0.00	0.00	0.00	1,576.71		
	Interest transfer to Reserves	0.00	0.00	0.00	0.00	0.00	(199.03)		
	Transfer to Muni	0.00	0.00	0.00	0.00	0.00	(1,377.68		
		0.00	0.00	0.00	0.00	0.00	0.00		
148	Airport Existing Terminal Building Reserve								
	Accumulated Reserves at Start of Year	206,250.11	206,250.11	206,250.11	206,250.11	206,250.11	122,795,41		
	Interest transfer to Reserves	1,047.52	411.00	411.00	411.00	411.00	1,176.70		
	Transfer from Muni	121,456.00	121,456.00	121,456.00	121,456.00	121,456.00	82,278.00		
	Transfer to Muni	(5,629.09)	(12,200.00)	(12,200.00)	(12,200.00)	(12,200.00)	0.00		
		323,124.54	315,917.11	315,917.11	315,917.11	315,917.11	206,250.11		
106	Building Asset Renewal Reserve - General Building	s							
	Accumulated Reserves at Start of Year	2,093,333.64	2,093,333.64	2,093,333.64	2,093,333.64	2,093,333.64	1,483,242.45		
	Interest transfer to Reserves	9,708.62	4,163.00	4,163.00	4,163.00	4,163.00	9,568.91		
	Transfer from Muni Transfer to Muni	802,982.00 (214,571.48)	802,982.00	802,982.00	802,982.00	802,982.00 (871,000.00)	1,037,148.00		
	Transfer to Muni								
			(871,000.00)	(871,000.00)	(871,000.00)	,,,			
		2,691,452.78	2,029,478.64	2,029,478.64	2,029,478.64	2,029,478.64			
104	Barnard Park Sports Pavilion Building Reserve					,,,			
404	Accumulated Reserves at Start of Year	2,691,452.78	2,029,478.64	2,029,478.64	2,029,478.64	2,029,478.64	2,093,333.64 41,352.43		
404	Accumulated Reserves at Start of Year Interest transfer to Reserves	2,691,452.78 71,950.91 345.60	71,950.91 142.00	2,029,478.64 71,950.91 142.00	2,029,478.64 71,950.91 142.00	2,029,478.64 71,950.91 142.00	2,093,333.64 41,352.43 372.48		
404	Accumulated Reserves at Start of Year Interest transfer to Reserves Transfer from Muni	2,691,452.78 71,950.91 345.60 33,693.00	71,950.91 142.00 33,693.00	71,950.91 142.00 33,693.00	2,029,478.64 71,950.91 142.00 33,693.00	2,029,478.64 71,950.91 142.00 33,693.00	2,093,333.64 41,352.4 372.44 30,226.00		
404	Accumulated Reserves at Start of Year Interest transfer to Reserves	2,691,452.78 71,950.91 345.60	71,950.91 142.00	2,029,478.64 71,950.91 142.00	2,029,478.64 71,950.91 142.00	2,029,478.64 71,950.91 142.00	2,093,333.64 41,352.43 372.44 30,226.00 0.00		
	Accumulated Reserves at Start of Year Interest transfer to Reserves Transfer from Muni Transfer to Muni	71,950.91 345.60 33,693.00 0.00	71,950.91 142.00 33,693.00 (12,500.00)	71,950.91 142.00 33,693.00 (12,500.00)	2,029,478.64 71,950.91 142.00 33,693.00 (12,500.00)	2,029,478.64 71,950.91 142.00 33,693.00 (12,500.00)	2,093,333.64 41,352.43 372.44 30,226.00 0.00		
	Accumulated Reserves at Start of Year Interest transfer to Reserves Transfer from Muni	71,950.91 345.60 33,693.00 0.00	71,950.91 142.00 33,693.00 (12,500.00)	71,950.91 142.00 33,693.00 (12,500.00)	2,029,478.64 71,950.91 142.00 33,693.00 (12,500.00)	2,029,478.64 71,950.91 142.00 33,693.00 (12,500.00)	2,093,333.64 41,352.4: 372.4! 30,226.00 0.00 71,950.9!		
	Accumulated Reserves at Start of Year Interest transfer to Reserves Transfer from Muni Transfer to Muni Railway House Building Reserve Accumulated Reserves at Start of Year	71,950.91 345.60 33,693.00 0.00 105,989.51	71,950,91 142,00 33,693,00 (12,500,00) 93,285,91	2,029,478.64 71,950.91 142.00 33,693.00 (12,500.00) 93,285.91	2,029,478.64 71,950.91 142.00 33,693.00 (12,500.00) 93,285.91	2,029,478.64 71,950.91 142.00 33,693.00 (12,500.00) 93,285.91	2,093,333.64 41,352.43 372.48 30,226.00 0.00 71,950.91		
	Accumulated Reserves at Start of Year Interest transfer to Reserves Transfer from Muni Transfer to Muni Railway House Building Reserve Accumulated Reserves at Start of Year Interest transfer to Reserves	71,950.91 345.60 33,693.00 0.00 105,989.51	71,950,91 142.00 33,693.00 (12,500.00) 93,285,91	71,950.91 142.00 33,693.00 (12,500.00) 93,285.91	2,029,478.64 71,950.91 142.00 33,693.00 (12,500.00) 93,285.91	2,029,478.64 71,950.91 142.00 33,693.00 (12,500.00) 93,285.91	2,093,333.64 41,352.43 372.46 30,226.00 71,950.91 36,854.54		
	Accumulated Reserves at Start of Year Interest transfer to Reserves Transfer from Muni Transfer to Muni Railway House Building Reserve Accumulated Reserves at Start of Year	71,950.91 345.60 33,693.00 0.00 105,989.51	71,950,91 142,00 33,693,00 (12,500,00) 93,285,91	2,029,478.64 71,950.91 142.00 33,693.00 (12,500.00) 93,285.91	2,029,478.64 71,950.91 142.00 33,693.00 (12,500.00) 93,285.91	2,029,478.64 71,950.91 142.00 33,693.00 (12,500.00) 93,285.91	2,093,333.64 41,352.43 372.44 30,226.00 0.00 71,950.91 36,854.54 303.28 19,635.00		
404	Accumulated Reserves at Start of Year Interest transfer to Reserves Transfer from Muni Transfer to Muni Railway House Building Reserve Accumulated Reserves at Start of Year Interest transfer to Reserves Transfer from Muni	71,950.91 345.60 33,693.00 0.00 105,989.51 56,792.82 229.92 21,887.00	71,950,91 142,00 33,693,00 (12,500,00) 93,285,91	71,950,91 142,00 33,693.00 (12,500,00) 93,285,91 56,792,82 114,00 21,887,00	71,950,91 142,00 33,693.00 (12,500.00) 93,285.91 56,792.82 114.00 21,887.00	2,029,478.64 71,950.91 142.00 33,693.00 (12,500.00) 93,285.91 56,792.82 114.00 21,887.00	(436,625.72) 2,093,333.64 41,352.43 372.48 30,226.00 0.00 71,950.91 36,854.54 303.28 19,635.00 0.00		

Financial Activity Statements - June 2022

City of Busselton

Reserves Movement Report

For The Period Ending 30 June 2022

		2021/2022 Actual	2021/2022 Amended Budget YTD	2021/2022 Original Budget YTD	2021/2022 Amended Budget	2021/2022 Original Budget	2020/2021 Actual
		\$	\$	\$	\$	\$	\$
406	Youth and Community Activities Building Reserve						
	Accumulated Reserves at Start of Year	123,843.84	123,843.84	123,843.84	123,843.84	123,843.84	80,356.10
	Interest transfer to Reserves	548.54	247.00	247.00	247.00	247.00	647.7
	Transfer from Muni	47,754.00	47,754.00	47,754.00	47,754.00	47,754.00	42,840.00
	Transfer to Muni	(13,988.66)	(30,000.00)	(30,000.00)	(30,000.00)	(30,000.00)	0.0
	-	158,157.72	141,844.84	141,844.84	141,844.84	141,844.84	123,843.8
107	Busselton Library Building Reserve						
	Accumulated Reserves at Start of Year	57,065.29	57,065.29	57,065.29	57,065.29	57,065.29	111,021.8
	Interest transfer to Reserves	300.52	114.00	114.00	114.00	114.00	347.4
	Transfer from Muni	57,063.00	57,063.00	57,063.00	57,063.00	57,063.00	45,696.0
	Transfer to Muni	(25,503.39)	(33,900.00)	(33,900.00)	(33,900.00)	(33,900.00)	(100,000.00
	-	88,925.42	80,342.29	80,342.29	80,342.29	80,342.29	57,065.2
131	Busselton Community Resource Centre Reserve						
	Accumulated Reserves at Start of Year	324,998.61	324,998.61	324,998.61	324,998.61	324,998.61	272,693.1
	Interest transfer to Reserves	1,401.25	646.00	646.00	646.00	646.00	2,011.1
	Transfer from Muni	96,305.00	96,305.00	96,305.00	96,305.00	96,305.00	86,394.0
	Transfer to Muni	0.00	(37,550.00)	(37,550.00)	(37,550.00)	(37,550.00)	(36,099.68
	-	422,704.86	384,399.61	384,399.61	384,399.61	384,399.61	324,998.6
108	Busselton Jetty Tourist Park Reserve						
		626.000.00	636,000,00	626.000.00		626.000.00	222 752 0
	Accumulated Reserves at Start of Year Interest transfer to Reserves	636,808.00 3,036.87	636,808.00 1,268.00	636,808.00 1,268.00	636,808.00 1,268.00	636,808.00 1,268.00	222,752.80 1,737.99
	Transfer from Muni	771,626.89	358,311.00	358,311.00	358,311.00	358,311.00	583,338.2
	Transfer to Muni	(170,367.64)	(216,050.00)	(216,050.00)	(216,050.00)	(216,050.00)	(171,021.00
	-	1,241,104.12	780,337.00	780,337.00	780,337.00	780,337.00	636,808.00
409	Geographe Leisure Centre Building (GLC) Reserve						
	Accumulated Reserves at Start of Year	119,033.99	119,033.99	119,033.99	119,033.99	119,033.99	615,084.29
	Interest transfer to Reserves	533.89	236.00	236.00	236.00	236.00	4,603.2
	Transfer from Muni	290,406.00	290,406.00	290,406.00	290,406.00	290,406.00	260,521.0
	Transfer to Muni	(95,845.68)	(285,150.00)	(285,150.00)	(285,150.00)	(285,150.00)	(761,174.54
		314,128.20	124,525.99	124,525.99	124,525.99	124,525.99	119,033.99
331	Joint Venture Aged Housing Reserve (Harris/ Winder	rlup)					
	Accumulated Reserves at Start of Year	1,363,306.16	1,363,306.16	1,363,306.16	1,363,306.16	1,363,306.16	1,237,306.7
	Interest transfer to Reserves	5,297.92	2,713.00	2,713.00	2,713.00	2,713.00	8,097.3
	Transfer from Muni Transfer to Muni	172,288.74 (49,667.53)	120,560.00 (169,200.00)	120,560.00 (169,200.00)	120,560.00 (169,200.00)	120,560.00 (169,200.00)	191,227.10 (73,325.04
	-	1,491,225.29	1,317,379.16	1,317,379.16	1,317,379.16	1,317,379.16	1,363,306.10
103	Winderlup Aged Housing Reserve (City Controlled)						
	Accumulated Reserves at Start of Year	292,717.53	292,717.53	292,717.53	292,717.53	292,717.53	212,935.3
	Interest transfer to Reserves Transfer from Muni	1,228.12 71,308.88	581.00 51,650.00	581.00 51,650.00	581.00 51,650.00	581.00 51,650.00	1,481.30 78,300.8
	Transfer from Muni Transfer to Muni	(8,350.95)	(81,600.00)	(81,600.00)	(81,600.00)	(81,600.00)	78,300.8
	-	356,903.58	263,348.53	263,348.53	263,348.53	263,348.53	292,717.5
410	Naturaliste Community Centre Building (NCC) Reserv	**					
.10							
	Accumulated Reserves at Start of Year	129,592.17	129,592.17	129,592.17	129,592.17	129,592.17	125,076.6
	Interest transfer to Reserves	592.52	258.00	258.00	258.00	258.00	1,002.00 59,708.00
	Transfer from Muni Transfer to Muni	66,558.00 (26,654.01)	66,558.00 (98,600.00)	66,558.00 (98,600.00)	66,558.00 (98,600.00)	66,558.00 (98,600.00)	59,708.00 (56,194.51
		170,088.68	97,808.17	97,808.17	97,808.17	97,808.17	129,592.17

Finance Committee

City of Busselton

Reserves Movement Report

For The Period Ending 30 June 2022

		2021/2022 Actual	2021/2022 Amended Budget YTD	2021/2022 Original Budget YTD	2021/2022 Amended Budget	2021/2022 Original Budget	2020/2021 Actual
411	Civic and Administration Building Reserve	\$	\$	\$	\$	\$	\$
	Accumulated Reserves at Start of Year Interest transfer to Reserves Transfer from Muni	670,358.97 2,474.23 340,379.00	670,358.97 1,333.00 340,379.00	670,358.97 1,333.00 340,379.00	670,358.97 1,333.00 340,379.00	670,358.97 1,333.00 340,379.00	429,689.17 3,732.82 282,000.00
	Transfer to Muni	(516,203.39) 	(615,000.00)	397,070.97	397,070.97	397,070.97	(45,063.02) 670,358.97
412	Vasse Sports Pavilion Building Reserve						
	Accumulated Reserves at Start of Year Interest transfer to Reserves	1,082.56 5.42	1,082.56 0.00	1,082.56 0.00	1,082.56 0.00	1,082.56 0.00	541.14 5.42
	Transfer from Muni	1,684.98	1,679.56	1,679.56	1,679.56	1,679.56	1,082.56
110	Jetty Maintenance Reserve						
110	Accumulated Reserves at Start of Year	5,682,363.59	5,682,363.59	5,682,363.59	5,682,363.59	5,682,363.59	5,239,342.58
	Interest transfer to Reserves Transfer from Muni	22,580.74 1,348,301.00	11,305.00 1,348,301.00	11,305.00 1,348,301.00	11,305.00 1,348,301.00	11,305.00 1,348,301.00	34,254.04 1,325,111.00
	Transfer to Muni	(732,944.44)	(4,221,890.00)	(4,221,890.00)	(4,221,890.00)	(4,221,890.00)	(916,344.03)
		6,320,300.89	2,820,079.59	2,820,079.59	2,820,079.59	2,820,079.59	5,682,363.59
150	Jetty Self Insurance Reserve						
	Accumulated Reserves at Start of Year Interest transfer to Reserves	495,086.35 2,011.12	495,086.35 983.00	495,086.35 983.00	495,086.35 983.00	495,086.35 983.00	432,198.16 2,888.19
	Transfer from Muni	76,313.00	76,313.00	76,313.00	76,313.00	76,313.00	60,000.00
		573,410.47	572,382.35	572,382.35	572,382.35	572,382.35	495,086.35
223	Road Asset Renewal Reserve						
	Accumulated Reserves at Start of Year Interest transfer to Reserves	1,317,210.02 7,232.99	1,317,210.02 2,620.00	1,317,210.02 2,620.00	1,317,210.02 2,620.00	1,317,210.02 2,620.00	1,597,128.65 12,920.05
	Transfer from Muni	3,653,058.00	3,653,058.00	3,653,058.00	3,653,058.00	3,653,058.00	3,501,790.00
	Transfer to Muni	(3,057,287.89)	(4,553,734.00)	(4,553,734.00)	(4,553,734.00)	(4,553,734.00)	1,317,210.02
			120,22 112	,		,	_,,
224	Footpath/ Cycle Ways Reserve						
	Accumulated Reserves at Start of Year Interest transfer to Reserves	838,834.13 4,377.81	838,834.13 1,668.00	838,834.13 1,668.00	838,834.13 1,668.00	838,834.13 1,668.00	408,437.28 6,367.67
	Transfer from Muni Transfer to Muni	1,240,717.00 (837,293.09)	1,240,717.00 (1,849,206.00)	1,240,717.00 (1,849,206.00)	1,240,717.00 (1,849,206.00)	1,240,717.00 (1,849,206.00)	1,216,038.00 (792,008.82)
		1,246,635.85	232,013.13	232,013.13	232,013.13	232,013.13	838,834.13
226	Other Infrastructure Reserve						
	Accumulated Reserves at Start of Year	538,846.85	538,846.85	538,846.85	538,846.85	538,846.85	264,388.99
	Interest transfer to Reserves Transfer from Muni	2,012.96 362,355.00	1,072.00 362,355.00	1,072.00 362,355.00	1,072.00 362,355.00	1,072.00 362,355.00	2,835.34 357,000.00
	Transfer to Muni	(499,484.25)	(501,705.00)	(501,705.00)	(501,705.00)	(501,705.00)	(85,377.48)
		403,730.56	400,568.85	400,568.85	400,568.85	400,568.85	538,846.85
225	Parks, Gardens and Reserves Reserve						
	Accumulated Reserves at Start of Year	749,657.07	749,657.07	749,657.07	749,657.07	749,657.07	833,946.23
	Interest transfer to Reserves Transfer from Muni Transfer to Muni	3,189.43 1,472,656.00	1,492.00 1,472,656.00	1,492.00 1,472,656.00	1,492.00 1,472,656.00	1,492.00 1,472,656.00	8,775.04 1,285,166.00
	transfer to Muni	(1,592,275.29)	(1,976,750.00)	(1,956,750.00)	(1,976,750.00)	(1,956,750.00)	749,657.07
		033,227.21	247,055.07	267,055.07	247,055.07	207,055.07	/49,657.07

City of Busselton

Reserves Movement Report

		2021/2022 Actual	2021/2022 Amended Budget YTD	2021/2022 Original Budget YTD	2021/2022 Amended Budget	2021/2022 Original Budget	2020/2021 Actual
151	Furniture and Equipment Reserve	\$	\$	\$	\$	\$	\$
	Accumulated Reserves at Start of Year	332,482.96	332,482.96	332,482.96	332,482.96	332,482.96	257,784.19
	Interest transfer to Reserves Transfer from Muni	1,846.59 441,595.00	663.00 441,595.00	663.00 441.595.00	663.00 441,595.00	663.00 441,595.00	3,305.12 434,000.00
	Transfer to Muni	(259,743.67)	(485,800.00)	(485,800.00)	(485,800.00)	(485,800.00)	(362,606.35)
		516,180.88	288,940.96	288,940.96	288,940.96	288,940.96	332,482.96
115	Plant Replacement Reserve						
	Accumulated Reserves at Start of Year	2,114,189.13	2,114,189.13	2,114,189.13	2,114,189.13	2,114,189.13	1,098,441.92
	Interest transfer to Reserves	10,231.31	4,207.00	4,207.00	4,207.00	4,207.00	9,266.71
	Transfer from Muni Transfer to Muni	1,017,500.00 (443,847.06)	1,076,500.00 (1,287,969.00)	1,076,500.00 (1,287,969.00)	1,076,500.00 (1,287,969.00)	1,076,500.00 (1,287,969.00)	1,215,217.44 (208,736.94)
		2,698,073.38	1,906,927.13	1,906,927.13	1,906,927.13	1,906,927.13	2,114,189.13
137	Major Traffic Improvements Reserve						
		227 240 22	227.240.22	227.240.22	227 240 22	227.240.22	520.045.52
	Accumulated Reserves at Start of Year Interest transfer to Reserves	237,210.32 3,444.67	237,210.32 472.00	237,210.32 472.00	237,210.32 472.00	237,210.32 472.00	638,845.53 1,207.39
	Transfer from Muni Transfer to Muni	1,134,788.00 (190,709.26)	1,134,788.25 (503,455.00)	1,134,788.25 (375,000.00)	1,134,788.25 (503,455.00)	1,134,788.25 (375,000.00)	1,088,988.00 (1,491,830.60)
	Hallster to Wulli	1,184,733.73	869.015.57	997,470.57	869,015.57	997,470.57	237,210.32
		1,104,733.73	005,015.57	337,470.37	003,013.37	337,470.37	237,210.32
132	CBD Enhancement Reserve						
	Accumulated Reserves at Start of Year	1,269,967.02	1,269,967.02	1,269,967.02	1,269,967.02	1,269,967.02	613,762.47
	Interest transfer to Reserves Transfer from Muni	5,220.54 561,876.31	2,527.00 561,568.00	2,527.00 561,568.00	2,527.00 561,568.00	2,527.00 561,568.00	5,813.79 772,783.80
	Transfer to Muni	(503,642.46)	(1,516,517.00)	(1,516,517.00)	(1,516,517.00)	(1,516,517.00)	(122,393.04)
		1,333,421.41	317,545.02	317,545.02	317,545.02	317,545.02	1,269,967.02
127	New Infrastructure Development Reserve						
	Accumulated Reserves at Start of Year	884,967.24	884,967.24	884,967.24	884,967.24	884,967.24	1,506,175.05
	Interest transfer to Reserves Transfer from Muni	2,990.89 8,521.90	1,760.00 8,530.00	1,760.00 8,530.00	1,760.00 8,530.00	1,760.00 8,530.00	6,661.97 194,761.40
	Transfer to Muni	(172,787.11)	(637,350.00)	(637,350.00)	(637,350.00)	(637,350.00)	(822,631.18)
		723,692.92	257,907.24	257,907.24	257,907.24	257,907.24	884,967.24
141	Commonage Precinct Infrastructure Road Reser	ve					
	Accumulated Reserves at Start of Year	236,348.40	236,348.40	236,348.40	236,348.40	236,348.40	234,906.64
	Interest transfer to Reserves Transfer from Muni	0.00 468.79	471.00 0.00	471.00 0.00	471.00 0.00	471.00 0.00	(340.58) 1,782.34
	Transfer to Muni	(236,000.00)	(236,000.00)	(236,000.00)	(236,000.00)	(236,000.00)	0.00
		817.19	819.40	819.40	819.40	819.40	236,348.40
114	City Car Parking and Access Reserve						
	Accumulated Reserves at Start of Year	792,733.25	792,733.25	792,733.25	792,733.25	792,733.25	1,555,124.38
	Interest transfer to Reserves Transfer from Muni	4,429.39 934,018.00	1,577.00 934,018.00	1,577.00 934,018.00	1,577.00 934,018.00	1,577.00 934,018.00	7,540.95 52,465.00
	Transfer from Muni Transfer to Muni	(517,291.49)	(1,016,812.00)	(1,016,812.00)	(1,016,812.00)	(1,016,812.00)	(822,397.08)
		1,213,889.15	711,516.25	711,516.25	711,516.25	711,516.25	792,733.25
154	Debt Default Reserve						
	Accumulated Reserves at Start of Year	501,841.13	501,841.13	501,841.13	501,841.13	501,841.13	0.00
	Interest transfer to Reserves	529.99	997.00	997.00	997.00	997.00	1,841.13
	Transfer from Muni Transfer to Muni	0.00 (400,000.00)	0.00 (400,000.00)	0.00 (400,000.00)	0.00 (400,000.00)	0.00 (400,000.00)	500,000.00
		102,371.12		102,838.13		102,838.13	501,841.13
		102,3/1.12	102,838.13	102,838.13	102,838.13	102,838.13	501,841.13

3 August 2022

City of Busselton

Reserves Movement Report

		2021/2022 Actual	2021/2022 Amended Budget YTD	2021/2022 Original Budget YTD	2021/2022 Amended Budget	2021/2022 Original Budget	2020/2021 Actual
107	Corporate IT Systems Reserve	\$	\$	\$	\$	\$	\$
207	Accumulated Reserves at Start of Year Interest transfer to Reserves Transfer from Muni Transfer to Muni	328,721.63 1,513.74 263,000.00 (214,715.54)	328,721.63 655.00 263,000.00 (250,050.00)	328,721.63 655.00 263,000.00 (250,050.00)	328,721.63 655.00 263,000.00 (250,050.00)	328,721.63 655.00 263,000.00 (250,050.00)	226,750.02 1,971.61 100,000.00 0.00
		378,519.83	342,326.63	342,326.63	342,326.63	342,326.63	328,721.63
133	Election, Valuation and Other Corporate Expen	ses Reserve					
	Accumulated Reserves at Start of Year Interest transfer to Reserves Transfer from Muni Transfer to Muni	715,026.19 2,691.46 140,000.00 (603,387.42)	715,026.19 1,423.00 140,000.00 (638,000.00)	715,026.19 1,423.00 140,000.00 (638,000.00)	715,026.19 1,423.00 140,000.00 (638,000.00)	715,026.19 1,423.00 140,000.00 (638,000.00)	560,994.18 4,032.01 150,000.00 0.00
		254,330.23	218,449.19	218,449.19	218,449.19	218,449.19	715,026.19
111	Legal Expenses Reserve						
	Accumulated Reserves at Start of Year Interest transfer to Reserves Transfer from Muni Transfer to Muni	671,629.28 2,326.28 0.00 (35,661.11)	588,129.28 1,170.00 0.00 (50,000.00)	588,129.28 1,170.00 0.00 (50,000.00)	588,129.28 1,170.00 0.00 (50,000.00)	588,129.28 1,170.00 0.00 (50,000.00)	636,940.12 3,983.24 110,705.92 (80,000.00)
		638,294.45	539,299.28	539,299.28	539,299.28	539,299.28	671,629.28
152	Marketing & Area Promotion Reserve						
	Accumulated Reserves at Start of Year Interest transfer to Reserves Transfer from Muni Transfer to Muni	522,265.79 3,453.59 1,394,224.00 (1,264,241.04)	522,265.79 1,040.00 1,394,224.00 (1,697,678.00)	522,265.79 1,040.00 1,394,224.00 (1,697,678.00)	522,265.79 1,040.00 1,394,224.00 (1,697,678.00)	522,265.79 1,040.00 1,394,224.00 (1,697,678.00)	166,392.00 6,020.14 1,296,295.65 (946,442.00)
	Halister to wulli	655,702.34	219,851.79	219,851.79	219,851.79	219,851.79	522,265.79
135	Performing Arts and Convention Centre Reserv	re					
	Accumulated Reserves at Start of Year Interest transfer to Reserves Transfer from Muni Transfer to Muni	1,332,268.44 4,024.08 1,319,149.00 (269,149.00)	1,332,268.44 2,652.00 1,319,149.00 (1,188,446.00)	1,332,268.44 2,652.00 319,149.00 (1,188,446.00) 465,623.44	1,332,268.44 2,652.00 1,319,149.00 (1,188,446.00) 1,465,623.44	1,332,268.44 2,652.00 319,149.00 (1,188,446.00) 465,623.44	2,625,599.20 16,129.55 50,000.00 (1,359,460.31) 1,332,268.44
202	Long Service Leave Reserve						
	Accumulated Reserves at Start of Year interest transfer to Reserves Transfer from Muni Transfer to Muni	3,653,494.00 14,517.25 915,218.40 (528,648.65) 4,054,581.00	3,653,494.00 7,267.00 450,000.00 (544,808.00) 3,565,953.00	3,653,494.00 7,267.00 450,000.00 (544,808.00) 3,565,953.00	3,653,494.00 7,267.00 450,000.00 (544,808.00) 3,565,953.00	3,653,494.00 7,267.00 450,000.00 (544,808.00) 3,565,953.00	3,482,110.00 22,298.88 550,353.57 (401,268.45) 3,653,494.00
203	Professional Development Reserve						
	Accumulated Reserves at Start of Year Interest transfer to Reserves Transfer from Muni Transfer to Muni	185,931.13 669.01 0.00 (30,386.11)	185,931.13 370.00 0.00 (50,000.00)	185,931.13 370.00 0.00 (50,000.00)	185,931.13 370.00 0.00 (50,000.00)	185,931.13 370.00 0.00 (50,000.00)	145,028.93 1,091.73 91,278.18 (51,467.71)
204	Sick Pay Incentive Reserve						
	Accumulated Reserves at Start of Year Interest transfer to Reserves Transfer from Muni Transfer to Muni	106,241.30 362.51 (690.31) (26,436.96)	106,241.30 210.00 0.00 (74,850.00)	106,241.30 210.00 0.00 (74,850.00)	106,241.30 210.00 0.00 (74,850.00)	106,241.30 210.00 0.00 (74,850.00)	144,632.39 867.30 (7,242.10) (32,016.29)
		79,476.54	31,601.30	31,601.30	31,601.30	31,601.30	106,241.30

3 August 2022

City of Busselton

Reserves Movement Report

		2021/2022 Actual	2021/2022 Amended Budget YTD	2021/2022 Original Budget YTD	2021/2022 Amended Budget	2021/2022 Original Budget	2020/2021 Actual
427	W-1	\$	\$	\$	\$	\$	\$
124	Workers Compensation, Extended SL & AL Cont	ingency Reserve					
	Accumulated Reserves at Start of Year	218,483.49	218,483.49	218,483.49	218,483.49	218,483.49	309,751.42
	Interest transfer to Reserves Transfer to Muni	735.83 (25,000.00)	435.00 (25,000.00)	435.00 (25,000.00)	435.00 (25,000.00)	435.00 (25,000.00)	1,901.13 (93,169.06)
		194,219.32	193,918.49	193,918.49	193,918.49	193,918.49	218,483.49
302	Community Facilities - City District						
	Accumulated Reserves at Start of Year	1,295,065.82	1,295,065.82	1,295,065.82	1,295,065.82	1,295,065.82	1,120,869.85
	Interest transfer to Reserves Transfer from Muni	0.00 422,344.17	2,575.00 341,796.00	2,575.00 341,796.00	2,575.00 341,796.00	2,575.00 341,796.00	(3,294.20) 600,145.17
	Transfer to Muni	(601,366.06)	(960,650.00)	(960,650.00)	(960,650.00)	(960,650.00)	(422,655.00)
		1,116,043.93	678,786.82	678,786.82	678,786.82	678,786.82	1,295,065.82
304	Community Facilities - Broadwater						
	Accumulated Reserves at Start of Year	185,046.25	185,046.25	185,046.25	185,046.25	185,046.25	166,413.55
	Interest transfer to Reserves Transfer from Muni	0.00 12,685.56	370.00 15,555.00	370.00 15,555.00	370.00 15,555.00	370.00 15,555.00	(240.76) 18,873.46
		197,731.81	200,971.25	200,971.25	200,971.25	200,971.25	185,046.25
303	Community Facilities - Busselton						
	Accumulated Reserves at Start of Year	39,788.52	39,788.52	39,788.52	39,788.52	39,788.52	9,177.47
	Interest transfer to Reserves	0.00	78.00	78.00	78.00	78.00	(11.03)
	Transfer from Muni	35,269.89 75,058.41	21,135.00	21,135.00	21,135.00	61,001.52	30,622.08
		75,058.41	61,001.52	61,001.52	61,001.52	61,001.52	39,788.52
305	Community Facilities - Dunsborough						
	Accumulated Reserves at Start of Year	334,281.16	334,281.16	334,281.16	334,281.16	334,281.16	255,152.46
	Interest transfer to Reserves Transfer from Muni	0.00 131.163.91	666.00 33,485.00	666.00 33.485.00	666.00 33,485.00	666.00 33,485.00	(311.90) 79,440.60
	Transfer to Muni	0.00	(110,000.00)	(110,000.00)	(110,000.00)	(110,000.00)	0.00
		465,445.07	258,432.16	258,432.16	258,432.16	258,432.16	334,281.16
311	Community Facilities - Dunsborough Lakes Esta	re					
	Accumulated Reserves at Start of Year Interest transfer to Reserves	943,223.84 0.00	943,223.84 1,876.00	943,223.84 1,876.00	943,223.84 1,876.00	943,223.84 1,876.00	937,470.05 (1,359.20)
	Transfer from Muni	3,216.27	0.00	0.00	0.00	0.00	7,112.99
	Transfer to Muni	712,435.68	(938,000.00)	7,099,84	(938,000.00)	7.099.84	943,223.84
		712,435.68	7,099.84	7,099.84	7,039.84	7,099.84	943,223.84
306	Community Facilities - Geographe						
	Accumulated Reserves at Start of Year	114,006.34	114,006.34	114,006.34	114,006.34	114,006.34	101,978.74
	Interest transfer to Reserves Transfer from Muni	0.00 25,267.56	227.00 10,428.00	227.00 10,428.00	227.00 10,428.00	227.00 10,428.00	(147.60) 12,175.20
	transfer from Muni	139,273.90	124,661.34	124,661.34	124,661.34	124,661.34	114,006.34
		,2					
310	Community Facilities - Port Geographe						
	Accumulated Reserves at Start of Year	351,122.31	351,122.31	351,122.31	351,122.31	351,122.31	348,980.41
	Interest transfer to Reserves Transfer from Muni	0.00 1,299.23	698.00 0.00	698.00 0.00	698.00 0.00	698.00 0.00	(505.97) 2,647.87
		352,421.54	351,820.31	351,820.31	351,820.31	351,820.31	351,122.31
		332,421.34	531,020.31	331,020.31	332,020.31	332,020.31	531,122.31

3 August 2022

City of Busselton

Reserves Movement Report

		2021/2022 Actual	2021/2022 Amended Budget YTD	2021/2022 Original Budget YTD	2021/2022 Amended Budget	2021/2022 Original Budget	2020/2021 Actual
309	Community Facilities - Vasse	\$	\$	\$	\$	\$	\$
309	•						
	Accumulated Reserves at Start of Year Interest transfer to Reserves	174,754.97 0.00	174,754.97 348.00	174,754.97 348.00	174,754.97 348.00	174,754.97 348.00	489,904.76 (821.04)
	Transfer from Muni	398.77	191,794.00	191,794.00	191,794.00	191,794.00	3,716.40
	Transfer to Muni	0.00	0.00	0.00	0.00	0.00	(318,045.15)
		175,153.74	366,896.97	366,896.97	366,896.97	366,896.97	174,754.97
308	Community Facilities - Airport North						
	Accumulated Reserves at Start of Year	3,164,951.91	3.164.951.91	3.164.951.91	3,164,951.91	3.164.951.91	3,017,487.28
	Interest transfer to Reserves	0.00	6,296.00	6,296.00	6,296.00	6,296.00	(4,374.94)
	Transfer from Muni	11,711.02	113,538.00	113,538.00	113,538.00	113,538.00	151,839.57
		3,176,662.93	3,284,785.91	3,284,785.91	3,284,785.91	3,284,785.91	3,164,951.91
130	Locke Estate Reserve						
	Accumulated Reserves at Start of Year	6,458.30	6,458.30	6,458.30	6,458.30	6,458.30	6,269.61
	Interest transfer to Reserves	130.37	12.00	12.00	12.00	12.00	188.69
	Transfer from Muni Transfer to Muni	61,000.00 (61,000.00)	65,000.00 (65,000.00)	65,000.00 (65,000.00)	65,000.00 (65,000.00)	65,000.00 (65,000.00)	60,000.00 (60,000.00)
		6,588.67	6,470.30	6,470.30	6,470.30	6,470.30	6,458.30
122	Port Geographe Development Reserve (Council)						
						117.834.82	224.952.38
	Accumulated Reserves at Start of Year Interest transfer to Reserves	117,834.82 419.06	117,834.82 235.00	117,834.82 235.00	117,834.82 235.00	117,834.82 235.00	1,335.60
	Transfer from Muni	55,672.00	55,672.00	55,672.00	55,672.00	55,672.00	51,975.00
	Transfer to Muni	(46,930.24)	(147,175.00)	(147,175.00)	(147,175.00)	(147,175.00)	(160,428.16)
		126,995.64	26,566.82	26,566.82	26,566.82	26,566.82	117,834.82
123	Port Geographe Waterways Managment (SAR) Re	eserve					
	Accumulated Reserves at Start of Year	3,168,295.89	3,168,295.89	3,168,295.89	3,168,295.89	3,168,295.89	3,275,191.63
	Interest transfer to Reserves Transfer from Muni	11,395.95 228,124.52	6,304.00 229,019.00	6,304.00 229,019.00	6,304.00 229,019.00	6,304.00 229,019.00	20,463.13 222,867.58
	Transfer to Muni	(347,214.00)	(380,650.00)	(380,650.00)	(380,650.00)	(380,650.00)	(350,226.45)
		3,060,602.36	3,022,968.89	3,022,968.89	3,022,968.89	3,022,968.89	3,168,295.89
126	Provence Landscape Maintenance (SAR) Reserve						
	Accumulated Reserves at Start of Year	1,254,361.98	1,254,361.98	1.254.361.98	1,254,361.98	1,254,361.98	1.308.476.49
	Interest transfer to Reserves	1,254,361.98 4,781.37	1,254,361.98 2,495.00	1,254,361.98 2,495.00	2,495.00	2,495.00	1,308,476.49 8,602.03
	Transfer from Muni Transfer to Muni	190,885.70 (126,470.46)	189,252.00 (208,900.00)	189,252.00 (208,900.00)	189,252.00 (208,900.00)	189,252.00 (208,900.00)	182,612.58 (245,329.12)
	transfer to wurii	1,323,558.59	1,237,208.98	1,237,208.98	1,237,208.98	1,237,208.98	1,254,361.98
		1,020,000.00	1,237,200.30	1,237,200.30	1,237,200.30	1,237,200.30	1,234,301.30
128	Vasse Newtown Landscape Maintenance (SAR) R	eserve					
	Accumulated Reserves at Start of Year	667,371.46	667,371.46	667,371.46	667,371.46	667,371.46	636,364.43
	Interest transfer to Reserves Transfer from Muni	2,643.33 187,202.39	1,329.00 186,122.00	1,329.00 186,122.00	1,329.00 186,122.00	1,329.00 186,122.00	4,533.05 182,064.96
	Transfer to Muni	(189,118.11)	(206,975.00)	(206,975.00)	(206,975.00)	(206,975.00)	(155,590.98)
		668,099.07	647,847.46	647,847.46	647,847.46	647,847.46	667,371.46
138	Commonage Precinct Bushfire Facilities Reserve						
	Accumulated Reserves at Start of Year	F0 F30 F0	58.529.58	58.529.58	58.529.58	58.529.58	58.172.53
	Accumulated Reserves at Start of Year Interest transfer to Reserves	58,529.58 0.00	58,529.58 116.00	58,529.58 116.00	58,529.58 116.00	58,529.58 116.00	58,172.53 (84.34)
	Transfer from Muni	216.60	0.00	0.00	0.00	0.00	441.39
		58,746.18	58,645.58	58,645.58	58,645.58	58,645.58	58,529.58

3 August 2022

City of Busselton

Reserves Movement Report

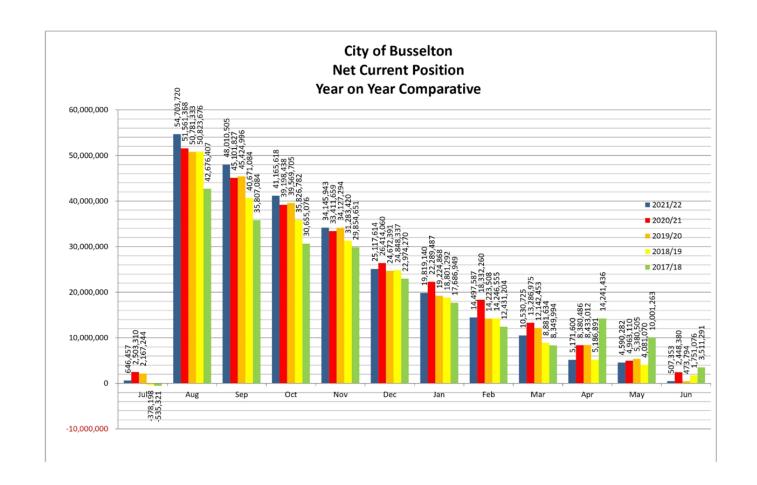
Attachment B

City of Busselton

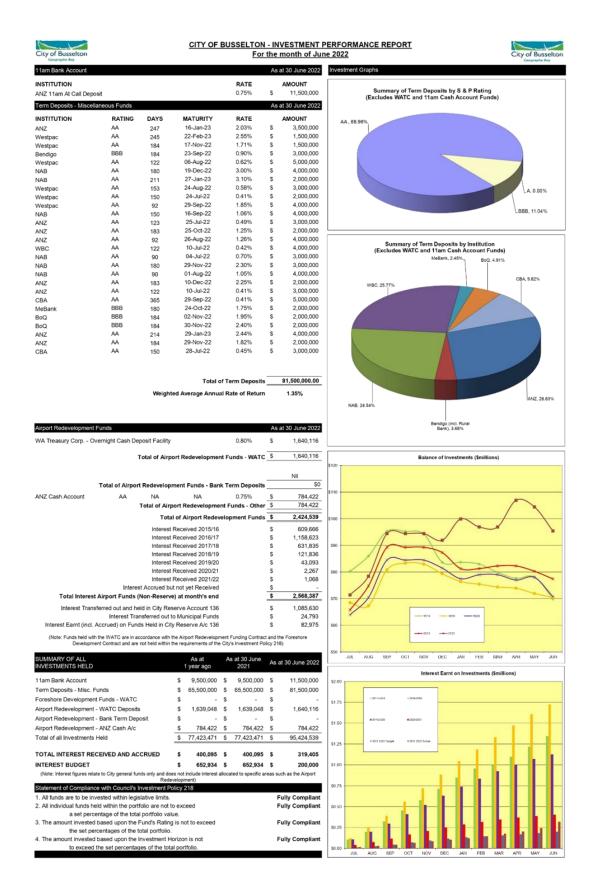
3 August 2022

Reserves Movement Report

		2021/2022 Actual	2021/2022 Amended Budget YTD	2021/2022 Original Budget YTD	2021/2022 Amended Budget	2021/2022 Original Budget	2020/2021 Actual
121	Waste Management Facility and Plant Reserve	\$	\$	\$	\$	\$	\$
	Accumulated Reserves at Start of Year Interest transfer to Reserves Transfer from Muni Transfer to Muni	8,486,936.30 30,703.15 1,876,534.52 (2,107,021.74) 8,287,152.23	8,486,936.30 16,873.00 1,106,990.00 (3,739,500.00) 5,871,299.30	8,486,936.30 16,873.00 1,106,990.00 (3,085,500.00) 6,525,299.30	8,486,936.30 16,873.00 1,106,990.00 (3,739,500.00) 5,871,299.30	8,486,936.30 16,873.00 1,106,990.00 (3,085,500.00) 6,525,299.30	7,629,358.39 43,419.70 1,334,825.13 (520,666.92) 8,486,936.30
120	Strategic Projects Reserve						
	Accumulated Reserves at Start of Year Interest transfer to Reserves Transfer from Muni	350,906.60 5,721.51 2,552,949.63 2,909,577.74	350,906.60 697.00 53,751.00 405,354.60	350,906.60 697.00 53,751.00 405,354.60	350,906.60 697.00 53,751.00 405,354.60	350,906.60 697.00 53,751.00 405,354.60	295,560.51 2,031.09 53,315.00 350,906.60
129	Prepaid Grants and Deferred Works & Services Re	serve					
	Accumulated Reserves at Start of Year Interest transfer to Reserves Transfer from Muni Transfer to Muni	1,361,165.55 3,799.87 1,976,067.00 (1,361,521.18) 1,979,511.24	1,361,165.55 2,708.00 0.00 (1,285,804.00) 78,069.55	1,361,165.55 2,708.00 0.00 (1,285,804.00) 78,069.55	1,361,165.55 2,708.00 0.00 (1,285,804.00) 78,069.55	1,361,165.55 2,708.00 0.00 (1,285,804.00) 78,069.55	1,391,422.00 937.64 1,285,804.00 (1,316,998.09) 1,361,165.55
153	Busselton Foreshore Reserve						
	Accumulated Reserves at Start of Year Interest transfer to Reserves Transfer from Muni	110.76 29.27 12,550.00 12,690.03	110.76 0.00 12,550.00 12,660.76	110.76 0.00 12,550.00 12,660.76	110.76 0.00 12,550.00 12,660.76	110.76 0.00 12,550.00 12,660.76	100.00 0.76 10.00 110.76
155	LED Street Light Replacement Program Reserve						
	Accumulated Reserves at Start of Year Interest transfer to Reserves Transfer from Muni Transfer to Muni	121.22 110.77 50,000.00 (12,133.64) 38,098.35	121.22 0.00 50,000.00 (50,000.00)	121.22 0.00 50,000.00 (50,000.00)	121.22 0.00 50,000.00 (50,000.00)	121.22 0.00 50,000.00 (50,000.00)	0.00 121.22 50,000.00 (50,000.00)
156	Waterways Restoration Reserve						
	interest transfer to Reserves Transfer from Muni	10.00	12.00 10.00 22.00	12.00 10.00 22.00	12.00 10.00 22.00	12.00 10.00 22.00	0.00
	Total Cash Back Reserves	71,017,796.00	45,543,391.40	45,564,223.40	45,543,391.40	45,564,223.40	62,919,560.15
	Summary Reserves Accumulated Reserves at Start of Year Interest transfer to Reserves Transfer from Muni Transfer to Muni	62,919,560.15 224,315.78 29,792,597.15 (21,918,677.08)	62,836,060.15 125,000.00 22,984,232.25 (40,401,901.00)	62,836,060.15 125,000.00 21,984,232.25 (39,381,069.00)	62,836,060.15 125,000.00 22,984,232.25 (40,401,901.00)	62,836,060.15 125,000.00 21,984,232.25 (39,381,069.00)	59,897,884.76 323,336.90 23,480,022.62 (20,781,684.13)
	Closing Balance	71,017,796.00	45,543,391.40	45,564,223.40	45,543,391.40	45,564,223.40	62,919,560.15



Investment Report - June 2022



6.2 LIST OF PAYMENTS MADE – JUNE 2022

STRATEGIC THEME LEADERSHIP - A Council that connects with the community and is

accountable in its decision making.

STRATEGIC PRIORITY 4.2 Deliver governance systems that facilitate open, ethical and

transparent decision making.

SUBJECT INDEX Financial Operations **BUSINESS UNIT** Financial Services

REPORTING OFFICER Manager Financial Services - Paul Sheridan

AUTHORISING OFFICER Director Finance and Corporate Services - Tony Nottle

NATURE OF DECISION Noting: The item is simply for information purposes and noting

VOTING REQUIREMENT Simple Majority

COMMITTEE RECOMMENDATION

F2208/037 Moved Councillor M Love, seconded Councillor S Riccelli

That the Council notes payment of voucher numbers for the month of June 2022 as follows:

CHEQUE PAYMENTS	119267 - 119306	62,263.28
ELECTRONIC FUNDS TRANSFER PAYMENTS	87653 - 88214 and 88218 - 88693	14,230,978.51
TRUST ACCOUNT PAYMENTS	EFT 88215 -88217	107,060.78
PAYROLL PAYMENTS	01.06.2022 - 30.06.2022	1,597,481.94
INTERNAL PAYMENT VOUCHERS	DD 4894 - 4927	151,343.90
TOTAL PAYMENTS		16,149,128.41

CARRIED 5/0

OFFICER RECOMMENDATION

That the Council notes payments of voucher numbers for the month of June 2022 as follows:

CHEQUE PAYMENTS	119267 - 119306	62,263.28
ELECTRONIC FUNDS TRANSFER PAYMENTS	87653 - 88214 and 88218 - 88693	14,230,978.51
TRUST ACCOUNT PAYMENTS	EFT 88215 -88217	107,060.78
PAYROLL PAYMENTS	01.06.2022 - 30.06.2022	1,597,481.94
INTERNAL PAYMENT VOUCHERS	DD 4894 - 4927	151,343.90
TOTAL PAYMENTS		6,149,128.41

EXECUTIVE SUMMARY

This report provides details of payments made from the City's bank accounts for the month of June 2022, for noting by the Council and recording in the Council Minutes.

BACKGROUND

The Local Government (Financial Management) Regulations 1996 (the Regulations) requires that, when the Council has delegated authority to the Chief Executive Officer to make payments from the City's bank accounts, a list of payments is prepared each month for presentation to, and noting by, the Council.

OFFICER COMMENT

In accordance with regular custom, the list of payments made for the month of June 2022 is presented for information.

Statutory Environment

Section 6.10 of the *Local Government Act 1995* and more specifically Regulation 13 of the Regulations refer to the requirement for a listing of payments made each month to be presented to the Council.

Relevant Plans and Policies

There are no relevant plans or policies to consider in relation to this matter.

Financial Implications

There are no financial implications associated with the officer recommendation.

Stakeholder Consultation

No external stakeholder consultation was required or undertaken in relation to this matter.

Risk Assessment

An assessment of the potential implications of implementing the officer recommendation has been undertaken using the City's risk management framework, with risks assessed taking into account any controls already in place. No risks of a medium or greater level have been identified.

Options

Not applicable.

CONCLUSION

The list of payments made for the month of June 2022 is presented for information.

TIMELINE FOR IMPLEMENTATION OF OFFICER RECOMMENDATION

Not applicable.



LISTING OF PAYMENTS MADE UNDER DELEGATED AUTHORITY FOR THE MONTH OF JUNE 2022

CHEQUE PAYMENTS	119267 - 119306	62,263.28
ELECTRONIC FUNDS TRANSFER PAYMENTS	87653 - 88214 and 88218 - 88693	14,230,978.51
TRUST ACCOUNT PAYMENTS	EFT 88215 -88217	107,060.78
PAYROLL PAYMENTS	01.06.2022 - 30.06.2022	1,597,481.94
INTERNAL PAYMENT VOUCHERS	DD 4894 - 4927	151,343.90
		16,149,128.41

	CHEQUE PAYMENTS JUNE 2022				
DATE	REF#	NAME	DESCRIPTION	AMOUNT \$	
24/06/2022	119296	ANTHONY HEDLEY COPELAND	REFUND OF RATE OVERPAYMENT	838.99	
29/06/22	119303	ARAMEA PTY LTD	REFUND OF RATE OVERPAYMENT	535.52	
24/06/2022	119290	ARTGEO PETTY CASH	PETTY CASH REIMBURSEMENT	69.45	
15/06/2022	119285	BOND ADMINISTRATOR	AGED HOUSING BONDS	240.00	
24/06/2022	119291	BUSSELTON PUBLIC LIBRARY - PETTY CASH	PETTY CASH REIMBURSEMENT	235.95	
29/06/2022	119302	BUSSELTON PUBLIC LIBRARY - PETTY CASH	PETTY CASH REIMBURSEMENT	125.70	
15/06/2022	119284	CALLOWS CORNER NEWS	NEWSAGENCY / STATIONERY SUPPLIES	4,777.74	
24/06/2022	119292	CALLOWS CORNER NEWS	NEWSAGENCY / STATIONERY SUPPLIES	1,347.30	
10/06/2022	119281	CHRISTOPHER JAMES CAMPBELL	REFUND OF RATE OVERPAYMENT	100.00	
24/06/2022	119288	CITY OF BUNBURY	LOCAL GOV'T SERVICES	204.00	
2/06/2022	119270	CITY OF BUSSELTON - PETTY CASH	PETTY CASH REIMBURSEMENT	600.05	
2/06/2022	119268	CITY OF BUSSELTON DEPOT - PETTY CASH	PETTY CASH RECOUP	81.45	
24/06/2022	119297	COMMISSION OF STATE REVENUE	REFUND OF RATE OVERPAYMENT	45.13	
2/06/2022	119272	COMMISSIONER OF STATE REVENUE	REFUND OF RATE OVERPAYMENT	60.17	
29/06/2022	119306	COMMISSIONER OF TAX	REFUND OF RATE OVERPAYMENT	108.59	
10/06/2022	119279	DARRYL ISARD	REFUND OF ANIMAL TRAP BOND	102.00	
8/06/2022	119276	DEPARTMENT OF TRANSPORT	PLANT REGISTRATION	37.50	
10/06/2022	119278	DEPARTMENT OF TRANSPORT	PLANT REGISTRATION	327.00	
24/06/2022	119289	DEPARTMENT OF TRANSPORT	PLANT REGISTRATION	654.00	
29/06/22	119301	DEPARTMENT OF TRANSPORT	PLANT REGISTRATION	327.00	
29/06/2022	119304	DUNSBOROUGH LIBRARY - PETTY CASH	PETTY CASH REIMBURSEMENT	186.85	
10/06/2022	119282	EMMA LOUISE HILLIARD	REFUND OF RATE OVERPAYMENT	375.00	
24/06/2022	119293	ENGINEERS AUSTRALIA	MEMBERSHIP	684.00	
10/06/2022	119280	ESTATE OF GIOVANNA ANGELA FALKINGHAM	REFUND OF RATE OVERPAYMENT	750.00	
8/06/2022	119277	FRED ROSE EXCAVATOR HIRE	EARTHMOVING - WASTE FACILITY & ROADWORKS	6,138.00	
2/06/2022	119269	GEOGRAPHE LEISURE CENTRE - PETTY CASH	PETTY CASH REIMBURSEMENT	267.25	
24/06/2022	119287	GEOGRAPHE LEISURE CENTRE - PETTY CASH	PETTY CASH REIMBURSEMENT	187.85	
24/06/2022	119295	JANET KERRY KENNEDY	REFUND OF RATE OVERPAYMENT	100.00	
8/06/2022	119274	LANDGATE CUSTOMER ACCOUNT	LAND INFORMATION AND TITLE SEARCHES	181.30	
15/06/2022	119283	LANDGATE CUSTOMER ACCOUNT	LANDGATE LEASE REGISTRATION	181.30	
24/06/2022	119286	LANDGATE CUSTOMER ACCOUNT	LANDGATE LEASE REGISTRATION	181.30	
24/06/2022	119294	MACNISH BUNBURY PTY LTD	CROSSOVER SUBSIDY PAYMENT	187.11	
29/06/2022	119298	MAIN ROADS OPERATING	BRIDGE MAINTENANCE	50.00	
29/06/22	119305	NATURALISTE COMMUNITY CENTRE - PETTY CASH	PETTY CASH REIMBURSEMENT	55.00	
2/06/2022	119267	OFFICE OF THE CEO - PETTY CASH	PETTY CASH REIMBURSEMENT	497.80	
8/06/2022	119273	SOUTH-WEST FIREARMS AND GUNSMITHING	AMMUNITIONS SAFE	50.00	
2/06/2022	119271	VOIDED	VOIDED		
29/06/2022	119300	VOIDED	VOIDED	-	
8/06/2022	119275	WATER CORPORATION	WATER SERVICES	20,478.39	
29/06/2022	119299	WATER CORPORATION	WATER SERVICES	20,894.59	
				62,263.28	

	EFT PAYMENTS JUNE 2022					
DATE	REF#	NAME	DESCRIPTION	AMOUNT \$		
16/06/2022	88094	360 ENVIRONMENTAL	ENVIRONMENTAL CONSULTING - SEDIMENT SAMPLING LOWER VASSE RIVER	22,814.00		
16/06/2022	87954	3E CONSULTING ENGINEERS PTY LTD	CONSULTANCY SERVICES	440.00		
23/06/2022	88354	A & C SAMIOTIS	BJTP REFUND	160.00		
3/06/2022	87883	A D COOTE & CO	4 X LIGHT POLES - CHURCHILL PARK	75,185.00		
16/06/2022	88067	AAA WELDING AND FABRICATION SERVICES	WELDING AND FABRICATION SERVICES	660.00		
29/06/2022	88619	ABBY MURRAY PHOTOGRAPHY	PHOTOGRAPHY SERVICES	438.90		
3/06/2022	87728	ABC FILTER EXCHANGE	RANGE HOOD & FILTER CLEANING	3,095.40		
3/06/2022	87720	ABEC ENVIRONMENTAL CONSULTING PTY LTD	ENVIRONMENTAL CONSULTING	5,159.00		
16/06/2022	88006	ABEC ENVIRONMENTAL CONSULTING PTY LTD	ENVIRONMENTAL CONSULTING	2,090.00		
29/06/2022	88528	ABEC ENVIRONMENTAL CONSULTING PTY LTD	ENVIRONMENTAL CONSULTING	1,595.00		
16/06/2022	88009	ACCENDO AUSTRALIA PTYLTD	ENVIRONMENTAL SERVICES	7,154.15		
29/06/2022	88529	ACCENDO AUSTRALIA PTYLTD	ENVIRONMENTAL SERVICES	1,188.00		
29/06/2022	88523	ACTING UP	GRANT FUNDING	10,185.00		
3/06/2022	87863	ACTIV FOUNDATION INC	MAINTENANCE SERVICES	18,921.10		
16/06/2022	88167	ACTIV FOUNDATION INC	MAINTENANCE SERVICES	20,371.18		
23/06/2022	88418	ACTIV FOUNDATION INC	MAINTENANCE SERVICES	33,808.79		
29/06/2022	88641	ACTIV FOUNDATION INC	MAINTENANCE SERVICES	23,194.90		
30/06/2022	88691	ACTIV FOUNDATION INC	MAINTENANCE SERVICES	31,290.05		
3/06/2022	87673	ACURIX NETWORKS	INTERNET WIFI ACCESS	3,689.13		
23/06/2022	88303	ADAM DAVEY	TURF CONSULTANT	1,078.55		
16/06/2022	88026	ADAM JOHN SOULOS ATF ADAM J SOULOS FAMIL	CONCRETE SUPPLIES	2,750.44		
16/06/2022	88038	ADVAM PTY LTD	AIRPORT CARPARK CREDIT CARD TRANSACTIONS	499.58		
3/06/2022	87734	ADVANCED DRIVEWAY SEALING	MAINTENANCE SERVICES	726.00		
16/06/2022	88021	ADVANCED DRIVEWAY SEALING	MAINTENANCE SERVICES	2,122.00		
23/06/2022	88287	ADVANCED DRIVEWAY SEALING	MAINTENANCE SERVICES	6,580.40		
29/06/2022	88541	ADVANCED DRIVEWAY SEALING	MAINTENANCE SERVICES	6,219.40		
16/06/2022	88056	ADVANCED HEARING WA PTY LTD	HEARING ASSESSMENT	105.00		
23/06/2022	88326	ADVANCED HEARING WA PTY LTD	HEARING ASSESSMENT	1,260.00		
29/06/2022	88568	ADVANCED HEARING WA PTY LTD	HEARING ASSESSMENT	210.00		
3/06/2022	87830	AEGIS AGED CARE GROUP PTY LTD	REFUND LANDSCAPING BOND	56,944,56		
3/06/2022	87747	AERODROME MANAGEMENT SERVICES	AIR SERVICES - SCREENING	33,259.31		
16/06/2022	88033	AERODROME MANAGEMENT SERVICES	AIR SERVICES - SCREENING & TRAINING	57,150.76		
16/06/2022	88078	AHOY MANAGEMENT	CABIN FEVER FESTIVAL ACTIVITIES	11,000.00		
3/06/2022	87764	AJ & B DOBBE	SURVEYING SERVICES	2.200.00		
29/06/2022	88603	AJ & JF GUTHRIE	FIRE DEPARTMENT HONORARIUM	2,474.00		
3/06/2022	87794	ALAN COYNE	REFUND DOG REGISTRATION	38.75		
16/06/2022	87971	ALICE ALDER	ART SALES & WORKSHOPS	50.40		
3/06/2022	87711	ALINTA SALES PTY LTD	ELECTRICITY	255.70		
8/06/2022	87918	ALINTA SALES PTY LTD	ELECTRICITY	44.15		
16/06/2022	88071	ALISON BURTON	ART SALES	136.50		
16/06/2022	88117	ALISON SEYMOUR	ART SALES	45.50		
3/06/2022	87655	ALLERDING & ASSOCIATES	CONSULTANCY SERVICES	2,990.01		
3/06/2022	87742	ALPINE LAUNDRY PTY LTD	COMMERCIAL LAUNDRY	405.34		
16/06/2022	88030	ALPINE LAUNDRY PTY LTD	COMMERCIAL LAUNDRY	151.94		
23/06/2022	88293	ALPINE LAUNDRY PTY LTD	COMMERCIAL LAUNDRY	517.65		
29/06/2022	88547	ALPINE LAUNDRY PTY LTD	COMMERCIAL LAUNDRY	253.08		
16/06/2022	88069	ALTUS GROUP CONSULTING PTY LTD	COST MANAGEMENT SERVICES	3,778.50		
29/06/2022	88578	ALTUS GROUP CONSULTING PTY LTD	COST MANAGEMENT SERVICES	3,503.50		
16/06/2022	88085	AMGROW AUSTRALIA PTY LTD	NURSERY SERVICES	3,239.50		
23/06/2022	88426	AMITY SIGNS	SIGNAGE SERVICES	137.50		
3/06/2022	87792	AMY GUMBRELL	GLC REFUNDS	792.00		
3/06/2022	87796	ANDREW PORTER	REFUND DOG REGISTRATION	30.00		
8/06/2022	87916	ANGELA GRIFFIN	STAFF REIMBURSEMENT	101.60		
16/06/2022	87988	ANGELA GRIFFIN	STAFF REIMBURSEMENT	87.00		
10/00/2022	07300	ANGEN GRIFFIN	STATE REINIDONSEMENT	87.00		



	LISTING OF PAYMENTS MADE
	UNDER DELEGATED AUTHORITY
	FOR THE MONTH OF JUNE 2022
	119267 - 119306
Ξ	87653 - 88214 and 88218 - 88693

Color			UNDER DELEGATED AUTHORITY FOR THE MONTH OF JUNE 2022	
MACHINE AND CARREST ADMINISTRATION 1,000,000 1,0		CHEQUE PAYMENTS		62,263.28
MARCH PRIMARY 18				14,230,978.51
				107,060.78
March Marc				
March Marc		INTERNAL PAYMENT VOUCHERS	DD 4894 - 4927	
MARCHAND				10,149,120.41
MARCHAND	16/06/2022 88164	ANIMAL PEST MANAGEMENT SERVICES	PEST CONTROL SERVICES	6,241.40
1,000,000				2,185.00
1,000,000 1,000				3,030.00
1,000000000000000000000000000000000000				1,320.00
1,000,000 100				
1,000,000 10				
1902/2019 1902 1905 19				450.00
1900.000 PET 1900	3/06/2022 87663	ARBOR GUY	TREE MAINTENANCE SERVICES - TOMPSETT RD	18,574.71
MESTAND MEST				16,082.42
1.000000000000000000000000000000000000				5,749.92
200.002 200.				
1909/2015 1812 1817 18				
1906/2009 1902 19			ENGINEERING SERVICES	
SEASON SECTION TO STORY SHOULD AND ADDRESS THE SEASON THE SE				
1600/2013 1996. 1906 TRAINING STREAMS 1906 TRA		ATO EFT DEPOSITS TRUST A/C	PAYG TAXATION	236,401.00
1,000,000 1972				8,800.00
1900/00/00 1902 1				2,647.00
1906/000 1911				630.58
1609/2002 0020 00				
1906/2012 1910 1917 19				4,596.24 685.00
1965/2022 1965 MUTHALINA MARKETS ASSOCIATION 1,246.05				2,378.77
1609/2022 1802 1807/1804 (COMMANY MICHAEL)	29/06/2022 88649	AUSTRALIAN AIRPORTS ASSOCIATION	SUBSCRIPTION	2,805.00
1900/2013 1909 AUSTRALING COMMANDY MICES AUSTRALING COMMAND AU	16/06/2022 88054	AUSTRALIAN COMMUNITY MEDIA	ADVERTISING SERVICES	2,610.99
1,000,000 19739 AUTHALIAN PARTICIPATION COMMANY LIABELING COLORIAN OF DESCRIPTION 1,000,000				1,902.02
INCAPATION BROWN AUTHENDMENT COMMANN LIACEMENT COMMANN L				550.00
1996/002				
1869/2012 18173 AUTO-ONE TRANSPORT TUD				
2006/00/20 BREET AUTO DOWN TRADES PTYLTD AUTOMOTIVE AUTOMOTI				3,199.69
1909/2012 1809 1879 18		AUTO ONE TRADING PTY LTD		719.18
1986/1972 1879 18				266.22
1905/00/20 1979 AULT				414.55
1906/2002 1895 8 F F F F F F F F F F F F F F F F F F				
100/2002 RFMS 365 TREET PROFESSION 151 TWO PRIVATE SERVICE AND CONTROL				
1806/07/20 1807 1				
1,996/2003 BB64 MS TRETT DIRETTING SERVICE 1,281.7				
2005/00/20 B355 MARY SERVICES SOURCE SERVICES 2005				1,811.57
\$99,000 \$95.0 ABSTANCES ABSTANCES ATTOMICS \$90.0			STREET SWEEPING SERVICE - PREWINTER HIGH RISK AREAS	48,070.88
1969/2022 #2931 MARE PARKED THATRET COMPANY STATE COMP				300.00
1696/2072 1890 BANE (EVINDOMENTAL)				
1,000,000 1859 BASE PRIVINGENINTIAL PRIVIDENINTIAL CONSISTING 1,485 1,500,000 1,000,000				
1906/2012 1879 MARY ALLE ELECTRICAL SERVICES SPYLTD ILLETRICAL SERVICES 1,485.5 1,2006/2012 1879 MARY ALLE ELECTRICAL SERVICES SPYLTD ILLETRICAL SERVICES 1,485.5 1,2006/2012 1879 MARY ALLE ELECTRICAL SERVICES SPYLTD ILLETRICAL SERVICES 1,200 1,2006/2012 1879 MARY ALLE ELECTRICAL SERVICES SPYLTD ILLETRICAL SERVICES 1,200 1,2006/2012 1879 MARY ALLE ELECTRICAL SERVICES SPYLTD 1,200 1,2006/2012 1879 MARY ALLE ELECTRICAL SERVICES				
2)06/2022 835.0 ABRY HOUSE SERVICES PYLYID ELECTRICAL SERVICES 2,889.0		BARRY ALLEN ELECTRICAL SERVICES PTY LTD		33,023.91
\$600,000 \$650,000	23/06/2022 88262			4,889.50
\$1,004,002 \$847				250.00
1,002.022 186.00 187 SORS SORMACE SERVICES 1,60.22 1,5				485.10
2,004/2022 281-25 RCP COUNT & PART				
\$1,004/2022 \$1959				
1909/2022 19992 1990 1				6,655.00
\$1,006/2022 \$885			EARTHWORKS - PEEL TCE/CAUSEWAY RD	308,839.63
306/07/202 878-8 REP LIQUID WASTE UIQUID WASTE SERVICES \$3.9.0.0	29/06/2022 88512	BCP CONTRACTORS PTY LTD	EARTHWORKS - BSN FORESHORE EAST	126,913.90
15/06/2022 SP879 DEC ILQUID WASTE LIQUID WASTE SENVICES 3,50.00 15/06/2022 S8059 BE INGRAM				23,977.80
3/06/0202 87770 BE INGRAM				312.01
\$40042022 \$8059				
23/06/2022 88328 BILRIGAM				2,700.00
3000/1022 85772 DE HIGGRAM				775.00
1,000-2022 88075 BEACHGOROUGH PPT ITD ROAD BUILDING AGGREGATE 8,843.2 1,000-2022 88291 BELROCK CLEANING SERVICES PPT ITD CLEANING SERVICES 5,914.6 1,900-2022 88291 BELROCK CLEANING SERVICES PPT ITD CLEANING SERVICES 5,914.6 1,900-2022 88219 BELRANC FAMILY TRUST PROTECTIVE (COTHING SUPPLIER 5,900-202 1,000-2022 88219 BELMANC FAMILY TRUST PROTECTIVE (COTHING SUPPLIER 5,900-202 1,000-2022 88219 BELMANC FAMILY TRUST PROTECTIVE (COTHING SUPPLIER 5,900-202 1,000-2022 88219 BELMANC FAMILY TRUST PROTECTIVE (COTHING SUPPLIER 5,900-202 1,000-2022 88219 BELMANC FAMILY TRUST PROTECTIVE (COTHING SUPPLIER 5,900-202 1,000-2022 88219 BELMANC FAMILY TRUST PROTECTIVE (COTHING SUPPLIER 5,900-202 1,000-2022 88283 BIN KING NCY DUTH ACTIVITY 1,7500-202 1,000-2022 88283 BIN KING NCY DUTH ACTIVITY 1,500-202 1,000-2022 88283 BIN KING NCY DUTH ACTIVITY 1,500-202 1,000-2022 88283 BIN KING NURSERY SUPPLIES 5,900-3 1,000-2022 88284 BIN KING NURSERY SUPPLIES 5,900-3 1,000-2022 88284 BIN KING NURSERY SUPPLIES 5,900-3 1,000-2022 88284 BIN KING NURSERY SUPPLIES 1,900-202 1,000-2022 882				450.00
\$600,002 \$80.5 \$01,800 \$61,8				8,843.20
23/06/202 82545 BELROCK CLEANING SERVICES PTY LTD	16/06/2022 88025	BELLROCK CLEANING SERVICES PTY LTD	CLEANING SERVICES	36,748.79
23/06/2022 83239 BELMAN FAMILY TRUST PROTECTIVE CLOTHING SUPPLIER \$3800 \$20/06/2022 \$3823 BIN KING NCY OUTH ACTIVITY 1,7500 1,7500 2,3006/2022 83838 BIN KING NCY OUTH ACTIVITY 1,500 1,500 2,3006/2022 83838 BIN KING NCY OUTH ACTIVITY 1,500 1,500 2,3006/2022 83838 BIN KING NCY OUTH ACTIVITY 1,500 1,500 2,3006/2022 83838 BIN KING NCY OUTH ACTIVITY 1,500				5,919.65
31/06/2022 833-82 DIN COLMAN				31,826.52 580.00
1,760,022 87780 BIN KING				730.00
2,1006-2022 83388 SIN KING				1,750.00
2306/2022 88583 BIN KING	23/06/2022 88338			1,500.00
3,066/202 8756 BLE FAMILY TRUST TJA OVA FABRICATIONS MAINTENANCE SERVICES 5.55.0 3,066/202 8756 BLE FAMILY TRUST TJA OVA FABRICATIONS MAINTENANCE SERVICES 5.55.0 3,066/202 8756 BLE FAMILY TRUST TJA OVA FABRICATIONS MAINTENANCE SERVICES 5.55.0 3,066/202 88234 BAING NUTRITION PPT LTD CONSULTANCY SERVICES 1.886.5 2,306/202 88234 BAING NUTRITION PPT LTD ENERGY AND NUTRITION PRODUCTS 2.23.4 3,066/202 8836 BAING NUTRITION PPT LTD MAILING SERVICES 4.642.2 3,066/202 8836 BAING SERVICES 4.642.2 3,066/202 8837 BAING SERVICES 4.642.2 3,066/202 8838 BAING SERVICES 4.642.2 3,066/202 8				5,490.50
\$1,00/10/22 \$79.23 SETTEMAC PTY LID				5,034.31
1/06/2022 8956 GRE FY TO				
1,086/2022 87895 0.05 EFF TY TO				655.60
23.04 20.02 882-4 SINGI NUTRITION PPT LTD INNROY AND NUTRITION PRODUCTS				1,886.50
23/06/2022 88372 SINO TECHNOLOGIES PTY LTD		BINDI NUTRITION PTY LTD	ENERGY AND NUTRITION PRODUCTS	523.49
29/06/2022 8587 10 500, SOLUTIONS LICUID SOLL SOLUTIONS 1500, SOLUTIONS	23/06/2022 88372	BING TECHNOLOGIES PTY LTD	MAILING SERVICES	468.22
29/04/20/22 88541 BACKROX CONTROL PTY LTD ASST TRACCINGS AND CAMERA SOLUTIONS 54.74				1,380.00
3/06/202 87777 AUE OF STORY				150.00
2,306-7022 88229 SULUTANO (WA) PTY ITD				
29/09/20/22 889/22 BULF TANG (WA) PTP LTD LANDSCAPE ANCHTECTURAL SERVICES 6,600.00				1,650.00
14/09/2022 812/0				6,600.00
23/06/20/22 88377 NRGUARD SHERLOCK SOFTWARE SHORT-TERM HOLIDAY RENTAL MONTORING 3,410.0		BNBGUARD SHERLOCK SOFTWARE	SHORT-TERM HOLIDAY RENTAL MONITORING	6,820.00
23/09/02/22 88401 SOC LIMITED GAS SERVICES \$15.77 29/09/07/202 88402 SOC LIMITED GAS SERVICES \$10.90 16/09/07/202 8825 SOC LIMITED GAS SERVICES \$10.90 23/09/07/202 8825 SOVAND'P BOTANICAL NURSERY SERVICES \$4.90 23/09/07/202 8826 SOVAND'P BOTANICAL NURSERY SERVICES \$4.90 23/09/07/202 8826 SOVAND'P BOTANICAL NURSERY SERVICES \$4.90 23/09/07/202 88121 BERDAIN MURRAY ART SALES \$4.90 23/09/07/202 88121 BERDAIN MURRAY ART SALES \$4.90 23/09/07/202 88862 SRETT HITTERTON ELECTRICAL AND AIR COND! ELECTRICAL SERVICES \$1.505.00 23/09/07/202 88340 BRETT HITTERTON ELECTRICAL AND AIR COND! ELECTRICAL SERVICES \$2.838.00 23/09/07/202 88340 BRETT HITTERTON ELECTRICAL AND AIR COND! ELECTRICAL SERVICES \$2.838.00 23/09/07/202 88340 BRETT HITTERTON ELECTRICAL AND AIR COND! ELECTRICAL SERVICES \$2.838.00 25/09/09/07/202 88340 BRETT HITTERTON ELECTRICAL AND AIR COND! ELECTRICAL SERVICES \$2.838.00 25/09/09/07/202 88340 BRETT HITTERTON ELECTRICAL AND AIR COND! ELECTRICAL SERVICES \$5.630.40 25/09/09/07/202 88340 BRETT HITTERTON ELECTRICAL AND AIR COND! ELECTRICAL SERVICES \$5.630.40 25/09/09/07/202 88340 BRETT HITTERTON ELECTRICAL AND AIR COND! ELECTRICAL SERVICES \$5.630.40 25/09/09/07/202 88340 BRETT HITTERTON ELECTRICAL AND AIR COND! ELECTRICAL SERVICES \$5.630.40 25/09/09/07/202 88340 BRETT HITTERTON ELECTRICAL AND AIR COND! ELECTRICAL SERVICES \$5.630.40 25/09/09/07/202 88340 BRETT HITTERTON ELECTRICAL AND AIR COND! ELECTRICAL SERVICES \$5.630.40 25/09/09/07/202 88340 BRETT HITTERON ELECTRICAL AND AIR COND! ELECTRICAL SERVICES \$5.00 25/09/09/09/09/09/09/09/09/09/09/09/09/09/	23/06/2022 88377	BNBGUARD SHERLOCK SOFTWARE	SHORT-TERM HOLIDAY RENTAL MONITORING	3,410.00
23/09/20/20 88625 DOC LIMITED				1,697.29
14/09/20/22 87951 00VANUP BOTANICAL NUSSEY SERVICES 40.9. 23/09/20/22 88457 00VANUP BOTANICAL NUSSEY SERVICES 2,687.88 23/09/20/22 88457 00VANUP BOTANICAL NUSSEY SERVICES 45.50 3/09/20/22 8738 88ETT ITITERTON ELECTRICAL ARO AIR COMDI ELECTRICAL SERVICES 45.50 3/09/20/22 8738 88ETT ITITERTON ELECTRICAL ARO AIR COMDI ELECTRICAL SERVICES 45.50 23/09/20/22 88340 88ETT ITITERTON ELECTRICAL ARO AIR COMDI ELECTRICAL SERVICES 45.50 23/09/20/22 88340 88ETT ITITERTON ELECTRICAL ARO AIR COMDI ELECTRICAL SERVICES 45.50 23/09/20/22 88340 88ETT ITITERTON ELECTRICAL ARO AIR COMDI ELECTRICAL SERVICES 45.50				815.72
2,0067-022 8822 80 VANUP BOTANICAL NUSSRY SERVICES 2,6873-8				810.95
29/06/2022 88487 BOYANUP BOTANICAL NURSERY SERVICES 435.01 16/06/20/20 88121 BERNDAN MURRAY ART SALES 440.0 3/06/20/20 8773 BRETT ITITERTON ELECTRICAL AND AIR COND! ELECTRICAL SERVICES 1,505.0 16/06/20/20 88082 BRETT ITITERTON ELECTRICAL AND AIR COND! ELECTRICAL SERVICES 25.83.0 23/06/20/20 88584 BRETT ITITERTON ELECTRICAL AND AIR COND! ELECTRICAL SERVICES 25.83.0 23/06/20/20 88584 BRETT ITITERTON ELECTRICAL AND AIR COND! ELECTRICAL SERVICES 5.560.4 25/06/20/20 88584 BRETT ITITERTON ELECTRICAL AND AIR COND! ELECTRICAL SERVICES 5.560.4 25/06/20/20 88584 BRETT ITITERTON ELECTRICAL AND AIR COND! ELECTRICAL SERVICES 5.560.4 25/06/20/20 88584 BRETT ITITERTON ELECTRICAL AND AIR COND! ELECTRICAL SERVICES 5.560.4 25/06/20/20 88584 BRETT ITITERTON ELECTRICAL AND AIR COND! ELECTRICAL SERVICES 5.560.4 25/06/20/20 88584 BRETT ITITERTON ELECTRICAL AND AIR COND! ELECTRICAL SERVICES 5.560.4 25/06/20/20 88584 BRETT ITITERTON ELECTRICAL AND AIR COND! ELECTRICAL SERVICES 5.560.4 25/06/20/20 88584 BRETT ITITERTON ELECTRICAL AND AIR COND! ELECTRICAL SERVICES 5.560.4 25/06/20/20 88584 BRETT ITITERTON ELECTRICAL AND AIR COND! ELECTRICAL SERVICES 5.560.4 25/06/20/20 88584 BRETT ITITERTON ELECTRICAL AND AIR COND! ELECTRICAL SERVICES 5.560.4 25/06/20/20 88584 BRETT ITITERTON ELECTRICAL AND AIR COND! ELECTRICAL SERVICES 5.560.4 25/06/20/20 88584 BRETT ITITERTON ELECTRICAL AND AIR COND! ELECTRICAL SERVICES 5.560.4 25/06/20/20 88584 BRETT ITITERTON ELECTRICAL AND AIR COND! ELECTRICAL SERVICES 5.560.4 25/06/20/20 88584 BRETT ITITERTON ELECTRICAL AND AIR COND! ELECTRICAL SERVICES 5.560.4 25/06/20/20 88584 BRETT ITITERTON ELECTRICAL AND AIR COND! ELECTRICAL SERVICES 5.560.4 25/06/20/20 88584				
14/06/2022 83728 38.8121 38.87M.O.N.MURRAY				435.00
3/06/2022 87783 BRETT TITTERTON ELECTRICAL AND AIR CONDI ELECTRICAL SERVICES 1,505.0 16/06/2022 8082 BRETT TITTERTON ELECTRICAL AND AIR CONDI ELECTRICAL SERVICES 12,880.0 23/06/2022 88340 BRETT TITTERTON ELECTRICAL AND AIR CONDI ELECTRICAL SERVICES 258.3 29/06/2022 883540 BRETT TITTERTON ELECTRICAL AND AIR CONDI ELECTRICAL SERVICES 5,570.4			ART SALES	49.00
23/06/2022 88340 BRETT TITTERTON ELECTRICAL AND AIR CONDI ELECTRICAL SERVICES 258.3 29/06/2022 88384 BRETT TITTERTON ELECTRICAL AND AIR CONDI ELECTRICAL SERVICES 5,620.4				1,505.00
29/06/2022 88584 BRETT TITTERTON ELECTRICAL AND AIR CONDI ELECTRICAL SERVICES 5,620.41				12,838.00
	23/06/2022 88340			258.35
Alphanes and humanisms little seathers 200%		I BRE LL LILLERI ON ELECTRICAL AND AIR CONDI	ELECTRICAL SERVICES	5,620.40
			Type ceptarec	E04.77



LISTING OF PAYMENTS MADE
UNDER DELEGATED AUTHORITY
CONTRACTOR OF MALE SON

		LISTING OF PAYMENTS MADE UNDER DELEGATED AUTHORITY	
	CHEQUE PAYMENTS	FOR THE MONTH OF JUNE 2022 119267 - 119306	62,263.28
	ELECTRONIC FUNDS TRANSFER PAYMENTS	87653 - 88214 and 88218 - 88693	14,230,978.51
	TRUST ACCOUNT PAYMENTS PAYROLL PAYMENTS	EFT 88215 -88217 01.06.2022 - 30.06.2022	107,060.78 1,597,481.94
	INTERNAL PAYMENT VOUCHERS	DD 4894 - 4927	151,343.90
			16,149,128.41
16/06/2022 87959	BRIDGESTONE	TYRE SERVICES	711.04
23/06/2022 88235 16/06/2022 88018	BRIDGESTONE BRIONEY MCLEAN	TYRE SERVICES STAFF REIMBURSEMENT	676.48 55.12
16/06/2022 88124	BROAD CONSTRUCTION PTY LTD	CONSTRUCTION SERVICES - BPACC	856,202.34
29/06/2022 88610 29/06/2022 88677	BROAD CONSTRUCTION PTY LTD BROADWATER BRICK PAVING	CONSTRUCTION SERVICES - BPACC PAVING SERVICES	1,765,411.80 5,342.40
29/06/2022 88618	BS & RJ FIELD	STAFF REIMBURSEMENT	196.00
16/06/2022 88191 29/06/2022 88665	BSA ADVANCED PROPERTY SOLUTIONS BSA ADVANCED PROPERTY SOLUTIONS	AIR CONDITIONING SERVICES AIR CONDITIONING SERVICES	1,075.25 4,573.76
3/06/2022 87873	BSEWA	ELECTRICAL SERVICES	17,895.49
16/06/2022 88176	BSEWA	ELECTRICAL SERVICES	2,236.56
23/06/2022 88428 29/06/2022 88647	BSEWA BSEWA	ELECTRICAL SERVICES ELECTRICAL SERVICES - FORESHORE TURBINE REPLACEMENT	3,522.53 36,036.00
30/06/2022 88692	BSEWA	ELECTRICAL SERVICES	4,523.75
3/06/2022 87801 16/06/2022 88108	BUILDING SUPPLIES AND HIRE BUILDING SUPPLIES AND HIRE	BUILDING SUPPLIES BUILDING SUPPLIES	59.70 107.40
29/06/2022 88600	BUILDING SUPPLIES AND HIRE	BUILDING SUPPLIES	289.30
29/06/2022 88586 3/06/2022 87875	BUNBURY TRUCKS BUNNINGS BUILDING SUPPLIES	PLANT PURCHASES / SERVICES / PARTS HARDWARE SUPPLIES	1,059.65 2,688.87
3/06/2022 87875 16/06/2022 88178	BUNNINGS BUILDING SUPPLIES	HARDWARE SUPPLIES	2,962.93
23/06/2022 88430	BUNNINGS BUILDING SUPPLIES	HARDWARE SUPPLIES	822.34
29/06/2022 88648 30/06/2022 88687	BUNNINGS BUILDING SUPPLIES BURGESS RAWSON WA PTA TRUST	HARDWARE SUPPLIES LEGAL SERVICES	1,587.87 550.00
29/06/2022 88612	BUSINESS EVENTS PERTH	MEMBERSHIP BUSINESS TOURISM	2,370.50
3/06/2022 87718 16/06/2022 88005	BUSSELTON AGRICULTURAL SERVICES (WA) PTY BUSSELTON AGRICULTURAL SERVICES (WA) PTY	RURAL SUPPLIES RURAL SUPPLIES	275.00 54.00
23/06/2022 88275	BUSSELTON AGRICULTURAL SERVICES (WA) PTY	RURAL SUPPLIES	3,840.00
3/06/2022 87876	BUSSELTON AND SUGITO SISTER CITIES ASSOC	SISTER CITY COMMITTEE	2,249.37
16/06/2022 87998 16/06/2022 87965	BUSSELTON AUTO ELECTRICS BUSSELTON BEARING SERVICES	AUTO ELECTRICAL SERVICES BEARING SUPPLIES	3,059.42 1,143.88
3/06/2022 87878	BUSSELTON BITUMEN SERVICE	EARTHMOVING SERVICES	566.50
8/06/2022 87928 29/06/2022 88650	BUSSELTON BITUMEN SERVICE BUSSELTON BITUMEN SERVICE	EARTHMOVING SERVICES - DUNS SPORTING COMPLEX CARPARK AND COURTS EARTHMOVING SERVICES - BARNARD PARK & BUAYANUP DRAIN	77,648.20 56,538.04
30/06/2022 88693	BUSSELTON BITUMEN SERVICE	EARTHMOVING SERVICES - DUNS SPORTING COMPLEX CARPARK AND COURTS	463,225.34
3/06/2022 87802 16/06/2022 88109	BUSSELTON BUILDING PRODUCTS BUSSELTON BUILDING PRODUCTS	BUILDING PRODUCT SUPPLIER BUILDING PRODUCT SUPPLIER	621.57 2,799.32
23/06/2022 88364	BUSSELTON BUILDING PRODUCTS BUSSELTON BUILDING PRODUCTS	BUILDING PRODUCT SUPPLIER	2,799.32
29/06/2022 88601	BUSSELTON BUILDING PRODUCTS	BUILDING PRODUCT SUPPLIER	516.50
23/06/2022 88225 29/06/2022 88658	BUSSELTON CITY FC BUSSELTON COMMUNITY GARDEN	WORKSHOP CATERING NURSERY SERVICES	5,000.00 596.00
23/06/2022 88441	BUSSELTON FOOTBALL & SPORTSMAN'S CLUB	ELECTRICITY REIMBURSEMENT	23,069.04
3/06/2022 87881 16/06/2022 87945	BUSSELTON HOSPICE INC BUSSELTON HYDRAULIC SERVICES INC	MEDICAL SERVICES HYDRAULIC SERVICES	500.00 3,849.06
3/06/2022 87762	BUSSELTON LOCAL ORGANISING COMMITTEE INC	IRONMAN 2021	2,000.00
3/06/2022 87668	BUSSELTON LOCKSMITH	SECURITY SUPPLIES	1,076.90
23/06/2022 88233 29/06/2022 88495	BUSSELTON LOCKSMITH BUSSELTON LOCKSMITH	SECURITY SUPPLIES SECURITY SUPPLIES	261.80 302.50
3/06/2022 87858	BUSSELTON MOTORS	VEHICLE PURCHASES 2 X PAIERO SPORTS	88,646.90
16/06/2022 88158 23/06/2022 88412	BUSSELTON MOTORS BUSSELTON MOTORS	VEHICLE PURCHASES / SERVICES / PARTS VEHICLE PURCHASES / SERVICES / PARTS	889.75 38,408.30
29/06/2022 88634	BUSSELTON MOTORS	VEHICLE PURCHASES / SERVICES / PARTS	692.18
3/06/2022 87864 16/06/2022 88168	BUSSELTON PEST & WEED CONTROL BUSSELTON PEST & WEED CONTROL	PEST CONTROL SERVICES PEST CONTROL SERVICES	763.40 855.80
23/06/2022 88419	BUSSELTON PEST & WEED CONTROL	PEST CONTROL SERVICES PEST CONTROL SERVICES	246.40
29/06/2022 88642	BUSSELTON PEST & WEED CONTROL	PEST CONTROL SERVICES	539.00
3/06/2022 87855 16/06/2022 88154	BUSSELTON RETRAVISION - DORSETT RETAIL P BUSSELTON RETRAVISION - DORSETT RETAIL P	ELECTRICAL SERVICES ELECTRICAL SERVICES	2,569.60 266.00
29/06/2022 88631	BUSSELTON RETRAVISION - DORSETT RETAIL P	ELECTRICAL SERVICES	3,810.00
3/06/2022 87727 29/06/2022 88535	BUSSELTON REWINDS BUSSELTON REWINDS	PLANT PURCHASES/SERVICES / PARTS PLANT PURCHASES/SERVICES / PARTS	1,571.33 88.00
23/06/2022 88248	BUSSELTON RUNNERS CLUB INC	SPONSORSHIP	9,000.00
23/06/2022 88433 16/06/2022 87999	BUSSELTON STATE EMERGENCY SERVICE BUSSELTON STOCKFEEDS & PET SUPPLIES	PETTY CASH REIMBURSEMENT ANIMAL SUPPLIES	899.33 125.00
29/06/2022 88599	BUSSELTON SUBIE SERVICE	AUTOMOTIVE SERVICE AND REPAIR	293.62
16/06/2022 88160 29/06/2022 88636	BUSSELTON TELEPHONES & TECHNOLOGY	COMMUNICATION SERVICES COMMUNICATION SERVICES	575.55
29/06/2022 88636 3/06/2022 87716	BUSSELTON TELEPHONES & TECHNOLOGY BUSSELTON TOWING SERVICE	TOWING SERVICES TOWING SERVICES	89.75 120.00
16/06/2022 88162	BUSSELTON UPHOLSTERERS	UPHOLSTERY SERVICES	192.50
	BUSSELTON WATER BUSSELTON WATER	WATER SERVICES WATER SERVICES	536.98 24,027.20
16/06/2022 88142 23/06/2022 88400		WATER SERVICES	23,490.60
23/06/2022 88400 29/06/2022 88623	BUSSELTON WATER		
23/06/2022 88400 29/06/2022 88623 3/06/2022 87709	CAPE AUTOMATION	BOOM GATE ACCESS CONTROL	282.50
23/06/2022 88400 29/06/2022 88623		BOOM GATE ACCESS CONTROL BOND REPUND CATERING	
23/06/2022 88400 29/06/2022 88623 3/06/2022 87709 3/06/2022 87798 23/06/2022 88273 16/06/2022 88007	CAPE AUTOMATION CAPE NATURALISTE GYMNASTICS ACADEMY CAPE NATURALISTE P&C CAFE CAPE SHADES PTV LTD	BOOM GATE ACCES CONTROL BOOM REFUND CATERING SHADE SAILS	282.50 400.00 231.00 1,740.00
23/06/2022 88400 29/06/2022 88623 3/06/2022 87709 3/06/2022 87798 23/06/2022 88273	CAPE AUTOMATION CAPE NATURALISTE GYMNASTICS ACADEMY CAPE NATURALISTE P&C CAFE	BOOM GATE ACCESS CONTROL BOND REPUND CATERING	282.50 400.00 231.00
23/06/2022 88400 29/06/2022 88623 3/06/2022 87709 3/06/2022 87798 23/06/2022 88273 16/06/2022 88007 3/06/2022 8788 16/06/2022 8788 16/06/2022 87880 3/06/2022 87880	CAPE ALTOMATION CAPE NATURALISTE GYMNASTICS ACADEMY CAPE NATURALISTE PAC CAPE CAPE NATURALISTE PAC CAPE CAPE TO CAPE EXCAVATIONS CAPITAL FINANCE AUSTRALIALTO CAPITAL FINANCE SPYLTD AT FCR HEATH FAM	BOOM GATE ACCESS CONTROL BOOM GATEMON CATERING SHADE SAILS BOOM REFUND LEASING PAYMENTS BOOM DEFUND LEASING PAYMENTS BOOM DEFUND	282.50 400.00 231.00 1,740.00 25,000.00 26,412.79 2,500.00
23/06/2022 88400 29/06/2022 88623 3/06/2022 87799 3/06/2022 87798 23/06/2022 88273 16/06/2022 88207 3/06/2022 87889 16/06/2022 87827 3/06/2022 87828 3/06/2022 87828 3/06/2022 87828 3/06/2022 87827 3/06/2022 3/06/20	CAPE AUTOMATION CAPE NATURALISTE GYMNASTICS ACADEMY CAPE NATURALISTE REC CAPE CAPE SHADES PTV LTD CAPE TO CAPE EXCAVATIONS CAPITAL HIMANCE AUSTRALIA LTD	BOOM GATE ACCESS CONTROL BOND REFUND CATERING SHADE SAILS SHADE SAILS LEASING PAYMENTS BOOM REFUND BOOM REFUND BOOM REFUND	282.50 400.00 231.00 1,740.00 25,000.00 26,412.79 2,500.00
23/06/2022 88400 29/06/2022 88623 3/06/2022 87709 3/06/2022 87798 23/06/2022 8789 16/06/2022 88007 3/06/2022 8789 16/06/2022 87828 3/06/2022 37828 3/06/2022 37827 16/06/2022 88707	CAPE AUTOMATION CAPE HATURALISTE GYMNASTICS ACADEMY CAPE HATURALISTE FRAC CAPE CAPE SHADES PTY LTD CAPE SHO CAPE EXCAVATIONS CAPITAL FINANCE AUSTRALIA LTD CAPITAL FINANCE SPTY LTD AFF CR HEATH FAM CARNE NOMINEES PTY LTD AFF CR HEATH FAM CARNE NOMINEES PTY LTD AFF CR HEATH FAM CARNE NOMINEES PTY LTD AFF CR HEATH FAM CARNE MULHHARMN CARNO MULHHARMN	BOOM GATE ACCESS CONTROL BOOM GATEMOT CATERING SHADE SAILS BOOM BEFUND LILAINED PAYMEMETS BOOM BEFUND BOOM BEFUND ART SAILS GOOD BEFUND ART SAILS GOOD GETUND GOOD GETUND GOOD GETUND GOOD GETUND GOOD GETUND GOOD	282.50 400.00 231.00 1,740.00 25,000.00 26,412.79 2,500.00 2,500.00 336.00 470.60
23/06/2022 88400 29/06/2022 88623 3/06/2022 87709 3/06/2022 87709 3/06/2022 87709 3/06/2022 88207 3/06/2022 88207 3/06/2022 87829 3/06/2022 87829 16/06/2022 87820 3/06/2022 87827 16/06/2022 87827 3/06/2022 87827	CAPE AUTOMATION CAPE NATURALIST GYMNASTICS ACADEMY CAPE HATURALIST FRAC CAFE CAPE SHADES PTY LTD CAPE TO CAPE EXCAVATIONS CAPITAL FINANCE AUSTRICAL LTD CARNIN COMMISES PTY LTD ATT FIRP MARSHAM CARNIN COMMISES PTY LTD ATT FIRP MARSHAM CASOL MULHERS CASOL MULHERS CASOL MULHERS CASOL MULHERS CASOL SOUTH OF CASO	BOOM GATE ACCESS CONTROL BOOM GATE MACCESS CATERING CATERING SHADE SAILS BOOM GATE AURILL LEARNIN PAYMENTS BOOM REFUND BOOM REFUND BOOM REFUND BOOM REFUND BOOM REFUND GOOD REFUND BOOM RE	282.50 400.00 231.00 1,740.00 25,000.00 26,412.79 2,500.00 336.00 470.60 36,326.60
23/06/2022 88400 29/06/2022 88623 3/06/2022 87709 3/06/2022 87798 23/06/2022 8789 16/06/2022 88007 3/06/2022 8789 16/06/2022 87828 3/06/2022 37828 3/06/2022 37827 16/06/2022 88707	CAPE AUTOMATION CAPE NATURALIST GYMNASTICS ACADEMY CAPE HATURALIST FACCAFE CAPE SHODES PTY LTD CAPE TO CAPE DICCAYATIONS CAPITAL FINANCE AUSTRICAL LTD CARNE ROMINES PY LTD ATT ATT FIRM CARNE ROMINES PY LTD ATT FIRP MARSHAM CASHON MOMERTS PY LTD ATT FIRP MARSHAM CASHON MULHERS PY LTD ATT FIRP MARSHAM CASHON MULHERS PY LTD ATT FIRP MARSHAM CASHONIA HOUSE TO STRAFFE SOLUTIONS PY LTD CB TRAFFE SOLUTIONS PY LTD CB TRAFFE SOLUTIONS PY LTD	BOOM GATE ACCESS CONTROL BOOM GATE MACCESS CONTROL CATERING 9-HADE SAIS BOOM REFUND LEARNO PAYMENTS BOOM REFUND BOOM REFUND BOOM REFUND BOOM REFUND GOOD REFUND THE SAIS GOOD REFUND THE SAIS GOOD REFUND THE SAIS	282.50 400.00 231.00 1,740.00 25,000.00 26,412.79 2,500.00 2,500.00 336.00 470.60
23/06/2022 88400 3/06/2022 87798 3/06/2022 87798 3/06/2022 87798 3/06/2022 88023 16/06/2022 88023 16/06/2022 88023 16/06/2022 88020 3/06/2022 87828 3/06/2022 87828 3/06/2022 87828 3/06/2022 87828 3/06/2022 87828 3/06/2022 87828 3/06/2022 87828 3/06/2022 87828 3/06/2022 87828 3/06/2022 87828 3/06/2022 87828 3/06/2022 87828 3/06/2022 87828 88045 23/06/2022 88045	CAPE AUTOMATION CAPE HATURALISTE GYMNASTICS ACADEMY CAPE HATURALISTE FRAC CAPE CAPE SHADES PTY LTD CAPE SHOOD STORY CAPE HADES PTY LTD CAPE TO CAPE EXCAVATIONS CAPITAL FINANCE AUSTRALIA LTD CARNE NOMINEES PTY LTD AFT CR HEATH FAM CARNIC MULHHARN CARNO MULHHARN CARNO MULHHARN CARNO MULHHARN CE STAFFIC SOLUTIONS PTY LTD	BOOM GATE ACCESS CONTROL BOOM GATE ACCESS CONTROL CATERING SHADE SAILS BOOM BEFUND LILAINED PAYMEMETS BOOM BEFUND BOOM BEFUND GOOM BEFUND ART SAILS GUC REFUND TRAFFIC MANAGEMENT SERVICES	282.59 400.00 233.00 1,740.00 25,000.00 26,412.79 2,500.00 336.00 470.60 36,326.60 14,172.15 10,514.65 7,399.86
23/06/2022 88403 3/06/2022 88703 3/06/2022 87798 3/06/2022 87798 23/06/2022 88207 3/06/2022 88007 3/06/2022 88007 3/06/2022 88007 3/06/2022 8798 3/06/2022 8798 3/06/2022 8793 3/06/2022 8793 3/06/2022 8793 3/06/2022 8793 3/06/2022 8793 3/06/2022 8793 3/06/2022 8795 3/06/2022 88007 3/06/2022 8795 3/06/2022 88007 3/06/2022 88007 3/06/2022 88007 3/06/2022 88007 3/06/2022 88007 3/06/2022 88007 3/06/2022 88008	CAPE ALTOMATION CAPE NATURALIST GYMNASTICS ACADEMY CAPE NATURALIST FRAC CAPE CAPE SHADES PYL TD CAPE TO CAPE SECANTIONS CAPTIAL INMANCE AUSTRALIA LTD CARNIC NORMICES PYL LTD AFF CR HEATH FAM CARNIC NORMICES PYL LTD AFF CR HEATH FAM CARNIC NORMICES PYL LTD AFF LTD CARNIC NORMICES PYL LTD AFF LTD CARNIC MOLITARY CARNIC MOLITARY CARNIC MOLITARY CARNIC MOLITARY CARNIC SOLUTIONS PYL TD CB TRAFFE SOLUTIONS PYL TD	BOOM GATE ACCESS CONTROL BOOM GATE ACCESS CONTROL CATERING 9-HADE SAIS BOOM BEFUND LEASING PAYMENTS BOOM REFUND BOOM REFUND BOOM REFUND BOOM REFUND BOOM REFUND TAT SAILS GIC REFUNDS GIC REFUNDS TRAFFIC MANAGEMENT SERVICES	282.59 400.00 233.00 1,740.00 25,000.00 26,412.79 2,500.00 36,026.60 470.60 36,126.60 14,172.15 10,514.65 7,399.86 51.19
23/06/2022 88400 92 93/06/2023 88400 92 93/06/2023 8706 92 93/06/2023 8706 92 93/06/2023 88273 93/06/2023 88273 93/06/2023 8826 93/06/2023 882	CAPE ALTOMATION CAPE HATURALIST GYMNASTICS ACADEMY CAPE HATURALIST FRAC CAPE CAPE SHADES PTY LTD CAPE TO CAPE FICANATIONS CAPTAL RISMANCA AUSTRALIA LTD CARNER KOMMREES PTY LTD ATF CR HEATH FAM CARNER KOMMREES PTY LTD ATF LTD CARNER KOMMREES PTY LTD ATF LTD CARNER KOMMREES PTY LTD ATF LTD CARNER KOMMREES PTY LTD CARNER MOLITORIST PTY LTD CER TRAPHES COLUTIONS PTY LTD CHARLES & GENERALISMANCH REFERE CHARLES & CRUTCH REFERE CHARLES AUSTRALISMANCH RE	BOOM GATE ACCESS CONTROL BOOM BEFUND CATERING 9-HADE SAIS BOOD BEFUND LEASING PARMENTS BOOM REFUND BOOM REFUND BOOM REFUND CATE SAIS GUE REFUND GUE REFUND THATFIC MANAGEMENT SERVICES TRAFFIC MANAGEM	282.59 400.00 231.00 1,740.00 25,000.00 26,612.79 2,500.00 356.00 470.60 14,172.15 10,314.65 7,399.86 51.19 200.00 19.60
23/06/2022 8/400 23/06/2022 8/200 23/06/2020 8/200 23/06/2020 8/200 23/06/2020 8/200 23/06/2020 8/200 23/06/2020 8/200 23/06/2020 8/200 23/06/2020 8/200 23/06/2020 8/200 23/06/2020 8/200 23/06/2020 8/200 23/06/2020 8/200 23/06/2020 8/200 23/06/2020 8/200 23/06/2020 8/200	CAPE ALTOMATION CAPE HATURALISTE GYMNASTICS ACADEMY CAPE HATURALISTE FRECAPE CAPE HADEN PTY LTD CAPE HO CAPE EXCAVATIONS CAPTAL FINANCE AUSTRALIA LTD CARNET NORMEES PTY LTD AFF CR HEATH FAM CARNET NORMEES PTY LTD AFF CR HEATH FAM CARNO MULHHARN CARNO MULHHARN CARNO MULHHARN CARNO MULHHARN CARNO MULHHARN CER TAPFIC SOLUTIONS PTY LTD CER TRAPFIC SOLUTIONS PTY LTD CER TRAPFIC SOLUTIONS PTY LTD CER TRAPFIC SOLUTIONS PTY LTD CHARLES & GENTYMYE REFERE CHARLES AGENTYMYE REFERE	BOOM GATE ACCESS CONTROL BOOM GATE ACCESS CONTROL CATERING SHADE SAILS BOOM BEFUND LILAINED PAYMEMETS BOOM BEFUND BOOM BEFUND GOOD BEFUND ART SAILS GIC REFUNDS TRAFFIC MANAGEMENT SERVICES BATE REFUND ART SAILES BOOM BEFUND ART SAILES	282.50 490.00 231.00 1,740.00 25,000.00 26,412.79 2,500.00 2,500.00 470.60 470.60 15,172.15 10,514.65 7,399.66 51.19 200.00 18,60
23/06/2022 88400 92 93/06/2023 88400 92 93/06/2023 8706 92 93/06/2023 8706 92 93/06/2023 88273 93/06/2023 88273 93/06/2023 8826 93/06/2023 882	CAPE ALTOMATION CAPE HATURALIST GYMNASTICS ACADEMY CAPE HATURALIST FRAC CAPE CAPE SHADES PTY LTD CAPE TO CAPE FICANATIONS CAPTAL RISMANCA AUSTRALIA LTD CARNER KOMMREES PTY LTD ATF CR HEATH FAM CARNER KOMMREES PTY LTD ATF LTD CARNER KOMMREES PTY LTD ATF LTD CARNER KOMMREES PTY LTD ATF LTD CARNER KOMMREES PTY LTD CARNER MOLITORIST PTY LTD CER TRAPHES COLUTIONS PTY LTD CHARLES & GENERALISMANCH REFERE CHARLES & CRUTCH REFERE CHARLES AUSTRALISMANCH RE	BOOM GATE ACCESS CONTROL BOOM GATE ACCESS CONTROL CATERING SHADE SAILS BOOM BEFUND LEANING PAYMENTS BOOM BEFUND BOOM BEFUND ART SALES GLC REFUNDS TRAFFIC MANAGEMENT SERVICES TRAFFIC MANAGEMENT SERVICES TRAFFIC MANAGEMENT SERVICES TRAFFIC MANAGEMENT SERVICES ATT REFUND ART SALES BAT REFUND ART SALES BAT REFUND ART SALES BAT REFUND ART SALES BAT	282.59 400.00 231.00 1,740.00 25,000.00 26,612.79 2,500.00 356.00 470.60 14,172.15 10,314.65 7,399.86 51.19 200.00 19.60
23/06/2022 88909 23/06/2022 87709 33/06/2022 87709	CAPE ALTOMATION CAPE NATURALIST GYMNASTICS ACADEMY CAPE NATURALIST PAC CAPE CAPE SHADES PYL TD CAPE TO CAPE RECAVATIONS CAPTIAL INMANCE AUSTRALIA LTD CARNIC ROMINEES PYL LTD ATF CR HEATH FAM CARNIC ROMINEES PYL LTD ATF LTD CARNIC ROMINEES PYL LTD ATF LTD CARNIC ROMINEES PYL LTD ATF LTD CARNIC ROMINEES PYL LTD CARNIC ROMINES PYL LTD CER TRAFFE SOLUTIONS PYL LTD CER TRAFFE SOLUTIONS PYL LTD CHARLES A GENTLOTON STRUCTURE PER CHARLES A CONTINUE REFERE CHARLES AND STUDIOS CHARLES A DESIGNS CHARLES A DESIGNS CHARLES AL LEWIN CHARLES A DESIGNS CHARLES AL LEWIN	BOOM GATE ACCESS CONTROL BOOM GATE ACCESS CONTROL CATERING SHADE SAIS BOOD BEFUND LEASING PARMENTS BOOD BEFUND LEASING PARMENTS BOOD BEFUND ACT SALES GCC REVINDS GCC REVINDS GCC REVINDS TRAFFIC MANAGEMENT SERVICES TRAFFIC MANA	282.50 480.00 231.00 1,744.00 25,000.00 25,000.00 2,500.00 316.00 316.00 470.60 470.60 16,126.00 16,126.00 17,199.86 5,116.00 11,100 16
23/06/2022 8/960 23/06/2022 8/706 23/06/2022 8/706 23/06/2022 8/706 23/06/2022 8/706 23/06/2022 8/706 23/06/2022 8/736 23/06/2022 8/738 23/06/2022 8/738 23/06/2022 8/738 23/06/2022 8/738 23/06/2022 8/738 23/06/2022 8/738 23/06/2022 8/738 23/06/2022 8/738 23/06/2022 8/736	CAPE ALTOMATION CAPE HATURALISTE GYMNASTICS ACADEMY CAPE HATURALISTE FRECAPE CAPE HATURALISTE FRECAPE CAPE HADES PTY LTD CAPE HO CAPE EXCAVATIONS CAPITAL FINANCA AUSTRALIA LTD CARNEN COMMERCE PTY LTD AFT CR HEATH FAM CARNEN COMMERCE PTY LTD AFT CR HEATH FAM CARNON MULHHARN CARNON MULHHARN CARNON MULHHARN CASANDRA HOOLS CE TRAFFIC SOLUTIONS PTY LTD CE TRAFFIC SOLUTIONS PTY LTD CE TRAFFIC SOLUTIONS PTY LTD CHARLES & GENTYVIE KEEPER CH	BOOM GATE ACCESS CONTROL BOOM GATE ACCESS CONTROL CATERING SHADE SAILS BOOM BEFUND LEANING PAYMEMETS BOOM BEFUND BOOM BEFUND ART SALES GLC REFUNDS TRAFFIC MANAGEMENT SERVICES ATT REFUND ART SALES BAT REFUND ART SALES ART GO WORKSHOP ART SALES	282 50 480.00 231.00 1,744.00 25,000.00 2,500.00 2,500.00 336.00 470.60 45,127 10,514.65 10,514.65 11,19 200.00 11,19.60 66,53.00 400.00 400.00 400.00
23/06/2022 8/400 23/06/2022 8/200	CAPE ALTOMATION CAPE HATURALISTE GYMNASTICS ACADEMY CAPE HATURALISTE FRECAPE CAPE HATURALISTE FRECAPE CAPE HADES PTY LTD CAPE HO CAPE EXCAVATIONS CAPITAL FINANCE AUSTRALIA LTD CARNE NOMINEES PTY LTD AFT CR HEATH FAM CARNE NOMINEES PTY LTD AFT CR HEATH FAM CARNE NOMINEES PTY LTD AFT CR HEATH FAM CARNE NOMINEES PTY LTD CARNE FRECAPE TO AFT CR HEATH FAM CARNOR MULHEARN CASANDRA HOOLS CE TRAFFIC SOLUTIONS PTY LTD CE TRAFFIC SOLUTIONS PTY LTD CE TRAFFIC SOLUTIONS PTY LTD CHARLES & GENTYNYE KEEPER CHARLES & GENTYNYE	BOOM GATE ACCESS CONTROL BOOM GATE ACCESS CONTROL CATERING SHADE SAILS BOOM BEFUND LEANING PAYMENTS BOOM BEFUND ART SALES GLC REFUNDS TRAFFE MANAGEMENT SERVICES TRAFFE MANAGEMENT SERVICES TRAFFE MANAGEMENT SERVICES TRAFFE MANAGEMENT SERVICES ATT REFUND ART SALES ART REFUND ART SALES ART REFUND ART SALES ART REFUND ART SALES ART SALES ART SALES ART SALES ART GCO WORKSHOP ART SALES	282 50 480.00 231.00 1,744.00 25,000.00 25,000.00 2,500.00 386.00 470.80 451.25 10,514.65 11,19 200.00 1180.00 400.00 400.00 400.00 400.00 400.00 400.00 430.00 400.00 430.00 430.00 430.00 430.00 430.00 430.00 430.00 430.00 430.00 430.00 430.00 430.00 430.00 430.00 430.00 430.00 430.00
23/06/2022 88400 23/06/2022 88706 23/06/2022 87706 23/06/2022 87706 23/06/2022 88773 23/06/2022 88773 23/06/2022 88773 23/06/2022 87888 23/06/2022 87888 23/06/2022 87888 23/06/2022 87888 23/06/2022 87888 23/06/2022 87888 23/06/2022 87888 23/06/2022 87888 23/06/2022 87888 23/06/2022 87888 23/06/2022 87888 23/06/2022 87888 23/06/2022 87888 23/06/2022 87888 23/06/2022 87888 23/06/2022 88783 23/06/2022 88783 23/06/2022 88783	CAPE ALTOMATION CAPE HATURALIST GYMNASTICS ACADEMY CAPE HATURALIST FRAC CAPE CAPE SHADES PTY LTD CAPE TO CAPE ENCAVATIONS CAPTION OF THE CAPE TO CAPE CAPTION OF THE CAPE TO CAPE CAPTICAL STRUCK AUSTRALIA LTD CARRIER CHOMMEES PTY LTD ATT CR HEATH FAM CAROL MULHARAN CAROL MULHA	BOOM GATE ACCESS CONTROL BOOM GATE ACCESS CONTROL BOOM DEFELIND CATERING SHADE SAIS BOOD BEFLIND LIASING PAYMENTS BOOD BEFLIND ART SALES GLC REFUND ART SALES TRAFFIC MANAGEMENT SERVICES FRAFT REFUND BOOD REFUND BOOD REFUND ART SALES ART SALES ART SALES FRAFT GO WORKSHOP ART GO WORKSHOP ART SALES FRAFT EQUIPMENT SERVICES FIRE EQUIPMENT SERVICES	282.50 480.00 231.00 1,740.00 25,000.00 25,000.00 2,500.00 479.60 45.25 45.25 45.26 45.26 2,500.00 16.25 10.344.65 2,399.86 66.50 118.00 400.00 4.20 3.340.00 4.30 3.340.00 3.340.00 3.340.00 3.340.00 3.340.00 3.340.00 3.340.00 3.340.00 3.340.00 3.340.00
23/06/2022 8/400 23/06/2022 8/200	CAPE ALTOMATION CAPE HATURALISTE GYMNASTICS ACADEMY CAPE HATURALISTE FRECAPE CAPE HATURALISTE FRECAPE CAPE HADES PTY LTD CAPE HO CAPE EXCAVATIONS CAPITAL FINANCE AUSTRALIA LTD CARNE NOMINEES PTY LTD AFT CR HEATH FAM CARNE NOMINEES PTY LTD AFT CR HEATH FAM CARNE NOMINEES PTY LTD AFT CR HEATH FAM CARNE NOMINEES PTY LTD CARNE FRECAPE TO AFT CR HEATH FAM CARNOR MULHEARN CASANDRA HOOLS CE TRAFFIC SOLUTIONS PTY LTD CE TRAFFIC SOLUTIONS PTY LTD CE TRAFFIC SOLUTIONS PTY LTD CHARLES & GENTYNYE KEEPER CHARLES & GENTYNYE	BOOM GATE ACCESS CONTROL BOOM GATE ACCESS CONTROL CATERING SHADE SAIS BOOD BEFUND LIASING PAYMENTS BOOD BEFUND BOOD BEFUND ART SALES CIC. REFUND ART SALES TRAFFIC MANAGEMENT SERVICES FRAFFIC MANAGEM	282 50 480.00 231.00 1,744.00 25,000.00 25,000.00 2,500.00 386.00 470.80 451.25 10,514.65 11,19 200.00 1180.00 400.00 400.00 400.00 400.00 400.00 400.00 430.00 400.00 430.00 430.00 430.00 430.00 430.00 430.00 430.00 430.00 430.00 430.00 430.00 430.00 430.00 430.00 430.00 430.00 430.00
23/06/2022 8/960 23/06/2023 8/970 23/06/2023 8/709	CAPE ALTOMATION CAPE HATURALIST GYMNASTICS ACADEMY CAPE HATURALIST GYMNASTICS ACADEMY CAPE HADEN STYLED CARNE NOMINES SPYLED AFT GREATH FAM CARNE NOMINES SPYLED AFT GREATH FAM CARNE NOMINES SPYLED CARNE HADEN CHARLES AGENTYME KEEPE CHARLES A	BOOM GATE ACCESS CONTROL BOOM GATE ACCESS CONTROL CATERING SHADE SAILS BOOM BEFUND LEANING PAYMENTS BOOM BEFUND ART SALES GLC REFUNDS TRAFFIC MANAGEMENT SERVICES TRAFFIC MANAGEMENT SERVICES TRAFFIC MANAGEMENT SERVICES TRAFFIC MANAGEMENT SERVICES ART REFUND ART SALES	282 50 480.00 231.00 1,740.00 25,000.00 25,000.00 25,000.00 35,000.00 336.00 470.60 45,122 10,514.65 10,514.65 11,19 200.00 138.00 400.
23/06/2022 88400 23/06/2023 87700 33/06/2023 87700 33/06/2023 87700 33/06/2023 87700 33/06/2023 87700 33/06/2023 87700 33/06/2023 87700 33/06/2023 87700 33/06/2023 87700 33/06/2023 87800 33/06/2023 87800 33/06/2023 87800 33/06/2023 87800 33/06/2023 87800 33/06/2023 87800 33/06/2023 87800 33/06/2023 87705 33/06/2023 88700	CAPE AUTOMATION CAPE HATURALISTE GYMNASTICS ACADEMY CAPE HATURALISTE PRIC CAPE CAPE SHADES PTY LTD CAPE TO CAPE EXCLAVATIONS CAPTIAL RINNACH AUSTRALIA LTD CARRING HOMBINES SPY LTD AIT CR HEATH FAM CARRING HOMBINES SPY LTD CER HAPPE SOLUTIONS SPY LTD CHARLES A GENORY OF CHARLES AND SPECIAL SPEC	BOOM GATE ACCESS CONTROL BOOM GATE ACCESS CONTROL CATERING SHADE SAIS BOOD BEFUND LIASING PAYMENTS BOOD BEFUND BOOD BEFUND ART SALES CIC. REFUND ART SALES TRAFFIC MANAGEMENT SERVICES FRAFFIC MANAGEM	28.2.5 (40.0) 400.0) 231.0 (1.740.0) 25.000.0 (25.000.0) 25.000.0 (25.000.0) 38.0 (25.000.0) 38.0 (35.000.0) 38.0 (35.000.0) 38.0 (35.000.0) 38.0 (35.000.0) 38.0 (35.000.0) 38.0 (35.000.0) 38.0 (35.000.0) 38.0 (35.000.0) 38.0 (35.000.0) 42.0 (35.000.0) 42.0 (35.000.0) 42.0 (35.000.0) 42.0 (35.000.0) 42.0 (35.000.0) 42.0 (35.000.0) 42.0 (35.000.0) 42.0 (35.000.0) 42.0 (35.000.0) 43.0 (35.000.0) 44.0 (35.000.0) 45.0 (35.000.0) 46.0 (35.000.0) 47.0 (35.000.0)



LISTING OF PAYMENTS MADE UNDER DELEGATED AUTHORITY FOR THE MONTH OF JUNE 2022 119267 - 119306 87653 - 88214 and RR718 - 88662

		CHEQUE PAYMENTS	119267 - 119306	62,263.28
		ELECTRONIC FUNDS TRANSFER PAYMENTS	87653 - 88214 and 88218 - 88693	14,230,978.51
		TRUST ACCOUNT PAYMENTS	EFT 88215 -88217	107,060.78
		PAYROLL PAYMENTS	01.06.2022 - 30.06.2022 DD 4894 - 4927	1,597,481.94 151,343.90
		INTERNAL PAYMENT VOUCHERS	DD 485% - 4927	16,149,128.41
				16,149,128.41
16/06/2022	87935	CITY OF BUSSELTON STAFF LOTTO	STAFF LOTTO	186.00
30/06/2022	88475	CITY OF BUSSELTON STAFF LOTTO	STAFF LOTTO	186.00
16/06/2022	87941	CITY OF BUSSELTON-SOCIAL CLUB	SOCIAL CLUB REIMBURSEMENT	202.00
30/06/2022	88481	CITY OF BUSSELTON-SOCIAL CLUB	SOCIAL CLUB REIMBURSEMENT	208.00
3/06/2022	87680	CIVIL/STRUCTURAL CONSULTING PTY LTD	STRUCTURAL INSPECTIONS	971.52
16/06/2022	87974	CIVIL/STRUCTURAL CONSULTING PTY LTD	STRUCTURAL INSPECTIONS	2,690.60
3/06/2022	87841	CJD EQUIPMENT PTY LTD	PLANT PURCHASES / SERVICES / PARTS	593.98
23/06/2022	88402	CID EQUIPMENT PTY LTD	PLANT PURCHASES / SERVICES / PARTS	65.22
29/06/2022	88626	CJD EQUIPMENT PTY LTD	PLANT PURCHASES / SERVICES / PARTS	801.47
16/06/2022	88188	CLEANAWAY	WASTE MANAGEMENT SERVICES	79,037.91
23/06/2022	88443	CLEANAWAY	WASTE MANAGEMENT SERVICES	20,653.77
29/06/2022	88660	CLEANAWAY CLEANAWAY CO PTY LTD	WASTE MANAGEMENT SERVICES	289.05
23/06/2022 16/06/2022	88276 88153	CLEANAWAY OPERATIONS PTY LTD	CHEMICAL DISPOSAL SERVICES MAINTENANCE PARTS WASHER	4,884.00 807.71
3/06/2022	87723	CLEANAWAY SOLID WASTE PTY LTD	WASTE DISPOSAL SERVICES	8,006.46
23/06/2022	88279	CLEANAWAY SOLID WASTE PTY LTD	WASTE DISPOSAL SERVICES	36,875.18
16/06/2022	88129	CLOCKMASTERS AUSTRALIA PTY LTD	CLOCKS AND CLOCK SUPPLIES	2,895.76
16/06/2022	88019	COATES CIVIL CONSULTING P/L	CIVIL ENGINEERING CONSULTING SERVICES	10,824.00
29/06/2022	88539	COATES CIVIL CONSULTING P/L	CIVIL ENGINEERING CONSULTING SERVICES	5,390.00
3/06/2022	87893	COCA-COLA AMATIL	GLC KIOSK PURCHASES	333.14
16/06/2022	88192	COCA-COLA AMATIL	GLC KIOSK PURCHASES	389.73
23/06/2022	88448	COCA-COLA AMATIL	GLC KIOSK PURCHASES	1,028.58
3/06/2022	87689	COLES.COM.AU	COUNCIL & STAFF REFRESHMENTS	1,253.10
16/06/2022	87990	COLES.COM.AU	COUNCIL & STAFF REFRESHMENTS	590.90
23/06/2022	88253	COLES.COM.AU	COUNCIL & STAFF REFRESHMENTS	225.65
29/06/2022	88511	COLES.COM.AU	COUNCIL & STAFF REFRESHMENTS	916.52
23/06/2022	88348 87741	COME. GRAZE. SOUTHWEST COMPUTER WEST	CATERING FOOD SERVICES INFORMATION TECHNOLOGY SUPPLIER	79.00 16,915.25
16/06/2022	87741 88029			16,915.25
16/06/2022 23/06/2022	88292	COMPUTER WEST COMPUTER WEST	INFORMATION TECHNOLOGY SUPPLIER INFORMATION TECHNOLOGY SUPPLIER	11,852.15
29/06/2022	88546	COMPUTER WEST	INFORMATION TECHNOLOGY SUPPLIER	1,938.75
3/06/2022	87691	CONNALKIT	PUBLIC ART & CONSULTING SERVICES	2,243.12
23/06/2022	88255	CONNALKIT	PUBLIC ART & CONSULTING SERVICES	1,345.78
23/06/2022	88305	CONNECTIVA PTY LTD	INFORMATION TECHNOLOGY	528.00
3/06/2022	87784	CONSULT DIRECT	CLEANING EQUIPMENT AND SERVICES	451.77
16/06/2022	88083	CONSULT DIRECT	CLEANING EQUIPMENT AND SERVICES	166.32
23/06/2022	88394	CORE OF WELLBEING	SPEAKER FEE PRESENTATION COB ED FORUM	500.00
23/06/2022	88333	CORRIB SILVER BAY DEVELOPMENTS PTY LTD	RATE REFUND	6,102.00
3/06/2022	87722	CORSIGN WA PTY LTD	SINGAGE AND TRAFFIC ACCESSORIES	2,273.70
16/06/2022	88008	CORSIGN WA PTY LTD	SINGAGE AND TRAFFIC ACCESSORIES	445.50
3/06/2022	87785	CORY CROMBIE	MOTIVATIONAL AND DISABILITY SPEAKER	600.00
23/06/2022	88342	COUNTRYWIDE COMMERCIAL CEILINGS	CEILING SERVICS	1,903.00
3/06/2022	87814	CR. MIKAYLA LOVE	COUNCILLOR PAYMENT	2,987.72
3/06/2022	87702	CR. P CARTER	COUNCILLOR PAYMENT	4,893.41
3/06/2022	87769 87678	CR. SUSAN RICCELLI CRANEFORD PLUMBING PTY LTD	COUNCILLOR PAYMENT PLUMBING SERVICES - BOVELL OVAL & MEELUP SEWERAGE	2,987.72 69,544.28
16/06/2022	87973	CRANEFORD PLUMBING PTY LTD	PLUMBING SERVICES - BOVELL OVAL SEWERAGE	98,592.47
23/06/2022	88240	CRANEFORD PLUMBING PTY LTD	PLUMBING SERVICES - BOVELL OVAL SEWERAGE	30,953.76
29/06/2022	88498	CRANEFORD PLUMBING PTY LTD	PLUMBING SERVICES - MEELUP SEWERAGE	53,445.93
30/06/2022	88684	CRANEFORD PLUMBING PTY LTD	PLUMBING SERVICES	4,465.00
23/06/2022	88347	CREATIVE HEART COUNSELLING	ARTIST WORKSHOP	2,400.00
29/06/2022	88588	CREATIVE HEART COUNSELLING	ARTIST WORKSHOP	2,400.00
3/06/2022	87892	CROSS SECURITY SERVICES	SECURITY SERVICES	453.64
16/06/2022	88190	CROSS SECURITY SERVICES	SECURITY SERVICES	770.00
23/06/2022	88447	CROSS SECURITY SERVICES	SECURITY SERVICES	2,268.20
3/06/2022	87804	CROWD BARRIERS WA	PEDESTRIAN FLOORING	910.80
16/06/2022	88046	CS LEGAL - CLOISTERS SQUARE	LEGAL RECOVERY ON RATING DEBTS	4,372.40
23/06/2022	88312	CS LEGAL - CLOISTERS SQUARE	LEGAL RECOVERY ON RATING DEBTS	8,906.25
30/06/2022	88688	CS LEGAL - CLOISTERS SQUARE	LEGAL RECOVERY ON RATING DEBTS	3,775.62
16/06/2022	87940 88480	CSA OFFICIAL RECEIPTS ACCOUNT CSA OFFICIAL RECEIPTS ACCOUNT	SALARY DEDUCTIONS SALARY DEDUCTIONS	711.02 998.95
30/06/2022	87736			
3/06/2022 29/06/2022	87736 88627	CSSTECH GROUP PTY LTD DA CHRISTIE PTY LTD	ICT SERVICES COOKTOP S- MEELUP BEACH, CASTLE ROCK, CENTENNIAL PARK	21,592.60 48,807.00
16/06/2022	88024	DATACOM SYSTEMS (AU) PTY LTD	COMPUTER EQUIPMENT AND SERVICES	15,693.79
29/06/2022	88544	DATACOM SYSTEMS (AU) PTY LTD	COMPUTER EQUIPMENT AND SERVICES COMPUTER EQUIPMENT AND SERVICES	6,597.39
29/06/2022	88516	DAVID GOODWIN	STAFF REIMBURSEMENT	171.39
3/06/2022	87880	DAVID MILDWATERS ELECTRICAL	MAINTENANCE SERVICES	568.08
16/06/2022	88184	DAVID MILDWATERS ELECTRICAL	MAINTENANCE SERVICES	5,203.99
23/06/2022	88436	DAVID MILDWATERS ELECTRICAL	MAINTENANCE SERVICES	106.23
29/06/2022	88652	DAVID MILDWATERS ELECTRICAL	MAINTENANCE SERVICES	6,948.23
23/06/2022	88466	DELL AUSTRALIA PTY LIMITED	COMPUTER EQUIPMENT SUPPLIER	384.30
23/06/2022	88231	DENISE SANBROOK	ART SALES	4.20
3/06/2022	87871	DEPARTMENT OF FIRE AND EMERGENCY SERVICE	FIRE AND EMERGENCY SERVICES	271,967.00
23/06/2022	88449	DEPARTMENT OF PREMIER & CABINET	ADVERTISING SERVICES	441.60
29/06/2022	88667	DEPARTMENT OF PREMIER & CABINET	ADVERTISING SERVICES	93.60
16/06/2022	87956	DEPARTMENT OF TRANSPORT	VEHICLE OWNERSHIP SEARCHES CONSTRUCTION SERVICES	32.80
29/06/2022	88580 88371	DEVLYN CONSTRUCTIONS PTY LTD		1,063.19
23/06/2022	88371 88330	DIABETES WA DIESEL AND HYDRAULIC SERVICES SOUTH WEST	BOND REFUND PLANT REPAIR AND MAINTENANCE	200.00
23/06/2022	88330 88575	DIESEL AND HYDRAULIC SERVICES SOUTH WEST	PLANT REPAIR AND MAINTENANCE PLANT REPAIR AND MAINTENANCE	2,041.79 9,487.00
3/06/2022	87901	DIRECT LIGHTING	LIGHTING SUPPLIER	2.240.00
16/06/2022	88093	DONALD CANT WATTS CORKE (WA) PTY LTS	CONSULTANCY SERVICES	7,150.00
29/06/2022	88590	DONALD CANT WATTS CORKE (WA) PTY LTS	CONSULTANCY SERVICES	7,150.00
16/06/2022	88126	DOROTHY ROBINSON	ART SALES	84.35
23/06/2022	88289	DORSOGNA LIMITED	ICE CREAM AND SMALL GOODS	360.56
29/06/2022	88543	DORSOGNA LIMITED	ICE CREAM AND SMALL GOODS	786.48
3/06/2022	87713	DOUTH CONTRACTING	PROPERTY & GARDEN MAINTENANCE - AGED HOME UNITS	528.00
16/06/2022	88003	DOUTH CONTRACTING	PROPERTY & GARDEN MAINTENANCE - AGED HOME UNITS	9,121.66
23/06/2022	88270	DOUTH CONTRACTING	PROPERTY & GARDEN MAINTENANCE - AGED HOME UNITS	2,652.64
29/06/2022	88525	DOUTH CONTRACTING	PROPERTY & GARDEN MAINTENANCE - AGED HOME UNITS	9,130.80
16/06/2022	88068	DOWN SOUTH WHOLESALE	CONSUMABLES FOR BJTP	172.44
23/06/2022	88263	DOWN TO EARTH TRAINING AND ASSESSING	TRAINING AND ASSESSMENT SERVICES	1,770.00
3/06/2022	87960	DS SADDLETON DUNS & DIST, WATER CARTAGE	ART SALES WATER CARTAGE SERVICES	11.90 260.00
	87725			
23/06/2022	88170 88422	DUNSBOROUGH & DISTRICT COUNTRY CLUB DUNSBOROUGH & DISTRICT COUNTRY CLUB	GRANT FUNDING GRANT FUNDING	500.00 3,300.00
23/06/2022	88442	DUNSBOROUGH & DISTRICT COONTRY CLOB	EVENT SPONSORSHIP	2,882.85
29/06/2022	88659	DUNSBOROUGH & DISTRICTS PROGRESS ASSOC	EVENT SPONSORSHIP EVENT SPONSORSHIP	5,325.37
29/06/2022		DUNSBOROUGH CELLARS	REFRESHMENTS	191.94
16/06/2022	87977	DUNSBOROUGH COMMUNITY GARDEN	DONATION	1,000.00
23/06/2022		DUNSBOROUGH FOOTBALL CLUB	GRANT FUNDING	36,000.00



LISTING OF PAYMENTS MADE UNDER DELEGATED AUTHORITY FOR THE MONTH OF JUNE 2022 119267 - 119306 87653 - 88214 and 88318 - 86444

		CHEQUE PAYMENTS	119267 - 119306	62,263.28
		ELECTRONIC FUNDS TRANSFER PAYMENTS	87653 - 88214 and 88218 - 88693	14,230,978.51
		TRUST ACCOUNT PAYMENTS	EFT 88215 -88217	107,060.78
		PAYROLL PAYMENTS	01.06.2022 - 30.06.2022 DD 4894 - 4927	1,597,481.94 151,343.90
		INTERNAL PAYMENT VOUCHERS	DU 4899 - 4927	
				16,149,128.41
23/06/2022	88252	DUNSBOROUGH GREENFIELDS COMMUNITY GROUP	MEETING ROOM HIRE	20.00
3/06/2022	87682	DUNSBOROUGH HARDWARE & HOME CENTRE	HARDWARE SERVICES	29.95
16/06/2022	87981	DUNSBOROUGH HARDWARE & HOME CENTRE	HARDWARE SERVICES	41.15
29/06/2022	88502	DUNSBOROUGH HARDWARE & HOME CENTRE	HARDWARE SERVICES	124.50
23/06/2022	88222	DUNSBOROUGH TOY LIBRARY INC	COMMUNITY GRANT	216.30
3/06/2022	87717	DUTCH IMPORTS PTY LTD	CATERING	414.00
23/06/2022	88274	DUTCH IMPORTS PTY LTD	CATERING	1,678.00
3/06/2022	87683	DYMOCKS BUSSELTON	LIBRARY RESOURCES	268.90
16/06/2022	87985	DYMOCKS BUSSELTON	LIBRARY RESOURCES	100.00
29/06/2022	88506	DYMOCKS BUSSELTON	LIBRARY RESOURCES	1,351.47
3/06/2022	87774	E & P CRONIN	COUNCILLOR PAYMENTS	2,987.72
3/06/2022	87744	EAGLE VALLEY & CO PTY LTD	TYRE SALES AND SERVICE	2,360.00
23/06/2022	88295	EAGLE VALLEY & CO PTY LTD	TYRE SALES AND SERVICE	173.00
16/06/2022	88041	EARTH 2 OCEAN COMMUNICATIONS	COMMUNICATION SERVICES - RADIO REPAIRS MAINTENANCE - MIAMUP & GALE RD BRIDGE	646.20 68,469.50
16/06/2022 23/06/2022	88051 88317	EARTH AND STONE WA EARTH AND STONE WA	EARTHWORKS - ROE TCE	25,412.75
23/06/2022	88345	EARTHSIDE ECO BUMS	CLOTH NAPPIES	77.00
16/06/2022	88111	EASY LIVING SERVICES PTY LTD	LIFT MAINTANANCE	355.01
3/06/2022	87886	EBSCO AUSTRALIA	MAGAZINE SUPPLIER	202.22
3/06/2022	87704	ECHO FIELD PTY LTD	BUSH FIRE INSPECTION WORKS/WEED CONTROL	5,925.62
23/06/2022	88264	ECHO FIELD PTY LTD	BUSH FIRE INSPECTION WORKS/WEED CONTROL	21,436.45
29/06/2022	88520	ECHO FIELD PTY LTD	BUSH FIRE INSPECTION WORKS/WEED CONTROL	4,034.14
3/06/2022	87840	ECOSYSTEMS SOLUTIONS	FLORA SURVEY	3,300.00
29/06/2022	88624	ECOSYSTEMS SOLUTIONS	CONSULTANCY SERVICES	3,080.00
3/06/2022	87693	EF DAY & SN WILLIAMS	MAINTENANCE SERVICES	3,236.36
23/06/2022	88245	EFAX AUSTRALIA	FAX SERVICE PROVIDER	198.00
23/06/2022	88297	EIS CONTROL PTYLTD	ELECTRICAL SERVICES	2,871.20
29/06/2022	88549	EIS CONTROL PTYLTD	ELECTRICAL SERVICES	1,867.91
3/06/2022	87771	EJ & KM COX	COUNCILLOR PAYMENTS	2,987.72
16/06/2022	88013	ELAMOORE NATURAL SOAPS & COSMETICS PTY L	ART SALES	54.60
23/06/2022	88280	ELAMOORE NATURAL SOAPS & COSMETICS PTY L	ART SALES ELECTRICAL SERVICES	9.10
3/06/2022 16/06/2022	87852 88036	ELECTRICITY NETWORKS CORPORATION ELIZABETH BINT	ELECTRICAL SERVICES ART SALES	9,260.00
16/06/2022	88084	ELIZABETH STAITE	ART SALES	35.00
3/06/2022	87877	ELLENBY TREE FARM PTY LTD	NURSERY SUPPLIES	1,881.00
16/06/2022	88180	ELLENBY TREE FARM PTY LTD	NURSERY SUPPLIES	20,434.15
3/06/2022	87653	ELLIOTTS FILTRATION	IRRIGATION & FILTRATION SERVICES	2,092.20
29/06/2022	88484	ELLIOTTS FILTRATION	IRRIGATION & FILTRATION SERVICES	682.00
3/06/2022	87869	ELLIOTTS SMALL ENGINES	PLANT PURCHASES / SERVICES / PARTS	303.70
16/06/2022	88173	ELLIOTTS SMALL ENGINES	PLANT PURCHASES / SERVICES / PARTS	1,740.45
16/06/2022	88099	ELZA FOUCHE ARTIST	ART SALES	23.80
3/06/2022	87891	EMERGE OFFICE	OFFICE EQUIPMENT SERVICES - PHOTOCOPYING	221.38
3/06/2022	87676	ENVIRONEX INTERNATIONAL PTY LTD	POOL CHEMICALS FOR GLC	362.47
16/06/2022	87967	ENVIRONEX INTERNATIONAL PTY LTD	POOL CHEMICALS FOR GLC	1,226.34
23/06/2022	88238	ENVIRONEX INTERNATIONAL PTY LTD	POOL CHEMICALS FOR GLC	154.00
3/06/2022	87906	ENVIRONMENTAL HEALTH AUSTRALIAN ESSENTIAL COFFEE PTY LTD	ADVERTISING	198.00
23/06/2022	88283		LIBRARY RESOURCES	715.00
23/06/2022 16/06/2022	88243 87955	EVERGREEN HOLDINGS PTY LTD FACET FORUM ADVOCATING CULTURAL & ECO-TO	INDUSTRIAL SUPPLIES TRAINING/WORKSHOP/FORUMS	1,521.56 159.34
3/06/2022	87781	FAIRTEL PTY LTD	TELECOMMUNICATION SERVICES	158.99
16/06/2022	88035	FASSOM PTY LTD	STATIONERY AND OFFICE SUPPLIES	194.10
8/06/2022	87925	FAT RED BIRD DESIGNS	GRAPHIC DESIGN	175.00
23/06/2022	88413	FESTIVAL OF BUSSELTON (INC)	SPONSORSHIP AND OTHER SUPPORT	2,500.00
29/06/2022	88574	FITNESS SOLUTIONS WA	FITNESS EQUIPMENT SERVICE AND REPAIR	232.50
3/06/2022	87779	FOODLOSOPHY	CATERING AND COOKING CLASSES	390.00
3/06/2022	87758	FOOTBALL WEST LTD	SOUTH WEST FESTIVAL OF FOOTBALL EVENT	3,300.00
16/06/2022	88131	FORESTLAND SPRINGS	BOTTLED WATER	165.00
29/06/2022	88628	FORPARK AUSTRALIA	PARK FURNITURE SUPPLIER	1,210.00
23/06/2022	88453	FREEHILLS EFT ACCOUNT	LEGAL SERVICES	6,169.13
3/06/2022	87733	FRESH AS	REFRESHMENTS	337.80
16/06/2022	88020	FRESH AS	REFRESHMENTS	47.50
23/06/2022	88286	FRESH AS	REFRESHMENTS	151.30
29/06/2022	88540	FRESH AS	REFRESHMENTS MARKITENANCE SERVICES	99.45
3/06/2022	88488 87726	FULTON HOGAN INDUSTRIES PTY LTD FYFE PTY LTD	MAINTENANCE SERVICES CONTAMINATED LAND AUDITOR SERVICES	772.43 17.253.50
3/06/2022	87726 88302	GALLERIESWEST INC	CONTAMINATED LAND AUDITOR SERVICES CONSULTANCY	17,253.50 250.00
29/06/2022	88302 88617	GARVEY INVESTMENTS PTY LTD	4WD ACCESSORIES SALES AND SERVICES	5,049.00
16/06/2022	88135	GENERATORS AUSTRALIA PTY LTD	HIRE AND SALES OF EQUIPMENT	1,633.50
16/06/2022	88014	GEOBOX PTY LTD	VEHICLE CAMERAS	1,749.00
16/06/2022	88010	GEOGRAPHE COMMUNITY LANDCARE NURSERY	NURSERY SUPPLIES	1,000.00
23/06/2022	88278	GEOGRAPHE COMMUNITY LANDCARE NURSERY	NURSERY SUPPLIES	725.00
29/06/2022	88530	GEOGRAPHE COMMUNITY LANDCARE NURSERY	NURSERY SUPPLIES	2,676.00
16/06/2022	88152	GEOGRAPHE PETROLEUM	FUEL SERVICES	17,951.87
3/06/2022	87898	GEOGRAPHE SAWS AND MOWERS	PLANT PURCHASES / SERVICES / PARTS	1,501.00
16/06/2022	88195	GEOGRAPHE SAWS AND MOWERS	PLANT PURCHASES / SERVICES / PARTS	101.00
23/06/2022	88454	GEOGRAPHE SAWS AND MOWERS	PLANT PURCHASES / SERVICES / PARTS	5,106.60
29/06/2022	88668	GEOGRAPHE SAWS AND MOWERS	PLANT PURCHASES / SERVICES / PARTS	495.00
3/06/2022	87843	GEOGRAPHE TIMBER & HARDWARE	HARDWARE SUPPLIES	278.70
23/06/2022	88404	GEOGRAPHE TIMBER & HARDWARE	HARDWARE SUPPLIES	1,520.00
3/06/2022	87714	GEOGRAPHE UNDERGROUND SERVICES	UNDERGROUND SERVICES	2,271.50
23/06/2022	88004 88271	GEOGRAPHE UNDERGROUND SERVICES GEOGRAPHE UNDERGROUND SERVICES	UNDERGROUND SERVICES - PRINCE STREET UNDERGROUND SERVICES	24,992.00 1,452.00
29/06/2022	88271 88526	GEOGRAPHE UNDERGROUND SERVICES GEOGRAPHE UNDERGROUND SERVICES	UNDERGROUND SERVICES UNDERGROUND SERVICES	1,452.00 6,594.50
3/06/2022	88526	GEOSPREAD	GREEN WASTE MULCHING	6,594.50 37,522.65
29/06/2022	88594	GERALD ASHCROFT	BOND REFUND	200.00
3/06/2022	87839	GILS MOWING	MAINTENANCE SERVICES	3,080.00
16/06/2022	88125	GLOBAL RETAIL BRANDS AUSTRALIA PTY LTD	KITCHEN HOMEWARES	1,117.49
8/06/2022	87919	GLORIA HILL	WELCOME TO COUNTRY	300.00
3/06/2022	87797	GRAEME & JANIS KENNEDY	BJTP REFUND	165.00
3/06/2022	87658	GRANT HENLEY	COUNCILLOR PAYMENT	11,955.73
3/06/2022	87897	GRASSIAS TURF MANAGEMENT	CRICKET PITCH MANAGEMENT SERVICES	6,470.00
23/06/2022	88452	GRASSIAS TURF MANAGEMENT	CRICKET PITCH MANAGEMENT SERVICES	350.00
3/06/2022	87842	GROCOCK GLASS	GLASS WORK SERVICES	269.30
23/06/2022	88403	GROCOCK GLASS	GLASS WORK SERVICES	445.00
16/06/2022	88139	GROWISE PTY LTD	SUSTAINABLE REVEGETATION PRODUCTS - TREE GUARDS	23,851.72
16/06/2022	88200	GUMPTION PTY LTD	ADVERTISING SERVICES	2,782.00
23/06/2022	88459	GUMPTION PTY LTD	ADVERTISING SERVICES	4,530.00
3/06/2022	87795	GUY KERRELL-VAUGHAN	REFUND DOG REGISTRATION	60.00
3/06/2022	87850 88148	HANSON CONSTRUCTION MATERIALS PTY LTD HANSON CONSTRUCTION MATERIALS PTY LTD	CONCRETE SERVICES CONCRETE SERVICES	9,402.37 3,296.15
	05148	DANGON CONSTRUCTION MATERIALS PTY LTD		
16/06/2022 23/06/2022		HANSON CONSTRUCTION MATERIALS PTY LTD	CONCRETE SERVICES	3,113.00






LISTING OF PAYMENTS MADE
UNDER DELEGATED AUTHORITY
CONTRACTOR OF MALE SON


		CHEQUE PAYMENTS	119267 - 119306	62,263.28
		ELECTRONIC FUNDS TRANSFER PAYMENTS	87653 - 88214 and 88218 - 88693	14,230,978.51
		TRUST ACCOUNT PAYMENTS	EFT 88215 - 88217	107,060.78
		PAYROLL PAYMENTS	01.06.2022 - 30.06.2022	1,597,481.94
		INTERNAL PAYMENT VOUCHERS	DD 4894 - 4927	151,343.90 16,149,128.41
				16,149,128.41
16/06/2022	88079	HAPPS POTTERY	ART SALES	22.40
29/06/2022	88577	HARE & FORBES	WORKSHOP MACHINERY	799.00
23/06/2022	88467	HART SPORT	SPORT EQUIPMENT SUPPLIER	2,836.00
16/06/2022	88118	HARVEY NORMAN BUSSELTON	ELECTRICAL APPLIANCE SERVICES	787.00
16/06/2022	88103	HEAD OVER HEALS	JUGGLING AND ACROBATIC WORKSHOP	1,000.00
3/06/2022	87685	HEALTHSCOPE MEDICAL CENTRES	MEDICAL SERVICES	546.00
29/06/2022	88508	HEALTHSCOPE MEDICAL CENTRES	MEDICAL SERVICES	234.00
23/06/2022	88363	HERSEY 'S SAFETY PTY LTD	TIMBER AND HARDWARE	4,345.00
3/06/2022	87756	HIFX LIMITED CLIENT SECURITY TRUST ACC	ELECTRONIC VISITOR MANAGEMENT SYSTEM	70.00
23/06/2022	88311	HIFX LIMITED CLIENT SECURITY TRUST ACC	ELECTRONIC VISITOR MANAGEMENT SYSTEM	70.00
16/06/2022	88087	HI-LUX TECHNICAL SERVICES	FLASHING CYCLIST AHEAD SIGN	58,201.00
3/06/2022	87908	HIP POCKET WORKWEAR	UNIFORMS & PROTECTIVE CLOTHING	1,130.13
16/06/2022	88212	HIP POCKET WORKWEAR	UNIFORMS & PROTECTIVE CLOTHING UNIFORMS & PROTECTIVE CLOTHING	36.91
23/06/2022	88469 88680	HIP POCKET WORKWEAR HIP POCKET WORKWEAR		3,294.70
30/06/2022	87697	HOCKING HERITAGE AND ARCHITECTURE	UNIFORMS & PROTECTIVE CLOTHING HERITAGE ADVISORY SERVICE	1,289.45 2,420.00
3/06/2022	87669	HOLCIM (AUSTRALIA) PTY LTD	CONCRETE SERVICES	4,827.43
16/06/2022	87958	HOLCIM (AUSTRALIA) PTY LTD	CONCRETE SERVICES	1,188.95
16/06/2022	88102	HOST CORPORATION PTY LTD	CATERING EQUIPMENT	525.80
3/06/2022	87786	HOWSON MANAGEMENT	ENGINEERING PROJECT MANAGEMENT	836.00
3/06/2022	87789	IG MUIR-CULBURRA CLAY	SOIL FOR WICKET CONSTRUCTION	1,584.00
16/06/2022	88040	ILLION AUSTRALIA PTY LTD	TENDER ADVERTISING AND MANAGEMENT	227.40
23/06/2022	88396	INSPIRED DEVELOPMENT SOLUTIONS	TEAM DEVELOPMENT WORKSHOP	9,350.00
16/06/2022	88070	INSTANT PRODUCTS HIRE	PUBLIC ABULTIONS HIRE AND SALES	2,642.93
3/06/2022	87807	INTELLITRAC	GPS TRACKING DEVICES	7,093.35
16/06/2022	88114	INTELLITRAC	GPS TRACKING DEVICES	336.60
29/06/2022	88605	INTELLITRAC	GPS TRACKING DEVICES	11,810.70
29/06/2022	88551	INTERCULTURAL ACTION GROUP INC	INTERCULTURAL EVENTS	300.00
16/06/2022	87984	INVASIVE SPECIES PTY LTD	FOX BAITING	14,788.40
23/06/2022	88247	INVASIVE SPECIES PTY LTD	FOX BAITING	6,915.70
3/06/2022 16/06/2022	87808 88115	IPEC PTY LTD IPEC PTY LTD	COURIER SERVICES COURIER SERVICES	137.62 22.02
23/06/2022	88115 88369	IPEC PTY LTD	COURIER SERVICES COURIER SERVICES	22.02 37.18
29/06/2022	88606	IPEC PTY LTD	COURIER SERVICES	80.20
23/06/2022	88431	IPWEA	MEMBERSHIP	1,375.00
3/06/2022	87882	IPWEA-WA	TRAINING SERVICES	319.00
23/06/2022	88437	IPWEA-WA	TRAINING SERVICES	399.00
16/06/2022	87968	IRONMAN AUSTRALIA	EVENT SERVICES	49,500.00
23/06/2022	88444	IRRIGATION AUSTRALIA LIMITED	MEMBERSHIP	780.00
29/06/2022	88635	JACKSON'S DRAWING SUPPLIES	ART EQUIPMENT SUPPLIES	50.00
23/06/2022	88323	JAMES BENNETT	SPECIALIST LIBRARY RESOURCES	360.74
29/06/2022	88566	JAMES BENNETT	SPECIALIST LIBRARY RESOURCES	343.63
3/06/2022	87833	JAMES HADLEY	RURAL FENCING SERVICES	1,017.50
16/06/2022	88113	JANE DARCY	ART SALES	60.00
23/06/2022	88341	JANE LAZIC	ART SALES	56.00
3/06/2022	87826	JANI MURPHY PTY LTD	TRAINING TOWN PLANNING SERVICES	2,915.00
29/06/2022	88657	JANINE ERIKSSON		1,555.90
3/06/2022	88393 87844	JASMINE SIDHU JASON SIGNMAKERS	GRANT FOR SHORT FILM SIGNAGE SUPPLIES	10,000.00
3/06/2022	87739	JDM EARTHWORKS	PLANT FOR CELL 2 DUNSBOROUGH WASTE	55,126.50
23/06/2022	88395	JEDNEY PTY LTD	OUTDOOR CAMERAS	2,823.60
16/06/2022	88012	JENNIFER BROWN	ART SALES	46.80
3/06/2022	87763	JIGSAW SIGNS & PRINT	SIGNAGE SERVICES	2,173.60
3/06/2022	87684	JIMS FIRST	HARDWARE SUPPLIES	80.10
16/06/2022	87986	JIMS FIRST	HARDWARE SUPPLIES	526.64
23/06/2022	88250	JIMS FIRST	HARDWARE SUPPLIES	532.60
29/06/2022	88507	JIMS FIRST	HARDWARE SUPPLIES	307.00
29/06/2022	88503	JODI MOFFETT	STAFF REIMBURSEMENT	100.00
3/06/2022	87810	JODIE RICHARDS	COUNCILLOR PAYMENT	2,987.72
29/06/2022	88663	JODY STOLP	STAFF REIMBURSEMENT	285.00
3/06/2022	87825	JOONDEL DEVELOPMENTS PTY LTD	BOND REFUND	5,000.00
3/06/2022	87837	JOSEPH CASPERSZ-LONEY	STAFF REIMBURSEMENT	100.80
3/06/2022	87829	JOVIA PTY LTD	BOND REFUND	5,000.00
29/06/2022	88593	JUICE PRINT	BOND REFUND PRINTING SERVICES	102.00
16/06/2022 23/06/2022	88204 88461	JUICE PRINT JUICE PRINT	PRINTING SERVICES PRINTING SERVICES	2,214.64 698.40
16/06/2022	88461 88052	JULIE GUTHRIDGE	ART SALES	108.85
16/06/2022	87963	JUSTIN SMITH	STAFF REIMBURSEMENT	108.85
23/06/2022	88462	KATANDRA INTERIORS	CURTAINS AND BLINDS	75.00
23/06/2022	88343	KAY MANOLAS	ART SALES	204.00
8/06/2022	87914	KERRY HILL ARCHITECTS	ARCHITECTURAL SERVICES - BPACC	38,732.76
29/06/2022	88489	KERRY HILL ARCHITECTS	ARCHITECTURAL SERVICES - BPACC	72,563.26
3/06/2022	87817	KI TRAINING AND ASSESSING	TRAINING AND ASSESSING	4,684.00
23/06/2022	88376	KI TRAINING AND ASSESSING	TRAINING AND ASSESSING	2,800.00
16/06/2022	88015	KIM BUTTFIELD	SPORT AND RECREATION CONSULTANCY	12,991.00
23/06/2022	88384	KIRRALEA BIRCH	ART INSTALLATION AT ARTGEO	1,250.00
3/06/2022	87731	KITCHEN TAKEOVERS	CATERING	100.00
8/06/2022	87920	KITCHEN TAKEOVERS	CATERING	307.50
29/06/2022	88538	KITCHEN TAKEOVERS	CATERING	270.00
3/06/2022	87749	KMART BUSSELTON	RETAIL HOME WARES	427.35
3/06/2022	88299	KREAKT BOSSELTON	RETAIL HOME WARES MAINTENANCE SUPPLIES	764.60 1,814.15
3/06/2022 23/06/2022	87853 88218	KONNECT	MAINTENANCE SUPPLIES CAVEAT FEE	1,814.15 27.20
3/06/2022	88218 87856	LANDGATE LANDGATE (VALUER GENERAL'S OFFICE)	LAND VALUATIONS	54.40
16/06/2022	88155	LANDGATE (VALUER GENERAL'S OFFICE)	LAND VALUATIONS	56,991.54
23/06/2022	88410	LANDGATE (VALUER GENERAL'S OFFICE)	LAND VALUATIONS	3,520.39
29/06/2022	88632	LANDGATE (VALUER GENERAL'S OFFICE)	LAND VALUATIONS	332,889.92
3/06/2022	87849	LANDGATE CUSTOMER ACCOUNT	LAND INFORMATION AND TITLE SEARCHES	27.20
16/06/2022	88147	LANDGATE CUSTOMER ACCOUNT	LAND INFORMATION AND TITLE SEARCHES	9.10
3/06/2022	87666	LANDSAVE ORGANICS	LANDSCAPING SERVICE	29,370.00
16/06/2022	87957	LANDSAVE ORGANICS	LANDSCAPING SERVICE	12,540.00
23/06/2022	88232	LANDSAVE ORGANICS	LANDSCAPING SERVICE	19,470.00
29/06/2022	88494	LANDSAVE ORGANICS	LANDSCAPING SERVICE	1,730.00
3/06/2022	87791	LAURA FOUNTAIN	GLC REFUNDS	468.00
16/06/2022	88107	LAWRENCE & HANSON	ELECTRICAL/PROTECTIVE CLOTHING SUPPLIES	334.06
16/06/2022	88203	LE & OG ISBEL	ART SALES	424.00
3/06/2022	87778	LEEDERVILLE CAMERAS	CAMERA EQUIPMENT	2,197.90
3/06/2022	87659	LEEUWIN CIVIL PTY LTD	HIRE EQUIPMENT SERVICES - DLSP	47,992.78
16/06/2022	87948	LEEUWIN CIVIL PTY LTD	HIRE EQUIPMENT SERVICES - WEST BUSSELTON SEAWALL	197,521.94
29/06/2022	88485 88682	LEEUWIN CIVIL PTY LTD	HIRE EQUIPMENT SERVICES - WEST BUSSELTON SEAWALL & KALOORUP RD HIRE EQUIPMENT SERVICES CHAPMAN HILL RD	363,568.32 338.889.90
30/06/2022	- 000z	LEEUWIN CIVIL PTY LTD	Proceedings of the control of the co	230,002.90





Company			UNDER DELEGATED AUTHORITY FOR THE MONTH OF JUNE 2022	
THE STATE OF THE PROPERTY OF THE STATE OF		CHEQUE PAYMENTS		62,263.28
MARINE PRIMER 18 0.000 18 0.0000 1				14,230,978.51
Transport				107,060.78
Description				1,597,481.94
		INTERNAL PAYMENT VOUCHERS	DD 4894 - 4927	
1,000000000000000000000000000000000000				16,149,128.41
1,000000000000000000000000000000000000	23/06/2022 884	51 LEEUWIN TRANSPORT	COURIER SERVICES	1,053.91
1,000000 1,0000000				1,300.00
				11,360.70
1,000,000 10.5 1.00 1.				6,490.00
15000000 1805 1807 OLUMBO	16/06/2022 880			
1902 1902				
1,000,000 1,000				
1900/2019 1819 1000 ACCOUNT				11,045.00
1909/2019 1909	16/06/2022 881		EQUIPMENT HIRE	4,985.00
1,000.000 1,00	23/06/2022 883	65 LIAM JACKSON	EQUIPMENT HIRE	4,895.00
1902.000 1973				4,672.50
1609/0702 1935 000 100				3,190.00
1902 1902				
1900000 1977. ORA ADRIGATION COOKS. SCOTT REPORTS. 1979. 1				
1806/00 1811 100 MARCHE DISCRIPTION OF GROSS 100 MARCHE STREET 100 MARCHES				
				186.90
1000000000000000000000000000000000000	8/06/2022 879	22 LOLA GARLETT	ABORIGINAL CULTURAL SERVICES	300.00
1990/2009 1991-1 1997	29/06/2022 885			200.00
				218.50
1906/2007 1907 1908 19				
1906/2012 1910 V. 1.8 1-5162 DOTTO PRITTING DOT				100.00
1907-2003 1909 MACCORDED PORTUTE CREMETERS - JANFORD - 1907-200 170				2,557.17
1906/2019 1801 MARCHEST PRINTING 1906/2019 1802			ENGINEERING - PLANT SPARES & SERVICING	537.63
1600/2022 1813 MANCHEST DEMAND MICHAEL PROCESSOR 1000/2022 1816 MARCHEST STATE 1816/2022 MARCHEST STATE 181	29/06/2022 886		STAFF REIMBURSEMENT	87.00
1809/02 1829 MOAT PRINCES	16/06/2022 881	38 MAGNESIA DREAM	MEDIA PRODUCTIONS	165.00
1,00,002 1778 MARCH MODISH PT 10	16/06/2022 882			116,072.40
100/00/20 2983 MACRO MODIS PT 110				545,600.00
				414.94
1,000,002 1296				330.00
1,990/2022 BESS MALANTER ACOUPTOMES PROCESS PROCESS			POAD HOTMLY PAULING SERVICES / PARTS POAD HOTMLY / PAULING SERVICES - DEFI TE	
1906/2022 1887 MACRITIA ROD PAYING				2,420.00
INSPECTORS BROSS MALCOUNT DOCUMENTS APT SLIST				45,999.60
2.99(20) 8877 MARCHET PORT PORT MARCHET PORT PORT PORT MARCHET PORT PORT PORT PORT MARCHET PORT PORT PORT PORT PORT PORT PORT POR	16/06/2022 880	65 MALCOLM ROBERTS	ART SALES	84.00
2005/00/20 8811 WARRING THY TUD				755.61
PROCESSION 1997 1				2,134.21
1909/2012 1889				2,033.69
1606/0202 8791 MARGARIT FARRY MA				
16905/020 EPS7				14.00
1969/2022 EP91 MARGARET FRUTE RECISION CONTRIBUTION TOWARDS COSTS 14.6956 14				105.60
1,969,702 ERSE MANAGER TEVER TEVERING MAINTENANCE SERVICES 770,700,700,700,700,700,700,700,700,700				13,407.60
\$9,05/2012 BISSO			MAINTENANCE SERVICES	14,905.00
1,000,000				770.00
\$1966/2002 \$800				4,400.00
1,004/2002 1994 MARKETONE PPYLTD ADVESTIGNE SERVICE 1,244.65 1,304.07 1,30				
1606/2002 1809 MATT RESTYTUDO VIDRO EDITING AND CIRCLATIONS 1506 1606/2002 1809 1606/2002				
1906/2002 1939				
1606/2022 1979 MATTHEW SHAPE & SURAN SMITH ART SALES COUPHENT THER 2,348-98 2,106/2022 1985 MATCH SHOWS STEEL COUPHENT THER 2,248-98 2,106/2022 1987 MCGELGON MAY SERVICES COUPHENT THER 2,259-06 2,106/2022 1987 MCGELGON MAY SERVICES COUPHENT THER 2,259-06 2,106/2022 1987 MCGELGON MAY SERVICES COUPHEN THERE 2,259-06 2,106/2022 1987 MCGELGON MAY SERVICES COUPHEN TO HIGHTY TO HIGH THAN SERVICES 2,259-06 2,106/2022 1987 MCGELGON MARSHER & SOUCHORS CICAL SERVICES CICA				675.00
1606/2002 1810		76 MATTHEW SHARP & SUSAN SMITH		70.00
\$\ \$PAS(PASC) 29731 MCGREGON WB 5 MANAGEMENT BUSSELTON ETTY FOURST PARK			EQUIPMENT HIRE	24,349.88
19/06/2012 8876				2,970.00
1,669,002 379.75 MULGOS BARRISTRA & SOLICITORS LIGAL SERVICES 3,3749. 2,306/4702 388.97 MULGOS BARRISTRA & SOLICITORS LIGAL SERVICES 3,3749. 2,306/4702 388.97 MULGOS BARRISTRA & SOLICITORS LIGAL SERVICES 3,3749. 1,306/2702 380.55 MOM ENTERTAINMENT PTY LTD DVD AND CO SUPPLY TO LIBRARY 163.4 1,306/2702 380.55 MOM ENTERTAINMENT PTY LTD DVD AND CO SUPPLY TO LIBRARY 1,306/2702 1,306/2				44,333.55
23/09/2022 8327 MACIOOS BARRISTRES & SOLICITORS LEGAL SERVICES 8.84.7				
29/06/2022 8897 MICEOS BARRISTERS & SOLICTORS LEGA SERVICES 1543 16/06/2022 88055 MOR ENTERTAINMENT PYLTD DVD AND CD SUPPLY TO LIBRARY 1523 23/06/2022 88055 MOR ENTERTAINMENT PYLTD DVD AND CD SUPPLY TO LIBRARY 1533 23/06/2022 88057 MOR ENTERTAINMENT PYLTD DVD AND CD SUPPLY TO LIBRARY 1533 23/06/2022 88057 MOR ENTERTAINMENT PYLTD DVD AND CD SUPPLY TO LIBRARY 1533 23/06/2022 88057 MOR ENTERTAINMENT PYLTD DVD AND CD SUPPLY TO LIBRARY 1533 23/06/2022 88058 MOR ENTERTAINMENT PYLTD DVD AND CD SUPPLY TO LIBRARY 1533 23/06/2022 88058 MOR ENTERTAINMENT PYLTD DVD AND CD SUPPLY TO LIBRARY 1533 23/06/2022 88058 MOR ENTERTAINMENT PYLTD DVD AND CD SUPPLY TO LIBRARY 1533 23/06/2022 88058 MOR ENTERTAINMENT PYLTD DVD AND CD SUPPLY TO LIBRARY 1533 23/06/2022 88058 MOR ENTERTAINMENT PYLTD DVD AND CD SUPPLY TO LIBRARY 1533 23/06/2022 88058 MOR ENTERTAINMENT PYLTD 1500 23/06/2022 88058 MOR ENTERTAINMENT PYLTD 1500 23/06/2022 88052 MOR SHOT SERVICES AIRCONDITIONING & REFRIGERATION SERVICES 1523 23/06/2022 88052 MOR SHOT SERVICES AIRCONDITIONING & REFRIGERATION SERVICES 1523 23/06/2022 88052 MOR SHOT SERVICES AIRCONDITIONING & REFRIGERATION SERVICES 1523 23/06/2022 88052 MOR SHOT SERVICES 1523 23/06/2022 88052 MOR SHOT SERVICES 1523 23/06/2022 88053 MOR SHOT SERVICES 1523 23/06/2022 88053 MOR SHOT SERVICES 1523 23/06/2022 88059				
106/07/202 877-66 MOR ENTERTAINMENT PFY LTD				843.70
140042022 88055 MOM ENTERTANNEMENT PTY LTD				163.47
2906/2022 88567 MOM ENTERTAINMENT PTY LTD DOU AND CD SUPPLY TO LIBRARY 927.24	16/06/2022 880	55 MDM ENTERTAINMENT PTY LTD	DVD AND CD SUPPLY TO LIBRARY	7.70
1006/2022 87838				193.97
23/06/2022 88398 ME RAINEY T/AS PIC COURERS COURERS SERVICES ARCONDITIONNO & REFRIGERATION SERVICES 8673 23/06/2022 88544 MECHANICAL PROJECT SERVICES ARCONDITIONNO & REFRIGERATION SERVICES 1,223 23/06/2022 88362 MECHANICAL PROJECT SERVICES ARCONDITIONNO & REFRIGERATION SERVICES 1,223 23/06/2022 88382 MECHANICAL PROJECT SERVICES ARCONDITIONNO & REFRIGERATION SERVICES 1,223 23/06/2022 88382 MENS SHED BUSSELTON INC POSSUM BOXES 1,263 23/06/2022 87312 MERCHANDRISON LIBRARIES LIBRARY RESOURCES 563 23/06/2022 87312 MERCHANDRISON LIBRARIES LIBRARY RESOURCES 563 23/06/2022 87312 MERCHANDRISON LIBRARIES RETAIN NEEDS ASSESSABRIET 1,2379 4,150				38.79
23/06/202 88321 MECHANICAL PROJECT SERVICES AIRCONDITIONING & REFRIGERATION SERVICES 1,232 2,206/2022 87950 MEDIELYT DEFIRILATOR MAINTENANCE 1,782 3,066/2022 87950 MEDIELYT DEFIRILATOR MAINTENANCE 1,782 3,066/2022 87721 MERCHANDISMIC LIBRARIES LIBRARY RESOURCES 3,066/2022 87721 MERCHANDISMIC LIBRARIES LIBRARY RESOURCES 3,066/2022 87721 MERCHANDISMIC LIBRARIES LIBRARY RESOURCES 3,066/2022 8782 MGA TOWN PLANNERS RETAIN NEEDS ASSESSMENT 4,380				972.40
1,203-2022 885-64 MECHANICAL PROJECT SERVICES AIRCONDITIONING & REPRIGRATION SERVICES 1,223-2 1,006/2022 893.82 MENS SHED BUSSELTON INC POSSUM BOXES 360.0 1,006/2022 872.22 MES SHED BUSSELTON INC POSSUM BOXES 360.0 1,006/2022 872.22 MES TOURNISMOS LIBERAPES LIBRARY RESOURCES 360.0 1,006/2022 872.22 MES TOURNISMOS LIBRARY RESOURCES 4,180.0 1,006/2022 872.22 MES TOURNISMOS LIBRARY RESOURCES 4,180.0 1,006/2022 872.22 MES TOURNISMOS LIBRARY RESOURCES 4,180.0 1,006/2022 872.23 MICHAEL & HEATHER HOWELL 9.07 PEFUND O PICK MEMBERSHIP 22.00 1,006/2022 872.23 MICHAEL & HEATHER HOWELL 9.07 PEFUND O PICK MEMBERSHIP 22.00 1,006/2022 872.23 MICHAEL & HEATHER HOWELL 9.07 PEFUND O PICK MEMBERSHIP 22.00 1,006/2022 872.33 MICHAEL & HEATHER HOWELL 9.07 PEFUND O PICK MEMBERSHIP 22.00 1,006/2022 872.33 MICHAEL & HEATHER HOWELL 9.07 PEFUND O PICK MEMBERSHIP 22.00 1,006/2022 872.33 MICHAEL & HEATHER HOWELL 9.07 PEFUND O PICK MEMBERSHIP 22.00 1,006/2022 872.33 MICHAEL & SERVIND OP NICK MEMBERSHIP 22.00 1,006/2022 872.33 MICHAEL & SERVIND OP NICK MEMBERSHIP 22.00 1,006/2022 872.33 MICHAEL & SERVIND OP NICK MEMBERSHIP 22.00 1,006/2022 872.33 MICHAEL & SERVIND OP NICK MEMBERSHIP 22.00 1,006/2022 872.33 MICHAEL & SERVIND OP NICK MEMBERSHIP 22.00 1,006/2022 872.33 MICHAEL & SERVIND OP NICK MEMBERSHIP 22.00 1,006/2022 872.33 MICHAEL & SERVIND OP NICK MEMBERSHIP 22.00 1,006/2022 872.33 MICHAEL & SERVIND OP NICK MEMBERSHIP 22.00 1,006/2022 872.33 MICHAEL & SERVIND OP NICK MEMBERSHIP 22.00 1,006/2022 872.33 MICHAEL & SERVIND OP NICK MEMBERSHIP 22.00 1,006/2022 872.33 MICHAEL & SERVIND OP NICK MEMBERSHIP 22.00 1,006/2022 872.33 MICHAEL & SERVIND OP NICK MEMBERSHIP 22.00 1,006/2022 872.33 MICHAEL & SERVIND OP NICK MEMBERSHIP 22.00 1,006/2022 872.33 MICHAEL & SERVIND OP NICK MEMBERSHIP 22.00 1,006/2022 872.33				372.90 867.35
1,004,002 8790				1,223.20
300,002.02 83.82				1,782.00
1,006/2022 88205 MOR HOLDER 1,23974				360.00
14/06/2022 83105 MOM BULK PTY LTD		21 MERCHANDISING LIBRARIES		563.20
1609-0202 88095 MICHAEL & HEATHER HOWELL SIPP BEFUND 1000 10				4,180.00
1,006,7022 87798				
\$100/20/22 \$8209				228.00
19/06/2022 18964 MA BURS AND PART TACHING ALOS PTYLTD UBBARY RESOURCES 1976				332.59
1609/2022 8936 MURS		61 MODERN TEACHING AIDS PTY LTD		187.02
23/06/20/22 88356 MUIRS	16/06/2022 879	44 MR & MRS D HADDON	ART SALES	59.50
2306/2022 88582 MUIRS VENICLE MAINTNANCE 3389 2306/2022 8857 MUIRS MUIRS AUSTRALIA MEMBERSHIP 246				878.55
23/06/20/22 89.05 AUSENMS AUSTRALIA MEMBERSHIP 34.04				542.16
16/09/2022 87978 NALDA HOSINIS DESISIS ART SALES 40.88				338.90
\$1,000-2022 \$80.03 ABTURBLE CONTRACTING PI \$80.00 REPUID \$23,000. \$2,000-2022 \$7.858 ABTURBLIST CONTRACTING PI \$80.00 REPUID \$23,000. \$2,000-2023 \$7.858 ABTURBLIST CONTRACTING PI \$80.00 REPUID \$23,000. \$2,000-2023 \$7.858 ABTURBLIST CONTRACTING PI \$80.00 REPUID \$7.55 \$2,1006-2022 \$82.00 ABTURBLIST TRAVE \$1.850 ABTURBLIST TRAVE \$1.850 \$2,1006-2022 \$82.77 ABTURBLIST TRAVE \$1.850 \$2,1006-2022 \$8.90 ABTURBLIST TRAVE \$1.850 \$2,1006-2022 \$1.850 \$2,1006-2022 \$1.850 \$2,1006-2022 \$1.850 \$2,1006-2022 \$1.850 \$2,1006-2022 \$1.850 \$2,1006-2022				244.00 404.80
29/06/202 88/21 NATURALISTE CONTRACTING P/L BOND REFUND 25,000				404.80 210.70
1/06/2022 87888				25,000.00
23/06/202 88290 NATURALISTE HYGIENE SERVICES HYGIEN SERVICES 77.5 G. 23/06/202 88277 NATURALISTE HYGIENE SERVICES 1,216.5 G. 23/06/202 88463 NEL A BIND! MAINTENANCE SERVICES 1,216.0 G. 23/06/202 88470 NUTURE SERVICES 1,216.0 G. 23/06/202 88470 NUTURE SERVICES 1,216.0 G. 23/06/202 88470 NUTURE RESPONSE AND SERVICES O LONG SWASTE FACIL 2,20.3 G. 23/06/202 88470 NUTURE RESPONSE AND SERVICES O LONG SWASTE FACIL 2,20.3 G. 23/06/202 88470 NUTURE RESPONSE AND SERVICES O LONG SWASTE FACIL 2,20.3 G. 23/06/202 88042 NEW IMAGE LANDSCAPING AND MAINTENANCE LANDSCAPE MAINTENANCE 1,510.2 G. 23/06/202 88042 NEW IMAGE LANDSCAPING AND MAINTENANCE LANDSCAPE MAINTENANCE 1,648.2 G. 23/06/202 88045 NUTURE MAINTENANCE LANDSCAPE MAINTENANCE 1,648.2 G. 23/06/202 88045 NUTURE MAINTENANCE LANDSCAPE MAINTENANCE 1,537.1 G. 1,649.2 G. 23/06/202 88046 NUTURE MAINTENANCE LANDSCAPE MAINTENANCE 1,649.2 G. 23/06/202 88046 NUTURE MAINTENANCE MAINTENANCE 1,649.2 G. 23/06/202 88046 NUTURE MAINTENANCE MAINTENANCE MAINTENANCE 1,649.2 G. 23/06/202 88046 NUTURE MAINTENANCE MAINTENANCE 1,649.2 G. 23/06/202 88046 NUTURE MAINTENANCE MAINTENANCE 1,649.2 G. 23/06/202 88046 NUTURE MAINTENANCE MAINTENANCE MAINTENANCE 1,649.2 G. 23/06/202 88046 NUTURE MAINTENANCE MAINTENANCE 1,649.2 G. 23/06/202 88046 NUTURE MAINTENANCE MAINTENANCE MAINTENANCE 1,649.2 G. 23/06/202 88046 NUTURE MAIN				958.77
2,106/20/2 88777 NATURALISTE TRAVEL TRAVEL SERVICES 2,126-5 2,12				775.00
3/06/2022 87909 NEVER-RIL SPRINGWARTER LTD WATER REFILL SERVICE - DURS WASTE FACIU 22.32 23/06/2022 8870 NEVER-RIL SPRINGWARTER LTD WATER REFILL SERVICE - DURS WASTE FACIU 20.37 3/06/2022 87731 NEW IMAGE LANDSCAPING AND MAINTENANCE LANDSCAPE MAINTENANCE 1.1,10.12 23/06/2022 88307 NEW IMAGE LANDSCAPING AND MAINTENANCE LANDSCAPE MAINTENANCE 1.2,10.12 23/06/2022 88307 NEW IMAGE LANDSCAPING AND MAINTENANCE LANDSCAPE MAINTENANCE 1.4,59.2 23/06/2022 88307 NEW IMAGE LANDSCAPING AND MAINTENANCE LANDSCAPE MAINTENANCE 1.4,59.2	23/06/2022 882	77 NATURALISTE TRAVEL	TRAVEL SERVICES	2,126.50
23/06/202 88470 NUTURFALL SPRINGWATER ITD WATER REFILL SERVICE - DUIS WASTE FACILI 20.3 1,06/202				1,180.00
1,106/2022 8731				213.25
14/09/20/22 88042 NEW IMAGE LANDSCAPING AND MAINTENANCE LANDSCAPE MAINTENANCE 7,782.7 23/09/20/22 88937 NEW IMAGE LANDSCAPING AND MAINTENANCE LANDSCAPE MAINTENANCE 14,458.2 29/09/20/22 87848 NEVOLUS MACHINERY FUND MAINTENANCE LANDSCAPE MAINTENANCE 15,371.8 3/09/20/22 87848 NEVOLUS MACHINERY FUND MAINTENANCE 15,371.8 3/09/20/22 87848 NEVOLUS MACHINERY FUND MAINTENANCE 15,371.8 3/09/20/22 87849 NEVOLUS MACHINERY FUND MAINTENANCE 15,371.8 3/09/20/22 88469 NEVOLUS MACHINERY FUND FUND MAINTENANCE 7,871.5 3/09/20/22 8847 NEVOLUS MACHINERY FUND FUND MAINTENANCE 1,371.8 3/09/20/22 87849 NEVOLUS MACHINERY FUND FUND MAINTENANCE 1,371.8 3/09/20/22 87849 NEVOLUS MACHINERY FUND FUND MAINTENANCE 1,371.8 3/09/20/22 87849 NEVOLUS MACHINERY FUND MAINTENANCE 1,371.8 3/09/20/20 87849 NEVOLUS MACHINERY 1,371.8 3/09/20/20 3/09/20/20 3/09/20 3/09/20 3/09/20 3/0				203.75
23/06/2022 88307 NEW IMAGE LANDSCAPING AND MAINTENANCE LIANDSCAPE MAINTENANCE 14.593.2 23/06/2022 88308 NEW IMAGE LANDSCAPING AND MAINTENANCE LIANDSCAPE MAINTENANCE 15.371.8 23/06/2022 8748 NICHOLIS MACHINERY PLATE PURCHAGES SERVICES FARTS 6.615.3 23/06/2022 8846 NICHOLIS MACHINERY PLATE PURCHAGES SERVICES FARTS 6.615.3 23/06/2022 8840 NICHOLIS MACHINERY PLATE PURCHAGES SERVICES FARTS 6.615.3 23/06/2022 8750 NIGHTLER MUSIC PTYLTD NILISEA NO NICHOLIS SERVICES 4313.0 431.5 NICHOLIS MACHINERY PLATE PURCHAGES SERVICES FARTS 6.615.3 431.5 NICHOLIS MACHINERY PLATE PURCHAGES SERVICES				
29/06/20/2 88553 NEW IMAGE LANDSCAPING. AND MAINTENANCE LIAD/OSCAPE MAINTENANCE \$1,537.8 JOK/67/20/2 878.8 NEW IMAGE LANDSCAPING. AND MAINTENANCE \$6,655.5 16/06/20/2 883.6 NICHOLIS MACHINERY PLANT PURCHASES / SERVICES / PARTS \$677.3 23/06/20/2 884.6 NICHOLIS MACHINERY PLANT PURCHASES / SERVICES / PARTS \$677.3 3/06/20/2 884.6 NICHOLIS MACHINERY PLANT PURCHASES / SERVICES / PARTS \$130.0 3/06/20/2 889.6 NICHOLIS MACHINERY PLANT PURCHASES / SERVICES / PARTS \$43.8 413.8 AUGUSTA DE MUSIC PRIVITO MUSICS AND VIOLES SERVICES \$40.0				14,458.29
3/06/2022 8784B NICHOLIS MACHINERY PLANT PURCHASES / SERVICES / PARTS 6,615.3 16/06/2022 88146 NICHOLIS MACHINERY PLANT PURCHASES / SERVICES / PARTS 697.3 2/3/06/2022 88496 NICHOLIS MACHINERY PLANT PURCHASES / SERVICES / PARTS 133.0 3/06/2022 887790 NIGHTLEF MUSIC PTY LTD MUSICA MAY DUBO S JUSCIA/PTION SERVICES 431.8				15,371.83
23/06/2022 88406 NICHOLLS MACHINERY PLANT PURCHASES / SERVICES / PARTS 133.0 3/06/2022 87750 NIGHTLIFE MUSIC PTY LTD MUSIC AND VIDEO SUBSCRIPTION SERVICES 413.9			PLANT PURCHASES / SERVICES / PARTS	6,615.57
3/06/2022 87750 NIGHTLIFE MUSIC PTY LTD MUSIC AND VIDEO SUBSCRIPTION SERVICES 413.9				697.10
				133.05
23/06/2022 88301 INIGHTLIFE MUSIC PTY LTD MUSIC AND VIDEO SUBSCRIPTION SERVICES 413.9				413.92
	23/06/2022 883	01 NIGHTLIFE MUSIC PTY LTD	MJUSIC AND VIDEO SUBSCRIPTION SERVICES	413.92

List of Payments - June 2022




		UNDER DELEGATED AUTHORITY FOR THE MONTH OF JUNE 2022	
	CHEQUE PAYMENTS	119267 - 119306	62,263.28
	ELECTRONIC FUNDS TRANSFER PAYMENTS	87653 - 88214 and 88218 - 88693	14,230,978.51
	TRUST ACCOUNT PAYMENTS	EFT 88215 -88217	107,060.78
	PAYROLL PAYMENTS	01.06.2022 - 30.06.2022	1,597,481.94
	INTERNAL PAYMENT VOUCHERS	DD 4894 - 4927	151,343.90 16,149,128.41
		· · · · · · · · · · · · · · · · · · ·	16,149,128.41
16/06/2022 87953	NL & KE SEARLE	STAFF REIMBURSEMENT	90.00
23/06/2022 88230	NL & KE SEARLE	STAFF REIMBURSEMENT	90.00
29/06/2022 88579	NOBLE CONSULTING SURVEYORS PTY LTD	SURVEYING SERVICES	7,590.00
3/06/2022 87708	NORTH METROPOLITAN TAFE	TRAINING SERVICES	615.60
3/06/2022 87698	OCEAN AIR CARPET CARE	CLEANING SERVICES	37,805.35
23/06/2022 88261 29/06/2022 88518	OCEAN AIR CARPET CARE OCEAN AIR CARPET CARE	CLEANING SERVICES CLEANING SERVICES	30,698.80 1,266.10
3/06/2022 87772	OCR HOLDINGS PTY LTD	LIQUID WASTE REMOVAL	5,796.56
16/06/2022 88060	OCR HOLDINGS PTY LTD	LIQUID WASTE REMOVAL	1,060.40
23/06/2022 88329	OCR HOLDINGS PTY LTD	LIQUID WASTE REMOVAL	2,863.30
29/06/2022 88573	OCR HOLDINGS PTY LTD	LIQUID WASTE REMOVAL	2,219.80
16/06/2022 88100	ODILE M M BELL	ART SALES	229.60
3/06/2022 87735	OFFICEWORKS	OFFICE EQUIPMENT SERVICES	200.85
8/06/2022 87921	OFFICEWORKS	OFFICE EQUIPMENT SERVICES	1,425.63
16/06/2022 88023 23/06/2022 88288	OFFICEWORKS OFFICEWORKS	OFFICE EQUIPMENT SERVICES OFFICE EQUIPMENT SERVICES	147.08 162.52
29/06/2022 88542	OFFICEWORKS	OFFICE EQUIPMENT SERVICES OFFICE EQUIPMENT SERVICES	226.43
23/06/2022 88378	ONE4BUILD	BUILDING SERVICES - DUNSBOROUGH YOUTH CENTRE	37,870.50
3/06/2022 87748	ONSITE RENTAL GROUP OPERATIONS PTY LTD	DRY HIRE	14,294.28
16/06/2022 88034	ONSITE RENTAL GROUP OPERATIONS PTY LTD	DRY HIRE	11,724.90
23/06/2022 88298	ONSITE RENTAL GROUP OPERATIONS PTY LTD	DRY HIRE	2,664.75
16/06/2022 87980	OPTUS BILLING SERVICES PTY LTD	FIXED INTERNET ACCESS	2,500.00
23/06/2022 88244	OPTUS BILLING SERVICES PTY LTD	FIXED INTERNET ACCESS	567.20
3/06/2022 87834 29/06/2022 88615	ORACLE CUSTOMER MANAGEMENT SOLUTIONS PTY ORACLE CUSTOMER MANAGEMENT SOLUTIONS PTY	AFTER HOURS RECEPTION AFTER HOURS RECEPTION	425.04 1,290.73
29/06/2022 88615 16/06/2022 88127	ORACLE CUSTOMER MANAGEMENT SOLUTIONS PTY ORANA CONCRETE PTY LTD	AFTER HOURS RECEPTION CONCRETE SERVICES - BSN CEMETERY	1,290.73
23/06/2022 88385	ORANA CONCRETE PTY LTD	CONCRETE SERVICES - BON CEMETERY CONCRETE SERVICES	3,400.00
29/06/2022 88504	OSCAR NEGUS	FIRE OFFICER HONORARIUM	826.00
23/06/2022 88415	OTIS ELEVATOR COMPANY PTY LTD	ELEVATOR SERVICES	6,234.71
23/06/2022 88334	PAC AUSTRALIA	PERFORMING ARTS EXCHANGE	1,015.00
16/06/2022 88039	PAJEZ ART & DESIGN	ART SALES	5.20
3/06/2022 87799	PARISH OF BUSSELTON BAY LIFE OP SHOP	SALE OF RAG BAGS	150.00
16/06/2022 87936	PAUL AND ALISON MARTIN	RENTAL ACCOMMODATION	1,400.00
30/06/2022 88476 3/06/2022 87690	PAUL AND ALISON MARTIN PEEL RESOURCE RECOVERY PTY LTD	RENTAL ACCOMMODATION CONCRETE CRUSHING	1,400.00 591.36
3/06/2022 87690 16/06/2022 88156	PENDREY AGENCIES P/L	CHEMICAL/RURAL SUPPLIES	11.186.35
29/06/2022 88633	PENDREY AGENCIES P/L	CHEMICAL/RURAL SUPPLIES	7,414.00
8/06/2022 87913	PEOPLESENSE PTY LTD	EMPLOYEE ASSISTANCE PROGRAM	1,100.00
16/06/2022 87949	PEOPLESENSE PTY LTD	EMPLOYEE ASSISTANCE PROGRAM	2,244.00
16/06/2022 88088	PETER EVANS	ART SALES	189.00
23/06/2022 88351	PETER F MEURS	BOND REFUND	13,999.00
29/06/2022 88486	PETER STARK	BUSHFIRE OFFICER HONORARIUM	1,649.00
3/06/2022 87910 16/06/2022 88213	PFD FOOD SERVICES PTY LTD PFD FOOD SERVICES PTY LTD	GLC KIOSK PURCHASES GLC KIOSK PURCHASES	778.80 321.20
23/06/2022 88471	PFD FOOD SERVICES PTY LTD PFD FOOD SERVICES PTY LTD	GLC KIOSK PURCHASES GLC KIOSK PURCHASES	305.30
16/06/2022 87947	PHIL HOLLETT PHOTOGRAPHY	ART SALES	120.75
3/06/2022 87662	PHOENIX FOUNDRY PTY LTD	MEMORIAL PLAQUES SUPPLIER	528.00
3/06/2022 87805	PINDAN OCEAN PTY LTD	FRUIT AND VEGETABLE SUPPLIER	375.00
8/06/2022 87926	PJ & F GIADRESCO & SONS PL	EARTHMOVING SERVICES	12,753.00
3/06/2022 87903	PLANNING INSTITUTE OF AUSTRALIA INC	TRAINING SERVICES	360.00
3/06/2022 87753	POLYFUSE PTY LTD	HDPE SUPPLY AND INSTALLATION - DUNS NON POTABLE WATER	98,703.79
3/06/2022 87752	POWER MEDICAL CENTRE	PRE EMPLOYMENT MEDICAL	797.50
16/06/2022 88043 23/06/2022 88308	POWER MEDICAL CENTRE POWER MEDICAL CENTRE	PRE EMPLOYMENT MEDICAL PRE EMPLOYMENT MEDICAL	524.95 159.50
29/06/2022 88554	POWER MEDICAL CENTRE	PRE EMPLOYMENT MEDICAL	159.50
16/06/2022 88031	POWERLYT GROUP PTY LTD	ENERGY ENGINEERING CONSULTANCY	1,936.00
3/06/2022 87860	PRESTIGE PRODUCTS	HOSPITALITY EQUIPMENT SUPPLIER	419.10
3/06/2022 87670	PRIME INDUSTRIAL PRODUCTS PTY LTD	SAFETY EQUIPMENT	1,334.52
23/06/2022 88256	PRIME URBAN WA PTY LTD	BOND REFUND	152,471.00
29/06/2022 88576	PROFESSIONAL CABLING SERVICES	CABLING SERVICES	8,195.00
16/06/2022 88134	PROFIT MANAGEMENT GROUP PTY LTD	CATERING EQUIPMENT	616.00
23/06/2022 88390 23/06/2022 88304	PROFIT MANAGEMENT GROUP PTY LTD PROJECT MILES TRUST	CATERING EQUIPMENT REPAIRS AND MAINTENANCE	616.00 5,268.56
29/06/2022 88552	PROJECT MILES TRUST	REPAIRS AND MAINTENANCE	544.50
3/06/2022 87823	PROLINE KERBING	KERBING SERVICES	7,183.33
23/06/2022 88388	PROLINE KERBING	KERBING SERVICES	4,531.45
3/06/2022 87706	PVR INDUSTRIAL PTY LTD	INDUSTRIAL PUMP REPAIRS	6,724.72
16/06/2022 88000	PVR INDUSTRIAL PTY LTD	INDUSTRIAL PUMP REPAIRS	583.00
23/06/2022 88266 29/06/2022 88522	PVR INDUSTRIAL PTY LTD PVR INDUSTRIAL PTY LTD	INDUSTRIAL PUMP REPAIRS	467.50
29/06/2022 88522 23/06/2022 88368	QUBE BUSSELTON DEVELOPMENT PTY LTD	INDUSTRIAL PUMP REPAIRS RETURN OF BOND	6,605.78 14,395.00
16/06/2022 88368	QUEST SOFTWARE INTERNATIONAL LIMITED	COMPUTER SOFTWARE SUPPLIER	4,409.50
3/06/2022 87851	RAECO INTERNATIONAL PTY LTD	LIBRARY RESOURCES	1,899.35
16/06/2022 88149	RAECO INTERNATIONAL PTY LTD	LIBRARY RESOURCES	572.01
29/06/2022 88527	REDFISH TECHNOLOGIES PTY LTD	AUDIO VIDEO CONSULTING	3,881.50
3/06/2022 87902	REFACE INDUSTRIES PTY LTD	LIBRARY RESOURCES	3,826.10
3/06/2022 87815	RENTFIND TECHNOLOGIES PTY LTD	PROPERTY INSPECTION SOFTWARE	110.00
23/06/2022 88374 16/06/2022 88165	RENTFIND TECHNOLOGIES PTY LTD REPCO AUTO PARTS	PROPERTY INSPECTION SOFTWARE PLANT PURCHASES / SERVICES / PARTS	110.00 297.28
16/06/2022 88165 29/06/2022 88639	REPCO AUTO PARTS REPCO AUTO PARTS	PLANT PURCHASES / SERVICES / PARTS PLANT PURCHASES / SERVICES / PARTS	297.28 6,305.80
23/06/2022 88465	REPEAT PLASTICS (WA)	PLASTIC PRODUCT SUPPLIER	13,934.05
29/06/2022 88678	REPEAT PLASTICS (WA)	PLASTIC PRODUCT SUPPLIER	943.45
29/06/2022 88592	RHYS & SARAH WILSON	RATE REFUND	1,917.50
3/06/2022 87707	RIDER LEVETT BUCKNALL WA PTY LTD	QUANTITY SURVEY SERVICES	1,250.00
8/06/2022 87917	RIDER LEVETT BUCKNALL WA PTY LTD	QUANTITY SURVEY SERVICES	125.00
3/06/2022 87905	RMS (AUST)P/L	SOFTWARE SERVICES	363.61
29/06/2022 88672	RMS (AUST)P/L	SOFTWARE SERVICES	208.45
3/06/2022 87730 16/06/2022 88159	ROCKETMAN DISTRIBUTORS PTY LTD RODS AUTO ELECTRICS	WILDIFE CONTROL PRODUCTS AUTO ELECTRICAL SERVICES	242.00 1,166.09
16/06/2022 88159 23/06/2022 88241	RODS AUTO ELECTRICS ROMEX AUSTRALIA PTY LTD	AUTO ELECTRICAL SERVICES AUTOMATED CAR PARK SYSTEM	1,166.09
29/06/2022 88499	ROMEX AUSTRALIA PTY LTD	AUTOMATED CAR PARK SYSTEM	4,180.00
29/06/2022 88537	ROPS ENGINEERING AUSTRALIA P/L	ROLLOVER PROTECTION	243.94
	ROSS PAINE	COUNCILLOR PAYMENT	2,987.72
3/06/2022 87699		SPONSORSHIP / ADVERTISING	14.00
16/06/2022 88179	ROTARY CLUB OF BUSSELTON		
16/06/2022 88179 29/06/2022 88629	ROYAL LIFE SAVING SOCIETY - AUSTRALIA	TRAINING SERVICES	19.80
16/06/2022 88179 29/06/2022 88629 16/06/2022 88086	ROYAL LIFE SAVING SOCIETY - AUSTRALIA S & S WALKER	ART SALES	125.20
16/06/2022 88179 29/06/2022 88629 16/06/2022 88086 16/06/2022 88196	ROYAL LIFE SAVING SOCIETY - AUSTRALIA S & S WALKER SAFE & SURE SECURITY PTY LTD	ART SALES SECURITY SERVICES - ALARM OCCURANCE	125.20 143.00
16/06/2022 88179 29/06/2022 88629 16/06/2022 88086 16/06/2022 88196 29/06/2022 88524	ROYAL LIFE SAVING SOCIETY - AUSTRALIA S & S WALKER SAFE & SUBE SECURITY PITY LTD SAFETY BARRIERS WA PTY LTD	ART SALES SECURITY SERVICES - ALARM OCCURANCE BRIDGE MAINTENANCE - GALE RD	125.20 143.00 24,145.04
16/06/2022 88179 29/06/2022 88629 16/06/2022 88086 16/06/2022 88196 29/06/2022 88524 23/06/2022 88386	ROYAL LIFE SAVING SOCIETY - AUSTRALIA 5 & S WALKER SAFE & SURE SECURITY PTY LTD SAFETY BARRIERS WA PTY LTD SAFETY SOLUTIONS WA	ART SALES SECURITY SERVICES - ALARM OCCURANCE BRIDGE MAINTENANCE - GALE RD WORK HEALTH AND SAFETY PRESENTATIONS	125.20 143.00 24,145.04 884.95
16/06/2022 88179 29/06/2022 88629 16/06/2022 88086 16/06/2022 88196 29/06/2022 88524	ROYAL LIFE SAVING SOCIETY - AUSTRALIA S & S WALKER SAFE & SUBE SECURITY PITY LTD SAFETY BARRIERS WA PTY LTD	ART SALES SECURITY SERVICES - ALARM OCCURANCE BRIDGE MAINTENANCE - GALE RD	125.20 143.00 24,145.04



LISTING OF PAYMENTS MADE UNDER DELEGATED AUTHORITY FOR THE MONTH OF JUNE 2022 119267 - 119306

CHILDER CRAMMENTS 13092 131092
TRUST ACCOUNT FAMOURS 0.05.002_10.05.002_20.05.002
TATIONAL PARMINITY COURTES DIS SAIDE 2 2009
\$4,047,022 1902 500,02 500,000 500,0
1409/2023 880.2 SAMURE LARLER ARTWORK CONSLITATION
13/06/2022 8897
ADMORPDIES 1999
1406/2020 8898
23/06/2022 8856 SAMPOINT PY LTD
1,006/2022 87701 SCHEEGE AUSTRALIA PY LTD
\$1606/2020 87960
2906/2022 889.25 SCRUT IONES
JAMPS/2022 88937 SEASOE LANDSCAPING CONTRACTORS JAMPS/2022 87918 5855 MARTINES SECURITY SYSTEMS SUPPLY AND MONITERING
1406/2022 81322 SEK LIMITED
230667022 88380 SEK LIMITED
1906/2021 8868 SER LIMITID
\$2,066,2022 82256 SEECT FOOD EQUIFMENT AGENCIS TRAINING
2306/2022 88346 SERVICES AUSTRALIA CHARGES FOR CENTREPAY FACILITY
1606/2022 88133 SHARON HINCHLIFE
1906/2022 88974 SHARON WILLIAMS
1606/2022 88271 SHORE COASTAL COASTAL CONSULTANCY STRIVES
1906/2022 88CP9 SHORE COASTAL COASTAL CONSULTANCY SERVICES
3706/2022 87064 SHOREWATER MARINE PY LID MARINE ASSET MANTENANCE - BON ETTY
23/06/2022 88975 SHOREWATE MARINE PT VID MARINE ASSET MANTENANC: - BON ETTY
23/06/2022 8891-5 SHORE WATER MARINE PT VID MARINE ASSET MANITERANCE - BON ETTY
12906/2022 88991 SHOREWATE NABRINE PY LTD
22/06/2022 88595 SISSTANTIME WAR PTYLTO TRADING AS CAPE C REFERENMENTS
23/06/2022 88959 SIGNSMITHS
23/06/202 8837 SISSIONINE PTY LTD
3/06/2022 83773 SIXOATA AUSTRALASA PTY LTD
16/06/2021 88909 SJAMLINE WAREHOUSE
15(6)(2)(202) 88793 SAMASTSALARY PTY LTD SALARY PACKAGING SERVICE
3006/2022 38871 3MARTSALAKY PTY LTD
2906/2021 88593 SAARTSALAKY PTY LTD
37667022 37887 SOLIS AINT SOLIS NURSERY SUPPLIES
2906/2022 8896# SOLS ANT SOLS NURSER' SUPPLIES
16/06/2022 88072 SOLE TRAILS PT LTD
16/06/2022 87999 SOLOMORS FLOORING (BUSSELTON) FLOOR COVERING SERVICE 27/06/2022 888299 SOLOMORS FLOORING (BUSSELTON) FLOOR COVERING SERVICE 27/06/2022 888291 SOLOMORS FLOORING SERVICE MIDIOGROUS ADVISOR FLOOR COVERING SERVICE 7/06/2022 888291 SOLOMORS FLOORING SERVICE FLOORING SERVICE 7/06/2022 88919 SOLOMORS FLOORING SERVICE FLO
23/06/2021 8829 SOLOMORS FLORING (BUSSELTON) FLOOR COVERING SERVICE
2906/2022 8891 SONA STEWART INDIGENOUS ADVISOR
23/06/2021 88399 SOLOHWEST REGIONAL TAFE EDUCATION & TRAINING
23/06/2022 88974 SOUTH METEROPOLITAN TAFE EDUCATION AND TRAINING STRICES
16/06/2022 88074 SOUTH METROPOLITAN TAFE
16/06/2022 88001 SOUTH REGIONALTATE
16/06/2022 88206 SOUTH WEST COUNSELLING COUNSELLING SERVICES
3/06/2022 87820 SOUTH WEST IRRIGATION MANAGEMENT SOLUTIO IRRIGATION AND PROJECT MANAGEMENT 23/06/2022 88891 SOUTH WEST IRRIGATION MANAGEMENT SOLUTIO IRRIGATION AND PROJECT MANAGEMENT 23/06/2022 88899 SOUTH WEST IRRIGATION MANAGEMENT SOLUTIO IRRIGATION AND PROJECT MANAGEMENT 3/06/2022 87854 SOUTH WEST MACHINING CENTRE PLANT MAINTENANCE SERVICES
23/06/2021 88891 SOUTH WEST IRRIGATION MANAGEMENT SOLUTIO IRRIGATION AND PROJECT MANAGEMENT 29/06/2022 88099 SOUTH WEST IRRIGATION MANAGEMENT SOLUTIO IRRIGATION AND PROJECT MANAGEMENT 3/06/2022 87854 SOUTH WEST MACHINING CENTRE PLANT MAINTENANCE SERVICES
29(96/2022 8809 SOUTH WEST RRIGATION MANAGEMENT SOUTHO IRRIGATION AND PROJECT MANAGEMENT
16/06/2022 881S1 SOUTH WEST MACHINING CENTRE PLANT MAINTENANCE SERVICES
2906/2022 88500 SOUTH WEST MACHINING CENTRE PLANT MAINTENANCE SERVICES
16/06/2022 88044 SOUTH WEST OFFICE NATIONAL STATIONERY
23/06/2022 88309 SOUTH WEST OFFICE NATIONAL STATIONERY
29/06/2022 88555 SOUTH WEST OFFICE NATIONAL STATIONERY
3/06/2022 87961 SOUTH WEST POOL TABLE MOVING OF POOL TABLE
14004-022 8630 SOUTH WEST STEEL PRODUCTS STEEL PRODUCTS SUPPLIER
29/06/2022 88901 SOUTH WEST WINDSCREENS & TINT WINDSCREENS & TINTING
3/06/2022 87729 SOUTHERN ATU SERVICES PTY LTD WASTE MANAGEMENT SERVICES
29(6)(2022 88336 SOUTHERN ATU SERVICES PTY LTD WASTE MARAGEMENT SERVICES
16/10/2022 88037 SOUTHERN HABITAT MURSERY NUMSERY SUPPLIES
29/06/2022 88550 SOUTHERN HABITAT NURSERY NURSERY SUPPLIES
3/06/2022 87715 SOUTHERN LIGHT EVENTS SOUND, LIGHTING AND STAGING
23/06/2022 88499 SOUTHERN MACHINING & MAINTENANCE PLANT MAINTENANCE SERVICES 37/06/2022 88499 SOUTHERN MACHINING & MAINTENANCE SERVICES 37/06/2022 88499 SOUTHERN MACHINING SERVICES SER
3706/2022 87800 SOUTHWEST HOST & CHAPIE SERVICES AND EXPENSES PROSTS 3706/2022 87700 SOUTHWEST HOST & CHAPIE SERVICES AND EXPENSES PROSTS 3706/2022 87700 SOUTHWEST HOST & CHAPIE 3706/2022 87700 SOUTHWEST HOST & POWER 4706/2022 87700 SOUTHWEST HOST & POWER 4706/2022 87700 SOUTHWEST HOST & CHAPIE 4706/2022 87700
16/06/2022 87996 SOUTHWEST OUTDOOR POWER PLANT PURCHASES / SERVICES / PARTS
3/06/2022 87879 SOUTHWEST TYRE SERVICE PLANT TYRE SUPPLIER / REPAIRER
16/05/2021 88183 SOUTHWEST TYCE SERVICE
23/06/2022 8843 SOUTHWEST THE SERVICE
2.904/2002 00003 500111102 1102 1102 1102 1102 1102 1102
3/06/2022 87737 SPENCER SIGNS SIGNAGE SERVICES
3/05/2022 87732 SPICE ODYSEE CATERING
3/06/2022 87695 SPORTFIRST BUSSELTON SPORTING PRODUCTS
16/06/2022 88187 SPORTS TURF TECHNOLOGY SPORT EQUIPMENT SUPPLIER
1606,7022 88197 SPORTS TURF TECHNOLOGY SPORT EQUIPMENT SUPPLER SPORTS TURF TECHNOLOGY SPORT EQUIPMENT SUPPLER
23/06/2022 88440 SPORTS TURF TECHNOLOGY SPORTS QUIPMENT SUPPLIER 23/06/2022 88446 SPORTSWORLD OF WA SPORTS QUIPMENT SUPPLIER
23/06/2022
23/06/2022 88440 SPORTS TURE TECHNOLOGY SPORTS QUIPMENT SUPPLIER 23/06/2022 88466 SPORTSWORLD OF WA SPORTS QUIPMENT SUPPLIER 6/06/2022 88491 SPORTGENER FOR THE COLUMNENT SUPPLIER 23/06/2022 88199 SPOTUGHT PTY LTD VACATION CARE SUPPLIES
23/06/202 88440 SPORTS TURF TECHNOLOGY SPORT EQUIPMENT SUPPLER
23/06/2021 88440 SPORTS TURE TECHNOLOGY SPORT EQUIPMENT SUPPLIER
23/06/202 8840 970RTS TURF TECHNIQOY SPORT EQUIPMENT SUPPLER
23/06/202 8840 SPORTS TURE TECHNOLOGY SPORT EQUIPMENT SUPPLIER
23/06/202 8844 970RTS TURF TECHNIQOY SPORT EQUIPMENT SUPPLER
23/06/202 8840 SPORTS TURE TECHNOLOGY SPORT EQUIPMENT SUPPLIER
23/06/202 88440 SPORTS TURF TECHNOLOGY SPORT EQUIPMENT SUPPLER
23/06/202 8844 59/ORTS TURF TECHNOLOGY 5/ORT EQUIPMENT SUPPLER



STORT PAYMENTS 11596 - 119306 11595 - 11595 - 119306 11595 - 119306 11595 - 119306 11595 - 119306 11595 - 119306 11595 - 119306 11595 - 119306 11595 - 119306 11595 - 119306 11595 - 119306 11595 - 119306 11595 - 11595 - 119306 11595 -	62,263.28 14,230,976.78 1.997,481 151,143,90 16,149,128.41 1,176.10 1,100,10 1,000,1
TRUST ACCOUNT PAYMENTS	107,660,786,194 1551,249,208,41 151,249,128,41 151,249,128,41 1,176,19 1,176,19 1,176,19 1,176,19 1,100,10 1,100,11 1,278,989,00 1,000,10 1,000,000
AVECUATION PAYMENTS 0.10.6.2022 - 30.06.2022	1,997,81,94 1513,149,128.41 2,987,72 1,176-10 1,000.11 128,989.00 179,108.20 1,000.00 2,962.30 4,969.15 2,989.80 100.38 100.38 115.50 21,911,35 102,946.60 4,050.10 103,38 115.50 21,911,35 102,946.60 4,050.00 103,38
3/06/2022 87813 STUART ST CLAR & ANNE RYAN COUNCILLOR PAYMENT	151,349,90 16,149,128,41 2,987,72 1,176,10 1,000,11 178,989,00 179,102,00 1,000,00 2,961,00 2,962,00 1,000,00 1,000,00 1,000,00 1,000,00 1,000,00 1,000,00 1,000,00 1,000,00 1,000,00 1,000,00 1,911,35 1
1606/2022 88196 SUFE ENVIRONMENTAL WASTE MANAGEMENT SERVICES	2,987.72 1,176.10 1,000.11 1278,989.00 1,000.11 1,000.00 2,96.10 2,968.00 1,658.00 985.35 2,988.00 1,658.00 10.38 115.50 2,198.00 10.38 115.50 2,198.00 10.38 115.50 2,198.00 10.38
1606/2022 88196 SUFE ENVIRONMENTAL WASTE MANAGEMENT SERVICES	1,176 10 1,000.11 178,899.00 1,000.00 1,99,108.20 1,000.00 2,962.30 4,993.15 2,989.80 1,658.00 10.38 115.50 2,510.00 10.38 115.50 2,510.00 10.38 115.50 2,510.00 10.38 1
1606/2022 88196 SUEZ ENVIRONMENTAL WASTE MANAGEMENT SERVICES	1,176:10 1,000:11 178,889:00 1,000:00 1,99,108:20 1,000:00 2,962:30 4,993:15 2,889:80 1,658:00 10:38 10:38 115:50 21,911:35 10:39:46 4,965:00 10:33 10:39:46 4,965:00 10:33 10:39:46 10
1509/2022 8822 SUPERCHOICE SUPERANNUATION	178,889.00 179,108.20 1,000.00 2,963.30 4,993.15 2,989.80 985.50 100.38 115.50 102,964.60 4,065.00 10,312.72 28,00 10,312.72 28,00 2,20,00 10,312.72 2,20,00 10,312.72 2,20,00 2,20,00 10,312.72 2,20,00 2,20,00 2,20,00 2,20,00 10,312.72 2,20,00 2,
2906/2022 88428 SUPERCHOICE SUPERANNATION	279,108.20 1,000.00 2,963.30 4,693.15 2,989.50 1,658.00 985.30 100.38 115.50 21,911.35 102,964.60 4,065.00 10,332.72 46,216.63 62,277 28,00 2,289.50
16(06/2022 88101	1,000.00 2,962.30 4,693.15 2,989.80 1,658.00 985.50 100.38 115.50 2,191.35 102,964.60 4,065.00 10,232.72 46,216.63 62.77 28.00
\$1,069,0202 \$7896 \$1,060	2,962,30 4,693,15 2,989,80 1,658,00 985,30 2,520,00 10038 115,50 21,911,35 10,294,40 4,665,00 10,232,72 461,616 62,77 28,00 2,480,50
2306/2022 88450 \$SURVCON P/L \$SURVCON P/L \$SURVCOS \$3.06/2022 \$8.0750 \$SURVCOS P/L \$PRINTING SERVICES \$3.06/2022 \$8.0751 \$SUP PECISION PRINT \$PRINTING SERVICES \$3.06/2022 \$8.0751 \$SUP PECISION PRINT \$PRINTING SERVICES \$3.06/2022 \$8.0752 \$SURVET SE UNIQUE (WA) PTY LTD T/AS LUV A L CONNECTONERY \$7.26/2022 \$8.0752 \$SURVET SE UNIQUE (WA) PTY LTD T/AS LUV A L CONNECTONERY \$7.06/2022 \$8.0752 \$SURVET SE UNIQUE (WA) PTY LTD T/AS LUV A L CONNECTONERY \$7.06/2022 \$8.0752 \$SURVET SE UNIQUE (WA) PTY LTD T/AS LUV A L CONNECTONERY \$7.06/2022 \$8.0752 \$SURVET SE UNIQUE (WA) PTY LTD T/AS LUV A L CONNECTONERY \$7.06/2022 \$8.0752 \$SURVET SE UNIQUE (WA) PTY LTD T/AS LUV A L CONNECTONERY \$7.06/2022 \$8.0752 \$SURVET SE UNIQUE (WA) PTY LTD T/AS LUV A L CONNECTONERY \$7.06/2022 \$8.0752 \$SURVET SE UNIQUE (WA) PTY LTD T/AS LUV A L CONNECTONERY \$7.06/2022 \$8.0752 \$SURVET SE UNIQUE (WA) PTY LTD T/AS LUV A L CONNECTONERY \$7.06/2022 \$8.0752 \$SURVET SE UNIQUE (WA) PTY LTD T/AS LUV A L CONNECTONERY \$7.06/2022 \$8.0752 \$7.06/2022 \$8.0752 \$7.06/2022 \$8.0752 \$7.06/2022 \$8.0752 \$7.06/2022 \$8.0752 \$7.06/2022 \$8.0752 \$7.06/2022 \$8.0752 \$7.06/2022 \$8.0752 \$7.06/2022 \$8.0752 \$7.06/2022 \$8.0752 \$7.06/2022 \$8.0752 \$7.06/2022 \$7.06/2022 \$8.0752 \$7.06/2022 \$8.	2,989.80 1,658.00 985.50 2,520.00 100.38 115.50 21,911.35 102,964.60 4,065.00 10,232.72 46,216.63 62.77 28.00 2,480.50
37,06,2022 88597 SWP RECISION PRINT PRINTING SERVICES	1,658.00 985.50 2,520.00 100.38 115.50 21,911.35 102.964.60 4,065.00 10,232.72 46,216.63 62.77 28.00 2,480.50
2906/2022 88697 \$MP RECISION PRINT	985.50 2,520.00 100.38 115.50 21,911.35 102,964.60 4,065.00 10,232.72 46,216.63 62.77 28.00 2,480.50
3006/2022 88900 3V PRECISION PRINT PRINTING SERVICES	2,520.00 100.38 115.50 21,911.35 102,946.60 4,065.00 10,232.72 46,216.63 62.77 28.00 2,480.50
3706,7022 87746 SWET & UNIQUE (WA) PTY LTD T/AS LUV A L. CONECTONERY	115.50 21,911.35 102,964.60 4,065.00 10,232.72 46,216.63 62.77 28.00 2,480.50
376,0202 37757 37924 5	21,911.35 102,964.60 4,065.00 10,232.72 46,216.63 62.77 28.00 2,480.50
876,022 87924 SYNERGY ELECTRICITY SUPPLIES	102,964.60 4,065.00 10,232.72 46,216.63 62.77 28.00 2,480.50
14(06/2022 88074 SYNERGY	4,065.00 10,232.72 46,216.63 62.77 28.00 2,480.50
23/06/202 8815 SYNERGY ELECTRICITY SUPPLES 23/06/202 8855 T & M HINDER RATE REFUND 16/06/202 8856 T & M HINDER RATE REFUND 16/06/202 8770 T ALIS CONSULTANTS PTY LID ATF TALIS UNIT CONCEPTUAL DESIGNS 3/06/202 8770 T ALIS CONSULTANTS PTY LID ATF TALIS UNIT CONCEPTUAL DESIGNS 3/06/202 8770 T ALIS CONSULTANTS PTY LID ATF TALIS UNIT CONCEPTUAL DESIGNS 3/06/202 8770 T ALIS CONSULTANTS PTY LID ATF TALIS UNIT CONCEPTUAL DESIGNS 3/06/202 8700 T ALIS CONSULTANTS PTY LID CRACK SEALING SERVICES 3/06/202 8700 T ALIVON PTY LID CRACK SEALING SERVICES 3/06/202 8700 T ALIVON PTY LID ENGINEERING SERVICES 4/06/202 8800 T ALIVON PTY LID ENGINEERING SERVICES 4/06/202 8800 T ALIVON PTY LID T ALIVON PTY LID 4/06/202 8800 T ALIVON PTY LID T ALIVON PTY LID 5/06/202 8800 T ALIVON PTY LID T ALIVON PTY LID 5/06/202 8800 T ALIVON PTY LID T ALIVON PTY LID 6/06/202 8800 T ALIVON PTY LID T ALIVON PTY LID 6/06/202 8800 T ALIVON PTY LID T ALIVON PTY LID 6/06/202 8800 T ALIVON PTY LID T ALIVON PTY LID 6/06/202 8800 T ALIVON PTY LID T ALIVON PTY LID 6/06/202 8800 T ALIVON PTY LID T ALIVON PTY LID 6/06/202 8800 T ALIVON PTY LID T ALIVON PTY LID 6/06/202 8800 T ALIVON PTY LID T ALIVON PTY LID 6/06/202 8800 T ALIVON PTY LID T ALIVON PTY LID 6/06/202 8800 T ALIVON PTY LID T ALIVON PTY LID 6/06/202 8800 T ALIVON PTY LID T ALIVON PTY LID 6/06/202 8800 T ALIVON PTY LID T ALIVON PTY LID 6/06/202 8800 T ALIVON PTY LID T ALIVON PTY LID 6/06/202 T ALIVON PTY LID T ALIVON PTY LID 7/06/202 T ALIVON PTY LID T ALIVON PTY LID 7/06/202 T ALIVON PTY LID T ALIVON PTY LID 7/06/202 T ALIVON PTY LID T ALIVON PTY LID 7/06/202 T ALIVON PTY LID T ALIVON PTY LID 7/06/202 T ALIVON PTY LID T ALIVON PTY LID 7/06/202 T ALIVON PTY LID T ALIVON PTY LID 7/0	10,232.72 46,216.63 62.77 28.00 2,480.50
23/05/2022 88356 T & M HINDER	62.77 28.00 2,480.50
16/08/2002 88202 1 A & VM MAZEY	28.00 2,480.50
16/08/2022 87975 TALIS CONSULTANTS PTY LTD ATF TALIS UNIT CONCEPTUAL DESCRICE	2,480.50
3/06/2022 87740 TALYOPIN PTY LTD CRACE SEALING SERVICES	
3706/2022 87662 TARVIA PT LTD ENGINEERING SERVICES	5,500.00
23/05/2022 88224 TARVAR PTY_LTD	5,500.00
16/05/2021 88096 TARYN YENDRA BITP REFUND	1,353.00 3,740.00
16/08/2022 88066 TECH WINDOW GAMIN KENNETH BARNES 1/26 IT SUPPORT AND RETAIL SALES	164.00
8/06/2022 87927 TELSTRA CORPORATION COMMUNICATION SERVICES	239.00
	1,650.00
LANGUAGE DATE LANGUAGE LANGUAG	12,484.93 4,864.60
3/06/2022 87665 TERRY WHITE CHEMIST FIRST AID SUPPLES	2,374.05
29/06/2022 88493 TERRY WHITE CHEMIST FIRST AID SUPPLIES	219.45
23/06/2022 88285 THE AUSCAM FAMILY TRUST T/A SOUND PRO EQUIPMENT HIRE	418.00
3/06/2022 87809 THE DISTRIBUTIONS FRETH GLC KNOSK SUPPLIES 16/06/2022 88116 THE DISTRIBUTIONS FRETH GLC KNOSK SUPPLIES 1.16/06/2022 88116 THE DISTRIBUTIONS FRETH GLC KNOSK SUPPLIES	399.25 264.95
10/09/2022 8370 THE DISTRIBUTIONS PERTH GLK. NIOSK 50/PPUES	604.00
23/06/2022 88294 THE GOOD EGG CAFE VENUE HIRE AND CATERING	184.00
3/06/2022 87657 THE GOOD GUYS BUSSELTON ELECTRICAL SUPPLIES	1,016.30
23/06/2022 88221 THE GOOD GUYS BUSSELTON ELECTRICAL SUPPLIES	1,989.00
23/06/2022 83851	247.30 4,840.00
3/06/2022 83267 THE PAINT SUPPLY CO NURSERY SERVICES	4,287.14
3/06/2022 87712 THE TRUSTEE FOR PIGGOTT FAMILY TRUST EARTHWORK SERVICES	5,485.22
16/06/2022 88002 THE TRUSTEE FOR PIGGOTT FAMILY TRUST EARTHWORK SERVICES	3,391.80
23/06/2022 88269 THE TRUSTEE FOR PIGGOTT FAMILY TRUST	14,583.89 326.40
15/06/202 87993 THE URBAN COFFEE HOUSE CATERING	994.00
23/06/2022 88257 THE URBAN COFFEE HOUSE CATERING	449.40
29/06/2022 88513 THE URBAN COFFEE HOUSE CATERING	620.20
3/06/2022 37/68 THINK WATER DUNSSOROUGH RETICULATION SERVICES	10,509.58 74,317.85
23/06/202 88327 THINK WATER DURSOROUGH RETUCKNOON SERVICES	13,478.03
16/06/2022 88061 THOMAS ECKERT CARPENTRY WORK	770.00
16/06/2022 87982 THOMSON REUTERS (PROFESSIONAL) AUSTRALIA RECRUITMENT SERVICES	440.00
3/06/2022 87782 TIACS PTV LTD WORK WEAR PPE 3/06/2022 87819 TILTORGE TILTTRAY SERVICES	1,239.66 264.00
16/06/2022 88123 TILTFORCE TILT TRAY SERVICES	528.00
16/06/2022 88073 TIM ALLINGHAM STAFF RIMBURSEMENT	101.62
3/06/2022 87806 TIM WILSON CAPPENTRY CAPPENTRY SERVICES	4,041.68
2906/2022 88604 TIM WILSON CARPENTRY	7,073.66 21.78
3/06/2021 87845 TI DEPIAZI AND SONS LAWN SUPPLIES	13,542.66
16/06/2022 88144 TJ DEPIAZZI AND SONS LAWN SUPPLIES	3,792.36
29/06/2022 88630 TODD JOHNSON FIRE HONORARIUM	826.00
23/06/2022 88353 TONI & RON TAIT BITP REFUND	1,282.72
	6,356.56
23/06/2022 88427 TOTAL EDEN PTY LTD RETICULATION SUPPLIES	2,294.46
29/06/2022 88646 TOTAL EDEN PTY LTD RETURNING SUPPLES 10/4/2003 - 20000 TOTAL EDEN PTY LTD RETURNING SUPPLES	661.91
3/06/2022 87900 TOTAL HORTICULTURAL SERVICES LANDSCAPING SERVICES 16/06/2022 88399 TOTAL HORTICULTURAL SERVICES LANDSCAPING SERVICES 1.06/06/2022 88399 TOTAL HORTICULTURAL SERVICES LANDSCAPING SERVICES 1.06/06/2022 1.06/06/202 1.06/06/202 1.06/06/202 1.06/06/202 1.06/06/2022 1.	14,916.44
100 UV 2012 25/06/2022 88458 TOTAL HORITICULTURAL SERVICES LANDSCAPING SERVICES LANDSCAPING SERVICES	33,961.13
29/06/2022 88670 TOTAL HORTICULTURAL SERVICES LANDSCAPING SERVICES	21,656.32
29/66/2022 88671 TOTALLY SOUND EQUIPMENT HIRE	5,632.00
\$/05/2022 \$7911 T-QUP MOWER PARTS \$5 ERVICE \$ \$705/2022 \$7911 T-QUP MOWER PARTS \$5 ERVICE \$	888.85 246.15
	3,006.40
30/06/2022 88681 T-QUIP MOWER PARTS & SERVICE	2,593.70
29/06/2022 88991 TRACEY BRENNAN BITP REFUND	121.50
3/06/2022 87904 TRADE HIRE PLANT HIRE S COUPMENT SERVICES 87904 TRADE HIRE PLANT HIRE & COUPMENT SERVICES 87904 TRADE HIRE PLANT HIRE & COUPMENT SERVICES 87904 TRADE HIRE PLANT HIRE & COUPMENT SERVICES 87904 TRADE HIRE S	341.00 60.00
	4,194.97
16/06/2022 88201 TRADE HIRE PLANT HIRE & EQUIPMENT SERVICES	2,018.28
23/06/2022 88460 TRADE HIRE PLANT HIRE & EQUIPMENT SERVICES	6,911.30
23/06/2022 88460 TRADE HIRE PLANT HIRE & EQUIPMENT SERVICES 3/06/2022 87674 TRANEN PTY LTD VEGETATATION REPORT	15,325.20 27,687.00
23/06/2022 88460 TRADE HIRE	
23/06/2022 88460 TRADE HIRE	6,076.40
23/06/2022 88400 TRADE HIRE	26,400.00
23/06/2022 88460 TRADE HIRE	26,400.00 750.00
23/06/2022 88460 FADE HIRE	26,400.00 750.00 511.00
23/06/2022 88460 TRADE HIRE	26,400.00 750.00
23/06/2022 88460 TRADE HIRE	26,400.00 750.00 511.00 55.00 55.00 1,471.09
23/06/2022 88400 TRADE HIRE	26,400.00 750.00 511.00 55.00 55.00 1,471.09 9.00
23/06/2022 88400 TRADE HIRE	26,400.00 750.00 511.00 55.00 1,471.09 9.00 5,656.19
23/06/2022 88460 TRADE HIRE	26,400.00 750.00 511.00 55.00 55.00 1,471.09 9.00
23/06/2022 88460	26,400.00 750.00 511.00 55.00 55.00 1,471.09 9.00 5,656.19 1,205.55 508.55
23/06/2022 88400 TRADE HIRE	26,400.00 750.00 511.00 55.00 55.00 1,471.09 9.00 5,656.19 1,205.55



	UNDER DELEGATED AUTHORITY FOR THE MONTH OF JUNE 2022	
	119267 - 119306	
Ī	87653 - 88214 and 88218 - 88693	
_	EET 0031E 00317	

		ELECTRONIC FUNDS TRANSFER PAYMENTS	119/07 - 119/06 97613 - 99174 and 99119 - 99603	14 220 079 51
		TRUST ACCOUNT PAYMENTS	87653 - 88214 and 88218 - 88693 EFT 88215 -88217	14,230,978.51 107,060.78
		PAYROLL PAYMENTS	01.06.2022 - 30.06.2022	1,597,481.94
		INTERNAL PAYMENT VOUCHERS	DD 4894 - 4927	151,343.90
			,	16,149,128.41
3/06/2022	87890	TYREPOWER BUSSELTON	PLANT TYRE SUPPLIER / REPAIRER	1,405.00
29/06/2022	88662	TYREPOWER BUSSELTON	PLANT TYRE SUPPLIER / REPAIRER	3,645.00
29/06/2022	88534	U-NAME IT FENCING	FENCING AND RURAL SERVICES	2,525.00
30/06/2022	88686	U-NAME IT FENCING	FENCING AND RURAL SERVICES	12,585.65
23/06/2022	88281	UNDALUP ASSOCIATION INC	REFUND OF FACILITY HIRE	185.00
29/06/2022	88531	UNDALUP ASSOCIATION INC	CULTURAL COMPLEX AND HERITAGE ASSESSMENT	33,237.20
3/06/2022	87719	UNDERGROUND POWER DEVELOPMENT PTY LTD	STREET LIGHTING AND POWER DESIGN	2,607.00
16/06/2022	87970	URSULA FAHRER	ART SALES	19.20
3/06/2022	87832	VALLEY TECHNOLOGY	IT EQUIPMENT	1,051.65
3/06/2022	87679	VASSE PRIMARY SCHOOL P&C ASSOCIATION	GRANT	19,083.00
23/06/2022	88319	VERAISON	LEADERSHIP COACHING	950.40
23/06/2022	88360	VISIMAX	FIRE EQUIPMENT SUPPLIER	779.92
3/06/2022	87824	WA DISTRIBUTORS PTY LTD	HOSPITALITY EQUIPMENT SUPPLIER	1,125.00
16/06/2022	88130	WA DISTRIBUTORS PTY LTD	HOSPITALITY EQUIPMENT SUPPLIER	13,346.06
23/06/2022	88389	WA DISTRIBUTORS PTY LTD	HOSPITALITY EQUIPMENT SUPPLIER	3,876.68
29/06/2022	88613	WA DISTRIBUTORS PTY LTD	HOSPITALITY EQUIPMENT SUPPLIER	1,060.65
16/06/2022	87961	WA EXTERNAL SOLUTIONS	GUTTER MAINTENANCE	2,288.00
23/06/2022	88236	WA EXTERNAL SOLUTIONS	GUTTER MAINTENANCE	8,580.00
16/06/2022	87938	WA SHIRE COUNCILS	UNION FEES	262.50
30/06/2022	88478	WA SHIRE COUNCILS	UNION FEES	262.50
16/06/2022	88181	WA TREASURY CORPORATION	LOAN REPAYMENTS	966,853.81
3/06/2022	87654	WALGA	WALGA TRAINING SERVICES	3,599.50
16/06/2022	87942	WALGA	WALGA TRAINING SERVICES	2,040.00
23/06/2022	88272	WALGA ATF LGISWA	WORKER COMPENSATION SERVICES	181,445.00
23/06/2022	88249	WAVES ENVIRONMENTAL PTY LTD	BUSSELTON GROUNDWATER INVESTIGATION	4,181.93
29/06/2022	88505	WAVES ENVIRONMENTAL PTY LTD	BUSSELTON GROUNDWATER INVESTIGATION	5,242.04
16/06/2022	88027	WE MCGILL	ART SALES	3,242.04
16/06/2022	87946	WEATHERSAFE WA	REMOVE AND REPAIR SHADE SAILS - ALMOND PARKWAY	29,480.00
3/06/2022	87862	WESTARMERS - BLACKWOODS	FLEET CONSUMABLES & MAINTENANCE PARTS	472.89
	87862 88163		FLEET CONSUMABLES & MAINTENANCE PARTS FLEET CONSUMABLES & MAINTENANCE PARTS	
16/06/2022		WESFARMERS - BLACKWOODS	FLEET CONSUMABLES & MAINTENANCE PARTS FLEET CONSUMABLES & MAINTENANCE PARTS	225.19
23/06/2022	88416	WESFARMERS - BLACKWOODS		1,376.03
29/06/2022	88638	WESFARMERS - BLACKWOODS	FLEET CONSUMABLES & MAINTENANCE PARTS	104.87
3/06/2022	87874	WESFARMERS KHG	GAS SERVICES	816.66
16/06/2022	88177	WESFARMERS KHG	GAS SERVICES	979.32
23/06/2022	88429	WESFARMERS KHG	GAS SERVICES	908.47
3/06/2022	87865	WEST OZ LINEMARKING	LINE MARKING SERVICES	3,751.28
16/06/2022	88169	WEST OZ LINEMARKING	LINE MARKING SERVICES	2,907.30
23/06/2022	88420	WEST OZ LINEMARKING	LINE MARKING SERVICES	9,788.90
29/06/2022	88643	WEST OZ LINEMARKING	LINE MARKING SERVICES - BSN AIRPORT	16,074.30
16/06/2022	88048	WESTBOOKS	LIBRARY RESOURCES	290.82
23/06/2022	88314	WESTBOOKS	LIBRARY RESOURCES	319.20
29/06/2022	88558	WESTBOOKS	LIBRARY RESOURCES	533.96
23/06/2022	88344	WESTERN GROWERS FRESH	CATERING	904.00
16/06/2022	87997	WESTERN IRRIGATION PTY LTD	BORE AND IRRIGATION SERVICES	1,980.00
29/06/2022	88519	WESTERN IRRIGATION PTY LTD	BORE AND IRRIGATION SERVICES	42,009.94
3/06/2022	87866	WESTRAC P/L	PLANT PURCHASES / SERVICES / PARTS	390.52
16/06/2022	88171	WESTRAC P/L	PLANT PURCHASES / SERVICES / PARTS	7,501.17
3/06/2022	87836	WESTSIDE TILT TRAY SERVICE	ABANDONED CAR REMOVAL	132.00
16/06/2022	88136	WESTSIDE TILT TRAY SERVICE	ABANDONED CAR REMOVAL	132.00
29/06/2022	88616	WESTSIDE TILT TRAY SERVICE	ABANDONED CAR REMOVAL	165.00
3/06/2022	87857	WINC AUSTRALIA PTY LTD	STATIONERY SUPPLIER	1,319.03
16/06/2022	88157	WINC AUSTRALIA PTY LTD	STATIONERY SUPPLIER	157.62
23/06/2022	88411	WINC AUSTRALIA PTY LTD	STATIONERY SUPPLIER	38.93
3/06/2022	87760	WIZARD TRAINING SOLUTIONS	TRAINING SERVICES	4,840.00
29/06/2022	88559	WIZARD TRAINING SOLUTIONS	TRAINING SERVICES	144.00
3/06/2022	87894	WML CONSULTANTS PTY LTD	CONSULTANCY SERVICES	11,353.38
29/06/2022	88666	WML CONSULTANTS PTY LTD	CONSULTANCY SERVICES	1,380.50
16/06/2022	88132	WOOD AUSTRALIA PTY LTD	ENGINEERING CONSULTANCY SERVICES	5,806.90
3/06/2022	87870	WORK CLOBBER	PROTECTIVE CLOTHING SUPPLIER PROTECTIVE CLOTHING SUPPLIER	1,926.00
	88174		PROTECTIVE CLOTHING SUPPLIER	3,122.00
23/06/2022	88425	WORK CLOBBER WORK CLOBBER	PROTECTIVE CLOTHING SUPPLIER	1,726.00
	88645	WORK CLOBBER	PROTECTIVE CLOTHING SUPPLIER	8,316.00
29/06/2022				
16/06/2022	87989	WORK METRICS	HEALTH AND SAFETY SOFTWARE	187.00
29/06/2022	88664	WREN OIL	WASTE OIL SERVICES	16.50
3/06/2022	87885	WRIGHT EXPRESS AUSTRALIA PTY LTD (COLES)	COUNCIL & STAFF REFRESHMENTS	459.32
8/06/2022	87929	WRIGHT EXPRESS AUSTRALIA PTY LTD (COLES)	COUNCIL & STAFF REFRESHMENTS	241.52
16/06/2022	88185	WRIGHT EXPRESS AUSTRALIA PTY LTD (COLES)	COUNCIL & STAFF REFRESHMENTS	343.64
23/06/2022	88438	WRIGHT EXPRESS AUSTRALIA PTY LTD (COLES)	COUNCIL & STAFF REFRESHMENTS	482.10
29/06/2022	88654	WRIGHT EXPRESS AUSTRALIA PTY LTD (COLES)	COUNCIL & STAFF REFRESHMENTS	1,057.06
3/06/2022	87705	YAHAVA KOFFEE WORKS WHOLESALE	CATERING	690.95
23/06/2022	88265	YAHAVA KOFFEE WORKS WHOLESALE	CATERING	738.76
29/06/2022	88521	YAHAVA KOFFEE WORKS WHOLESALE	CATERING	378.00
16/06/2022	87962	YALLINGUP COFFEE ROASTING COMPANY	CATERING SERVICES	105.00
	88423	YALLINGUP RURAL BUSHFIRE BRIGADE	PETTY CASH REIMBURSEMENT	623.02
23/06/2022	88208	ZONTA CLUB OF DUNSBOROUGH	DONATION	680.00
23/06/2022 16/06/2022				14,230,978.51
			TRUST PAYMENTS JUNE 2022	
16/06/2022				
16/06/2022 DATE	REF#	NAME	DESCRIPTION	AMOUNT \$
DATE 21/06/2022	88216	NAME CITY OF BUSSELTON - EFT	DESCRIPTION INTERNAL PAYMENTS / COMMISSIONS	AMOUNT \$ 917.50
DATE 21/06/2022 21/06/2022	88216	CITY OF BUSSELTON - EFT CONSTRUCTION TRAINING FUND	DESCRIPTION INTERNAL PAYMENTS / COMMISSIONS CTF LEW	917.50 2,451.07
DATE 21/06/2022	88216	CITY OF BUSSELTON - EFT	DESCRIPTION INTERNAL PAYMENTS / COMMISSIONS	917.50
DATE 21/06/2022 21/06/2022	88216 88217	CITY OF BUSSELTON - EFT CONSTRUCTION TRAINING FUND	DESCRIPTION INTERNAL PAYMENTS / COMMISSIONS CTF LEW	917.50 2,451.07 103,692.21
DATE 21/06/2022 21/06/2022	88216 88217	CITY OF BUSSELTON - EFT CONSTRUCTION TRAINING FUND	DESCRIPTION INTERNAL PAYMENTS / COMMISSIONS CTF LEVY BUILDING SERVICES LEVY	917.50 2,451.07 103,692.21
DATE 21/06/2022 21/06/2022 21/06/2022	88216 88217 88215	CITY OF BUSSELTON - EFT CONSTRUCTION TRAINING FUND DEPARTMENT OF MINES, INDUSTRY REGULATION	DESCRIPTION INTERNAL PAYMENTS / COMMISSIONS CTF LEVY BUILDING SERVICES LEVY INTERNAL PAYMENT VOUCHERS (DIRECT DEBITS) JUNE 2022	917.50 2,451.07 103,692.21 107,060.78
DATE 21/06/2022 21/06/2022 21/06/2022 DATE	88216 88217	CITY OF BUSSELTON - EPT CONSTRUCTION TRAINING FUND DEPARTMENT OF MINES, INDUSTRY REGULATION NAME	INTERNAL PAYMENTS / COMMISSIONS CTF LEVY BUILDING SERVICES LEVY INTERNAL PAYMENT VOUCHERS (DIRECT DEBITS) JUNE 2022 DESCRIPTION	917.50 2,451.07 103,692.21
DATE 21/06/2022 21/06/2022 21/06/2022	88216 88217 88215	CITY OF BUSSELTON - EPT CONSTRUCTION TRAINING FUND DEPARTMENT OF MINES, INDUSTRY REGULATION NAME A GEORGERF	INTERNAL PAYMENTS / COMMISSIONS CTF LEVY BUILDING SERVICES LEVY INTERNAL PAYMENT VOUCHERS (DIRECT DEBITS) JUNE 2022 REFUND OF RATE OVERPAYMENT	917.50 2,451.07 103,692.21 107,060.78
DATE 21/06/2022 21/06/2022 21/06/2022 DATE	88216 88217 88215	CITY OF BUSSELTON - EPT CONSTRUCTION TRAINING FUND DEPARTMENT OF MINES, INDUSTRY REGULATION NAME	INTERNAL PAYMENTS / COMMISSIONS CTF LEVY BUILDING SERVICES LEVY INTERNAL PAYMENT VOUCHERS (DIRECT DEBITS) JUNE 2022 DESCRIPTION	917.50 2,451.07 103,692.21 107,060.78
DATE 21/06/2022 21/06/2022 21/06/2022 DATE 28/06/2022	88216 88217 88215 REF# 4924	CITY OF BUSSELTON - EPT CONSTRUCTION TRAINING FUND DEPARTMENT OF MINES, INDUSTRY REGULATION NAME A GEORGERF	INTERNAL PAYMENTS / COMMISSIONS CTF LEVY BUILDING SERVICES LEVY INTERNAL PAYMENT VOUCHERS (DIRECT DEBITS) JUNE 2022 REFUND OF RATE OVERPAYMENT	917.50 2,451.07 103,692.21 107,060.78 AMOUNT \$
DATE 21/06/2022 21/06/2022 21/06/2022 21/06/2022 DATE 28/06/2022 10/06/2022 28/06/2022	88216 88217 88215 REF# 4924 4901	CITY OF BUSSELTON - EFT CONSTRUCTION TRAINING FUND DEPARTMENT OF MINES, INDUSTRY REGULATION NAME A GEORGE FF A MANUAND	INTERNAL PAYMENTS / COMMISSIONS CTF LEVY BUILDING SERVICES LEVY INTERNAL PAYMENT VOUCHES (DIRECT DEBITS) JUNE 2022 REFUND OF RATE OVERPAYMENT REFUND OF RATE OVERPAYMENT REFUND OF RATE OVERPAYMENT	917.50 2,451.07 103,692.21 107,060.78 AMOUNT \$ 43.11 85.00 262.00
DATE 21/06/2022 21/06/2022 21/06/2022 21/06/2022 21/06/2022 21/06/2022 21/06/2022 21/06/2022 21/06/2022 21/06/2022	88216 88217 88215 REF# 4924 4901 4924	CITY OF BUSSELTON - EFT CONSTRUCTION TRAINING FUND DEPARTMENT OF MINES, INDUSTRY REGULATION NAME A GEORGEF A MANTLAND A RYAN A N.Z. BANK - VISA CARD	INTERNAL PAYMENTS / COMMISSIONS CTT LEVY BUILDING SERVICES LEVY HITERNAL PAYMENT VOUCHES (DIRECT DEBITS) JUNE 2022 HITERNAL PAYMENT VOUCHES (DIRECT DEBITS) JUNE 2022 REFUND OF ARTS OVERPAYMENT REFUND OF APPLICATION	917.50 2,451.07 103,692.21 107,060.78 AMOUNT \$ 43.11 85.00 262.00 13,149.98
DATE 21/06/2022 21/06/2022 21/06/2022 21/06/2022 DATE 28/06/2022 10/06/2022 28/06/2022	88216 88217 88215 REF# 4924 4901 4924	CITY OF BUSSELTON - EFF CONSTRUCTION TRAINING FUND DEPARTMENT OF MINES, INDUSTRY REGULATION NAME A GEORGE FF A MANTLAND	INTERNAL PAYMENTS / COMMISSIONS CTF LEVY BUILDING SERVICES LEVY INTERNAL PAYMENT VOUCHERS (DIRECT DEBITS) JUNE 2022 REFUND OF RATE OVERPAYMENT REFUND OF RATE OVERPAYMENT REFUND OF APPLICATION REFUND OF APPLICATION	917.50 2,451.07 103,692.21 107,060.78 AMOUNT \$ 43.11 85.00 262.00 13,149.98
DATE 21/06/2022 21/06/2022 21/06/2022 21/06/2022 DATE 28/06/2022 10/06/2022 28/06/2022	88216 88217 88215 REF# 4924 4901 4924	CITY OF BUSSELTON - EFT CONSTRUCTION TRAINING FUND DEPARTMENT OF MINES, INDUSTRY REGULATION NAME A GEORGEF A MANTLAND A RYAN A N.Z. BANK - VISA CARD NITCHEN TAKEOVERS DUKER- PEETH	INTERNAL PAYMENTS / COMMISSIONS CTF LEVY BUILDING SERVICES LEVY INTERNAL PAYMENT VOUCHES (DIRECT DEBITS) JUNE 2022 REFUND OF ARTE OVERPAYMENT REFUND OF APPLICATION REFUND OF APPLICATION REFUND OF APPLICATION CREDIT CAD PAYMENT MORRING TEA WITH CONSTRUCTION TEAM CLEARING PROMISENT SCHOSSING	917.50 2,451.07 103.692.21 107,060.78 AMOUNT \$ 43.11 85.00 262.00 13,149.98 23.50 400.00
DATE 21/06/2022 21/06/2022 21/06/2022 21/06/2022 DATE 28/06/2022 10/06/2022 28/06/2022	88216 88217 88215 REF# 4924 4901 4924	CITY OF BUSSELTON - EFF CONSTRUCTION TRAINING FUND DEPARTMENT OF MINES, INDUSTRY REGULATION A GEORGE FF A MANTLAND A YAM A N. J. BANK - VISA CARD KITCHEN TAKEOVERS	INTERNAL PAYMENTS / COMMISSIONS CIT LEVY BUILDING SERVICES LEVY INTERNAL PAYMENT VOUCHERS (DIRECT DEBITS) JUNE 2022 REFUND OF RATE OVERPAYMENT REFUND OF APPLICATION REFUND OF APPLICATION CREDIT CAND PAYMENT CREDIT CAND PAYMENT MORNING TEL WITH CONSTRUCTION TEAM MORNING TEL WITH CONSTRUCTION TEAM	917.50 2,451.07 103.692.21 107,060.78 AMOUNT \$ 43.11 85.00 262.00 13,149.98 23.50 400.00
DATE 21/06/2022 21/06/2022 21/06/2022 21/06/2022 DATE 28/06/2022 10/06/2022 28/06/2022	88216 88217 88215 REF# 4924 4901 4924	CITY OF BUSSELTON - EFT CONSTRUCTION TRAINING FUND DEPARTMENT OF MINNES, INDUSTRY REGULATION PARTMENT OF MINNES, INDUSTRY REGULATION NAME A GEORGEF A MANTLAND A RYAN A N.Y. BAINK - VISA CARD KITCHEN TAKEOVERS DUKER. PEETH DU	INTERNAL PAYMENTS / COMMISSIONS CTT LEVY BUILDING SERVICES LEVY BUILDING SERVICES LEVY INTERNAL PAYMENT VOUCHES (DIRECT DEBITS) JUNE 2022 REFUND OF ARTE OVERPAYMENT REFUND OF APPLICATION REFUND OF APPLICATION REFUND OF APPLICATION CREDIT CARD PAYMENT MORRING TEA WITH CONSTRUCTION TEAM CLEARING PERMITS C-959685 CLEARING PERMITS C-959685 ICLOUD STORMER	917.50 2,451.07 103.692.21 107,060.78 43.11 85.00 262.00 13,149.98 23.59 400.00 400.00
DATE 21/06/2022 21/06/2022 21/06/2022 21/06/2022 DATE 28/06/2022 10/06/2022 28/06/2022	88216 88217 88215 REF# 4924 4901 4924	CITY OF BUSSELTON - EFT CONSTRUCTION TRAINING FUND DEPARTMENT OF MINES, INDUSTRY REGULATION DEPARTMENT OF MINES, INDUSTRY REGULATION NAMME A GEORGEFF A MAUTLAND A RYAM A N.Z. BANK - VISA CARD KITCHEN TAKEOVERS DWER - PERTH DWER - PERTH APPLE COM/BILL SYDNEY THE BLUE BUDHA	INTERNAL PAYMENTS / COMMISSIONS CIT LEVY BUILDING SERVICES LEVY INTERNAL PAYMENT VOUCHERS (DIRECT DEBITS) JUNE 2022 REFUND OF RATE OVERPAYMENT REFUND OF APPLICATION REFUND OF APPLICATION CREDIT CAND PAYLLACTION CREDIT CAND PAYLLACTION CLEADING PERMITS CP59684 CLEABING PERMITS CP59684 LICLOUD STORAGE GIFT VOUCHERS - STAFF LEAVING GIFT - M. DOLAN	917.50 2451.07 103,692.21 107,069.78 AMOUNT \$ 85.00 262.00 13,149.98 23.350 400.00 4.499 150.00
DATE 21/06/2022 21/06/2022 21/06/2022 21/06/2022 DATE 28/06/2022 10/06/2022 28/06/2022	88216 88217 88215 REF# 4924 4901 4924	CITY OF BUSSELTON - EFT CONSTRUCTION TRAINING FUND DEPARTMENT OF MINNES, INDUSTRY REGULATION PARTMENT OF MINNES, INDUSTRY REGULATION NAME A GEORGEF A MANTLAND A RYAN A N.Y. BAINE - VISA CARD KITCHEN TAKEOVERS DUMER. PEETH DUMER. PEETH DUMER. PEETH THE GEORGE BUSHALL SYDNEY THE BULLE BUJUHA DUCCO DUMSROGROUGH	INTERNAL PAYMENTS / COMMISSIONS CTT LEVY BUILDING SERVICES LEVY BUILDING SERVICES LEVY INTERNAL PAYMENT VOUCHES (DIRECT DEBITS) JUNE 2022 REFUND OF APPLICATION REFUND OF APPLICATION REFUND OF APPLICATION REFUND OF APPLICATION CREDIT CARD PAYMENT MORNING TEA WITH CONSTRUCTION TEAM CLEARING PERMITS - CP59685 CLEARING PERMITS - CP59685 CLEARING PERMITS - CP59686 GIFT VOUCHER: STAFF LEAVING GIFT - M. DOLAN DYCCL CORPORATE ME MISSINGS	917.50 2451.07 103,692.21 107,060.78 AMOUNT \$ 43.11 85.00 131,149.98 400.00 400.00 400.00 35.50 335.50 335.50 335.50 335.50 335.50 335.50 335.50 335.50 335.50 335.50 335.50 335.50 335.50 335.50 335.50 335.50 335.50 335.50
DATE 21/06/2022 21/06/2022 21/06/2022 21/06/2022 DATE 28/06/2022 10/06/2022 28/06/2022	88216 88217 88215 REF# 4924 4901 4924	CITY OF BUSSELTON - EFT CONSTRUCTION TRAINING FUND DEPARTMENT OF MINES, INDUSTRY REGULATION DEPARTMENT OF MINES, INDUSTRY REGULATION NAME A GEORGEFF A MANTAND A N.Z. BANK - VISA CARD KITCHEN TAKEOVERS DWER - PERTH DUWER - PERTH APPLE COM/BILL SYDNEY THE BUJE BUDHA DYCCI DUMSROROUGH DYCCI DUMSRORO	INTERNAL PAYMENTS / COMMISSIONS CIF LEVY BUILDING SERVICES LEVY INTERNAL PAYMENT VOUCHERS (DIRECT DEBITS) JUNE 2022 REFUND OF RATE OVERPAYMENT REFUND OF APPLICATION REFUND OF APPLICATION REFUND OF APPLICATION CREDIT CAND PAYMENT CREDIT CAND PAYMENT CLEARING PERMITS CP59684 LICLOUD STORAGE EICT VOUCHERS TAFF LEAVING GIFT - M. DOLAN DYCI CORPORATE MERSHIP SAS REALINIOS COURSES - YOUTH SERVICES	917.50 2.451.07,060.78 103,692.21 107,060.78 AMOUNT \$ 43.11 85.00 262.00 13.149.98 400.00 400.00 4.49 150.00 385.00
DATE 21/06/2022 21/06/2022 21/06/2022 21/06/2022 DATE 28/06/2022 10/06/2022 28/06/2022	88216 88217 88215 REF# 4924 4901 4924	CITY OF BUSSELTON - EFT CONSTRUCTION TRAINING FUND DEPARTMENT OF MINNES, INDUSTRY REGULATION PARTMENT OF MINNES, INDUSTRY REGULATION NAME A GEORGEF A MANTLAND A RYAN A N.Z. BANK - VISA CARD KITCHEN TAKEOVERS DOWER, PERTH DOWER, PERTH DOWER, PERTH DOWER, PERTH THE GUNDARD L SYDNEY THE BUB BUDHA DOVED UNDERGORDUCH SARE FIRST TRAINING ASIC	INTERNAL PAYMENTS / COMMISSIONS CTT LEFY BUILDING SERVICES LEVY BUILDING SERVICES LEVY INTERNAL PAYMENT VOUCHES (DIRECT DEBITS) JUNE 2022 REFUND OF APPLICATION REFUND OF APPLICATION REFUND OF APPLICATION REFUND OF APPLICATION CREDIT CARD PAYMENT MORNING TEA WITH CONSTRUCTION TEAM CLEARING PERMITS - CP59685 CLEARING PERMITS - CP59685 CLEARING PERMITS - CP59686 CLEARING PERMITS - CP59686 CLEARING PERMITS - CP59686 CLEARING PERMITS - CP59688 CLEARING PERMITS - CP59688 CLEARING PERMITS - CP59688 CLEARING PERMITS - CP59688 SICLOUD STORAGE GIFT YOUCHER: STAFF LEAVING GIFT - M. DOLAN DYCCL CORPORATE ME MERSENIED RSA TRAINING COURSES - YOUTH SERVICES BUSINESS AMERIC FOR THE LETP BUSINESS AMERIC FOR THE LETP	917.50 2.451.07 103.692.21 107,060.78 AMOUNT 5 43.11 85.00 2.02.00 13.10.99 4.00.00 4.00.00 150.00 385.00 185.00 88.00
DATE 21/06/2022 21/06/2022 21/06/2022 21/06/2022 DATE 28/06/2022 10/06/2022 28/06/2022	88216 88217 88215 REF# 4924 4901 4924	CITY OF BUSSELTON - EFT CONSTRUCTION TRAINING FUND DEPARTMENT OF MINES, INDUSTRY REGULATION DEPARTMENT OF MINES, INDUSTRY REGULATION NAME A GEORGEFF A MAUTLAND A RYAM AN J. BANK - VISA CARD KITCHEN TAKEOVERS DWER - PERTH DWER - PERTH DWER - DEATH DWER - DUNISROGROUGH APPLE COM/BILL SYDNEY THE BLUE BUDHAA DYCCI DUNISROGROUGH SASE FIRST TRAINING ASIC DOMINOS PIZZA	INTERNAL PAYMENTS / COMMISSIONS CIF LEVY BUILDING SERVICES LEVY INTERNAL PAYMENT VOUCHERS (DIRECT DEBITS) JUNE 2022 REFUND OF RATE OVERPAYMENT REFUND OF APPLICATION REFUND OF APPLICATION REFUND OF APPLICATION CREDIT CAND PAYMENT INTERNAL PAYMENT CONSTRUCTION TEAM CLEARING PERMITS CP59684 CLEARING PERMITS CP59685 ILCLOUD STORAGE GIFT VOUCHER STAFF LEAVING GIFT - M. DOLAN DYCKI CORPORATE MEMBERSHIP RSA TRAINING COURSES YOUTH SERVICES BUSINESS HAMME FOR THE BUTP YOUTH PEURIT CATERING	917.50 245.10 101.692.21 107,060.78 AMOUNT \$ 43.11 85.00 262.00 13.1493 4.00.00 4.00.00 4.00.00 385.00 155.00 88.00 88.00
DATE 21/06/2022 21/06/2022 21/06/2022 21/06/2022 DATE 28/06/2022 10/06/2022 28/06/2022	88216 88217 88215 REF# 4924 4901 4924	CITY OF BUSSELTON - EFT CONSTRUCTION TRAINING FUND DEPARTMENT OF MINNES, INDUSTRY REGULATION PARTMENT OF MINNES, INDUSTRY REGULATION NAME A GEORGEF A MANTLAND A RYAN A N.Z. BANK - VISA CARD KITCHEN TAKEOVERS DOWER, PERTH DOWER, PERTH DOWER, PERTH DOWER, PERTH THE GUNDARD L SYDNEY THE BUB BUDHA DOVED UNDERGORDUCH SARE FIRST TRAINING ASIC	INTERNAL PAYMENTS / COMMISSIONS CTT LEFY BUILDING SERVICES LEVY BUILDING SERVICES LEVY INTERNAL PAYMENT VOUCHES (DIRECT DEBITS) JUNE 2022 REFUND OF APPLICATION REFUND OF APPLICATION REFUND OF APPLICATION REFUND OF APPLICATION CREDIT CARD PAYMENT MORNING TEA WITH CONSTRUCTION TEAM CLEARING PERMITS - CP59685 CLEARING PERMITS - CP59685 CLEARING PERMITS - CP59686 CLEARING PERMITS - CP59686 CLEARING PERMITS - CP59686 CLEARING PERMITS - CP59688 CLEARING PERMITS - CP59688 CLEARING PERMITS - CP59688 CLEARING PERMITS - CP59688 SICLOUD STORAGE GIFT YOUCHER: STAFF LEAVING GIFT - M. DOLAN DYCCL CORPORATE ME MERSENIED RSA TRAINING COURSES - YOUTH SERVICES BUSINESS AMERIC FOR THE LETP BUSINESS AMERIC FOR THE LETP	917.50 2.45.10,7 103,692.21 107,662.78 AMOUNT \$ 43.11 85.00 262.00 13,109.86 23.35 400.00 400.00 4.09 150.00 385.00 165.00 88.00 88.00 88.00



LISTING OF PAYMENTS MADE UNDER DELEGATED AUTHORITY FOR THE MONTH OF JUNE 2022

CHEQUE PAYMENTS	119267 - 119306	62,263.28
ELECTRONIC FUNDS TRANSFER PAYMENTS	87653 - 88214 and 88218 - 88693	14,230,978.51
TRUST ACCOUNT PAYMENTS	EFT 88215 -88217	107,060.78
PAYROLL PAYMENTS	01.06.2022 - 30.06.2022	1,597,481.94
INTERNAL PAYMENT VOUCHERS	DD 4894 - 4927	151,343.90
		16,149,128.41
DEPUTY	DEPUTY -ARTGEO- DIGITAL VOLUNTEER SYSTEM	112.64
	DEPUTY -ARTIGEO- DIGITAL VOLUNTEER SYSTEM CUSTOMER RETENTION-GLC	112.64 21.72
SENDGRID		
SENDGRID SAFE FIRST TRAINING	CUSTOMER RETENTION-GLC	21.72

				16,149,128.41
		DEPUTY	DEPUTY -ARTGEO- DIGITAL VOLUNTEER SYSTEM	112.64
		SENDGRID	CUSTOMER RETENTION-GLC	21.72
		SAFE FIRST TRAINING	WHITE CARD QUALIFICATIONS- YOUTH SERVICES	79.00
		SAFE FIRST TRAINING	RSA TRAINING COURSES- YOUTH SERVICES	660.00
		DOMINOS PIZZA	YOUTH EVENT CATERING	93.95
		WESTERN GROWERS	CATERING-ADVOCACY WA DISABILITY TRAINING FOR SMALL BUSINESS 12/05/22	120.40
		MAILCHIMP	ELECTRONIC MARKETING -LIBRARY	97.50
		MESSAGE MEDIA	GLC - CUSTOMER RETENTION AND CONTACT SYSTEM	54.03
		OFFICEWORKS	BMRA - CUPHOLDERS FOR THE WATERSTANDS	54.03
			YOUTH EVENT CATERING	104.85
		DOMINOS PIZZA		
		SPOTIFY	MUSIC FOR YOUTH EVENTS	18.95
		MAILCHIMP	ELECTRONIC MARKETING -ARTGEO	87.25
		COMFORT STYLE MARGARET RIVER	COUCH & DELIVERY FOR BJTP	1,449.00
		DOMINOS PIZZA	YOUTH EVENT CATERING	100.90
		KMART	ITEMS FOR BJTP CABINS	180.00
		SAFE FIRST TRAINING	WHITE CARD QUALIFICATIONS- YOUTH SERVICES	316.00
		LAW SOCIETY OF WA PERTH	EXEMPTION -RENEWAL FEE	75.00
		LAW SOCIETY OF WA PERTH	EXEMPTION- RENEWAL FEE	75.00
		MAILCHIMP	ELECTRONIC NEWSLETTER PR	463.56
		LEGAL PRACTICE BOARD PERTH	PRACTICE CERTIFICATE RENEWAL	1,250.00
		WEST AUSTRALIAN	WEST AUSTRALIAN DIGITAL SUBSCRIPTION	28.00
		WESTERN GROWERS	CATERING FOR COUNCIL 25/05/22	230.00
		LEGAL PRACTICE BOARD PERTH	PRACTICE CERTIFICATE RENEWAL	1,250.00
		THAI LEMONGRASS BUSSELTON	COUNCIL DINNER 18/05/22	300.00
		AUSTRALIAN FINANCIAL SECURITY AUTHORITY	PPSR- PERSONAL PROPERTY SECURITIES REGISTER	81.00
		ST JOHN AMBULANCE	FIRST AID TRAINING	160.00
		ALLIED PICK	RELOCATION COSTS - S. CUSTERS	3,000.00
		AUSTRALIAN HR INSTITUTE	ANNUAL MEMBERSHIP- K. BOX	396.00
		SOLAR ANALYTICS	ANNUAL SUBSCRIPTION	100.00
		ZOOM	ZOOM MONTHLY LICENCE- ADDITIONAL USER	4.85
		ZOOM		0.15
			ZOOM MONTHLY LICENCE- ADDITIONAL USER	
		OFFICEWORKS BUNNINGS	INK FOR HOME OFFICE PRINTER- MLARCHER	145.00
			2 X STORAGE ORGANISERS FOR THE IT STOREROOM	59.00
		GODADDY.COM	DOMAIN RENEWAL- YOURSAYBUSSELTON.COM.AU	43.89
		GODADDY.COM	DOMAIN RENEWAL- YOURSAYBUSSELTON.COM.AU	1.32
		ZOOM	ZOOM MONTHLY LICENCE	125.94
		ZOOM	ZOOM MONTHLY LICENCE	3.78
		GODADDY.COM	DOMAIN RENEWAL- FLYBUSSELTON.COM	59.88
		GODADDY.COM	DOMAIN RENEWAL-FLYBUSSELTON.COM	1.80
9/06/2022	4894	AMPOL AUSTRALIA PETROLEUM PTY LTD	FUEL SERVICES	94,663.85
10/06/2022	4903	ANZ BANK	BANK FEES	4,042.08
1/06/2022	4906	ANZ BANK	BANK FEES	0.58
6/06/2022	4910	ANZ BANK	BANK FEES	168.39
6/06/2022	4911	ANZ BANK	BANK FEES	885.20
6/06/2022	4912	ANZ BANK	BANK FEES	711.78
6/06/2022	4913	ANZ BANK	BANK FEES	1,387.27
1/06/2022	4917	ANZ BANK	BANK FEES	15.50
3/06/2022	4897	B PERRY	REFUND OF ANIMAL TRAP BOND	102.00
15/06/2022	4914	BSN CITY REALTY	REFUND OF RATE OVERPAYMENT	1.372.50
15/06/2022	4914	BSN DUNS ALLIANCE AGAINST DEPRESSION	REFUND OF BOND	400.00
22/06/2022	4922	BUSSELTON FITNESS CLUB	REFUND OF OVERPAYMENT	219.67
28/06/2022	4922	BUTE TIMES	REFUND OF OVERPAYMENT	251.68
15/06/2022	4914 4919	C LLOYD CAPE SHADES PTY LTD	REFUND OF RATE OVERPAYMENT REFUND OF APPLICATION	41.62
20/06/2022				61.65
10/06/2022	4902	COMMONWEALTH BANK	BANK FEES	298.29
15/06/2022	4909	COMMONWEALTH BANK	BANK FEES	76.33
15/06/2022	4916	D DICKSON	REFUND OF RATE OVERPAYMENT	495.74
22/06/2022	4923	D WATTS	REFUND OF RATE OVERPAYMENT	235.66
28/06/2022	4924	D WATTS	REFUND OF RATE OVERPAYMENT	50.00
22/06/2022	4922	DAWS & SONS	REFUND OF RATE OVERPAYMENT	234.08
15/06/2022	4914	DEWAR	REFUND OF APPLICATION	228.50
17/06/2022	4915	GA KNIGHT	REFUND OF RATE OVERPAYMENT	1,220.60
1/06/2022	4895	HEIDI HUNTER SETTLEMENTS	REFUND OF RATE OVERPAYMENT	1,994.00
1/06/2022	4895	HUCKSTER PTY LTD	REFUND OF RATE OVERPAYMENT	3,521.24
17/06/2022	4915	I HOBBS	REFUND OF RATE OVERPAYMENT	528.00
17/06/2022	4915	J BARSDEN	REFUND OF RATE OVERPAYMENT	593.38
15/06/2022	4914	J MANT	REFUND OF RATE OVERPAYMENT	614.00
22/06/2022	4920	J OVERTON	REFUND OF ANIMAL TRAP BOND	102.00
14/06/2022	4908	J TREWEN	REFUND OF ANIMAL TRAP BOND	102.00
2/06/2022	4896	L MAHAGAN	REFUND OF ANIMAL TRAP BOND	102.00
1/06/2022	4896	LES MILLS ASIA PACIFIC	CONTRACT FEES	504.19
	4990	LES MILLS ASIA PACIFIC	CONTRACT FEES	605.03
1/06/2022				
28/06/2022	4923	M HALL	REFUND OF RATE OVERPAYMENT	44.41
24/06/2022	4926	M JARMAN	REFUND OF ANIMAL REGISTRATION	42.50
14/06/2022	4907	M MACPHERSON	REFUND OF RATE OVERPAYMENT	595.00
17/06/2022	4915	MEELUP RIDGE	REFUND OF RATE OVERPAYMENT	1,220.30
28/06/2022	4925	MITRO EVENTS	REFUND OF BOND	1,111.00
	4907	O CARTER	REFUND OF RATE OVERPAYMENT	188.02
	4896	P MACCORA	REFUND OF ANIMAL TRAP BOND	102.00
2/06/2022		P MACORRA	REFUND OF ANIMAL TRAP BOND	102.00
14/06/2022 2/06/2022 21/06/2022	4918		REFUND OF OVERPAYMENT	5.00
2/06/2022	4918 4915	P VOWLES		
2/06/2022 21/06/2022 17/06/2022	4918		REFUND OF RATE OVERPAYMENT	
2/06/2022 21/06/2022 17/06/2022 10/06/2022	4918 4915	P VOWLES		17,110.77
2/06/2022 21/06/2022 17/06/2022 10/06/2022 15/06/2022	4918 4915 4901	P VOWLES PORT GEO MARINA S COOPER	REFUND OF RATE OVERPAYMENT REFUND OF ANIMAL REGISTRATION	17,110.77 40.00
2/06/2022 21/06/2022 17/06/2022 10/06/2022 15/06/2022 28/06/2022	4918 4915 4901 4916 4924	P VOWLES PORT GEO MARINA S COOPER T CARSLAW	REFUND OF RATE OVERPAYMENT REFUND OF ANIMAL REGISTRATION REFUND OF APPLICATION	17,110.77 40.00 441.00
2/06/2022 21/06/2022 17/06/2022 10/06/2022 15/06/2022 28/06/2022 13/06/2022	4918 4915 4901 4916 4924 4904	P VOWLES PORT GEO MARINA S COOPER T CARSLAW T DAVIES	REFUND OF RATE OVERPAYMENT REFUND OF ANIMAL REGISTRATION REFUND OF APPLICATION REFUND OF APPLICATION	17,110.77 40.00 441.00 480.00
2/06/2022 21/06/2022 17/06/2022 10/06/2022 15/06/2022 28/06/2022 13/06/2022 14/06/2022	4918 4915 4901 4916 4924	P VOWLES PORT GEO MARINA S COOPER T CARSLAW	REFUND OF BATE OVERSAMENT REFUND OF ANIMAL REGISTRATION REFUND OF APPLICATION REFUND OF APPLICATION REFUND OF APPLICATION REFUND OF APPLICATION	17,110.77 40.00 441.00 480.00 126.00
2/06/2022 21/06/2022 17/06/2022 10/06/2022 15/06/2022 28/06/2022 13/06/2022 14/06/2022 3/06/2022	4918 4915 4901 4916 4924 4904 4905 4898	P VOMUES PORT GEO MARINA SCOOPER T CARSLAW T DANIES T DANIES T SHE	REFUND OF RATE OVERPAYMENT REFUND OF ANIMAL REGISTRATION REFUND OF APPLICATION	17,110.77 40.00 441.00 480.00 126.00
2/06/2022 21/06/2022 17/06/2022 10/06/2022 15/06/2022 28/06/2022 13/06/2022 14/06/2022	4918 4915 4901 4916 4924 4904 4905	P VOWLES PORTGEO MARINA S COOPER T CARSJAW T DAVIES T DAVIES	REFUND OF BATE OVERSAMENT REFUND OF ANIMAL REGISTRATION REFUND OF APPLICATION REFUND OF APPLICATION REFUND OF APPLICATION REFUND OF APPLICATION	17,110.77 40.00 441.00 480.00 126.00

	PAYROLL PAYMENTS JUNE 2022				
DATE	REF#	NAME	DESCRIPTION	AMOUNT \$	
14/06/2022	14/06/2022	CITY OF BUSSELTON	PAYROLL & SALARIES	792,011.36	
28/06/2022	28/06/2022	CITY OF BUSSELTON	PAYROLL & SALARIES	805,470.58	
				1,597,481.94	

7. GENERAL DISCUSSION ITEMS

7.1 BUDGET CARRYOVER

Mr Paul Sheridan, Manager Financial Services discussed the total carryover into 2022/2023 budget from the 2021/22 budget being \$22 million, part of which is the Capital Works budget of \$20.766 million.

8. NEXT MEETING DATE

Wednesday, 14 September 2022

9. CLOSURE

The meeting closed at 3:47PM.

THESE MINUTES CONSISTING OF PAGES 1 TO 59 WERE CONFIRMED AS A TRUE AND CORRECT RECORD ON WEDNESDAY, 14 SEPTEMBER 2022.

DATE: 7 9 22 PRESI

PRESIDING MEMBER: